C01527-2021

SECURITIES AND EXCHANGE COMMISSION SEC FORM 17-C

CURRENT REPORT UNDER SECTION 17 OF THE SECURITIES REGULATION CODE AND SRC RULE 17.2(c) THEREUNDER

1. Date of Report (Date of earliest event reported)

Mar 9, 2021

2. SEC Identification Number

24015

3. BIR Tax Identification No.

000-282-553

4. Exact name of issuer as specified in its charter

Da Vinci Capital Holdings, Inc.

5. Province, country or other jurisdiction of incorporation

Manila, Philippines

- 6. Industry Classification Code(SEC Use Only)
- 7. Address of principal office

No. 900 Romualdez St., Paco, Manila Postal Code 1007

8. Issuer's telephone number, including area code

028-5233055

9. Former name or former address, if changed since last report

None

10. Securities registered pursuant to Sections 8 and 12 of the SRC or Sections 4 and 8 of the RSA

Title of Each Class	Number of Shares of Common Stock Outstanding and Amount of Debt Outstanding	
Common Share	1,124,999,969	

11. Indicate the item numbers reported herein

Other matters

The Exchange does not warrant and holds no responsibility for the veracity of the facts and representations contained in all corporate disclosures, including financial reports. All data contained herein are prepared and submitted by the disclosing party to the Exchange, and are disseminated solely for purposes of information. Any questions on the data contained herein should be addressed directly to the Corporate Information Officer of the disclosing party.

Da Vinci Capital Holdings, Inc. DAVIN

PSE Disclosure Form BL-1 - Comprehensive Corporate
Disclosure on Backdoor Listing
Reference: Rules on Backdoor Listing

Subject of the Disclosure

Da Vinci Capital Holdings, Inc. is submitting an Amended Corporate Comprehensive Disclosure (CCD) to reflect the valuation of three liquor companies in the amount of P22,500,000,000 to be paid in stocks at P2.00 per share which is equivalent to 11,250,000,000 common shares in exchange for 100% of Cosco's outstanding shares in Montosco Inc., Meritus Prime Distributions, Inc and Premier Wine and Spirits, Inc.

Background/Description of the Disclosure

This disclosure is in connection with: (a) the subscription by Invescap Incorporated to twenty-five percent (25%) of the increase in authorized capital stock or in the amount of P418,100,000.00 divided into 4,181,000,000 common shares to support the increase in the authorized capital stock of Da Vinci Capital Holdings, Inc. to P2 billion, as approved by the stockholders on November 20, 2020, where; (b) the proposed issuance of 11,250,000,000 common shares of stock of Da Vinci in exchange for Cosco Capital, Inc.'s shares of stock in its subsidiaries, specifically, Montosco, Inc., Meritus Prime Distributions, Inc., and Premier Wine and Spirits, Inc.; (c) the additional listing of Shares, as approved by the Corporation's Board of Directors; and (d) the conduct of follow-on or public offering to local and/or foreign investors (the "Public Offering").

The exchange of shares, the Public Offering, and the additional listing of the Shares will be presented to the Corporation's stockholders for approval. The Corporation shall likewise seek, during a special stockholders meeting, the waiver by the majority of its minority stockholders present or represented in the said meeting to the requirement to conduct a rights or public offering of the shares subscribed by the related parties, particularly Invescap Incorporated with respect to the twenty-five percent (25%) of the increase in authorized capital stock of Da Vinci and Cosco with respect to the proposed Share Swap Transaction with Da Vinci. Invescap is 100% owned by Mr. Lucio Co. Cosco is 33% owned by Mr. Lucio Co, and Da Vinci is 85% owned by Invescap.

Date of Approval by Board of Directors	Feb 19, 2021
Date of Approval by Stockholders	ТВА
Other Relevant Regulatory Agency, if applicable	None
Date of Approval by Relevant Regulatory Agency	TBA
Date of Approval by Securities and Exchange Commission, if applicable	TBA

Comprehensive Corporate Disclosure

The nature and description of the proposed transaction, including the timetable for implementation, and related regulatory requirements if applicable

The transactions are the: (a) the proposed increase in the authorized capital stock of the Corporation to P2 billion, as approved by the stockholders on November 20, 2020; (b) the proposed issuance of 11,250,000,000 common shares of stock, at P2.00 per share, of Da Vinci Capital Holdings, Inc.'s in exchange for Cosco Capital, Inc.'s shares of stock in its subsidiaries, specifically, Montosco, Inc., Meritus Prime Distributions, Inc., and Premier Wine and Spirits, Inc.; (c) the additional listing of Shares, as approved by the Corporation's Board of Directors; and (d) the conduct of follow-on or public offering to local and/or foreign investors.

The Company is expecting to complete the transactions in the second or third quarter of 2021.

The transactions are subject to the requirements of the Securities and Exchange Commission, Philippine Stock Exchange, Bureau of Internal Revenue and the Philippine Competition Commission.

The reason/purpose of the transaction including the benefits which are expected to be accrued to the listed issuer as a result of the transaction

Da Vinci's proposed increase in authorized capital stock is for the purpose of: (i) implementing the proposed Share Swap Transaction; and (ii) raising additional capital either through Public Offering or private placement, or combination of both, to fund the Corporation's projects and investments consistent with its business purposes.

The share swap transaction between Cosco and Da Vinci will result into the strategic spin-off of the three (3) liquor subsidiaries of Cosco Capital and injection of these companies into a separate publicly listed company thru Cosco acquiring controlling interest in Da Vinci.

The separate listing thru the backdoor listing is intended to unlock the strategic values of the three (3) liquor companies thru a pure liquor and wine distribution listed company in the capital market which will be the platform to further grow and expand the business.

The aggregate value of the consideration, explaining how this is to be satisfied, including the terms of any arrangements for payment on a deferred basis

The aggregate value of the consideration for the increase of authorized capital stock is P418,100,000.00 or 4,181,000,0000 shares at a subscription price of P0.10 per share. Invescap paid 25% of its subscription or P104,525,000.00 on January 28, 2021. The remaining P313,575,000.00 will be paid by Invescap before the listing of the shares in the PSE.

On March 8, 2021, Da Vinci approved the valuation of three (3) liquor companies of Cosco at P22,500,000,000.00 to be paid in stocks amounting to 11,250,000,000 common shares at P2.00 per share, as follows:

- o 9,488,444,240 Da Vinci common shares will be swapped with 7,499,994 common shares of Cosco in Montosco;
- o 907,885,074 Da Vinci common shares will be swapped with 7,499,994 common shares of Cosco in Meritus;
- o 853,670,686 Da Vinci common shares will be swapped with 1,499,993 common shares of Cosco in Premier.

The Share Swap Transaction will take effect upon approval of Da Vinci's stockholders and the SEC. Isla Lipana & Co. has been engaged to provide the third-party Fairness Opinion on the transaction, with a supporting valuation report.

The basis upon which the consideration or the issue value was determined

The total subscription price of P418,100,000.00 by Invescap is based on the proposed par value of Da Vinci which is P0.10 per share.

The management of Da Vinci and Invescap, the latter being the majority stockholder, agreed on the consideration to be based on the proposed par value of P0.10 considering that the increase in the authorized capital stock is necessary to implement the proposed Share Swap Transaction and that the said par value per share is the minimum amount required under the law.

The consideration for the common shares of Da Vinci to be exchanged for Cosco's 100% outstanding shares in each of Montosco, Meritus Prime and Premier Wine is based on discounted cash flow approach and shell premium analysis for Da Vinci.

Isla Lipana & Co. will be required to issue the corresponding 'fairness opinion' with valuation report to support the application for approval of the Share Swap Transaction to be filed with the SEC.

For cash considerations, the detailed work program of the application of proceeds, the corresponding timetable of disbursements and status of each project included in the work program. For debt retirement application, state which projects were financed by debt being retired, the project cost, amount of project financed by debt and financing sources for the remaining cost of the project

The matters that have been approved by the Board of Directors in its meeting on February 19, 2021, which will be presented to the stockholders for their approval, are the steps being undertaken by the Corporation in order to advance its business, specifically the creation of additional shares to allow the Share Swap Transaction and for future capital raising activities to fund the Corporation's projects and investments consistent with its business purposes.

The Corporation will be engaged in the distribution and marketing of local and imported wines, liquors, beer, other beverages and related products. It intends to widen its market coverage in the Philippines, engage in e-commerce, add more brands in its portfolio, and buy or build its own liquor production or manufacturing facilities in the future.

The listed company must present a statement of active business pursuits and objectives which details the steps undertaken and proposed to be undertaken by the Issuer in order to advance its business

The matters that have been approved by the Board of Directors in its meeting on February 19, 2021, which will be presented to the stockholders for their approval, are the steps being undertaken by the Corporation in order to advance its business, specifically the creation of additional shares to allow the Share Swap Transaction and for future capital raising activities to fund the Corporation's projects and investments consistent with its business purposes.

The Corporation will be engaged in the distribution and marketing of local and imported wines, liquors, beer, other beverages and related products. It intends to widen its market coverage in the Philippines, engage in e-commerce, add more brands in its portfolio, and buy or build its own liquor production or manufacturing facilities in the future.

Effects in the listed company before and after the transaction on the following:

Increase in authorized capital stock

From	Authorized Capital Stock: P327,600,000.00 (1,200,000,000 Common Shares with par value of P0.023 per share and 3,000,000,000 Preferred Shares with par value of P0.10 per share)
То	Authorized Capital Stock: P2,000,000,000.00 (20,000,000,000 Common Shares with par value of P0.10 per share)

Nature of business

From	A holding company without business or operation.
То	The Corporation will remain a holding company but, after the transaction, the Corporation will have three (3) operating subsidiary companies engaged in the liquor and wine distribution business.

Corporate Name

Fro	om	Da Vinci Capital Holdings, Inc.
То		The Keepers Holdings, Inc.

Board of Directors

Name	(Regular or Independent)
Lucio L. Co Regular Director	
Camille Clarisse P. Co	Regular Director
Jose Paulino Santamarina	Regular Director
Robin Derrick Chua	Regular Director
Janelle Uy	Regular Director
Enrico Cruz	Independent Director
Bienvenido Laguesma	Independent Director

Principal Officers

Name	Position/Designation
Lucio L. Co	Chairman
Jose Paulino Santamarina	President
Baby Gerlie Sacro	Corporate Secretary
Imelda Lacap	Comptroller

Ownership structure

Principal Shareholders	Before		After		
	Number of shares	%	Number of shares	%	

Invescap Incorporated	956,203,336	85	4,400,937,493.93	99	
Public Float	168,795,132	15	38,812,498.93	1	
Directors and Officers	1,501	0	1,501	0	\neg

Capital structure

Issued Shares

Type of Security /Stock Symbol	Before	After
Common Share	1,124,999,969	4,439,749,992.87

Outstanding Shares

Type of Security /Stock Symbol	Before	After
Common Share	1,124,999,969	4,439,749,992.87

Treasury Shares

Type of Security /Stock Symbol	Before	After	
None	-	-	

Listed Shares

Type of Security /Stock Symbol	Before	After
Common Share	1,124,999,969	4,439,749,992.87

Effect(s) on the public float, if any	Considering that Invescap Incorporated and Cosco Capital, Inc. are both under the control of Mr. Lucio L. Co, the Company will go below its minimum public ownership requirement. The Company is preparing for a follow-on public offering to raise more funds for the operation of its new business and to comply with the minimum public ownership requirement.
Effect(s) on foreign ownership level, if any	None

Additional information on the unlisted company

Nature and business

Please see attached businesses of the three liquor companies in the attached disclosure.

Discussion of major projects and investments

The Corporation will be engaged in distribution and marketing of local and imported wines, liquors, beer, other beverages and related products. It intends to widen its market coverage in the Philippines, engage in e-commerce, add more brands in its portfolio, and buy or build its own liquor production or manufacturing facilities in the future.

List of subsidiaries and affiliates, with percentage holdings

Name of Subsidiary or Affiliate	% Ownership	
Please see attached Comprehensive Corporate Disclosure.		-

Capital structure

Authorized capital stock

Type of Security	Amount	Number of Shares	
Please see attached GIS of the Liquor Companies	-	-	

Subscribed Shares

Type of Security	Amount	Number of Shares
Please see attached GIS of the Liquor Companies	-	-

Paid-Up Capital

Amount	Please see attached GIS of the Liquor Companies
Number of Shares	-

Issued Shares

Type of Security	Amount	Number of Shares	
Please see attached GIS of the Liquor Companies	-	-	$\cdot \Box$

Outstanding Shares

Type of Security	Amount	Number of Shares	
Please see attached GIS of the Liquor Companies	_	-	

Par Value

Type of Security	Amount	
Please see attached GIS of the Liquor Companies	-	

Ownership Structure (including percentage holdings)

Name	Number of Shares	% Ownership
Please see attached GIS of the Liquor Companies	-	-

Board of Directors

Name	(Regular or Independent)
Please see attached GIS of the Liquor Companies	-

Principal Officers

Name	Position/Designation	
Please see attached GIS of the Liquor Companies	-	

The interest which the directors of the parties to the transaction have in the transaction

Mr. Lucio L. Co is the Chairman of both Da Vinci's and Cosco's Board. He owns 33% of Cosco's outstanding capital stock and is the ultimate beneficial owner of Invescap Incorporated which is the principal stockholder of Da Vinci. He is also a Director of Montosco and Meritus.

Ms. Susan P. Co is the Vice Chairman of Cosco's Board and owns 24.73% of Cosco's outstanding capital stock. She is also a Director of Montosco, Meritus and Premier, who owns nominal shares in the said companies.

Ms. Camille Clarisse P. Co is a Director of both Da Vinci, Montosco and Premier, with nominal shareholdings. She owns 1.48% of Cosco's outstanding capital stock. She is also the Chairman of the Board and President of Meritus.

Mr. Robin Derrick Co Chua Co is a Director of both Da Vinci and Premier, owning nominal shares in the said companies.

Ms. Jannelle O. Uy is a Director of Da Vinci, as well as the Chairman of the Board and President of Montosco. She has nominal shares in both companies.

Lastly, Atty. Bienvenido E. Laguesma is an Independent Director of both Cosco and Da Vinci.

Statement as to the steps to be taken, if any, to safeguard the interests of the shareholders

Mr. Lucio L. Co, as the common Director of both parties to the Share Swap Transaction, abstained from voting on the proposed Share Swap Transaction during the special meeting of Da Vinci's Board held on February 19, 2021. Atty. Bienvenido E. Laguesma, who is an Independent Director of both Cosco and Da Vinci, also abstained from voting on the proposed transaction.

A stockholders' meeting will be held for the purpose of presenting to the stockholders the matters set forth above, among other matters, for their approval.

A copy of this Amended Comprehensive Corporate Disclosure will be attached to the notice of the stockholders' meeting, which will be sent out to the stockholders.

Other Relevant Information

This Comprehensive Corporate Disclosure is herein amended to inform the stockholders and the investing public of the valuation price of three liquor companies subject of the share swap transaction.

No Deed of Exchange has been signed yet but as soon as the stockholders approve the transaction, both parties will sign the necessary documents and we will furnish the Exchange copies thereof.

For more details of the transactions and the companies involved therein, please see the attached Amended Corporate Comprehensive Disclosure together with the Articles of Incorporation, By Laws, General Information Sheets, and Audited Financial Statements of the three liquor companies and Invescap Incorporated.

Filed on behalf by:

I	Name	Candy Dacanay-Datuon
I	Designation	Corporate Secretary

DA VINCI CAPITAL HOLDINGS, INC.

No. 900 D. Romualdez St., Paco, Manila, Philippines

AMENDED COMPREHENSIVE CORPORATE DISCLOSURE

This disclosure is in connection with: (a) the subscription by Invescap Incorporated to twenty-five percent (25%) of the increase in authorized capital stock or in the amount of P418,100,000.00 divided into 4,181,000,000 common shares to support the increase in the authorized capital stock of Da Vinci Capital Holdings, Inc.'s (the "Corporation" or "Da Vinci") to P2 billion, as approved by the stockholders on November 20, 2020, where; (b) the proposed issuance of 11,250,000,000 common shares of stock (the "Shares") of Da Vinci in exchange for Cosco Capital, Inc.'s ("Cosco") shares of stock in its subsidiaries, specifically, Montosco, Inc. ("Montosco"), Meritus Prime Distributions, Inc. ("Meritus"), and Premier Wine and Spirits, Inc. ("Premier"); (c) the additional listing of Shares, as approved by the Corporation's Board of Directors; and (d) the conduct of follow-on or public offering to local and/or foreign investors (the "Public Offering").

The exchange of shares (the "Share Swap Transaction"), the Public Offering, and the additional listing of the Shares will be presented to the Corporation's stockholders for approval. The Corporation shall likewise seek, during a special stockholders meeting, the waiver by the majority of its minority stockholders present or represented in the said meeting to the requirement to conduct a rights or public offering of the shares subscribed by the related parties, particularly Invescap Incorporated ("Invescap") with respect to the twenty-five percent (25%) of the increase in authorized capital stock of Da Vinci and Cosco with respect to the proposed Share Swap Transaction with Da Vinci. Invescap is 100% owned by Mr. Lucio Co. Cosco is 33% owned by Mr. Lucio Co, and Da Vinci is 85% owned by Invescap.

In compliance with Section 3 of the Philippine Stock Exchange ("PSE") Rules on Backdoor Listing, and Article V, Part A of the PSE Listing and Disclosure Rules on the Rule on Additional Listing of Shares, the Corporation sets out below the information required for and under this Comprehensive Corporate Disclosure.

(a) Copies of all agreements duly executed that are relevant to the transaction

On January 28, 2021, Da Vinci and Invescap executed a Subscription Agreement whereby Invescap subscribed to the twenty-five per cent (25%) of the increase in authorized capital stock or in the amount of P418,100,000.00 divided into 4,181,000,000 common shares at the proposed new par value of P0.10 per share, and paid 25% thereof in cash as required under Section 37 of the Revised Corporation Code, copy of the Subscription Agreement is hereto attached as **Annex "A"**.

On March 8, 2021, Da Vinci and Cosco agreed on the consideration of the Share Swap Transaction to be 11,250,000,000 common shares at P2.00 each share in exchange of Cosco's 100% outstanding shares in Montosco, Meritus and Premier. Isla Lipana & Co. has been engaged to provide the third-party 'Fairness Opinion' on the transaction, with a supporting valuation report. The Corporation will provide the Exchange of such Fairness Opinion and supporting valuation report in due course.

No Deed of Exchange has been signed yet but as soon as the stockholders approve the transaction, both parties will sign the necessary documents and we will furnish the Exchange copies thereof.

(b) Nature and description of the proposed transaction, including the timetable for implementation, and related regulatory requirements, if applicable

(1) Increase in the authorized capital stock

On October 26, 2020, during the special meeting of the Da Vinci's Board of Directors, it resolved to approve the increase of the authorized capital stock of the Corporation and amend the Article

Seventh of the Corporation's articles of incorporation for purposes of implementing the Share Swap Transaction. The authorized capital stock was approved to be increased to P2 billion divided into twenty (20) billion common shares with par value of P0.10 per share. The Board of Directors likewise approved, during the aforesaid meeting, the increase in the par value of the Corporation's shares from P0.023 per share to P0.10 per share.

During the November 20, 2020 annual stockholders' meeting, Da Vinci's stockholders approved the increase and the amendment of the articles of incorporation to reflect the increase in the authorized capital stock and par value, among others. In the same meeting, Da Vinci's board of directors was given the authority to set the final terms and conditions of the said increase including the manner of subscription thereto.

On January 28, 2021, Da Vinci and Invescap executed a Subscription Agreement whereby Invescap subscribed to the required twenty-five per cent (25%) of the increase in authorized capital stock or in the amount of P418,100,000.00 divided into 4,181,000,000 common shares at par value of P0.10 per share, and paid 25% thereof in cash, to support the increase in the authorized capital stock pursuant to the requirement under Section 37 of the Revised Corporation Code.

On February 19, 2021, the Board of Directors of the Corporation ratified the said subscription of Invescap to the 25% of the increase in the authorized capital stock at the new par value of P0.10 per share.

The proposed increase in authorized capital stock together with the subscription by Invescap have been submitted and subject to the approval of the Securities and Exchange Commission ("SEC"). For more details of the Subscription Agreement, please see attached "Annex A".

(2) Share Swap Transaction

As discussed during its February 19, 2021 special meeting, the Board approved the issuance of common shares of the Corporation, which will be created and issued out of an increase in its authorized capital stock, in exchange for 100% of the outstanding shares of Montosco, Meritus and Premier.

Specifically, (a) 9,488,444,240 common shares of Da Vinci will be swapped with 7,499,994 common shares of Cosco in Montosco, Inc.; (b) 907,885,074 common shares of Da Vinci will be swapped with 7,499,994 common shares of Cosco in Meritus Prime Distributions, Inc.; and finally, (c) 853,670,686 common shares of Da Vinci will be swapped with 1,499,993 common shares of Cosco in Premier Wine and Spirits, Inc.

Upon completion of the Share Swap Transaction, Da Vinci will legally and beneficially own 100% of the outstanding shares of each of Montosco, Meritus and Premier. As a corollary, Cosco will own a controlling equity interest in Da Vinci.

Considering that Mr. Lucio L. Co, the Chairman of the Board of Directors of Da Vinci is also Cosco's Chairman of the Board, with ownership of 33% of Cosco's outstanding capital stock, he abstained from voting on the proposed Share Swap Transaction.

Likewise, Atty. Bienvenido E. Laguesma is an Independent Director of both Cosco and Da Vinci; thus, he also abstained from voting on the transaction, as proposed.

(3) Additional Listing of the Shares

The Corporation must apply for listing with the PSE of the additional shares of stock to be issued in connection with the increase of capital stock and the Share Swap Transaction to comply with the PSE listing rules. The additional listing of shares without the conduct of a rights or public offering shall be submitted for approval of the stockholders.

(4) Follow-On / Public Offering

Considering that the proposed increase in the authorized capital stock and the Share Swap Transaction will affect the minimum public float of the Corporation, Da Vinci intends to conduct a Follow-on Public Offering of its shares as soon as possible after the completion of the Share Swap Transaction to comply with the minimum public ownership requirement under SEC and PSE rules.

(5) Regulatory Requirements

Minimum Subscription of Increase in Authorized Capital Stock

To comply with the requirements of Section 37 of the Revised Corporation Code, which provides that at least 25% of the increased capital stock of Da Vinci must be subscribed, Invescap, being the majority stockholder, subscribed to the 25% of the increase which is equivalent to 4,181,000,000 common shares at par value of P0.10, and paid 25% thereof in cash.

Conduct of Rights Offering

In addition to the stockholders' approval, the proposed Share Swap Transaction and increase in authorized capital stock, which involves related parties, is subject to the conduct of a rights or public offering under Article V, Section 5 of the Consolidated Listing and Disclosure Rules of the PSE.

In this regard, the Board of Directors of the Corporation will also request the minority stockholders that will be present or represented during the annual stockholders' meeting to waive such rights or public offering requirement.

Tax-Free Exchange

The Share Swap Transaction will be done via a tax-free exchange under Section 40(C)(2) of the National Internal Revenue Code ("**Tax Code**"), as amended, which provides:

"SEC. 40. Determination of Amount and Recognition of Gain or Loss

- (C) Exchange of Property. -
- (2) Exception.

No gain or loss shall also be recognized if property is transferred to a corporation by a person in exchange for stock or unit of participation in such a corporation of which as a result of such exchange said person, alone or together with others, not exceeding four (4) persons, gains control of said corporation: Provided, That stocks issued for services shall not be considered as issued in return for property."

As applicable, the parties to the Share Swap Transaction intend to file with the Bureau of Internal Revenue ("BIR") an application for a tax-free exchange ruling confirming that the transaction is a tax-free exchange transaction under Section 40(C)(2) of the Tax Code, and is thus, exempt from the payment of taxes such as income tax, value-added, donor's tax and documentary stamp tax. Securing a favorable ruling from the BIR is a material consideration of the parties in entering into the Share Swap Transaction, and they may not proceed with the transaction in the event that the BIR does not grant such favorable ruling.

Philippine Competition Act

Pursuant to Section 4 (eee) of Republic Act ("RA") No. 11494 or the "Bayanihan to Recover as One Act, all mergers and acquisitions with transaction values below PhP50 Billion shall be

exempt from compulsory notification under Section 17 of <u>Republic Act No. 10667</u> or the "<u>Philippine Competition Act</u>" if entered into within a period of two (2) years from the effectivity of RA No. 11494; and shall likewise be exempt from the Philippine Competition Commission's ("**PCC**") power to review mergers and acquisitions motu proprio provided in Section 12 of <u>RA</u> No. 10667 for a period of one (1) year from the effectivity of RA No. 11494.

Despite the exemption from the requirement, the Corporation will submit to the PCC a request for confirmation of non-coverage from the compulsory notification regime pursuant to the Revised Guidelines on Letters of Non-Coverage from Compulsory Notification, in respect of the proposed Share Swap Transaction.

Approval of Increase of Capital

The Corporation anticipates the approval of its application for increase in authorized capital stock with the SEC by the first or second guarter of 2021.

(c) Reason or Purpose of the transaction including the benefits which are expected to be accrued to the listed issuer as a result of the transaction

(1) Increase in Authorized Capital Stock

Da Vinci's proposed increase in authorized capital stock is for the purpose of: (i) implementing the proposed Share Swap Transaction; and (ii) raising additional capital either through Public Offering or private placement, or combination of both, to fund the Corporation's projects and investments consistent with its business purposes.

The Corporation intends to conduct a Public Offering of its shares as soon as possible after the completion of the Share Swap Transaction to comply with the minimum public ownership requirement under SEC and PSE rules. The use of proceed of such Public Offering shall be disclosed at the appropriate time.

(2) Swap of Common Shares

The share swap transaction between Cosco and Da Vinci will result into the strategic spin-off of the three (3) liquor subsidiaries of Cosco Capital and injection of these companies into a separate publicly listed company thru Cosco acquiring controlling interest in Da Vinci.

The separate listing thru the backdoor listing is intended to unlock the strategic values of the three (3) liquor companies thru a pure liquor and wine distribution listed company in the capital market which will be the platform to further grow and expand the business.

(d) The aggregate value of the consideration, explaining how this is to be satisfied, including the terms of any arrangements for payment on a deferred basis

The aggregate value of the consideration for the increase of authorized capital stock is P418,100,000.00 or 4,181,000,0000 shares at a subscription price of P0.10 per share. Invescap paid 25% of its subscription or P104,525,000.00 on January 28, 2021. The remaining P313,575,000.00 will be paid by Invescap before the listing of the shares in the PSE.

On March 8, 2021, Da Vinci approved the valuation of three (3) liquor companies of Cosco at P22,500,000,000.00 to be paid in stocks amounting to 11,250,000,000 common shares at P2.00 per share in exchange for 100% of Cosco's outstanding shares of Montosco, Meritus and Premier, as follows:

- 9,488,444,240 Da Vinci common shares will be swapped with 7,499,994 common shares of Cosco in Montosco;
- 907,885,074 Da Vinci common shares will be swapped with 7,499,994 common shares of Cosco in Meritus;

 853,670,686 Da Vinci common shares will be swapped with 1,499,993 common shares of Cosco in Premier.

The Share Swap Transaction will take effect upon approval of Da Vinci's stockholders and the SEC. Isla Lipana & Co. has been engaged to provide the third-party Fairness Opinion on the transaction, with a supporting valuation report.

(e) The basis upon which the consideration or the issue value was determined

The total subscription price of P418,100,000.00 by Invescap is based on the newly approved par value of Da Vinci which is P0.10 per share.

The management of Da Vinci and Invescap, the latter being the majority stockholder, agreed on the consideration to be based on the proposed P0.10 par value considering that the increase in the authorized capital stock is necessary to implement the proposed Share Swap Transaction and that the said par value per share is the minimum amount required under the law.

The consideration for the common shares of Da Vinci to be exchanged for Cosco's 100% outstanding shares in each of Montosco, Meritus Prime and Premier Wine is based on discounted cash flow approach and shell premium analysis for Da Vinci.

Isla Lipana & Co. will be required to issue the corresponding 'fairness opinion' with valuation report to support the application for approval of the Share Swap Transaction to be filed with the SEC.

(f) For cash consideration, the detailed work program of the application of proceeds, the corresponding timetable of disbursements and status of each project included in the work program. For debt retirement application, state which projects were financed by debt being retired, the project cost, the amount of project financed by debt and financing sources for the remaining cost of the project

In respect of Invescap's subscription equivalent to P418,100,000.00, 25% of which or P104,525,000.00 was paid in cash. The proceeds of which will be used for general corporate working capital purposes and business expansion.

There will be no cash consideration for the issuance of the Da Vinci's common shares pursuant to the Share Swap Transaction.

(g) The Corporation, as the listed company, must present a statement of active business pursuits and objectives which details the steps undertaken and proposed to be undertaken by the Corporation in order to advance its business

The matters that have been approved by the Board of Directors in its meeting on February 19, 2021, which will be presented to the stockholders for their approval at the special stockholders' meeting on April 8, 2021, are the steps being undertaken by the Corporation in order to advance its business, specifically the creation of additional shares to allow the Share Swap Transaction and for future capital raising activities to fund the Corporation's projects and investments consistent with its business purposes.

The Corporation will be engaged in the distribution and marketing of local and imported wines, liquors, beer, other beverages and related products. It intends to widen its market coverage in the Philippines, engage in e-commerce, add more brands in its portfolio, and buy or build its own liquor production or manufacturing facilities in the future.

(h) Effects in the Corporation, as the listed company, before and after the Share Swap Transaction and 25% increase in Invescap's shareholding in the Corporation, on the following:

(1) Increase in Authorized Capital Stock

BEFORE THE INCREASE	AFTER THE INCREASE
Authorized Capital Stock: P327,600,000.00 (1,200,000,000 Common Shares with par value of P0.023 per share and 3,000,000,000 Preferred Shares with par value of P0.10 per share)	Authorized Capital Stock: P2,000,000,000.00 (20,000,000,000 Common Shares with par value of P0.10 per share)
Outstanding Capital Stock: P25,874,999.29	Outstanding Capital Stock: P443,974,999.29
Paid Up Capital Stock: P25,874,999.29	Paid Up Capital Stock: P130,399,999.29

*Outstanding capital stock of P443,974,999.29 consists of the existing stockholders of Da Vinci equivalent to 258,749,992.87 shares (after changing the par value at P0.10) and the new 4,181,000,000 shares to be issued to Invescap at par value of P0.10 per share.

*Paid Up Capital Stock of P130,399,999.29 consists of the existing stockholders of Da Vinci equivalent to 258,749,992.87 shares at P0.10 per share or P25,874,999.29 and 4,181,000,000 shares of Invescap at P0.10, 25% of which was paid amounting to P104,525,000.00.

(2) Change in the Nature of Business

The Corporation will remain a holding company but, after the transaction, the Corporation will have three (3) operating subsidiary companies engaged in the liquor and wine distribution business.

There will be no change in the board of directors and officers of the Corporation as a consequence of the Share Swap Transaction.

(3) Change in Name

In contemplation of the re-organization and to make it more appropriate to the intended purpose, the Corporation shall change its name to "The Keepers Holdings, Inc.", as approved by the Directors on October 6, 2020 and approved by the stockholders on November 20, 2020. This has yet to be approved by the SEC.

(4) Change in Board of Directors

There will be no change in the Board of Directors.

(5) <u>Organizational Structure (including percentage holdings to total outstanding shares')</u> of the Corporation Before and After the Transaction

BEFORE THE INCREASE IN CAPITAL STOCK	AFTER THE INCREASE IN CAPITAL STOCK
Authorized Capital Stock: P327,600,000.00 (1,200,000,000 Common Shares with par value of P0.023 per share and 3,000,000,000 Preferred Shares with par value of PhP0.10 per share)	Authorized Capital Stock: P2,000,000,000.00 (20,000,000,000 Common Shares with par value of P0.10 per share)
Outstanding Capital Stock: Invescap Incorporated – 85%	Outstanding Capital Stock: Invescap Incorporated – 99%
Public Float – 15%	Public Float – 1%

BEFORE THE SHARE SWAP TRANSACTION (AFTER THE INCREASE OF ACS)	AFTER THE SHARE SWAP TRANSACTION
Authorized Capital Stock: P2,000,000,000.00 (20,000,000,000 Common Shares with par value of P0.10 per share)	Authorized Capital Stock: P2,000,000,000.00 (20,000,000,000 Common Shares with par value of P0.10 per share)
Outstanding Capital Stock: Invescap Incorporated – 99% Public Float – 1%	Outstanding Capital Stock: Cosco Capital, Inc. – 72% Invescap Incorporated – 28% Public Float – less than 1%

(6) Capital Structure of the Corporation

Please see the discussion under item (h)(1) above.

(i) Additional information on unlisted companies:

Following is a brief description of the related unlisted liquor companies, including capital structures based on their General Information Sheets and financial information based on Audited Financial Statements:

Montosco, Inc.

(i) Nature of business

Montosco is a domestic corporation registered with the SEC on August 13, 2008, and was incorporated for the primary purpose of trading goods on wholesale and retail basis.

(ii) Major projects and investment

Montosco is the lead company among the three (3) liquor companies subject of the share swap, having in its portfolio "Alfonso" the number one imported brand in the country by volume and value. It drives the liquor segment's revenue and bottomline. Completing Montosco's portfolio is Diageo, the leading spirits company in the world, having Johnnie Walker as its leading brand. A unique trading relationship with Diageo has been established, including exclusivity on key brands.

(iii) List of Subsidiaries and affiliates with percentage of holdings

Montosco has no subsidiary.

(iv) Capital Structure

Type of Security	Amount (in PhP)	Number of Shares	
Authorized Capital Stock			
Common Stock	750,000,000.00	7,500,000	
Subscribed Shares			
Common Stock	750,000,000.00	7,500,000	
Paid-up Capital			
Common Stock	750,000,000.00	7,500,000	

Type of Security	Amount (in PhP)	
Par Value		
Common Stock	100.00	

(v) Ownership Structure (including percentage of holdings)

Name of Stockholder	Number of Shares	Percentage of Ownership
Cosco Capital, Inc.	7,499,994	100.00%
Lucio L. Co	1	0.00%
Susan P. Co	1	0.00%
Jannelle O. Uy	1	0.00%
Pamela Justine P. Co	1	0.00%
Camille Clarisse P. Co	1	0.00%
Katrina Marie P. Co	1	0.00%

(vi) Board of Directors, Principal Officers and Major Shareholders

Board of Directors		
Jannelle O. Uy	Chairman of the Board	
Pamela Justine P. Co	Director	
Camille Clarisse P. Co	Director	
Lucio L. Co	Director	
Susan P. Co	Director	

Officers		
Jannelle O. Uy	President	
Maricel B. Joyag	Vice President	
Evelyn B. Binanitan	Corporate Secretary	
Maria Crisanta A. Relos	Treasurer	

(vii) The interest which directors of the parties to the transaction have in the transaction

Mr. Lucio L. Co is the Chairman of Cosco's Board, and a Director of both Montosco and Da Vinci. He owns 33% of Cosco's outstanding capital stock and has nominal shares in Montosco and is the ultimate beneficial owner of Invescap Incorporated which is the principal stockholder of Da Vinci.

Meanwhile, Ms. Camille Clarisse P. Co is a Director of both Da Vinci and Montosco, with nominal shareholding. She owns 1.48% of Cosco's outstanding capital stock.

Finally, Atty. Bienvenido E. Laguesma is an Independent Director of both Cosco and Da Vinci.

(viii) Statement as to the steps to be taken, if any, to safeguard the interests of the shareholders

Mr. Lucio L. Co, as the common Director of both parties to the Share Swap Transaction and of Montosco, abstained from voting on the proposed Share

Swap Transaction during the special meeting of Da Vinci's Board held on February 19, 2021. The other shareholders of Montosco have been notified of the proposed Share Swap Transaction.

Atty. Bienvenido E. Laguesma, who is an Independent Director of both Cosco and Da Vinci, also abstained from voting on the proposed transaction.

(ix) Any other information necessary to enable the investor to make an informed investment decision

The latest articles of incorporation, by-laws, general information sheet, and audited financial statements from the years 2017 to 2019 of Montosco are attached as **Annexes** "B", "B-1", "B-2", "B-3", "B-4" and "B-5".

Meritus Prime Distributions Inc.

(i) Nature of business

Meritus is a domestic corporation registered with the SEC on February 17, 2010, and was incorporated for the primary purpose of buying, selling, exporting, manufacturing, bottling and distribution of all kinds of wines, liquors, beers and other alcoholic and non-alcoholic beverages, etc.

(ii) Major projects and investment

Meritus prides itself by carrying the number one bourbon whisky brand in the world, "Jim Beam" and its strong relationship with Beam Suntory group - the third-largest spirits producer in the world. It also represents the portfolio of W. Grants where Glenfiddich, the leading single malt whisky in the world, is among its key brands. Rounding the list for Meritus are Roku and Hendricks- the hottest craft gin brands in the market.

(iii) List of Subsidiaries and affiliates with percentage of holdings

Meritus has no subsidiary.

(iv) Capital Structure

Type of Security	Amount (in PhP)	Number of Shares	
Authorized Capital Stock			
Common Stock	750,000,000.00	7,500,000	
Subscribed Shares			
Common Stock	750,000,000.00	7,500,000	
Paid-up Capital			
Common Stock	750,000,000.00	7,500,000	

Type of Security	Amount (in PhP)	
Par Value		
Common Stock	100.00	

(v) Ownership Structure (including percentage of holdings)

Name of Stockholder	Number of Shares	Percentage of Ownership
Cosco Capital, Inc.	7,499,994	100.00%

Lucio L. Co	1	0.00%
Susan P. Co	1	0.00%
Ferdinand Vincent P. Co.	1	0.00%
Pamela Justine P. Co	1	0.00%
Camille Clarisse P. Co	1	0.00%
Katrina Marie P. Co	1	0.00%

(vi) Board of Directors, Principal Officers and Major Shareholders

Board of Directors	
Camille Clarisse P. Co	Chairman of the Board
Pamela Justine P. Co	Director
Ferdinand Vincent P. Co.	Director
Susan P. Co	Director
Lucio L. Co	Director

Officers	
Camille Clarisse P. Co	President
Maridel Behagan	Vice President
Evelyn B. Binanitan	Corporate Secretary
Catherine W. Cai	Treasurer

(x) The interest which directors of the parties to the transaction have in the transaction

Mr. Lucio L. Co is the Chairman of Cosco's Board, and a Director of both Meritus and Da Vinci. He owns 33% of Cosco's outstanding capital stock and has nominal shares in Meritus and is the ultimate beneficial owner of Invescap Incorporated which is the principal stockholder of Da Vinci.

Ms. Susan P. Co is the Vice Chairman of Cosco's Board and owns 24.73% of Cosco's outstanding capital stock. She is also a Director of Meritus and owns nominal share.

Ms. Camille Clarisse P. Co is a Director of Da Vinci, as well as the Chairman of the Board and President of Meritus. She owns 1.48% of Cosco's outstanding capital stock.

Lastly, Atty. Bienvenido E. Laguesma is an Independent Director of both Cosco and Da Vinci.

(xi) Statement as to the steps to be taken, if any, to safeguard the interests of the shareholders

Mr. Lucio L. Co, as the common Director of both parties to the Share Swap Transaction and of Meritus, abstained from voting on the proposed Share Swap Transaction during the special meeting of Da Vinci's Board held on February 19, 2021. The other shareholders of Meritus have been notified of the proposed Share Swap Transaction.

Atty. Bienvenido E. Laguesma, who is an Independent Director of both Cosco and Da Vinci, also abstained from voting on the proposed share swap.

(xii) Any other information necessary to enable the investor to make an informed investment decision

The latest articles of incorporation, by-laws, general information sheet, and audited financial statements of Meritus Prime are attached as **Annexes "C"**, "C-1", "C-2", "C-3", "C-4" and "C-5".

Premier Wine and Spirits, Inc.

(i) Nature of business

Premier is a domestic corporation registered with the SEC on June 19, 1996, and was incorporated for the primary purpose of buying, selling, distributing and marketing at wholesale all kinds of goods, commodities and merchandise.

(ii) Major projects and investment

Premier's portfolio has a good balance of spirits, wines as well as specialty beverages. Its key distribution arrangements are with Treasury Wine Estates, the biggest publicly listed wine company in the world, Proximo Spirits of USA, Gruppo Campari of Italy, Jinro of South Korea, among others.

Premier and Pernod Ricard, the second largest spirits company in the world, formed a joint venture partnership, establishing Pernod Ricard Philippines, Inc., to be the marketing and distribution arm of Pernod brands in this market.

Amongst Premier's key brands are Jose Cuervo, the world's leading tequila; Jinro, the top spirits brand in the world; Penfolds, world's most admired wine brand; RedBull, world's number 1 energy drink; and Perrier, the leading sparkling water in the world.

(iii) List of Subsidiaries and affiliates with percentage of holdings

Premier has no subsidiary but it owns 30% equity of Pernod Ricard Philippines, the marketing and distribution arm of Pernod brands in the country.

(iv) Capital Structure

Type of Security	Amount (in PhP)	Number of Shares		
Authorized Capital Stock				
Common Stock	150,000,000.00	1,500,000		
Subscribed Shares				
Common Stock	150,000,000.00	1,500,000		
Paid-up Capital				
Common Stock	150,000,000.00	1,500,000		

Type of Security	Amount (in PhP)
Par Value	
Common Stock	100.00

(v) Ownership Structure (including percentage of holdings)

Name of Stockholder	Number of Shares	Percentage of Ownership	
Cosco Capital, Inc.	149,999,300	100.00%	

Jose Paulino Santamarina	1	0.00%
Robin Derrick Co Chua	1	0.00%
Susan P. Co	1	0.00%
Ferdinand Vincent P. Co	1	0.00%
Pamela Justine P. Co	1	0.00%
Camille Clarisse P. Co	1	0.00%
Katrina Marie P. Co	1	0.00%

(vi) Board of Directors, Principal Officers and Major Shareholders

Board of Directors				
Jose Paulino Santamarina	Chairman of the Board			
Robin Derrick Co Chua	Director			
Susan P. Co	Director			
Ferdinand Vincent P. Co	Director			
Pamela Justine P. Co	Director			
Camille Clarisse P. Co	Director			
Katrina Marie P. Co	Director			

Officers	
Jose Paulino Santamarina	President
Evelyn B. Binanitan	Treasurer
Maricel B. Joyag	Corporate Secretary

(xiii) The interest which directors of the parties to the transaction have in the transaction

Mr. Jose Paulino Santamarina is a Director of Da Vinci and at the same time the Chairman of the Board and President of Premier, owning nominal shares in the said companies.

Meanwhile, Ms. Susan P. Co is the Vice Chairman of Cosco's Board and owns 24.73% of Cosco's outstanding capital stock. She is also a Director of Premier and owns nominal share.

Mr. Robin Derrick Co Chua Co is a Director of both Da Vinci and Premier, owning nominal shares in the said companies.

Finally, Ms. Camille Clarisse P. Co is a Director of both Da Vinci and Premier, with nominal shareholding. She owns 1.48% of Cosco's outstanding capital stock.

(xiv) Statement as to the steps to be taken, if any, to safeguard the interests of the shareholders

Mr. Lucio L. Co, as the common Director of both parties to the Share Swap Transaction, abstained from voting on the proposed Share Swap Transaction during the special meeting of Da Vinci's Board held on February 19, 2021. The other shareholders of Premier have been notified of the proposed Share Swap Transaction.

Atty. Bienvenido E. Laguesma is an Independent Director of both Cosco and Da Vinci. Hence, he likewise abstained from voting on the proposed

transaction.

(xv) Any other information necessary to enable the investor to make an informed investment decision

The latest articles of incorporation, by-laws, general information sheet, and audited financial statements of Premier are attached as **Annexes "D"**, **"D-1"**, **"D-2"**, **"D-3"**, **"D-4"** and **"D-5"**.

Financial Information of Da Vinci, Cosco, Montosco, Meritus and Premier

Below are comparative tables summarizing the respective financial information of Da Vinci, Cosco, Montosco, Meritus and Premier for the last two fiscal years:

*Php in millions

2018	Da Vinci	Cosco (as Parent Company)	Montosco	Meritus	Premier
Net sales or operating revenues (in PhP)	0.00	1,053,754,323	5,291,847,624	923,272,269	2,368,580,890
Income (loss) from continuing operations (in PhP)	-947,771.35	733,312,220	880,546,741	84,494,041	87,951,281
Long-term obligations and redeemable preferred stock (in PhP)	0.00	4,738,262,456	11,747,820	3,678,442	13,255,672

		Cosco (as Parent			_
2019	Da Vinci	Company)	Montosco	Meritus	Premier
Net sales or operating revenues (in PhP)					
, ,	0.00	1,802,368,868	8,155,525,111	958,828,756	1,603,043,62
Income (loss) from continuing operations (in PhP)	-1,048,020.75	1,437,116,666	1,479,709,485	109,878,189	96,183,324
Long-term obligations and redeemable preferred stock (in PhP)	0.00	4,694,577,373	674.969.257	760.153	10.471.977

Below is a table summarizing the status of the shares of Da Vinci, Cosco, Montosco, Meritus and Premier on a historical and pro forma basis, for the last two fiscal years:

2018	Cosco (as Parent Company)	Da Vinci	Montosco	Meritus	Premier
Book Value per share (in PhP)	12.08	0.014	312.48	144.30	596.50
Cash Dividends declared per share (in PhP)	0.1	0.00	13.33	3.33	0.00
Income (loss) per share from continuing operations (in PhP)	0.20	-0.008	117.41	11.27	58.63

2019	Cosco (as Parent Company)	Da Vinci	Montosco	Meritus	Premier
Book Value per share (in PhP)					
	12.08	0.013	453.66	152.60	627.15
Cash Dividends declared per share (in PhP)	0.12	0.00	6.67	0.00	0.00
Income (loss) per share from continuing operations (in PhP)	0.198	-0.0009	197.30	14.65	64.12

Transactions of the Corporation with each of Cosco, Montosco, Meritus and Premier

During the past two fiscal years, the Corporation did not have any transactions with Cosco, Montosco, Meritus and Premier. Cosco and Da Vinci did not enter into any arrangement, contract, understanding or negotiation in the past, other than the proposed Share Swap Transaction.

(j) The interest which directors of the parties to the transaction have in the transaction

Mr. Lucio L. Co is the Chairman of both Da Vinci's and Cosco's Board. He owns 33% of Cosco's outstanding capital stock and is the ultimate beneficial owner of Invescap Incorporated which is the principal stockholder of Da Vinci. He is also a Director of Montosco and Meritus.

Ms. Susan P. Co is the Vice Chairman of Cosco's Board and owns 24.73% of Cosco's outstanding capital stock. She is also a Director of Montosco, Meritus and Premier, who owns nominal shares in the said companies.

Ms. Camille Clarisse P. Co is a Director of both Da Vinci, Montosco and Premier, with nominal shareholdings. She owns 1.48% of Cosco's outstanding capital stock. She is also the Chairman of the Board and President of Meritus.

Mr. Robin Derrick Co Chua Co is a Director of both Da Vinci and Premier, owning nominal shares in the said companies.

Ms. Jannelle O. Uy is a Director of Da Vinci, as well as the Chairman of the Board and President of Montosco. She has nominal shares in both companies.

Lastly, Atty. Bienvenido E. Laguesma is an Independent Director of both Cosco and Da Vinci.

(k) Statement as to the steps to be taken, if any, to safeguard the interests of the shareholders

A stockholders' meeting will be held on April 8, 2021 for the purpose of presenting to the stockholders the matters set forth above, among other matters, for their approval.

A copy of this Comprehensive Corporate Disclosure will be attached to the notice of the stockholders' meeting, which will be sent out to the stockholders.

(I) Any other information necessary to enable the investor to make an informed investment decision

For more information on Invescap, please see attached corporate records "Annex E" – Articles of Incorporation, "Annex E-1" – By Laws, "Annex E-2" – General Information Sheet, "Annex E-3" – 2019 Audited Financial Statements, "Annex E-4" – 2018 Audited Financial Statements, and "Annex E-5" – 2017 Audited Financial Statements.

To see the before and after organizational structure of the Corporation, please see attached "Annex F and F-1".

"ANNFX A"

SUBSCRIPTION CONTRACT

KNOWN ALL PERSONS BY THESE PRESENT:

This Subscription Contract is made and entered the day of J between: day of January 2021 by and between:

DA VINCI CAPITAL HOLDINGS, INC., a corporation duly organized and existing under the laws of the Philippines with principal office address at No. 900 Romualdez St., Paco, Manila represented herein by its Chairman and President, Mr. Lucio L. Co (referred herein as the "Issuer")

-and-

INVESCAP INCORPORATED, a corporation duly organized and existing under the laws of the Philippines with principal office address at No. 1343 Merced St., Paco, Manila represented herein by its Vice-President, Ms. Ma. Editha D. Alcantara (referred herein as the "Subscriber")

WITHNESSETH THAT:

WHEREAS, the Issuer has an authorized capital of Three Hundred Twenty-Seven Million Six Hundred Thousand Pesos (Php327,600,000.00) divided into One Billion Two Hundred Million (1,200,000) common shares with par value of Two and Three-Tenths Centavos (Php0.023) per share, and Three Billion (3,000,000,000) preferred shares with par value of Ten Centavos (Php0.10) per share:

WHEREAS, on October 26, 2020 and November 20, 2020 remote meetings of the Board of Directors and Stockholders of the Corporation, they have approved the increase of the authorized capital stock of the Corporation to Two Billion Pesos (Php2,000,000,000,000) divided into Twenty Billion (20,000,000,000) common shares at a par value of Ten Centavos (Php0.10).

WHEREAS, the Issuer has offered to sell shares of stock of the Corporation amounting to 25% of the increase of the capital stock, or Four Hundred Eighteen Million One Hundred Thousand Pesos (Php418,100,000.00) to the Subscriber, being the majority stockholder, and the Subscriber is willing and ready to buy the same.

NOW THEREFORE, in consideration of the foregoing and the subscription price indicated hereunder:

1. The Issuer has issued to the Subscriber the following shares of stock:

No. of Shares Subscribed 4,181,000,000 @ P0.10 per share

Amount Paid P104.525.000.00

2. The Subscriber has paid 25% of the subscription amount to the Issuer in the amount of One Hundred Four Million Five Hundred Twenty-Five Thousand Pesos (P104,525,000.00) in cash.

- The said amount paid was duly received by the Treasurer of the Issuer.
- 4. The parties hereby confirm the foregoing upon the signing of this subscription contract.

IN WITNESS WHEREOF, the parties have hereunto signed this Subscription Contract on this _ day of January 2021 in the City of Manila.

DA VINCI CAPITAL HOLDINGS, INC.

INVESCAP INCORPORATED

Subscriber

By:

LUCIO/L. CO

Issuer

Chairman/Preside

Signed in the presence of:

Vice-President

ACKNOWLEDGEMENT

Republic of the Philippines)

City of Manila

BEFORE ME, a Notary of Public in and for City of Manila, Philippines, the 2 of January 2021 personally appeared: day of January 2021 personally appeared:

Name

Lucio L. Co

Representing Da Vinci Capital

Holdings, Inc.

Ma. Editha D. Alcantara

TIN No.

TIN No.

Representing Invescap Incorporated

All known to me and to me known to be the same persons who executed the foregoing Subscription Contract and they acknowledged to me that the same is their free and voluntarily act and deed and of the corporations they represent.

IN WITNESS WHEREOF, I have hereunto set my hand and affixed my notarial seal on this day of January 2021 in the City of Manila.

Doc. No. 244 Page No. 🚫

Book No. XVI Series of 2021. Competent Evidence of Identity

MCLE Compliance No. VI-0024755/05-17-9 No. 900 Flormualdez St., Paco, Manila 1007

"ANNEX B"



REPUBLIC OF THE PHILIPPINES SECURITIES AND EXCHANGE COMMISSION

Ground Floor. Secretariat Building, PICC City Of Pasay, Metro Manila

COMPANY REG. NO. CS200812528

CERTIFICATE OF FILING OF AMENDED ARTICLES OF INCORPORATION

KNOW ALL PERSONS BY THESE PRESENTS:

This is to certify that the amended articles of incorporation of the

MONTOSCO, INC.

(Amending Article III thereof)

copy annexed, adopted on September 14, 2018 by majority vote of the Board of Directors and by the vote of the stockholders owning or representing at least two-thirds of the outstanding capital stock, and certified under oath by the Corporate Secretary and a majority of the Board of Directors of the corporation was approved by the Commission on this date pursuant to the provision of Section 16 of the Corporation Code of the Philippines, Batas Pambansa Blg. 68, approved on May 1, 1980, and copies thereof are filed with the Commission.

Unless this corporation obtains or already has obtained the appropriate Secondary License from this Commission, this Certificate does not authorize it to undertake business activities requiring a Secondary License from this Commission such as, but not limited to acting as: broker or dealer in securities, government securities eligible dealer (GSED), investment adviser of an investment company, close-end or open-end investment company, investment house, transfer agent, commodity/financial futures exchange/broker/merchant, financing/lending company and time shares/club shares/membership certificates issuers or selling agents thereof; nor to operate a fiat money to virtual currency exchange. Neither does this Certificate constitute as permit to undertake activities for which other government agencies require a license or permit.

IN WITNESS WHEREOF, I have set my hand and caused the seal of this Commission to be affixed to this Certificate at Pasay City, Metro Manila, Philippines, this day of April, Twenty Nineteen.

DANIEL P. GABOYO
Assistan Director

SO Order 1188 Series of 2018

STA/qba

COVER SHEET

for Applications at COMPANY REGISTRATION AND MONITORING DEPARTMENT

		Na	ture (of Ap	plicat	tion																S	EC Re	egistr	ation	Numl	oer		
			AME	NDN	ENT														C	S	2	0	0	8	1	2	5	2	8
									4			E			~~~	v Ma	ma												
									_			P	Time	T	npan	y iva	me	1											
M	Q	N	T	0	S	C	0	,		I	N	C																	
						Т		Т	Т		Т		Т	T			Г		Т		П	П							
	-	-			_				_				_	_	_												_	_	
		1																											
													ΔΝ	IENI	DED.	TO:													
												Į			pany		10												
									П					Т				Т	Т	П	Г								
						_		_	_	_	_	느	_	_	_	_	_	_			_	_	_	_	_	_	_	_	
																					-								
																						L							
									Pr	incip	al Off	ice (l	No./\$1	reet/E	Baran	gay/C	ity/T	own)P	rovir	ice)									
U	N	I	T		1	5	0	1		F	E	D	E	R	A	L		T	0	W	E	R							
							~																			-	=		
D	A	S	M	A	R	I	Ñ	A	S		S	T	1	,		B	I	N	0	N	D	0	,	M	A	N	I	L	A
								П									T	T		T	T				1	1	0	0	6
		-		_	_	_		_	-	_	_		COMP	ANY I	NFORM	MATIC	N	_	_	-	_	-	-	_	1	-	10	0	-
1	_		Comp	any Er	mail A	ddres	s	_	1		_	Con	npany	's Tele	phone	Num	ber/s	_	7				- A	Aobile	Numb	er			1
- 1	ing	uire	@r	non	tos	co.c	om.	.ph]					24:	3-38	43							091	783	327	85]
											С	ONT	ACT F	PERS	ON IN	FOR	ITAN	NC											
			Name	of Cou	ntact	Persor		The de	signated	i perso	n <u>MUS</u>	<u>I</u> be a		or/Trust		ner/Offs	cer/Re	sident A		the Co			rle			Mob	oile Nu	mber	
		-	_	_	_	_	_	_		1								1						1					
_	E	Evel	yn I	3. B	ina	nita	n_		_]				_			_	1		(02)	522	-88	01	1				_	
												C	ontac	t Pers	on's	Addr	ess												
										N	o. 90	00 R	omu	alde:	St.,	Pag	0, N	lanik	а										
					*					- T	o be	acco	mpli	shed	буС	RMD	Per	sonn											
Assiç	ned	Proc	10229															Date	•						Sign	ature	!		
, ,001	,,,,,																					•							
																							=						
												_		1															
Do	cum	ent I.	D.																										
Rece	ived b	у Сог	pora	te Fili	ng ar	nd Re	cords	Divi	sion (CFRD))																		
Forw																													
			Corp	orate	and	Parti	nersh	ip Re	egistra	ation	Divisi	ion			_							_	_						
				en Lai											_								_						
						ysis a	nd A	udit [Divisio	n					_	_	_				_	-	_		_		_	_	
				nsing Inlian		onito	rino F	Divisio	n.						_	_						-	_	_					-
	_	1	OUIT	huen n	UU 1VI	J.11(UI	my L	×14121	-11						_		_					-	_	_				_	

AMENDED ARTICLES OF INCORPORATION

OF

MONTOSCO, INC.

KNOW ALL MEN BY THESE PRESENTS:

The undersigned incorporators, all of legal age, and all of whom are citizens and residents of the Republic of the Philippines, have this day voluntarily agreed to form a stock corporation under the laws of the Republic of the Philippines.

AND WE HEREBY CERTIFY:

FIRST: The name of this corporation shall be:

MONTOSCO, INC.

SECOND: A. That the primary purpose of this corporation is

To engage in the business of trading goods such as consumer goods (canned goods, houseware, toiletries, etc.) on the wholesale/retail basis.

B. That the corporation shall have all the express powers of a corporation as provided for under Section 36 of the Corporation Code of the Philippines.

THIRD: That the place where the principal office of the corporation is to be established is at Unit 1501 Federal Tower, Dasmariñas St., Brgv. 282, Zone 026, San Nicolas, Manila 1010.

(As amended by all the members of the Board of Directors and all stockholders representing at least two/thirds (2/3) of the entire issued and outstanding capital stock at a special meeting held on September 14, 2018).

FOURTH: That the term of for which the corporation is to exist is fifty (50) years from the year from and after the date of issuance of the certificate of incorporation.

FIFTH: That the names, nationalities, and residents of the incorporators are as follows;

Name	Nationality	Residence
Baby Gerlie I. Sacro	Filipino	1
Rachelle M. Tan	Filipino	######################################
Maricel Bueno	Filipino	
Wendy A. Valmocina	Filipino	
Ariane Agregado	Filipino	ASTOOTIMICAL ON, Tongo, Manife

SIXTH: That the number of directors of said corporation shall be Five (5) and that the names, nationalities and residences of the first directors who are to serve until their successors are elected and qualified as provided by the by-laws are as follows:



SEVENTH: That the authorized capital stock of the corporation is Seven Hundred Fifty Million (P750,000,000.00) pesos in lawful money of the Philippines, divided into Seven Million Five Hundred (7,500,000,000) shares with the par value of One Hundred Pesos (P100.00) each.

(As amended by all the members of the Board of Directors and all stockholders representing at least two/thirds (2/3) of the entire issued and outstanding capital stock at a special meeting held on December 08, 2016).

EIGHT: That at least 25% of the authorized capital stock has been subscribed and at least 25% of the total subscription has been paid as follows:

Name	Nationality	No. of Shares Subscribed	Amount Subscribed	Amount Paid
Baby Gerlie I. Sacro	Filipino	5,000	500,000.00	125,500.00
Rachelle Tan	Filipino	5,000	500,000.00	125,500.00
Maricel Bueno	Filipino	5,000	500,000.00	125,000.00
Wendy Valmocina	Filipino	5,000	500,000.00	125,000.00
Ariane Agregado	Filipino	<u>5,000</u>	500.000.00	125,000.00
Total		25,000	2,500,000.00	625,000.00

NINTH: No transfer of stock or interest which would reduce the stock ownership of Filipino citizens to less than the required percentage of the capital stock as provided by existing laws shall be allowed or permitted to be recorded in the proper books of the corporation and this restriction shall be indicated in all or its stock certificates issued by the corporation.

TENTH: That Rachelle Tan has been elected by the subscribers as treasurer of the Corporation to act as such until his/her successor is duly elected and qualified in accordance with the by-laws; and that as such Treasurer, he/she has been authorized to receive for and in the name and for the benefit of the corporation, all subscriptions paid by the subscribers.

ELEVENTH: That the corporation manifests its willingness to change its corporate name in the event another person, firm or entity has acquired a prior right to use the said firm name or one deceptively or confusingly similar to it.

In Witness whereof, we have set out hands this 29th day of July, 2008 at Manila.

(Signed) BABY GERLIE I. SACRO (Signed)
RACHELLE TAN

(Signed)
MARICEL BUENO

(Signed) WNEDY VALMOCINA

(Signed)
ARIANE L. AGREGADO

WITNESSES:

ACKNOWLEDGEMENT

Republic of the Philippines)
Manila.) S.S.

BEFORE ME, a Notary Public in and for Manila Philippines, this 20th day of March, 2006, personally appeared:

Name	Community Tax Certificate No.	Date & Place Issued
Baby Gerlie I. Sacro	13416098	January 11, 2008/Manila
Rachelle Tan	13260163	January 30, 2008/Manila
Maricel Bueno	12249799	January 30, 2008/Manila
Wendy Valmocina	12249819	January 30, 2008/Manila
Ariane Agregado	12249808	January 30, 2008/Manila

all known to me and to me known to be the same persons who executed the foregoing ARTICLES OF INCORPORATION and acknowledged to me that the same is their free and voluntarily act and deed.

IN TESTIMONY WHEREOF, I have hereunto set my hand and affixed my notarial seal on the date and at the first above written.

Doc. No. 461; Page No. 93; Book No. 10; Series of 2008 (SIGNED)
ATTY. RICHARD L. ANOLIN
NOTARY PUBLIC
Until December 31, 2009
IBP LIFETIME NO. 05179/02-12-05/MLA
PTR NO. 6247984/1-7-08/MLA
ROLL NO. 33596

(STOCK)

BY - LAWS

OF

MONTOSCO, INC.

(Name of Corporation)

ARTICLE I

SUBSCRIPTION, ISSUANCE AND TRANSFER OF SHARES

Section 1. Subscriptions - Subscribers to the capital stock of the corporation shall pay the value of the stock in accordance with the terms and conditions prescribed by the Board of Directors. Unpaid subscriptions shall not earn interest unless determined by the Board of Directors.

Section 2. Certificate - The stockholder shall be entitled to one or more certificates for fully paid stock subscription in his name in the books of the corporation. The certificates shall contain the matters required by law and the Articles of Incorporation. They shall be in such form and design as may be determined by the Board of Directors and numbered consecutively. The certificate shall be signed by the President, countersigned by the Secretary or Assistant Secretary, and sealed with the corporate seal.

Section 3. Transfer of Shares - Subject to the restrictions, terms and conditions contained in the Articles of Incorporation, shares may be transferred, sold, assigned or pledged by delivery of the certificates duly indorsed by the stockholder, his attorney-in-fact, or other legally authorized person. The transfer shall be valid and binding on the corporation only upon record thereof in the books of the corporation. The Secretary shall cancel the stock certificates and issue new certificates to the transferee.

No share of stock against which the corporation holds unpaid claim shall be transferable in the books of the corporation.

All certificates surrendered for transfer shall be stamped "Cancelled" on the face thereof, together with the date of cancellation, and attached to the corresponding stub with the certificate book.


Section 4. Lost Certificates - In case any stock certificate is lost, stolen, or destroyed, a new certificate may be issued in lieu thereof in accordance with the procedure prescribed under Section 73 of the Corporation Code.

BL-S-97-01

p. 1

conformed copy







ARTICLE II

MEETINGS OF STOCKHOLDERS

Section 1. Annual / Regular Meetings - The annual/regular meetings of stockholders shall be held at the principal office on _______ of each year, if legal holiday, then on the day following.

Section 2. Special Meeting - The special meetings of stockholders, for any purpose or purposes, may at any time be called by any of the following: (a) Board of Directors, at its own instance, or at the written request of stockholders representing a majority of the outstanding capital stock, (b) President.

Section 3. Place of Meeting - Stockholders meetings, whether regular or special, shall be held in the principal office of the corporation or at any place designated by the Board of Directors in the city or municipality where the principal office of the corporation is located.

Section 4. Notice of Meeting - Notices for regular or special meetings of stockholders may be sent by the Secretary by personal delivery or by mail at least two (2) weeks prior to the date of the meeting to each stockholder of record at his last known address. The notice shall state the place, date and hour of the meeting, and the purpose or purposes for which the meeting is called.

When the meeting of stockholders is adjourned to another time or place, it shall not be necessary to give any notice of the adjourned meeting if the time and place to which the meeting is adjourned are announced at the meeting at which the adjournment is taken. At the reconvened meeting, any business may be transacted that might have been transacted on the original date of the meeting.

Section 5. Quorum - Unless otherwise provided by law, in all regular or special meeting of stockholders, a majority of the outstanding capital stock must be present or represented in order to constitute a quorum. If no quorum is constituted, the meeting shall be adjourned until the requisite amount of stock shall be present.

Section 6. Conduct of Meeting - Meeting of the stockholders shall be presided over by the President, or in his absence, by a chairman to be chosen by the stockholders. The Secretary, shall act as Secretary of every meetings, but if not present, the chairman of the meeting shall appoint a secretary of the meeting.


Section 7. Manner of Voting - At all meetings of stockholders, a stockholder may vote in person or by proxy. Unless otherwise provided in the proxy, it shall be valid only for the meeting at which it has been presented to the Secretary. All proxies must be in the hands of the Secretary before the time set for the meeting. Proxies filed with the Secretary may be revoked by the stockholders either in an instrument in writing duly presented and recorded with the Secretary, prior to a scheduled meeting or by their personal presence at the meeting.

The Care



agmucha







Section 8. Closing of Transfer Books or Fixing of Record Date - For the purpose of determining the stockholders entitled to notice of, or to vote at, any meeting of stockholders or any adjournment thereof or to receive payment of any dividend, the Board of Directors may provide that the stock and transfer books be closed for ten (10) working days immediately preceding such meeting.

ARTICLE III

BOARD OF DIRECTORS

- Section 1. Powers of the Board Unless otherwise provided by law, the corporate powers of the corporation shall be exercised, all business conducted and all property of the corporation controlled and held by the Board of Directors to be elected by and from among the stockholders. Without prejudice to such powers as may be granted by law, the Board of Directors shall also have the following powers:
 - a.) From time to time, to make and change rules and regulations not inconsistent with these by-laws for the management of the corporation's business and affairs;
 - b.) To purchase, receive, take or otherwise acquire for and in the name of the corporation, any and all properties, rights, or privileges, including securities and bonds of other corporations, for such consideration and upon such terms and conditions as the Board may deem proper or convenient;
 - c.) To invest the funds of the corporation in other corporations or for purposes other than those for which the corporation was organized, subject to such stockholders' approval as may be required by law;
 - d.) To incur such indebtedness as the Board may deem necessary, to issue evidence of indebtedness including without limitation, notes, deeds of trust, bonds, debentures, or securities, subject to such stockholders approval as may be required by law, and/or pledge, mortgage, or otherwise encumber all or part of the properties of the corporation;
 - e.) To establish pension, retirement, bonus, or other types of incentives or compensation plans for the employees, including officers and directors of the corporation;
 - f.) To prosecute, maintain, defend, compromise or abandon any lawsuit in which the corporation or its officer are either plaintiffs or defendants in connection with the business of the corporation;

- g.) To delegate, from time to time, any of the powers of the Board which may lawfully be delegated in the course of the current business of the corporation to any standing or special committee or to any officer or agent and to appoint any person to be agent of the corporation with such powers and upon such terms as may be deemed fit;
- h.) To implement these by-laws and to act on any matter not covered by these by-laws, provided such matter does not require the approval or consent of the stockholders under the Corporation Code.
- Section 2. Election and Term The Board of Directors shall be elected during each regular meeting of stockholders and shall hold office for one (1) year and until their successors are elected and qualified.
- Section 3. Vacancies Any vacancy occurring in the Board of Directors other than by removal by the stockholders or by expiration of term, may be filled by the vote of at least a majority of the remaining directors, if still constituting a quorum; otherwise, the vacancy must be filled by the stockholders at a regular or at any special meeting of stockholders called for the purpose. A director so elected to fill a vacancy shall be elected only for the unexpired term of his predecessor in office.

The vacancy resulting from the removal of a director by the stockholders in the manner provided by law may be filled by election at the same meeting of stockholders without further notice, or at any regular or at any special meeting of stockholders called for the purpose, after giving notice as prescribed in these by-laws.

- Section 4. Meetings Regular meetings of the Board of Directors shall be held once a month on such dates and at places as may be called by the Chairman of the Board, or upon the request of a majority of the Directors.
- Section 5. Notice Notice of the regular or special meeting of the Board, specifying the date, time and place of the meeting, shall be communicated by the Secretary to each director personally, or by telephone, telegram, or by written message. A director may waive this requirement, either expressly or impliedly.
- Section 6. Quorum A majority of the number of directors as fixed in the Articles of Incorporation shall constitute a quorum for the transaction of corporate business and every decision of at least a majority of the directors present at a meeting at which there is a quorum shall be valid as a corporate act, except for the election of officers which shall require the vote of a majority of all the members of the Board.
- Section 7. Conduct of the Meetings Meetings of the Board of Directors shall be presided over by the Chairman of the Board, or in his absence, by any other director chosen by the Board. The Secretary, shall act as secretary of every meeting, if not present, the Chairman of the meeting, shall appoint a secretary of the meeting.



Section 8. Compensation - By- resolution of the Board, each director shall receive a reasonable per diem allowance for his attendance at each meeting of the Board. As compensation, the Board shall receive and allocate an amount of not more than ten percent (10%) of the net income before income tax of the corporation during the preceding year. Such compensation shall be determined and apportioned among the directors in such manner as the Board may deem proper, subject to the approval of stockholders representing at least a majority of the outstanding capital stock at a regular or special meeting of the stockholders.

ARTICLE IV

OFFICER

Section 1. Election / Appointment - Immediately after their election, the Board of Directors shall formally organize by electing the President, the Vice-President, the Treasurer, and the Secretary at said meeting.

The Board may, from time to time, appoint such other officers as it may determine to be necessary or proper. Any two (2) or more positions may be held concurrently by the same person, except that no one shall act as President and Treasurer or Secretary at the same time.

Section 2. President - The President shall be the Chief Executive Officer of the corporation and shall exercise the following functions:

- a.) To preside at the meetings of the stockholders;
- b.) To initiate and develop corporate objectives and policies and formulate long range projects, plans and programs for the approval of the Board of Directors, including those for executive training, development and compensation;
- c.) To supervise and manage the business affairs of the corporation upon the direction of the Board of Directors;
- d.) To implement the administrative and operational policies of the corporation under his supervision and control;
- e.) To appoint, remove, suspend or discipline employees of the corporation, prescribe their duties, and determine their salaries;
- f.) To oversee the preparation of the budgets and the statements of accounts of the corporation;
- g.) To represent the corporation at all functions and proceedings;



BL-S-97-01

p. 5

conformed copy

- h.) To execute on behalf of the corporation all contracts, agreements and other instruments affecting the interests of the corporation which require the approval of the Board of Directors.
- i.) To make reports to the Board of Directors and stockholders;
- j.) To sign certificates of stock;
- k.) To perform such other duties as are incident to his office or are entrusted to him by the Board of Directors.

Harafmanna

Section 3. The Vice-President - He shall, if qualified, act as President in the absence of the latter. He shall have such other powers and duties as may from time to time be assigned to him by the Board of Directors or by the President.

Section 4. The Secretary - The Secretary must be a resident and a citizen of the Philippines. He shall have the following specific powers and duties:

- a.) To record the minutes and transactions of all meetings of the directors and the stockholders and to maintain minute books of such meetings in the form and manner required by law;
- b.) To keep record books showing the details required by law with respect to the stock certificates of the corporation, including ledgers and transfer books showing all shares of the corporation subscribed, issued and transferred;
- c.) To keep the corporate seal and affix it to all papers and documents requiring a seal, and to attest by his signature all corporate documents requiring the same;
- d.) To attend to the giving and serving of all notices of the corporation required by law or these by-laws to be given;
- e.) To certify to such corporate acts, countersign corporate documents or certificates, and make reports or statements as may be required of him by law or by government rules and regulations.
- f.) To act as inspector at the election of directors and, as such, to determine the number of shares of stock outstanding and entitled to vote, the shares of stock represented at the meeting, the existence of a quorum, the validity and effect of proxies, and to receive votes, ballots or consents, hear and determine questions in connection with the right to vote, count and tabulate all votes, determine the result, and do such acts as are proper to conduct the election.
- g.) To perform such other duties as are incident to his office or as may be assigned to him by the Board of Directors or the President.



BL-S-97-01

p. 6

conformed copy

- a.) To keep full and accurate accounts of receipts and disbursements in the books of the corporation;
- b.) To have custody of, and be responsible for, all the funds, securities and bonds of the corporation;
- c.) To deposit in the name and to the credit of the corporation, in such bank as may be designated from time to time by the Board of Directors, all the moneys, funds, securities, bonds, and similar valuable effects belonging to the corporation which may come under his control;
- d.) To render an annual statements showing the financial condition of the corporation and such other financial reports as the Board of Directors, or the President may, from time to time require;
- e.) To prepare such financial reports, statements, certifications and other documents which may, from time to time, be required by government rules and regulations and to submit the same to the proper government agencies;
- f.) To exercise such powers and perform such duties and functions as may be assigned to him by the President.
- Section 6. Term of Office The term of office of all officers shall be one (1) year and until their successors are duly elected and qualified.
- Section 7. Vacancies If any position of the officers becomes vacant by reason of death, resignation, disqualification or for any other cause, the Board of Directors, by majority vote may elect a successor who shall hold office for the unexpired term.
- Section 8. Compensation The officers shall receive such renumeration as the Board of Directors may determine. A director shall not be precluded from serving the corporation in any other capacity as an officer, agent or otherwise, and receiving compensation therefor.

ARTICLE V

OFFICES

Section 1. The principal office of the corporation shall be located at the place stated in Article III of the Articles of Incorporation. The corporation may have such other branch offices, either within or outside the Philippines as the Board of Directors may designate.

horrough



Mary

ARTICLE VI

AUDIT OF BOOKS, FISCAL YEAR AND DIVIDENDS

- Section 1. External Auditor At the regular stockholders' meeting, the external auditor of the corporation for the ensuing year shall be appointed. The external auditor shall examine, verify and report on the earnings and expenses of the corporation.
- Section 2. Fiscal Year The fiscal year of the corporation shall begin on the first day of January and end on the last day of December of each year.
- Section 3. Dividends Dividends shall be declared and paid out of the unrestricted retained earnings which shall be payable in cash, property, or stock to all stockholders on the basis of outstanding stock held by them, as often and at such times as the Board of Directors may determine and in accordance with law.

ARTICLE VII

SEAL


Section 1. Form and Inscriptions - The corporate seal shall be determined by the Board of Directors.

ARTICLE VIII

AMENDMENTS

Section 1. These by-laws may be amended or repealed by the affirmative vote of at least a majority of the Board of Directors and the stockholders representing a majority of the outstanding capital stock at any stockholders' meeting called for that purpose. However, the power to amend, modify, repeal or adopt new by-laws may be delegated to the Board of Directors by the affirmative vote of stockholders representing not less than two-thirds of the outstanding capital stock; provided, however, that any such delegation of powers to the Board of Directors to amend, repeal or adopt new by-laws may be revoked only by the vote of stockholders representing a majority of the outstanding capital stock at a regular or special meeting.









foregoing by-laws and hereunto affix	
incorporators; 2. If filed after incorporation, should	rporation, these by-laws should be signed by all d be signed by majority of the subscribers and tificate for the adoption of the by-laws.)
BABY GERLIE SACRO	RACHE LE TAN
MARICEL BUENO	Matalana wendy Walmocina
ARIANT AGREGADO	
BL-S-97-01	p. 9 conformed copy

"ANNEX B-2"

GENERAL INFORMATION SHEET (GIS)

FOR THE YEAR 2020

STOCK CORPORATION

GENERAL INSTRUCTIONS:

- 1. FOR USER CORPORATION: THIS GIS SHOULD BE SUBMITTED WITHIN THIRTY (30) CALENDAR DAYS FROM THE DATE OF THE ANNUAL STOCKHOLDERS' MEETING. DO NOT LEAVE ANY ITEM BLANK. WRITE "N.A." IF THE INFORMATION REQUIRED IN A PLICALE TO THE CORPORATION OR "NONE" IF THE INFORMATION IS NON-EXISTENT. IF THE ANNUAL STOCKHOLDERS' MEETING IS HELD ON THE OTHER THAN THAT STATED IN THE BY-LAWS, THE GIS SHALL BE SUBMITTED WITHIN THIRTY (30) CALENDAR DAYS AFTER THE ELECTION OF THE DIRECTORS, TRUSTEES AND OFFICERS OF THE CORPORATION AT THE ANNUAL MEMBERS' MEETING.
- 2. IF NO MEETING IS HELD, THE CORPORATION SHALL SUBMIT THE GIS NOT LATER THAN JANUARY 30 OF THE FOLLOWING YEAR. HOWEVER, SHOULD AN ANNUAL STOCKHOLDERS' MEETING BE HELD THEREAFTER, A NEW GIS SHALL BE SUBMITTED/FILED.
- 3. THIS GIS SHALL BE ACCOMPLISHED IN ENGLISH AND CERTIFIED AND SWORN TO BY THE CORPORATE SECRETARY OF THE CORPORATION.
- 4. THE SEC SHOULD BE TIMELY APPRISED OF RELEVANT CHANGES IN THE SUBMITTED INFORMATION AS THEY ARISE. FOR CHANGES RESULTING FROM ACTIONS THAT AROSE BETWEEN THE ANNUAL MEETINGS, THE CORPORATION SHALL SUBMIT AMENDED GIS CONTAINING THE NEW INFORMATION TOGETHER WITH A COVER LETTER SIGNED THE CORPORATE SECRETARY OF THE CORPORATION. THE AMENDED GIS AND COVER LETTER SHALL BE SUBMITTED WITHIN SEVEN (7) DAYS AFTER SUCH CHANGE OCCURED OR BECAME EFFECTIVE.
- 5. SUBMIT FOUR (4) COPIES OF THE GIS TO THE RECEIVING SECTION AT THE SEC MAIN OFFICE, OR TO SEC SATELLITE OFFICES OR EXTENSION OFFICES. ALL COPIES SHALL UNIFORMLY BE ON A4 OR LETTER-SIZED PAPER. THE PAGES OF ALL COPIES SHALL USE ONLY ONE SIDE
- 6. ONLY THE GIS ACCOMPLISHED IN ACCORDANCE WITH THESE INSTRUCTIONS SHALL BE CONSIDERED AS HAVING BEEN FILED.
- 7. THIS GIS MAY BE USED AS EVIDENCE AGAINST THE CORPORATION AND ITS RESPONSIBLE DIRECTORS/OFFICERS FOR ANY VIOLATION OF EXISTING LAWS, RULES AND REGULATIONS

LAWS, RULES AND REGULATIONS						
***************************************	PLEASE PRINT LEGIB	Y =====				
CORPORATE NAME: MON'	DATE REGISTERED: August 13, 2008					
BUSINESS/TRADE NAME: MONT	FISCAL YEAR END:					
SEC REGISTRATION NUMBER: CS20	00812528			December 31st		
DATE OF ANNUAL MEETING PER BY-LAWS:	CORPORATE TAX IDENTIFICATION NUMBER (TIN)					
30th	007-097-056					
ACTUAL DATE OF ANNUAL MEETING:	, ,			WEBSITE/URL ADDRESS:		
Augu	st 18, 2020			N/A		
COMPLETE PRINCIPAL OFFICE ADDRESS:				E-MAIL ADDRESS:		
	Unit 1501 Federal Tower, Dasmariñas St., San Nicolas, Manila					
COMPLETE BUSINESS ADDRESS: Unit 1501 Federal Tower, D	asmariñas St., San Nicola	·		FAX NUMBER: (02) 8353-9680		
NAME OF EXTERNAL AUDITOR & ITS SIGNING PARTNER:		SEC ACCRE	EDITATION NUMBER (if applicable):	TELEPHONE NUMBER(S):		
R.G. Manabat & Company / Gregorio I. San	nbrano, Jr.		N/A	(02) 8243-5530 / 8243-8343		
PRIMARY PURPOSE/ACTIVITY/INDUSTRY PRESENTLY E	NGAGED IN:	INDUST	RY CLASSIFICATION:	GEOGRAPHICAL CODE:		
To engage in the business of trading goods such as wholesale/retail basis	consumer goods on		N/A	N/A		
IN						
PARENT COMPANY	SEC REGISTRATIO	N NO.		DRESS		
Cosco Capital, Inc.	147669	N NO		dez St., Paco, Manila		
SUBSIDIARY/AFFILIATE N/A	N/A	EC REGISTRATION NO. N/A		DRESS N/A		
				1		
No	TE: USE ADDITIONAL SHEET	IF NECESSA	ARY			

GENERAL INFORMATION	
STOCK CORPORAT	
	HBLY ====================================
_	ONTOSCO, INC.
A. Is the Corporation a covered person under the Anti Mon (AMLA), as amended? (Rep. Acts. 9160/9164/10167/103	
Please check the appropriate box:	
1.	
a. Banks	Levelor dealers in presions mately who as a
☐ b. Offshore Banking Units	4. Jewelry dealers in precious metals, who, as a business, trade in precious metals
c. Quasi-Banks	business, trude in precious means
d. Trust Entities	
e. Non-Stock Savings and Loan Associations	
f. Pawnshops	
g. Foreign Exchage Dealers	5. Jewelry dealers in precious stones, who, as a
h. Money Changers	business, trade in precious stone
i. Remittance Agentsj. Electronic Money Issuers	
k. Financial Institutions which Under Special Laws are subject to	
Bangko Sentral ng Pilipinas' (BSP) supervision and/or regulation,	Company service providers which, as a business,
including their subsidiaries and affiliates.	6. provide any of the following services to third
2.	parties:
a. Insurance Companies	
☐ b. Insurance Agents	a. acting as a formation agent of juridical persons
c. Insurance Brokers	b. acting as (or arranging for another person to act as)
d. Professional Reinsurers	a director or corporate secretary of a company, a
e. Reinsurance Brokers	partner of a partnership, or a similar position in relation to other juridical persons
f. Holding Companies	relation to other juridical persons
g. Holding Company Systems h. Pre-need Companies	c. providing a registered office, business address or
i. Mutual Benefit Association	accommodation, correspondence or administrative
j. All Other Persons and entities supervised and/or regulated by the	address for a company, a partnership or any other
Insurance Commission (IC)	legal person or arrangement
3.	
a. Securities Dealers	d. acting as (or arranging for another person to act as)
b. Securities Brokers	a nominee shareholder for another person
c. Securities Salesman	7. Persons who provide any of the following services:
d. Investment Houses	a. managing of client money, securities or other assets
e. Investment Agents and Consultants	
f. Trading Advisors	b. management of bank, savings or securities accounts
g. Other entities managing Securities or rendering similar services	_
h. Mutual Funds or Open-end Investment Companies	c. organization of contributions for the creation,
i. Close-end Investment Companies	operation or management of companies
j. Common Trust Funds or Issuers and other similar entities k. Transfer Companies and other similar entities	d. creation, operation or management of juridical
l. Other entities administering or otherwise dealing in currency,	persons or arrangements, and buying and selling
commodities or financial derivatives based there on	business entities
☐ m. Entities administering of otherwise dealing in valuable objects	8. None of the above
n. Entities administering or otherwise dealing in cash Substitutes and	Describe To engage in the business of trading of goods such
other similar monetary instruments or property supervised and/or	nature of as consumer goods on wholesale / retail basis
regulated by the Securities and Exchange Commission (SEC)	business:
B. Has the Corporation complied with the requirements on Custor	
(CDD) or Know Your Customer (KYC), record-keeping, and sub	mission of reports C Yes C No
under the AMLA, as amended, since the last filing of its GIS?	

GIS_STOCK(v.2019) Page 2

CAPITAL STRUCTURE

MONTOSCO, INC.

AMOUNT (PhP)

NUMBER OF

		TYPE OF SHARES *	SHARES	PAR/STATED VALUE		R/STATED VALUE (No. of shares X Par/Stated Va	
		COMMON	7,500,000	100.00		750,000,000.00	
		TOTAL	7,500,000		TOTAL P	750,000,000.0	0
SUBSCRIBED CAP	PITAL						
FILIPINO	NO. OF STOCK- HOLDERS	TYPE OF SHARES *	NUMBER OF SHARES	NUMBER OF SHARES IN THE HANDS OF THE PUBLIC **	PAR/STATED VALUE	AMOUNT (PhP)	% OF OWNERSHIP
				100			100,000
	7	COMMON	7,500,000	100	0.00	750,000,000.00	100.00%
		COMMON			momat. D	##A AAA AAA AA	400.000
		TOTAL	7,500,000	TOTAL	TOTAL P	750,000,000.00	100.00%
F O R E I G N (INDICATE BY NATIONALITY)	NO. OF STOCK- HOLDERS	TYPE OF SHARES *	NUMBER OF SHARES	NUMBER OF SHARES IN THE HANDS OF THE PUBLIC **	PAR/STATED VALUE	AMOUNT (PhP)	% OF OWNERSHIP
N/A	N/A	N/A	N/A	N,	/A	N/A	N/A
Percentage of Fo	reign Equity :	TOTAL	0	TOTAL	TOTAL P	0.00	0.00%
PAID-UP CAPIT	PAT			TOTAL	SUBSCRIBED P	750,000,000.00	100.00%
FILIPINO	NO. OF STOCK- HOLDERS	TYPE OF SHARES *	NUMBER OF SHARES	PAR/STAT	ED VALUE	AMOUNT (PhP)	% OF OWNERSHIP
	7	COMMON	7,500,000	100	0.00	750,000,000.00	100.00%
		TOTAL	7,500,000	TOTAL P		750,000,000.00	100.00%
FOREIGN (INDICATE BY NATIONALITY)	NO. OF STOCK- HOLDERS	TYPE OF SHARES *	NUMBER OF SHARES	PAR/STAT		AMOUNT (PhP)	% OF OWNERSHIP
	N/A	N/A	N/A	N,	/A	N/A	N/A
N/A							
N/A							
N/A		TOTAL	0		TOTAL P	0.00	0.00%
N/A		TOTAL	0	TOTAL PAID-U		0.00 750,000,000.00	0.00% 100.00%
N/A Common, Prefe		NOTE	0 E: USE ADDITION		P P		

CORPORATE NAME:

AUTHORIZED CAPITAL STOCK

STOCK CORPORATION

PLEASE PRINT LEGIBLY ===

CORPORATE NAME:	MONTOSCO, I	NC.						
	Di	RECT	ORS /	OFFICI	ERS			
NAME/CURRENT RESIDENTIAL ADDRESS	NATIONALITY	INC'R	BOARD	GENDER	STOCK HOLDER	OFFICER	EXEC. COMM.	TAX IDENTIFICATION NUMBER
1. JANNELLE O. UY	Filipino	N	С	F	Y	Chairman and President	N/A	***************************************
2. LUCIO L. CO	Filipino	N	м	М	Y	Director	N/A	
3. SUSAN P. CO	Filipino	N	М	F	Y	Director	N/A	
4. PAMELA JUSTINE P. CO	Filipino	N	М	F	Y	Director	N/A	
5. CAMILLE CLARISSE P. CO	Filipino	N	м	М	Y	Director	N/A	
6. MARICEL B. JOYAG	Filipino	N	N	F	N	Vice- President	N/A	
7. EVELYN B. BINANITAN	Filipino	N	N	F	N	Corporate Secretary	N/A	
8. MARIA CRISANTA A. RELOS	Filipino	N	N	F	N	Treasurer	N/A	*******
INCTRICTION:								

FOR SEX COLUMN, PUT "F" FOR FEMALE, "M" FOR MALE.

FOR BOARD COLUMN, PUT "C" FOR CHAIRMAN, "M" FOR MEMBER, "I" FOR INDEPENDENT DIRECTOR. FOR INC'R COLUMN, PUT "" IF AN INCORPORATOR, "N" IF NOT.

FOR STOCKHOLDER COLUMN, PUT "Y" IF A STOCKHOLDER, "N" IF NOT.

FOR OFFICER COLUMN, INDICATE PARTICULAR POSITION IF AN OFFICER, FROM VP UP INCLUDING THE POSITION OF THE TREASURER,

SECRETARY, COMPLIANCE OFFICER AND/OR ASSOCIATED PERSON.

FOR EXECUTIVE COMMITTEE, INDICATE "C" IF MEMBER OF THE COMPENSATION COMMITTEE; "A" FOR AUDIT COMMITTEE; "N" FOR NOMINATION GIS STOCK (V. AND ELECTION COMMITTEE. ADDITIONALLY WRITE "C" AFTER SLASH IF CHAIRMAN AND "M" IF MEMBER.

STOCK CORPORATION

==============		= PLEASE PRI	NT LEGIBLY ====			
CORPORATE NAME:	MONTOSCO	, INC.				
TOTAL NUMBER OF STOCKHOLDERS:	7	1	NO. OF STOCKHOLDE	RS WITH 10	O OR MORE SHARES	1 1
TOTAL ASSETS BASED ON LATEST AUDITED FIN	IANCIAL STATE	MENTS:	5,526,073,931.00			
	S	TOCKHOLDER'S	INFORMATION			
		SHARES S	UBSCRIBED			
NAME, NATIONALITY AND CURRENT RESIDENTIAL ADDRESS	ТУРЕ	NUMBER	AMOUNT (PhP)	% OF OWNER- SHIP	AMOUNT PAID (PhP)	TAX IDENTIFICATION NUMBER
1 COSCO CAPITAL, INC.	COMMON	7,499,994	749,999,400.00			
FILIPINO				100.00%	749,999,400.00	
	TOTAL	7,499,994	749,999,400.00			
2. LUCIO L. CO	COMMON	1	100.00			
FILIPINO				0.00%	100.00	
	TOTAL	1	100.00	0.0070	100.00	
3. SUSAN P. CO	COMMON	1	100.00			
FILIPINO	COMMON	-	100.00			
	s ,			0.00%	100.00	400.050.001
	TOTAL	1	100.00			
4. JANNELLE O. UY	COMMON	1	100.00			
FILIPINO				0.00%	100.00	
	TOTAL	1	100.00			
5. PAMELA JUSTINE P. CO	COMMON	1	100.00			
FILIPINO				0.000		
	•			0.00%	100.00	
C CAMULTE CLADICSE D. CO	COMMON	1	100.00			
6. CAMILLE CLARISSE P. CO FILIPINO	COMMON	1	100.00			
**************************************	£			0.00%	100.00	
MAKATI CITY	TOTAL	1	100.00			
7. KATRINA MARIE P. CO	COMMON	1	100.00			
FILIPINO				0.00%	100.00	
MAKATI CITY	TOTAL	1	100.00			
TOTAL AMOUNT O	F SUBSCRIBE	D CAPITAL		100.00%	5 50.0	200 000 00
	NT OF PAID-UP CA		750,0	00,000.00		

INSTRUCTION: SPECIFY THE TOP 20 STOCKHOLDERS AND INDICATE THE REST AS OTHERS

Note: For PDTC Nominee included in the list, please indicate further the beneficial owners owning more than 5% of any class of the company's voting securities.
Attach separate sheet, if necessary.

STOCK CORPORATION

		- PLEA	SE PRINT LEGIBL	.Y	=========	======		
CORPORATE NAME:	MONTOSCO, INC.							
1. INVESTMENT OF COR FUNDS IN ANOTHER			AMOUNT ((PhP)	DATE O	F BOARD RESOLUTION	
1.1 STOCKS			N/A				N/A	
1.2 BONDS/COMME by Private Corpo	RCIAL PAPER (Issued		N/A				N/A	
1.3 LOANS/ CREDIT			N/A				N/A	
1.4 GOVERNMENT T	REASURY BILLS		N/A				N/A	
1.5 OTHERS			N/A				N/A	
2. INVESTMENT OF CORPORATE FUNDS IN ACTIVITIES UNDER ITS SECONDARY PURPOSES (PLEASE SPECIFY:)					DATE OF BO		DATE OF STOCKHOLDERS RATIFICATION	
	N/A				N/A		N/A	
3. TREASURY SHARES					NO. OF SHA	RES	% AS TO THE TOTAL NO. OF SHARES ISSUED	
		N/A						
4. UNRESTRICTED/UNA	PPROPRIATED RETAINI	ED EARNI	NGS AS OF END	OF L	AST FISCAL YE	AR : 1,702,	740,656.00	
5. DIVIDENDS DECLARE	D DURING THE IMMEDIA	ATELY PR	ECEDING YEAR	:				
ТҮРЕ	OF DIVIDEND		I	AMOUNT (PhP) DATE DECLAREI				
5.1 CASH				50,000,000.00			December 5, 2019	
5.2 STOCK				N/A			N/A	
5.3 PROPERTY				N/A			N/A	
		TOTAL			P			
6. ADDITIONAL SHARES								
DATE		SHARES		AMOUNT N/A				
N/A	N	/A				N/A		
SECONDARY LICENSE/RE		AND OTE						
NAME OF AGENCY:	SEC			BSP			IC	
TYPE OF LICENSE/REGN.	N/A			N/A			N/A	
DATE ISSUED:	N/A			N/A			N/A	
DATE STARTED OPERATIONS:	N/A			N/A			N/A	
TOTAL ANNUAL CO DIRECTORS DURING T YEAR (i	HE PRECEDING FISCAL	TOTAL	NO. OF OFFICE	RS	TOTAL NO. OF		TOTAL MANPOWER COMPLEMENT	
1,878,5	96.00		20		55		75	

I, EVELYN B. BINANITAN Corporate Secretary of MONTOSCO, INC. declare under penalty of perjury that all matters set forth in this GIS have been made in good faith, duly verified by me and to the best of my knowledge and belief are true and correct.

I hereby attest that all the information in this GIS are being submitted in compliance with the rules and regulations of the Securities and Exchange Commission (SEC) the collection, processing, storage and sharing of said information being necessary to carry out the functions of public authority for the performance of the constitutionally and statutorily mandated functions of the SEC as a regulatory agency.

I further attest that I have been authorized by the Board of Directors/Trustees to file this GIS with the SEC.

I understand that the Commission may place the corporation under delinquent status for failure to submit the reportorial requirements three (3) times, consecutively or intermittently, within a period of five (5) years (Section 177, RA No. 11232).

Done this SERay of 2020 2020 in the City of Manila.

VELYN B. BINANITAN Corporate Secretary

SUBSCRIBED AND SWORN TO before me in the City of Manila on ________

SEP 0 7 2020 by affiant who

personally appeared before me and exhibited to me her Tax Identification Card with no.

by the Bureau of Internal Revenue.

Doc. No. 45

Page No. 🙀

Book No. 14

Series of 2020.

CHERITE LYME MAY R. PUREZA

Notary Public for the City of Manila

Compaission by 2020-079 until Dec. 31, 2021

Ryl No. 58325

IBP Lifetime Member No. 09093
PTR No. 9120218/01-02-2020/Mla.

MCLE Compliance No. VI-0022488/04-16-19
No. 900 Romualdez St., Paco, Manila



STATEMENT OF MANAGEMENT'S RESPONSIBILITY FOR FINANCIAL STATEMENTS

The management of MONTOSCO, INC. (the "Company") is responsible for the preparation and fair presentation of the separate financial statements, including the schedule attached therein, as at and for the years ended December 31, 2019 and 2018, in accordance with the prescribed financial reporting framework indicated therein, and for such internal control as management determines is necessary to enable the preparation of the separate financial statements that are free from material misstatement, whether due to fraud or error.

In preparing the separate financial statements, management is responsible for assessing the Company's ability to continue as a going concern, disclosing, as applicable matters related to going concern and using the going concern basis of accounting unless management either intends to liquidate the Company or to cease operations, or has no realistic alternative but to do so.

The Board of Directors is responsible for overseeing the Company's financial reporting process.

The Board of Directors reviews and approves the separate financial statements including the schedule attached therein, and submits the same to the stockholders.

R.G. Manabat & Co., the independent auditor appointed by the stockholders, has audited the separate financial statements of the Company in accordance with Philippine Standards on Auditing, and in its report to the stockholders, has expressed its opinion on the fairness of presentation upon completion of such audit.

JANNELLE O. UY

President and Chairman of the Board

MARIA CRISANTA A. RELOS

Treasurer

Signed this 9th day of June 2020

COVER SHEET

For

AUDITED FINANCIAL STATEMENTS

COMPANY NAME MONTOSCO, INC. (A Wholly-owned Subsid Cosco Capital, Inc.) PRINCIPAL OFFICE (No./Street/Barangay/City/Town/Province) 1 5 0 1 Federal Tower Das	i a m a a a a a a a a a a a a a a a a a	r	I y	no la	5	o f
MONTOSCO, INC. (A Wholly-owned Subsid Cosco Capital, Inc.) PRINCIPAL OFFICE (No./Street/Barangay/City/Town/Province) 1501 Federal Tower Das Street, Binondo, Manil Form Type A A F S COMPANY INFORMATION Company's email Address Company's Telephone Number/s	m a	r	у у		a	
PRINCIPAL OFFICE (No. / Street / Barangay / City / Town / Province) 1 5 0 1 F e d e r a I T o w e r D a s Street, Binondo, ManiII Form Type A A F S COMPANY INFORMATION Company's email Address Company's Telephone Number/s	m a	r	y y		a	
PRINCIPAL OFFICE (No. / Street / Barangay / City / Town / Province) 1 5 0 1 F e d e r a I T o w e r D a s S t r e e t , B i n o n d o , M a n i I Form Type A A F S COMPANY INFORMATION Company's email Address Company's Telephone Number/s	m a	r	у у		a	
PRINCIPAL OFFICE (No. / Street / Barangay / City / Town / Province) 1 5 0 1 F e d e r a I T o w e r D a s S t r e e t , B i n o n d o , M a n i I Form Type A A F S COMPANY INFORMATION Company's email Address Company's Telephone Number/s	a		е Ту			l S
Form Type A A F S COMPANY INFORMATION Company's email Address Company's Telephone Number/s	a		е Ту			s s
Form Type A A F S COMPANY INFORMATION Company's email Address Company's Telephone Number/s	a		e Ty			S
Form Type A A F S COMPANY INFORMATION Company's email Address Company's Telephone Number/s	a		e Ty			S
Form Type A A F S Department requiring the report COMPANY INFORMATION Company's email Address Company's Telephone Number/s		ense	е Ту			
COMPANY INFORMATION Company's email Address Company's Telephone Number/s	ary Lice	cense	е Ту		L	I
COMPANY INFORMATION Company's email Address Company's Telephone Number/s	ary Lice	ense	е Ту	ne li		
COMPANY INFORMATION Company's email Address Company's Telephone Number/s	ary Lice	ense	е Ту	na li	. A	
					_	
www.coscocapital.com (02) 242-0635	Mol	bile	Nu	mbe	r	
No. of Stockholders Annual Meeting (Month / Day) Fi	scal Ye	ear	(Mo	nth /	Day	v)
7 June 30			_	r 31		
CONTACT PERSON INFORMATION						
The designated contact person MUST be an Officer of the Corporation	on					
Name of Contact Person Email Address Telephone Nu		s		Mobi	le N	Num
Camille Clarisse P. Co (02) 242-0	1635		L			
CONTACT PERSON'S ADDRESS						

Note 1: In case of death, resignation or cessation of office of the officer designated as contact person, such incident shall be reported to the Commission within thirty (30) calendar days from the occurrence thereof with information and complete contact details of the new contact person designated.

^{2:} All Boxes must be properly and completely filled-up. Failure to do so shall cause the delay in updating the corporation's records with the Commission and/or non-receipt of Notice of Deficiencies. Further, non-receipt of Notice of Deficiencies shall not excuse the corporation from liability for its deficiencies.

MONTOSCO, INC. (A Wholly-owned Subsidiary of Cosco Capital, Inc.)

FINANCIAL STATEMENTS December 31, 2019 and 2018

With Independent Auditors' Report



R.G. Manabat & Co. The KPMG Center, 9/F 6787 Ayala Avenue, Makati City Philippines 1226

Telephone

+63 (2) 8885 7000

Fax

+63 (2) 8894 1985

Website

home.kpmg/ph

Email

ph-inquiry@kpmg.com

REPORT OF INDEPENDENT AUDITORS

The Board of Directors and Stockholders Montosco, Inc. 1501 Federal Tower, Dasmariñas Street Binondo, Manila

Report on the Audit of the Financial Statements

Opinion

We have audited the financial statements of Montosco, Inc. (the "Company"), a whollyowned subsidiary of Cosco Capital, Inc., which comprise the statements of financial position as at December 31, 2019 and 2018, and the statements of comprehensive income, statements of changes in equity and statements of cash flows for the years then ended, and notes, comprising significant accounting policies and other explanatory information.

In our opinion, the accompanying financial statements present fairly, in all material respects, the financial position of the Company as at December 31, 2019 and 2018, and its financial performance and its cash flows for the years then ended in accordance with Philippine Financial Reporting Standards (PFRS).

Basis for Opinion

We conducted our audits in accordance with Philippine Standards on Auditing (PSA). Our responsibilities under those standards are further described in the Auditors' Responsibilities for the Audit of the Financial Statements section of our report. We are independent of the Company in accordance with the Code of Ethics for Professional Accountants in the Philippines (Code of Ethics) together with the ethical requirements that are relevant to our audits of the financial statements in the Philippines, and we have fulfilled our other ethical responsibilities in accordance with these requirements and the Code of Ethics: We believe that the audit evidence we have obtained is sufficient and appropriate to provide a basis for our opinion.



Responsibilities of Management and the Board of Directors for the Financial Statements

Management is responsible for the preparation and fair presentation of the financial statements in accordance with PFRS, and for such internal control as management determines is necessary to enable the preparation of financial statements that are free from material misstatement, whether due to fraud or error.

In preparing the financial statements, management is responsible for assessing the Company's ability to continue as a going concern, disclosing, as applicable, matters related to going concern and using the going concern basis of accounting unless management either intends to liquidate the Company or to cease its operations, or has no realistic alternative but to do so.

The Board of Directors is responsible for overseeing the Company's financial reporting process.

Auditors' Responsibilities for the Audit of the Financial Statements

Our objectives are to obtain reasonable assurance about whether the financial statements as a whole are free from material misstatement, whether due to fraud or error, and to issue an auditors' report that includes our opinion. Reasonable assurance is a high level of assurance, but is not a guarantee that an audit conducted in accordance with PSA will always detect a material misstatement when it exists. Misstatements can arise from fraud or error and are considered material if, individually or in the aggregate, they could reasonably be expected to influence the economic decisions of users taken on the basis of these financial statements.

As part of an audit in accordance with PSA, we exercise professional judgment and maintain professional skepticism throughout the audits. We also:

- Identify and assess the risks of material misstatement of the financial statements, whether due to fraud or error, design and perform audit procedures responsive to those risks, and obtain audit evidence that is sufficient and appropriate to provide a basis for our opinion. The risk of not detecting a material misstatement resulting from fraud is higher than for one resulting from error, as fraud may involve collusion, forgery, intentional omissions, misrepresentations, or the override of internal control.
- Obtain an understanding of internal control relevant to the audits in order to design audit procedures that are appropriate in the circumstances, but not for the purpose of expressing an opinion on the effectiveness of the Company's internal control.
- Evaluate the appropriateness of accounting policies used and the reasonableness of accounting estimates and related disclosures made by management.
- Conclude on the appropriateness of management's use of the going concern basis of accounting and, based on the audit evidence obtained, whether a material uncertainty exists related to events or conditions that may cast significant doubt on the Company's ability to continue as a going concern. If we conclude that a material uncertainty exists, we are required to draw attention in our auditors' report to the related disclosures in the financial statements or, if such disclosures are inadequate, to modify our opinion. Our conclusions are based on the audit evidence obtained up to the date of our auditors' report. However, future events or conditions may cause the Opinion of the continue as a going concern.



• Evaluate the overall presentation, structure and content of the financial statements, including the disclosures, and whether the financial statements represent the underlying transactions and events in a manner that achieves fair presentation.

We communicate with the Board of Directors and management regarding, among other matters, the planned scope and timing of the audits and significant audit findings, including any significant deficiencies in internal control that we identify during our audits.

Report on the Supplementary Information Required Under Revenue Regulations No. 15-2010 of the Bureau of Internal Revenue

Our audits were conducted for the purpose of forming an opinion on the basic financial statements taken as a whole. The supplementary information in Note 24 to financial statements is presented for purposes of filing with the Bureau of Internal Revenue and is not a required part of the basic financial statements. Such supplementary information is the responsibility of management. The supplementary information has been subjected to the auditing procedures applied in our audits of the basic financial statements. In our opinion, the supplementary information is fairly stated, in all material respects, in relation to the basic financial statements taken as a whole.

R.G. MANABAT & CO.

GRECORIO I. SAMBRANO, JR.

Partner

CPA License No. 088825

SEC Accreditation No. 1548-AR-1, Group A, valid until December 17, 2021

Tax Identification No. 152-885-329

BIR Accreditation No. 08-001987-36-2018

Issued September 20, 2018; valid until September 19, 2021

PTR No. MKT 8116783

Issued January 2, 2020 at Makati City

June 25, 2020 Makati City, Metro Manila

JUN 2 9 2020

THE PROPERTY OF THE PROPERTY OF



R.G. Manabat & Co. The KPMG Center, 9/F 6787 Ayala Avenue, Makati City Philippines 1226

Telephone

+63 (2) 8885 7000

Fax

+63 (2) 8894 1985

Website

home.kpmg/ph

Email

ph-inquiry@kpmg.com

REPORT OF INDEPENDENT AUDITORS TO ACCOMPANY FINANCIAL STATEMENTS FOR FILING WITH THE SECURITIES AND EXCHANGE COMMISSION

The Board of Directors and Stockholders **Montosco, Inc.** 1501 Federal Tower, Dasmariñas Street Binondo, Manila

We have audited the accompanying financial statements of Montosco, Inc. (the "Company"), a wholly-owned subsidiary of Cosco Capital, Inc., as at and for the year ended December 31, 2019, on which we have rendered our report dated June 25, 2020.

In compliance with Revised Securities Regulation Code Rule 68, we are stating that the said Company has only one (1) stockholder owning one hundred (100) or more shares.

R.G. MANABAT & CO.

GREGORIO I. SAMBRANO, JR.

Partner

CPA License No. 088825

SEC Accreditation No. 1548-AR-1, Group A, valid until December 17, 2021

Tax Identification No. 152-885-329

BIR Accreditation No. 08-001987-36-2018

Issued September 20, 2018; valid until September 19, 2021

PTR No. MKT 8116783

Issued January 2, 2020 at Makati City

June 25, 2020 Makati City, Metro Manila MONTOSCO, INC.

(A Wholly-owned Subsidiary of Cosco Capita, Inc.)

STATEMENTS OF FINANCIAL POSITION



		December 31,	December 31, 2018 (As restated -	January 1, 2018 (As restated -
	Note	2019	see Note 22)	see Note 22
ASSETS			-	
Current Assets				
Cash	5,19	P167,845,035	P82,601,501	P263,925,726
Trade and other receivables	6, 19	1,444,904,280	848,714,407	1,053,351,711
Inventories	7,15	3,427,765,849	2,541,957,090	1,262,556,953
Prepaid expenses and other	.,	-, , ,	_,, ,	.,,_,
current assets	8	445,282,867	740,298,607	427,302,948
Total Current Assets		5,485,798,031	4,213,571,605	3,007,137,338
Noncurrent Assets				
Right-of-use assets - net	16	26,735,588	20,667,907	1,066,473
Property and equipment - net	9	9,412,433	9,170,411	5,096,872
Refundable deposits	10, 19	4,127,879	2,145,883	2,037,453
Total Noncurrent Assets		40,275,900	31,984,201	8,200,798
		P5,526,073,931	P4,245,555,806	P3,015,338,136
Notes payable	11, 19 12, 19	120,000,000	353,000,000	700,000,00
Current Liabilities Trade and other payables	11, 19	P1,124,965,435	P582,285,313	P183,682,620
	12, 19	120,000,000	353 000 000	700 000 001
Income tax payable	40.40	139,332,117	84,864,439	60,764,79
Lease liabilities - current	16, 19	14,431,292	84,864,439 10,544,520	60,764,79 745,35
Lease liabilities - current Dividends payable	13, 14, 19		84,864,439 10,544,520 200,000,000	60,764,79 745,35
Lease liabilities - current Dividends payable Advances from a stockholder	13, 14, 19 13, 19	14,431,292	84,864,439 10,544,520	60,764,79 745,35 100,000,00
Lease liabilities - current Dividends payable Advances from a stockholder Advances from Parent Compar	13, 14, 19 13, 19	14,431,292 50,000,000	84,864,439 10,544,520 200,000,000 659,500,000	60,764,79 745,356 100,000,000 - 234,000,000
Lease liabilities - current Dividends payable Advances from a stockholder Advances from Parent Compar Total Current Liabilities	13, 14, 19 13, 19	14,431,292	84,864,439 10,544,520 200,000,000	60,764,79 745,356 100,000,000 - 234,000,000
Lease liabilities - current Dividends payable Advances from a stockholder Advances from Parent Compar Total Current Liabilities Noncurrent Liabilities	13, 14, 19 13, 19 1y	14,431,292 50,000,000 1,448,728,844	84,864,439 10,544,520 200,000,000 659,500,000	60,764,79 745,35 100,000,000 - 234,000,00
Lease liabilities - current Dividends payable Advances from a stockholder Advances from Parent Compar Total Current Liabilities Noncurrent Liabilities Advances from a stockholder	13, 14, 19 13, 19 1y 13, 19	14,431,292 50,000,000 1,448,728,844	84,864,439 10,544,520 200,000,000 659,500,000	60,764,79 745,35 100,000,000 - 234,000,00
Lease liabilities - current Dividends payable Advances from a stockholder Advances from Parent Compar Total Current Liabilities Noncurrent Liabilities Advances from a stockholder Lease liabilities - net of current	13, 14, 19 13, 19 1y 13, 19	14,431,292 50,000,000 1,448,728,844 659,500,000	84,864,439 10,544,520 200,000,000 659,500,000 - 1,890,194,272	60,764,79 745,35 100,000,000 - 234,000,000 1,279,192,77
Lease liabilities - current Dividends payable Advances from a stockholder Advances from Parent Compar Total Current Liabilities Noncurrent Liabilities Advances from a stockholder	13, 14, 19 13, 19 1y 13, 19 16, 19	14,431,292 50,000,000 1,448,728,844 659,500,000 13,128,665	84,864,439 10,544,520 200,000,000 659,500,000 - 1,890,194,272	60,764,79 745,35 100,000,000 - 234,000,000 1,279,192,77
Lease liabilities - current Dividends payable Advances from a stockholder Advances from Parent Compar Total Current Liabilities Noncurrent Liabilities Advances from a stockholder Lease liabilities - net of current portion	13, 14, 19 13, 19 1y 13, 19	14,431,292 50,000,000 1,448,728,844 659,500,000 13,128,665 2,340,592	84,864,439 10,544,520 200,000,000 659,500,000 - 1,890,194,272 10,634,913 -1,112,907	60,764,79; 745,356 100,000,000 234,000,000 1,279,192,77; 395,719 1,550,56
Lease liabilities - current Dividends payable Advances from a stockholder Advances from Parent Compar Total Current Liabilities Noncurrent Liabilities Advances from a stockholder Lease liabilities - net of current portion Retirement benefits liability	13, 14, 19 13, 19 1y 13, 19 16, 19	14,431,292 50,000,000 1,448,728,844 659,500,000 13,128,665	84,864,439 10,544,520 200,000,000 659,500,000 - 1,890,194,272 10,634,913 1,112,907 11,747,820	60,764,79; 745,356 100,000,000 234,000,000 1,279,192,773 - 395,719 1,550,56 1,946,286
Lease liabilities - current Dividends payable Advances from a stockholder Advances from Parent Compar Total Current Liabilities Noncurrent Liabilities Advances from a stockholder Lease liabilities - net of current portion Retirement benefits liability Total Noncurrent Liabilities Total Liabilities	13, 14, 19 13, 19 1y 13, 19 16, 19	14,431,292 50,000,000 1,448,728,844 659,500,000 13,128,665 2,340,592 674,969,257	84,864,439 10,544,520 200,000,000 659,500,000 - 1,890,194,272 10,634,913 -1,112,907	60,764,79 745,35 100,000,00 234,000,00 1,279,192,77 395,71 1,550,56 1,946,28
Lease liabilities - current Dividends payable Advances from a stockholder Advances from Parent Compar Total Current Liabilities Noncurrent Liabilities Advances from a stockholder Lease liabilities - net of current portion Retirement benefits liability Total Noncurrent Liabilities Total Liabilities Equity	13, 14, 19 13, 19 17 13, 19 16, 19 17	14,431,292 50,000,000 1,448,728,844 659,500,000 13,128,665 2,340,592 674,969,257 2,123,698,101	84,864,439 10,544,520 200,000,000 659,500,000 - 1,890,194,272 10,634,913 1,112,907 11,747,820 1,901,942,092	60,764,79 745,35 100,000,00 234,000,00 1,279,192,77 395,71 1,550,56 1,946,28 1,281,139,05
Lease liabilities - current Dividends payable Advances from a stockholder Advances from Parent Compar Total Current Liabilities Noncurrent Liabilities Advances from a stockholder Lease liabilities - net of current portion Retirement benefits liability Total Noncurrent Liabilities Total Liabilities Equity Capital stock	13, 14, 19 13, 19 1y 13, 19 16, 19	14,431,292 50,000,000 1,448,728,844 659,500,000 13,128,665 2,340,592 674,969,257	84,864,439 10,544,520 200,000,000 659,500,000 - 1,890,194,272 10,634,913 1,112,907 11,747,820	60,764,79 745,35 100,000,00 234,000,00 1,279,192,77 395,71 1,550,56 1,946,28 1,281,139,05
Lease liabilities - current Dividends payable Advances from a stockholder Advances from Parent Compar Total Current Liabilities Noncurrent Liabilities Advances from a stockholder Lease liabilities - net of current portion Retirement benefits liability Total Noncurrent Liabilities Total Liabilities Equity	13, 14, 19 13, 19 17 13, 19 16, 19 17	14,431,292 50,000,000 1,448,728,844 659,500,000 13,128,665 2,340,592 674,969,257 2,123,698,101 750,000,000	84,864,439 10,544,520 200,000,000 659,500,000 - 1,890,194,272 - 10,634,913 1,112,907 11,747,820 1,901,942,092 750,000,000	60,764,79 745,35 100,000,000 234,000,000 1,279,192,77 395,71 1,550,56 1,946,28 1,281,139,05
Lease liabilities - current Dividends payable Advances from a stockholder Advances from Parent Compar Total Current Liabilities Noncurrent Liabilities Advances from a stockholder Lease liabilities - net of current portion Retirement benefits liability Total Noncurrent Liabilities Total Liabilities Equity Capital stock Retained earnings Unappropriated Appropriated	13, 14, 19 13, 19 17 13, 19 16, 19 17	14,431,292 50,000,000 1,448,728,844 659,500,000 13,128,665 2,340,592 674,969,257 2,123,698,101 750,000,000 1,702,740,656	84,864,439 10,544,520 200,000,000 659,500,000 - 1,890,194,272 - 10,634,913 1,112,907 11,747,820 1,901,942,092 750,000,000 643,053,859	60,764,79 745,35 100,000,000 234,000,000 1,279,192,77 395,71 1,550,56 1,946,28 1,281,139,05
Lease liabilities - current Dividends payable Advances from a stockholder Advances from Parent Compar Total Current Liabilities Noncurrent Liabilities Advances from a stockholder Lease liabilities - net of current portion Retirement benefits liability Total Noncurrent Liabilities Total Liabilities Equity Capital stock Retained earnings Unappropriated Appropriated Accumulated remeasurements	13, 14, 19 13, 19 17 13, 19 16, 19 17	14,431,292 50,000,000 1,448,728,844 659,500,000 13,128,665 2,340,592 674,969,257 2,123,698,101 750,000,000	84,864,439 10,544,520 200,000,000 659,500,000 - 1,890,194,272 - 10,634,913 1,112,907 11,747,820 1,901,942,092 750,000,000	60,764,79 745,35 100,000,000 234,000,000 1,279,192,77 395,71 1,550,56 1,946,28 1,281,139,05
Lease liabilities - current Dividends payable Advances from a stockholder Advances from Parent Compar Total Current Liabilities Noncurrent Liabilities Advances from a stockholder Lease liabilities - net of current portion Retirement benefits liability Total Noncurrent Liabilities Total Liabilities Equity Capital stock Retained earnings Unappropriated Appropriated	13, 14, 19 13, 19 17 13, 19 16, 19 17	14,431,292 50,000,000 1,448,728,844 659,500,000 13,128,665 2,340,592 674,969,257 2,123,698,101 750,000,000 1,702,740,656	84,864,439 10,544,520 200,000,000 659,500,000 - 1,890,194,272 - 10,634,913 1,112,907 11,747,820 1,901,942,092 750,000,000 643,053,859 950,000,000	60,764,79; 745,356 100,000,000 234,000,000 1,279,192,773 395,719 1,550,566 1,946,289 1,281,139,050 750,000,000 984,240,210


P5,526,073,931 P4,245,555,806 P3,015,338,136

MONTOSCO, INC. (A Wholly-owned Subsidiary of Cosco Capital, Inc.) STATEMENTS OF COMPREHENSIVE INCOME

		Years End	
			2018 (As restated -
	Note	2019	see Note 22
NET SALES	13	P8,155,525,111	P5,291,847,624
COST OF GOODS SOLD	15	6,130,312,640	4,019,765,423
GROSS PROFIT		2,025,212,471	1,272,082,201
OPERATING EXPENSES			
Advertisement		219,525,677	190,123,388
Distribution costs		150,239,260	76,069,173
Outside services		50,539,982	44,034,167
Taxes and licenses		44,623,004	10,699,402
Salaries and other employee benefits	17	25,131,216	21,587,006
Depreciation and amortization	9, 16	16,351,559	13,598,013
Utilities and communication		7,930,241	7,059,934
Insurance		5,647,927	6,163,715
Transportation and travel		6,481,385	6,110,201
Representation and entertainment		2,107,411	1,514,791
Miscellaneous		16,925,324	14,575,670
		545,502,986	391,535,460
INCOME FROM OPERATIONS		1,479,709,485	880,546,741
OTHER INCOME - Net			
Interest expense	12, 13, 16	(34,723,895)	(14,705,331
Foreign exchange gains - net		31,816,959	32,586,368
Interest income	5	3,195,077	2,397,647
Commission income		_	53,674,117
		288,141	73,952,801
INCOME BEFORE INCOME TAX		1,479,997,626	954,499,542
PROVISION FOR INCOME TAX	18	370,310,829	245,685,899
NET INCOME		1,109,686,797	708,813,643
OTHER COMPREHENSIVE INCOME (LOSS)			
Item that will not be reclassified to profit or loss in subsequent periods Remeasurement gain (loss) on retirement benefits	17	(924,681)	600,98
	- 11		
TOTAL COMPREHENSIVE INCOME		P1,108,762,116	P709,414,63

See Notes to Financial Statements.





MONTOSCO, INC.

(A Wholly-owned Subsidiary of Cosco Capital, Inc.) STATEMENTS OF CHANGES IN EQUITY FOR THE YEARS ENDED DECEMBER 31, 2019 AND 2018

		Capital	Retained	Earnings	Accumulated Remeasurements on Retirement	
	Note	Stock (Note 14)	Unappropriated (Note 14)	Appropriated (Note 14)	Benefits (Note 17)	Total
Balances at January 1, 2018, as previously reported Restatements	22	P750,000,000	P984,279,425 (39,209)	P -	(P41,133)	P1,734,238,292 (39,209)
Balances at January 1, 2018, as restated		750,000,000	984,240,216		(41,133)	1,734,199,083
Net income for the year, as previously reported Restatements	22	2	709,250,568 (436,925)	-	:	709,250,568 (436,925)
Net income for the year, as restated Other comprehensive income for the year		_	708,813,643 -	-	600,988	708,813,643 600,988
Total comprehensive income for the year, as restated			708,813,643	-	600,988	709,414,631
Cash dividend declaration		-	(100,000,000)	-	-	(100,000,000)
Appropriation during the year			(950,000,000)	950,000,000	-	-
Balances at December 31, 2018, as restated		750,000,000	643,053,859	950,000,000	559,855	2,343,613,714
Net income for the year Other comprehensive loss for the year		-	1,109,686,797	-	(924,681)	1,109,686,797 (924,681)
Total comprehensive income (loss) for the year		1.5	1,109,686,797	-	(924,681)	1,108,762,116
Cash dividend declaration		-	(50,000,000)			(50,000,000)
Balances at December 31, 2019		P750,000,000	P1,702,740,656	P950,000,000	(P364,826)	P3,402,375,830

See Notes to Financial Statements.

MONTOSCO, INC. (A Wholly-owned Subsidiary of Cosco Capital, Inc.) STATEMENTS OF CASH FLOWS

	-	Years Ende	ed December 31
	Note	2019	2018 (As restated - see Note 22)
CASH FLOWS FROM OPERATING ACTIVITIE	S		
Income before income tax Adjustments for:		P1,479,997,626	P954,499,542
· · · · · · · · · · · · · · · · · · ·	12, 13, 16	34,723,895	14,705,331
Depreciation and amortization	9,16	16,351,559	13,598,013
Interest income	5	(3,195,077)	(2,397,647)
Retirement benefits costs	17	303,004	283,334
Unrealized foreign exchange loss - net		252,952	6,578,977
Operating income before working capital change Decrease (increase) in:	es	1,528,433,959	987,267,550
Trade and other receivables		(596,189,873)	203,575,979
Inventories		(885,808,759)	(1,279,400,137)
Prepaid expenses and other current assets		295,015,740	(312,995,659)
Increase in trade and other payables		546,585,766	389,906,226
Cash generated from (used in) operations		888,036,833	(11,646,041)
Income taxes paid Interest received	5	(315,843,151)	(221,586,257)
Retirement benefits paid	17	3,195,077	2,397,647 (120,000)
Net cash from (used in) operating activities	17	575,388,759	(230,954,651)
CASH FLOWS FROM INVESTING ACTIVITIES Additions to property and equipment Additions to refundable deposits	9	(3,436,241) (1,981,996)	(6,804,362) (108,430)
Cash used in investing activities		(5,418,237)	(6,912,792)
CASH FLOWS FROM FINANCING ACTIVITIES Payments of:			
Notes payable	12	(353,000,000)	(700,000,000)
Dividends	14	(200,000,000)	7
Interest on advances from a stockholder Lease liabilities	13 16	(30,798,416) (14,159,698)	(11,690,080)
Interest on notes payable	12	(6,745,000)	(10,251,527)
Advances from Parent Company Proceeds from availment of:	13	-	(234,000,000)
Notes payable	12	120,000,000	353,000,000
Advances from a stockholder	13	,,	659,500,000
Net cash from (used in) financing activities		(484,703,114)	56,558,393
EFFECT OF EXCHANGE RATE CHANGES ON CASH		(23,874)	(15,175
NET INCREASE (DECREASE) IN CASH		85,243,534	(181,324,225)
CASH AT BEGINNING OF YEAR		82,601,501	263,925,726
CASH AT END OF YEAR	5	P167,845,035	P82,601,501
The state of the s		and the second s	



MONTOSCO, INC. (A Wholly-owned Subsidiary of Cosco Capital, Inc.)

NOTES TO FINANCIAL STATEMENTS

1. Reporting Entity

Montosco, Inc. (the "Company") was incorporated and registered with the Philippine Securities and Exchange Commission (SEC) on August 13, 2008. The principal activity of the Company is to engage in the business of trading consumer goods on wholesale basis.

The Company is a wholly-owned subsidiary of Cosco Capital, Inc. (the "Parent Company"), a company incorporated in the Philippines. Cosco's shares of stock are listed for trading at the Philippine Stock Exchange (PSE).

The Company's registered office address is at the 1501 Federal Tower, Dasmariñas Street, Binondo, Manila.

2. Basis of Preparation

Statement of Compliance

The financial statements have been prepared in accordance with Philippine Financial Reporting Standards (PFRS). PFRS are based on International Financial Reporting Standards (IFRS) issued by the International Accounting Standards Board (IASB). PFRS which are issued by the Philippine Financial Reporting Standards Council (FRSC), consist of PFRS, Philippine Accounting Standards (PAS), and Philippine Interpretations based on the International Financial Reporting Interpretations Committee (IFRIC) interpretations.

Basis of Measurement

The financial statements have been prepared on the historical cost basis of accounting except for the retirement benefits liability which is measured at the present value of the defined benefits obligation.

Functional and Presentation Currency

The financial statements are measured using the currency of the primary economic environment in which the Company operates. The financial statements are presented in Philippine peso, which is also the Company's functional currency. All amounts are rounded to the nearest peso, except when otherwise indicated.

Authorization for Issuance of the Financial Statements

The accompanying financial statements of the Company as at and for the years ended December 31, 2019 and 2018 were approved and authorized for issue by the Board of Directors (BOD) on June 9, 2020.

3. Summary of Significant Accounting Policies

The accounting policies set out below have been applied consistently to all years presented in these financial statements, except for the changes in accounting policies as explained below.

Adoption of New or Revised Standards, Amendments to Standards and Interpretations

The Company has adopted the following new standard starting January 1, 2019 and accordingly, changed its accounting policies.

PFRS 16, Leases supersedes PAS 17, Leases and the related Philippine Interpretations. The new standard introduces a single lease accounting model for lessees under which all major leases are recognized on-balance sheet, removing the lease classification test. Lease accounting for lessors essentially remains unchanged except for a number of details including the application of the new lease definition, new sale-and-leaseback guidance, new sub-lease guidance, and new disclosure requirements.

Practical expedients and targeted reliefs were introduced including an optional lessee exemption for short-term leases (leases with a term of 12 months or less) and low-value items, as well as the permission of portfolio-level accounting instead of applying the requirements to individual leases. New estimates and judgmental thresholds that affect the identification, classification, and measurement of lease transactions, as well as requirements to reassess certain key estimates and judgments at each reporting date were introduced.

The Company applied PFRS 16 using the retrospective approach, under which the cumulative effect of initial application is recognized in retained earnings as at January 1, 2018. Accordingly, the comparative information presented, as at and for the year ended December 31, 2018, is restated.

The Company used the following practical expedients when applying PFRS 16 to leases previously classified as operating leases under PAS 17:

- Applied a single discount rate to a portfolio of leases with similar characteristics;
- Applied the exemption not to recognize right-of-use assets and lease liabilities for leases for which the lease term ends within 12 months of the date of initial application;
- Excluded initial direct costs from measuring the right of-use asset at the date of initial application; and
- Used hindsight when determining the lease term if the contract contains options to extend or terminate the lease.

Impact on Financial Statements

In transition to PFRS 16 on January 1, 2019 using the retrospective approach, the Company recognized right-of-use assets and lease liabilities on the commencement date of the lease agreement. Consequently, the cumulative effect of the transition was recognized on January 1, 2018. The impact on transition as at January 1, 2018 is presented in notes for prior period restatement (see Note 22).

As at January 1, 2018, the Company recognized ROU assets and lease liabilities amounting to P1,066,473 and P1,141,075, respectively. As at December 31, 2019 and 2018, the carrying amounts of the ROU assets and lease liabilities are as follows:

	Note	2019	2018
ROU Assets	16	P26,735,588	P20,667,907
Lease liabilities	16	27,559,957	21,179,433

When measuring lease liabilities, the Company discounted lease payments using its incremental borrowing rate as of date of lease commencement date. The weighted average rate applied is 4.74%.

The Company has also adopted the following amendments to standards and interpretations which did not have any significant impact on the Company's financial statements.

- Philippine Interpretation IFRIC-23, Uncertainty over Income Tax Treatments
- PFRS 9, Financial Instruments Prepayment Features with Negative Compensation (Amendments)
- PAS 19, Employee Benefits Plan Amendment, Curtailment or Settlement (Amendments)
- Annual Improvements to PFRS Standards 2015-2017 Cycle various standards

Financial Instruments

Date of Recognition

The Company recognizes a financial asset or a financial liability in the statement of financial position when it becomes a party to the contractual provisions of the instrument. Purchases and sales of financial assets that require delivery of assets within the time frame established by regulation or convention in the marketplace are recognized on the settlement date.

Initial Recognition of Financial Instruments

Financial instruments are recognized initially at fair value. The initial measurement of financial instruments, except for those financial assets and financial liabilities classified or designated at fair value through profit or loss (FVTPL), includes transaction costs.

Classification and Measurement of Financial Instruments

On initial recognition, the Company classifies its financial assets in the following categories: measured at amortized cost, financial assets at FVTPL and financial assets at fair value through other comprehensive income (FVOCI). The classification depends on the business model for managing the financial assets and the contractual terms of its cash flows.

The Company classifies its financial liabilities as either financial liabilities at amortized cost or financial liabilities at FVTPL. The Company classifies all financial liabilities at amortized cost, except for:

- (a) financial liabilities designated by the Company at initial recognition as at FVTPL, when doing so results in more relevant information.
- (b) financial liabilities that arise when the transfer of a financial asset does not qualify for derecognition or when the continuing involvement approach applies.
- (c) contingent consideration recognized by the Company in a business combination which shall subsequently be measured at fair value with changes recognized in profit or loss.

(d) financial guarantee contracts and commitments to provide a loan at a below market interest rate which are initially measured at fair value and subsequently at higher of amortized amount and amount of loss allowance.

Management determines the classification of its financial assets and financial liabilities at initial recognition and, where allowed and appropriate, re-evaluates such designation at every reporting date.

Business Model Assessment

The Company makes an assessment of the objective of the business model in which a financial asset is held at a portfolio level because this best reflects the way the business is managed and information is provided to management. The information considered includes:

- the stated policies and objectives for the portfolio and the operation of those policies in practice. These include whether management's strategy focuses on earning contractual interest income, maintaining a particular interest rate profile, matching the duration of the financial assets to the duration of any related liabilities or expected cash outflows or realizing cash flows through the sale of the assets;
- how the performance of the portfolio is evaluated and reported to the Company's management;
- the risks that affect the performance of the business model (and the financial assets held within that business model) and how those risks are managed;
- how managers of the business are compensated e.g., whether compensation is based on the fair value of the assets managed or the contractual cash flows collected; and
- the frequency, volume and timing of sales of financial assets in prior periods, the reasons for such sales and expectations about future sales activity.

Solely Payments of Principal and Interest Assessment

Principal is defined as the fair value of the financial asset on initial recognition. 'Interest' is defined as consideration for the time value of money and for the credit risk associated with the principal amount outstanding during a particular period of time and for other basic lending risks and costs (e.g. liquidity risk and administrative costs), as well as a profit margin. In assessing whether the contractual cash flows are solely payments of principal and interest, the Company considers the contractual terms of the instrument. This includes assessing whether the financial asset contains a contractual term that could change the timing or amount of contractual cash flows such that it would not meet this condition. In making this assessment, the Company considers contingent events that would change the amount or timing of cash flows, terms that may adjust the contractual coupon rate, including variable-rate features, prepayment and extension features, and terms that limit the Company's claim to cash flows from specified assets (e.g. non-recourse features).

The Company has no financial assets classified as financial assets at FVTPL and FVOCI as at December 31, 2019.

Financial assets are not reclassified subsequent to their initial recognition unless the Company changes its business model for managing financial assets, in which case all affected financial assets are reclassified on the first day of the first reporting period following the change in the business model.

Financial Assets at Amortized Cost

A financial asset is measured at amortized cost if it is held within a business model whose objective is to hold assets to collect contractual cash flows and its contractual terms give rise on specified dates to cash flows that are solely payments of principal and interest on the principal amount outstanding.

Interest income, foreign exchange gains and losses and impairment are recognized in profit or loss. Any gain or loss on derecognition is recognized in profit or loss.

Included in this category are the Company's cash in banks, trade and other receivables and refundable deposits.

Financial Liabilities at Amortized Cost

This category pertains to financial liabilities that are not held for trading or designated as at FVTPL upon inception of the liability. These include liabilities arising from operations or borrowings. The financial liabilities are recognized initially at fair value and subsequently carried at amortized cost, taking into account the impact of applying the effective interest rate method of amortization for any related premium, discount and any directly attributable transaction costs. These financial liabilities are included in current liabilities if maturity is within twelve months from reporting date. Otherwise, these are classified as noncurrent liabilities.

This category includes the Company's trade and other payables (excluding statutory obligations), notes payable, dividends payable, advances from a stockholder and lease liabilities as at December 31, 2019 and 2018.

Impairment of Financial Assets

The Company measures loss allowances at an amount equal to lifetime ECLs, except for debt securities that are determined to have low credit risk at the reporting date and other debt securities and bank balances for which credit risk has not increased significantly since initial recognition, which are measured at 12-month ECLs.

Loss allowances for trade and other receivables is always measured at an amount equal to lifetime ECLs.

When determining whether the credit risk of a financial asset has increased significantly since initial recognition and when estimating ECLs, the Company considers reasonable and supportable information that is relevant and available without undue cost or effort. This includes both quantitative and qualitative information and analysis, based on the Company's historical experience and informed credit assessment and including forward-looking information.

The Company assumes that the credit risk on a financial asset has increased significantly if it is more than 90 days past due. The Company considers a financial asset to be in default when the borrower is unlikely to pay its credit obligations to the Company in full, without recourse by the Company to actions such as realizing security (if any is held) or the financial asset is more than 90 days past due on any material credit obligation to the Company.

Lifetime ECLs are the ECLs that result from all possible default events over the expected life of a financial instrument. The 12-month ECLs are a portion of lifetime ECLs that represents the ECLs resulting from default events on the financial instrument that are possible within 12 months after the reporting date or a shorter period if the expected life of the instrument is less than 12 months.

The maximum period considered when estimating ECLs is the maximum contractual period over which the Company is exposed to credit risk.

ECLs are probability weighted-estimate of credit losses. Credit losses are measured as the present value of all cash shortfalls (i.e. the difference between the cash flows due to the entity in accordance with the contract and the cash flows that the Company expects to receive). ECLs are discounted at the effective interest rate of the financial asset.

At each reporting date, the Company assesses whether financial assets carried at amortized cost are credit-impaired. A financial asset is credit-impaired when one or more events that have a detrimental impact on the estimated future cash flows of the financial asset have occurred.

Evidence that a financial asset is credit-impaired includes the significant financial difficulty of the borrower or issuer, a breach of contract such as default, the restructuring of a loan or advance by the Company on terms that the Company would not consider otherwise, when it is probable that the borrower will enter bankruptcy or other financial reorganization, or the disappearance of an active market for a security because of financial difficulties.

Loss allowances for financial assets measured at amortized cost are deducted from the gross carrying amount of the assets.

Financial assets are written off when there is no reasonable expectation of recovery. The Company categorizes financial assets recorded at amortized cost for write off when a debtor fails to make payments or when it is probable that the receivable will not be collected. Where amortized cost financial assets have been written off, the Company continues to engage in enforcement activity to attempt to recover the receivable due. Where recoveries are made, these are recognized in profit or loss.

Derecognition of Financial Assets and Financial Liabilities Financial Assets

A financial asset (or, where applicable, a part of a financial asset or part of a group of similar financial assets) is derecognized when:

- the rights to receive cash flows from the asset have expired;
- the Company retains the right to receive cash flows from the asset, but has assumed an obligation to pay them in full without material delay to a third party under a "pass-through" arrangement; or
- the Company has transferred its rights to receive cash flows from the asset and either: (a) has transferred substantially all the risks and rewards of the asset; or (b) has neither transferred nor retained substantially all the risks and rewards of the asset, but has transferred control of the asset.

When the Company has transferred its rights to receive cash flows from an asset and has neither transferred nor retained substantially all the risks and rewards of the asset nor transferred control of the asset, the asset is recognized to the extent of the Company's continuing involvement in the asset. Continuing involvement that takes the form of a guarantee over the transferred asset is measured at the lower of the original carrying amount of the asset and the maximum amount of consideration that the Company could be required to repay.

Financial Liabilities

A financial liability is derecognized when the obligation under the liability is discharged, cancelled or has expired.

When an existing financial liability is replaced by another from the same lender on substantially different terms, or the terms of an existing liability are substantially modified, such an exchange or modification is treated as a derecognition of the original liability and the recognition of a new liability. The difference in the respective carrying amounts is recognized in profit or loss.

Offsetting Financial Instruments

Financial assets and financial liabilities are offset and the net amount is reported in the statement of financial position if, and only if, there is a currently enforceable legal right to offset the recognized amounts and there is an intention to settle on a net basis, or to realize the asset and settle the liability simultaneously. This is not generally the case with master netting agreements, and the related assets and liabilities are presented gross in the statement of financial position.

Fair Value Measurement

Fair value is the price that would be received to sell an asset or paid to transfer a liability in an orderly transaction between market participants at the measurement date. The fair value measurement is based on the presumption that the transaction to sell the asset or transfer the liability takes place either in the principal market for the asset or liability, or in the absence of a principal market, in the most advantageous market for the asset or liability. The principal or the most advantageous market must be accessible to the Company.

The fair value of an asset or a liability is measured using the assumptions that the market participants would use when pricing the asset or liability, assuming that the market participants act in their economic best interest.

The Company uses valuation techniques that are appropriate in the circumstances and for which sufficient data are available to measure fair value, maximizing the use of relevant observable inputs and minimizing the use of unobservable inputs.

All assets and liabilities for which fair value is measured or disclosed in the financial statements are categorized within the fair value hierarchy, described as follows, based on the lowest level input that is significant to the fair value measurement as a whole:

- Level 1 Quoted (unadjusted) market prices in active markets for identical assets or liabilities.
- Level 2 Valuation techniques for which the lowest level input that is significant to the fair value measurement is directly or indirectly observable.
- Level 3 Valuation techniques for which the lowest level input that is significant to the fair value measurement is unobservable.

For assets and liabilities that are recognized in the financial statements on a recurring basis, the Company determines whether transfers have occurred between Levels in the hierarchy by reassessing categorization (based on the lowest level input that is significant to the fair value measurement as a whole) at the end of each reporting period.

For the purpose of fair value disclosures, the Company has determined classes of assets and liabilities on the basis of the nature, characteristics and risks of the asset or liability and the level of the fair value hierarchy as explained above.

As at December 31, 2019 and 2018, no financial asset or financial liability was recognized at fair value. The Company has no other assets or liabilities with recurring and non-recurring fair value measurements.

Inventories

Inventories, which consist of spirits, wines and water, are valued at the lower of cost and net realizable value (NRV). Cost is comprised of purchase price, expenditure incurred in acquiring the inventories and other costs incurred in bringing them to their present location and condition. Cost is determined using the first-in, first-out method.

NRV represents the estimated selling price less costs to be incurred in marketing, selling and distribution. In determining the NRV, the Company considers any adjustment necessary to write-down inventories to NRV for slow-moving and near expiry products based on physical inspection and management evaluation.

Prepaid Expenses and Other Current Assets

Prepaid Expenses and Advances

Prepaid expenses and advances represent expenses not yet incurred but already paid in cash. Prepaid expenses and advances are initially recorded as assets and measured at the amount of cash paid. Subsequently, these are charged to profit or loss as these are consumed in operations or expire with the passage of time.

Prepaid expenses and advances are classified in the statement of financial position as current asset when the cost of goods or services related to the prepayment are expected to be incurred within one (1) year from the reporting date. Otherwise, prepayments are classified as noncurrent assets.

Value-added Tax (VAT)

Revenues, expenses and assets are recognized net of the amount of VAT, except:

- where the tax incurred on a purchase of assets or services is not recoverable from the taxation authority, in which case the tax is recognized as part of the cost of acquisition of the asset or as part of the expense item as applicable; and
- receivables and payables that are stated with the amount of tax included.

The net amount of tax recoverable from, or payable to, the taxation authority is included as part of "Prepaid expenses and other current assets" account or "Trade and other payables" account in the statement of financial position.

Refundable Deposits

Refundable deposits are cash paid for the lease agreements covering the office spaces and warehouse which are expected to be refunded upon the termination of the lease. These are carried at net realizable value and classified as current for leases which will expire within 12 months from the reporting period otherwise, these will be classified as noncurrent.

Property and Equipment

Property and equipment are stated at cost less accumulated depreciation and amortization and any impairment in value. The initial cost of items of property and equipment consists of its purchase price, including import duties and any directly attributable costs of bringing the asset to its working condition and location for its intended use. Expenditures incurred after the property and equipment have been put into operation, such as repairs and maintenance and overhaul costs, are normally charged to profit or loss in the period the costs are incurred. In situations where it can be clearly demonstrated that the expenditures have resulted in an increase in the future economic benefits expected to be obtained from the use of an item of property and equipment beyond its originally assessed standard of performance, the expenditures are capitalized as an additional cost of the item of property and equipment.

Depreciation and amortization are computed on a straight-line basis over the estimated useful lives of the assets as follows:

	Number of Years
Transportation and delivery equipment	5
Leasehold improvements	3 or lease term,
	whichever is shorter
Office equipment	2
Furniture and fixtures	2
Computer software license	2

Depreciation and amortization of an item of property and equipment begins when it becomes available for use, i.e., when it is in the location and condition necessary for it to be capable of operating in the manner intended by management. Depreciation or amortization ceases at the earlier of the date that the item is classified as held for sale (or included in a disposal group that is classified as held for sale) in accordance with PFRS 5, *Noncurrent Assets Held for Sale and Discontinued Operations*, and the date the asset is derecognized.

The estimated useful lives and depreciation and amortization method are reviewed periodically to ensure that the periods and method of depreciation and amortization are consistent with the expected pattern of economic benefits from items of property and equipment.

Fully depreciated assets are retained in the accounts until they are no longer in use and no further depreciation is recognized in the profit or loss. When assets are retired or otherwise disposed of, the cost and the related accumulated depreciation and amortization and any impairment in value are removed from the accounts and any resulting gain or loss is recognized in profit or loss.

Borrowing Costs

Borrowing costs are capitalized if they are directly attributable to the acquisition, construction or production of a qualifying asset. The capitalization of borrowing costs: (i) commences when the activities to prepare the asset are in progress and expenditures and borrowing costs are being incurred; (ii) is suspended during the extended periods in which active development, improvement and construction of the assets are interrupted; and (iii) ceases when substantially all the activities necessary to prepare the assets are completed. If the resulting carrying amount of the asset exceeds its recoverable amount, an impairment loss is recorded. Borrowing costs include interest charges and other costs incurred in connection with the borrowing of funds.

Other borrowing costs are recognized as expense in the period in which they are incurred.

Impairment of Noncurrent Nonfinancial Assets

The Company assesses at end of each reporting period whether there is indication that its noncurrent nonfinancial assets which include property and equipment may be impaired. If any such indication exists and where the carrying amount exceeds the estimated recoverable amount, the assets or the cash generating unit (CGU) are written down to their recoverable amounts. The recoverable amount of the nonfinancial assets is the greater of fair value less cost to sell and value-in-use. The fair value less cost to sell is the amount obtainable from the sale of an asset in an arm's length transaction. In assessing value-in-use, the estimated future cash flows are discounted to their present value using a pre-tax discount rate that reflects current market assessments of the time value of money and the risks specific to the asset. For an asset that does not generate largely independent cash inflows, the recoverable amount is determined for the CGU to which the asset belongs.

Impairment losses, if any, are recognized in profit or loss in those expense categories consistent with the function of the impaired asset.

A previously recognized impairment loss is reversed only if there has been a change in the estimates used to determine the asset's recoverable amount since the last impairment loss was recognized. If that is the case, the carrying amount of the asset is increased to its recoverable amount. The increased amount cannot exceed the carrying amount that would have been determined, net of depreciation and amortization, had no impairment loss been recognized for the asset in prior years. Such reversal is recognized unless the asset is carried at revalued amount, in which case the reversal is treated as a revaluation increase. After such a reversal, the depreciation and amortization charge are adjusted in future periods to allocate the asset's revised carrying amount on a systemic basis over its remaining useful life.

Capital Stock

Ordinary or Common shares are classified as equity. The proceeds from the issuance of ordinary or common shares are presented in equity as capital stock to the extent of the par value of the issued and outstanding shares and any excess of the proceeds over the par value of the shares issued, less any incremental costs directly attributable to the issuance, net of tax, is presented in equity as additional paid-in capital.

Retained Earnings

Retained earnings represent the cumulative balance of periodic net income or loss, dividend contributions, correction of prior year errors, effect of changes in accounting policy and other capital adjustments.

Dividends on Common Shares

Cash dividends on common shares are recognized as liability and deducted from equity when approved by the BOD of the Company. Stock dividend declared but not yet issued is presented as "Capital stock dividend distributable" in the statement of financial position. When the stock dividends are declared, the amount of stock dividends are treated as transfers from retained earnings to common shares.

Dividends for the year that are approved after the reporting date are dealt with as an event after the reporting date.

Revenue Recognition

Revenue from contracts with customers is recognized upon transfer of goods to the customer at an amount that reflects the consideration to which the Company expects to be entitled in exchange for those goods.

The following specific recognition criteria must also be met before revenue is recognized:

Sale of Goods

Revenue is recognized at the point in time when control of the asset is transferred to the customer, generally upon delivery. If it is probable that discounts will be granted and the amount can be measured reliably, then the discount is recognized as a reduction of revenue as the sales are recognized. Revenue is recognized net of variable consideration such as discounts, rebates, listing and slotting fees/display allowances and certain payments to customers post the initial sale of goods.

Commission Income

Commission is recognized at a point in time when the related indirect sale of goods have been received and accepted by the buyer at their premises.

Interest Income

Interest income is recognized in profit or loss as it accrues, taking into account the effective yield on the asset.

Cost and Expense Recognition

Cost of Goods Sold

Cost of goods sold is recognized when goods are shipped to the buyer. Expenses are recognized upon utilization of services or at the date they are incurred.

Operating Expenses

Operating expenses are costs incurred to sell or distribute the goods and administering the business. It includes documentation processing and delivery, among others. Operating expenses are expensed as incurred.

Other Comprehensive Income

Other comprehensive income comprises items of income and expense (including items previously presented under the statement of changes in equity) that are not recognized in profit or loss for the year in accordance with PFRS.

Employee Benefits

Short-term Employee Benefits

Short-term employee benefits are expensed as the related service is provided. A liability is recognized for the amount expected to be paid if the Company has a present legal or constructive obligation to pay this amount as a result of the past service provided by the employee and the obligation can be estimated reliably.

Retirement Benefits Liability and Costs

The Company has an unfunded, noncontributory defined benefits retirement plan covering substantially all permanent, regular and full-time employees. The Company's obligation in respect of the defined benefits is calculated by estimating the amount of the future benefits that employees have earned in the current and prior period and discounting that amount.

The calculation of defined benefits obligations is performed on a periodic basis by a qualified actuary using the projected unit credit method.

Remeasurements of the retirement benefits liability, which comprise of actuarial gains and losses, are recognized immediately in other comprehensive income. The Company determines the interest expense on the retirement benefits liability for the period by applying the discount rate used to measure the retirement benefits liability at the beginning of the annual period to the then retirement benefits liability, taking into account any changes in the retirement benefits liability during the period as a result of benefit payments, if any. Interest expense and other expenses related to defined benefits plans are recognized in profit or loss.

When the benefits of the plan are changed or when the plan is curtailed, the resulting change in benefit that relates to past service or gain or loss on curtailment is recognized immediately in profit or loss. The Company recognizes gains or losses on the settlement of defined benefits plans when the settlement occurs.

Leases

At inception of a contract, the Company assesses whether a contract is, or contains, a lease. A contract is, or contains, a lease if the contract conveys the right to control the use of an identified asset for a period of time in exchange for consideration. To assess whether a contract conveys the right to control the use of an identified asset, the Company assesses whether:

- the contract involves the use of an identified asset this may be specified
 explicitly or implicitly and should be physically distinct or represent substantially
 all of the capacity of a physically distinct asset. If the supplier has a substantive
 substitution right, then the asset is not identified;
- the Company has the right to obtain substantially all of the economic benefits from use of the asset throughout the period of use; and,
- the Company has the right to direct the use of the asset. The Company has this right when it has the decision-making rights that are most relevant to changing how and for what purpose the asset is used. In rare cases where the decision about how and for what purpose the asset is used is predetermined, the Company has the right to direct the use of the asset if either:
 - the Company has the right to operate the asset; or
 - the Company designed the asset in a way that predetermines how and for what purpose it will be used.

This policy is applied to contracts entered into, or changed, on or after January 1, 2019.

At inception or on reassessment of a contract that contains a lease component, the Company allocates the consideration in the contract to each lease component on the basis of their relative stand-alone prices.

Company as Lessee

The Company recognizes a ROU asset and a lease liability at the lease commencement date. The ROU asset is initially measured at cost, which comprises the initial amount of the lease liability adjusted for accrued rent payable at or before the commencement date, plus any initial direct costs incurred and an estimate of costs to dismantle and remove the underlying asset or to restore the underlying asset or the site on which it is located, less any lease incentives received.

The ROU asset is subsequently amortized using the straight-line method from the commencement date to the end of the lease term unless the lease transfers ownership of the underlying asset to the Company by the end of the lease term or the cost of the ROU asset reflects that the Company will exercise a purchase option. In that case, the ROU asset will be amortized over the useful life of the underlying asset, which is determined on the same basis as those of property and equipment. In addition, the ROU asset is periodically reduced by impairment loss, if any, and adjusted for certain remeasurements of the lease liability. The ROU asset is presented as a separate line item in the statement of financial position.

The lease liability is initially measured at the present value of the lease payments that are not paid at the commencement date, discounted using the interest rate implicit in the lease or, if that rate cannot be readily determined, the Company's incremental borrowing rate. Generally, the Company uses its incremental borrowing rate as the discount rate.

Lease payments included in the measurement of the lease liability comprise the following: (a) fixed payments, including in-substance payments; (b) variable lease payments that depend on an index or a rate, initially measured using the index or rate as at the commencement date; (c) amounts expected to be payable under a residual value guarantee; and, (d) the exercise price under a purchase option the Company is reasonably certain to exercise, lease payments in an optional renewal period if the Company is reasonably certain to exercise and extension option, and penalties for early termination of a lease unless the Company is reasonably certain not to terminate early.

The lease liability is measured at amortized cost using the effective interest method. It is remeasured when there is a change in future lease payments arising from a change in an index or rate; if there is a change in the Company's estimate of the amount expected to be payable under a residual value guarantee; or, if the Company changes its assessment of whether it will exercise a purchase, extension, or termination option.

When the lease liability is remeasured in this way, a corresponding adjustment is made to the carrying amount of the ROU asset, or is recorded in profit or loss if the carrying amount of the ROU asset has been reduced to zero.

The Company has presented interest expense on the lease liability separately from the amortization charge for the ROU asset. The interest expense on lease liability is presented under "Costs and expenses" in profit or loss.

Income Taxes

Provision for income tax is composed of current income tax and deferred income tax. Provision for income tax is recognized in profit or loss except to the extent that it relates to items recognized directly in equity or in other comprehensive income, in which case, it is recognized directly in equity or in other comprehensive income.

Current Income Tax

Current income tax assets and liabilities for the current and prior periods are measured at the amount expected to be recovered from or paid to the taxation authorities. The tax rates and tax laws used as basis to compute the amount are those that have been enacted or substantively enacted at the reporting date.

Deferred Income Tax

Deferred income tax is provided, using the balance sheet liability method, on all temporary differences at the reporting date between the tax bases of assets and liabilities and their carrying amounts for financial reporting purposes.

Deferred income tax liabilities are recognized for all taxable temporary differences. Deferred income tax assets are recognized for all deductible temporary differences, to the extent that it is probable that sufficient future taxable profits will be available against which the deductible temporary differences can be utilized.

The carrying amount of deferred income tax assets is reviewed at each reporting date and reduced to the extent that it is no longer probable that sufficient future taxable profits will be available to allow all or part of the deferred income tax assets to be utilized.

Deferred income tax assets and deferred income tax liabilities are measured at the tax rates that are expected to apply to the year when the asset is realized or the liability is settled, based on tax rates and tax laws that have been enacted or substantively enacted at the reporting date.

Deferred income tax assets and deferred income tax liabilities are offset, if a legally enforceable right exists to offset current income tax assets against current income tax liabilities and the deferred income taxes relate to the same taxable entity and the same taxation authority.

Related Party Transactions and Relationships

Related party relationships exist when the party has the ability to control, directly or indirectly, through one or more intermediaries, or exercise significant influence over the other party in making financial and operating decisions. Such relationships also exist between and/or among entities which are under common control with the reporting entity and its key management personnel, directors or stockholders. In considering each possible related party relationship, attention is directed to the substance of the relationship, and not merely to the legal form. Related parties may be individual or corporate entities.

Foreign Currency Denominated Transactions and Translation

Transactions in foreign currencies are recorded using the functional currency exchange rate at the date of transaction. Outstanding monetary assets and monetary liabilities denominated in foreign currencies are translated using the closing exchange rate at the reporting date. All differences are taken to profit or loss. Non-monetary items that are measured in terms of historical cost in a foreign currency are translated using the exchange rates as at the dates of the initial transactions.

Provisions

Provisions are recognized when the Company has a present obligation (legal or constructive) as a result of a past event, it is probable (i.e., more likely than not) that an outflow of resources embodying economic benefits will be required to settle the obligation, and a reliable estimate can be made of the amount of the obligation. Where the Company expects some or all of the provision to be reimbursed, the reimbursement is recognized as a separate asset, but only when the reimbursement is virtually certain. The expense relating to any provision is presented in profit or loss, net of reimbursement. If the effect of the time value of money is material, provisions are discounted using the current pre-tax rate that reflects, where appropriate, the risks specific to the liability. Where discounting is used, the increase in the provision due to the passage of time is recognized as interest expense. Provisions are reviewed at each reporting date and adjusted to reflect the current best estimate.

Contingencies

Contingent liabilities are not recognized in the financial statements but are disclosed in the notes to financial statements unless the outflow of resources embodying economic benefits is remote. Contingent assets are not recognized in the financial statements but disclosed in the notes to financial statements when an inflow of economic benefits is probable.

Events After the Reporting Date

Events after the reporting date that provide additional information about the Company's position at the reporting date (adjusting events) are reflected in the financial statements. Events after the reporting date that are not adjusting events are disclosed in the notes to financial statements when material.

Standards Issued But Not Yet Adopted

A number of new standards, amendments to standards and interpretations are effective for annual periods beginning after January 1, 2019. However, the Company has not applied the following relevant and applicable new or amended standards and interpretations in preparing these financial statements. Unless otherwise stated, none of these are expected to have a significant effect on the Company's financial statements.

The Company plans to adopt the following new or amended standards and interpretations on the respective effective dates, as applicable.

Effective January 1, 2020

• Amendments to References to Conceptual Framework in PFRS Standards sets out amendments to PFRS Standards, their accompanying documents and PFRS practice statements to reflect the issuance of the revised Conceptual Framework for Financial Reporting in 2018 (2018 Conceptual Framework). The 2018 Conceptual Framework includes a new chapter on measurement, guidance on reporting financial performance, improved definitions of an asset and a liability and guidance supporting these definitions, and clarifications in important areas, such as the roles of stewardship, prudence and measurement uncertainty in financial reporting.

Some Standards, their accompanying documents and PFRS practice statements contain references to, or quotations from, the International Accounting Standards Committee (IASC)'s Framework for the Preparation and Presentation of Financial Statements adopted by the International Accounting Standards Board (IASB) in 2001 or the Conceptual Framework for Financial Reporting issued in 2010. The amendments update some of those references and quotations so that they refer to the 2018 Conceptual Framework, and makes other amendments to clarify which version of the Conceptual Framework is referred to in particular documents.

The Company plans to adopt the amendments to standard on the required effective date.

- PAS 1, Presentation of Financial Statements and PAS 8, Accounting Policies, Changes in Accounting Estimates and Errors Definition of Material (Amendments) refine the definition of material. The amended definition of material states that information is material if omitting, misstating or obscuring it could reasonably be expected to influence the decisions that the primary users of general purpose financial statements make on the basis of those financial statements, which provide financial information about a specific reporting entity. The amendments clarify the definition of material and its application by:
 - (a.) raising the threshold at which information becomes material by replacing the term "could influence" with "could reasonably be expected to influence";
 - (b.) including the concept of "obscuring information" alongside the concept of "omitting" and "misstating" information in the definition;
 - (c.) clarifying that the users to which the definition refers are the primary users of general purpose financial statements referred to in the Conceptual Framework;
 - (d.) clarifying the explanatory paragraphs accompany the definition; and
 - (e.) aligning the wording of the definition of material across PFRS Standards and other publications.

The amendments are expected to help entities make better materiality judgments without substantively changing existing requirements.

The amendments apply prospectively. Earlier application is permitted.

4. Management's Use of Judgments, Accounting Estimates and Assumptions

The preparation of the financial statements in accordance with PFRS requires management to exercise judgments, make accounting estimates and use assumptions that affect reported amounts of assets, liabilities, income and expenses and related disclosures. Future events may occur which will cause the assumptions used in arriving at the accounting estimates to change. The effects of any change in accounting estimates are reflected in the financial statements as they become reasonably determinable.

Accounting judgments, estimates and assumptions are continually evaluated and are based on historical experience and other factors including expectations of future events that are believed to be reasonable under the circumstances.

Judgments

In the process of applying the Company's accounting policies, management has made the following judgments, apart from those involving estimation, which has the most significant effect on the amounts recognized in the financial statements.

Determination of the Company's Functional Currency

The Company considers factors, including but not limited to, the currency that mainly influences sales prices of its goods and the currency in which receipts from operating activities are usually retained. Based on the economic substance of the underlying circumstances relevant to the Company, the functional currency has been determined to be the Philippine peso. It is the currency that mainly influences the Company's operations.

Identifying a Lease

The Company uses its judgment in assessing that a contract is, or contains, a lease when the contract conveys the right to control the use of an identified asset for a period of time in exchange for consideration. The Company has the right to control the asset if it has the right to obtain substantially all of the economic benefits from use of the identified asset and the right to direct the use of the identified asset. The Company reassesses whether a contract is, or contains, a lease only if the terms and conditions of the contract are changed.

As a Lessee. The Company has entered into various contracts for the lease of warehouse space. The Company has determined that it has the right to control the use of the identified assets over their respective lease terms (see Note 16).

Determining Term and Discount Rate of Lease Arrangements

Where the Company is the lessee, management is required to make judgments about the lease term and the appropriate discount rate to calculate the present value of the lease payments.

The lease payments are discounted using the interest rate implicit in the lease. If that rate cannot be readily determined, which is generally the case for leases entered into by the Company as lessee, management uses the incremental borrowing rate, being the rate that the Company would have to pay to borrow the funds necessary to obtain an asset of similar value to the right-of-use asset in a similar economic environment with similar terms, security and conditions.

To determine the incremental borrowing rate, the Company uses an approach that starts with a risk-free interest rate adjusted for credit risk for leases held by the Company and makes adjustments specific to the lease.

In determining the lease term, management considers all facts and circumstances that create an economic incentive to exercise an extension option, or not exercise a termination option. Extension options (or periods after termination options) are only included in the lease term if it is reasonably certain that the lease will be extended (or not terminated) and, as such, included within lease liabilities.

For leases of office space and warehouse, the following factors are usually the most relevant:

- If any leasehold improvements are expected to have a significant remaining value, the Company is typically reasonably certain to extend (or not terminate).
- If there are significant penalties to terminate (or not extend), the Company is typically reasonably certain to extend (or not terminate).
- Otherwise, the Company considers other factors, including historical lease durations, the costs and business disruption required to replace the leased asset, enforceability of the option, and business and other developments.

The lease term is reassessed if an option is actually exercised (or not exercised) or the Company becomes obliged to exercise (or not exercise) it. The assessment of reasonable certainty is only revised if a significant event or a significant change in circumstances occurs, which affects this assessment, and is within the lessee's control, for example, when significant investment in the store is made which has a useful life beyond the current lease term

Recognition of Revenue

The Company uses its judgment in determining the timing of the transfer of control on the goods that it delivered. The Company determined that the control is transferred for sale of goods when the Company has transferred physical possession of the goods and obtained the right to payment for the goods which is upon the customer's acceptance of the goods at the customer's warehouse.

Accounting Estimates and Assumptions

The key estimates and assumptions concerning the future and other key sources of estimation uncertainty at the reporting date that have significant risk of causing a material adjustment to the carrying amounts of assets and liabilities within the next financial year are described below:

Allowance for Impairment Losses on Trade and Other Receivables and Refundable Deposits

The Company uses the expected credit loss model in estimating the level of allowance which includes forecasts of future events and conditions. A credit loss is measured as the present value of all cash shortfalls (the difference between the cash flows that the Company expects to receive). The model represents a probability-weighted estimate of the difference over the remaining life of the receivables. The maturity of the Company's receivables is less than one year so the lifetime expected credit loss and the 12-month expected credit losses are similar. In addition, management assessed that the credit risk for its trade and other receivables and refundable deposits as at the reporting date are low as discussed in Note 19, therefore the Company did not have to assess whether a significant increase in credit risk has occurred. An increase in the allowance for impairment losses would increase the recorded operating expenses and decrease current assets.

The Company uses an allowance matrix to measure the ECLs of its trade receivables from individual customers. Loss rates are calculated using a "roll rate" method based on the probability of a receivable progressing through successive stages of delinquency to write-off. The loss rates computed were based on actual credit loss experience over the last three years. As the profile of the Company's trade receivables is substantially current and past due trade receivables are no more than one year, the computed estimated allowance using the loss rates is not significant to the Company's financial statements.

The combined carrying amounts of the Company's trade and other receivables and refundable deposits are P1,449,032,159 and P850,860,290 as at December 31, 2019 and 2018, respectively (see Notes 6, 10 and 19).

Determination of Net Realizable Value (NRV) of Inventories

The Company's estimates of the NRV of inventories are based on the most reliable evidence available at the time the estimates are made, of the amount that the inventories are expected to be realized. These estimates consider the inventory obsolescence, physical deterioration, fluctuations of price or cost directly relating to events occurring after the end of the period to the extent that such events confirm conditions existing at the end of the period. A new assessment is made at NRV in each subsequent period. When the circumstances that previously caused inventories to be written down below cost no longer exist or when there is a clear evidence of an increase in NRV because of changes in economic circumstances, the amount of the write-down is reversed so that the new carrying amount is the lower of the cost and the revised NRV.

The carrying amounts of inventories as at December 31, 2019 and 2018 are P3,427,765,849 and P2,541,957,090, respectively (see Note 7). No allowance to reduce inventory to NRV was recognized in 2019 and 2018.

Estimation of Useful Lives of Property and Equipment

The Company estimates the useful lives of property and equipment based on the period over which these assets are expected to be available for use. The estimated useful lives of property and equipment are reviewed periodically and are updated if expectations differ from previous estimates due to asset utilization, internal technical evaluation, technological changes, environmental and anticipated use of the assets tempered by related industry benchmark information. It is possible that future financial performance could be materially affected by changes in these estimates brought about by changes in the factors mentioned. Any reduction in the estimated useful lives of the property and equipment would increase depreciation and amortization expense and decrease noncurrent assets.

The estimated useful lives of property and equipment is discussed in Note 3 to financial statements. There is no change in the estimated useful lives of property and equipment in 2019 and 2018.

The carrying amounts of property and equipment as at December 31, 2019 and 2018 amounted to P9,412,433 and P9,170,411, respectively (see Note 9).

Estimation of Retirement Benefits Liability and Costs

The cost of defined benefits retirement plans, as well as the present value of the retirement benefits obligation, is determined using actuarial valuations. The actuarial valuations involve making various assumptions. These include the determination of the discount rates, and future salary increases, among others. Due to the complexity of the valuation, the underlying assumptions and its long-term nature, defined benefits obligations are highly sensitive to changes in these assumptions. All assumptions are reviewed at each reporting period.

The Company has retirement benefits liability amounting to P2,340,592 and P1,112,907 as at December 31, 2019 and 2018, respectively (see Note 17).

Recognition of Deferred Income Tax Assets

The Company reviews its deferred income tax assets at each reporting date and reduces the carrying amount to the extent that it is no longer probable that sufficient future taxable profits will be available to allow all or part of the deferred income tax assets to be utilized. The Company also reviews the expected timing and tax rates upon reversal of temporary differences and adjusts the impact on deferred income tax accordingly. The Company's assessment on the recognition of deferred income tax assets is based on the forecasted taxable income of the subsequent reporting periods. This forecast is based on the Company's past results and future expectations on revenues and expenses. While the Company believes that its assumptions are appropriate and reasonable, significant changes in these assumptions may materially affect the Company's assessment of the realizability of deferred income tax assets and may lead to future addition to the provision for deferred income tax.

In 2019 and 2018, the Company elected to avail of the optional standard deduction (OSD) which is equivalent to 40% of total gross income. The Company intends to continue its availment of the optional standard deduction in the subsequent years.

As at December 31, 2019 and 2018, the Company has not recognized deferred income tax assets arising from temporary differences amounting to a total of P3,417,913 and P8,203,410, respectively (see Note 18).

5. Cash

This account consists of:

	Note	2019	2018
Cash on hand		P439,000	P421,000
Cash in banks	19	167,406,035	82,180,501
		P167,845,035	P82,601,501

Cash in banks earns interest at the respective bank deposit rates.

Interest income recognized in profit or loss amounted to P3,195,077 and P2,397,647 in 2019 and 2018, respectively.

6. Trade and Other Receivables

This account consists of:

	Note	2019	2018
Trade			
Third parties		P871,332,204	P657,395,462
Related parties	13	567,717,139	185,699,843
Nontrade		5,393,020	5,091,591
Others		461,917	527,511
	19	P1,444,904,280	P848,714,407

Trade receivables are non-interest-bearing and are generally on a 30 to 60-day credit term.

Non-trade receivables pertain to receivables from suppliers for the reimbursements of expenses incurred by the Company for brand promotions. These are non-interest-bearing and are generally on a 30-day credit term.

There was no allowance for impairment losses on receivables as at December 31, 2019 and 2018.

7. Inventories

This account consists of:

	Note	2019	2018
At cost:			
Spirits		P3,392,677,145	P2,521,243,647
Wines		34,883,522	20,713,443
Others		205,182	
	15	P3,427,765,849	P2,541,957,090

Cost of goods sold recognized in profit or loss amounted to P6,130,312,640 and P4,019,765,423 in 2019 and 2018, respectively (see Note 15).

8. Prepaid Expenses and Other Current Assets

This account consists of:

	2019	2018
Prepaid duties and taxes	P328,088,254	P543,115,123
Advances to suppliers	84,110,586	105,397,992
Input VAT	28,672,444	91,102,251
Prepaid import charges	1,715,615	369,522
Other prepaid expenses	2,695,968	313,719
	P445,282,867	P740,298,607

Prepaid duties and taxes include advance payment for excise taxes, customs duties and seals for purchased goods not yet received.

Advances to suppliers pertain to partial down payment made by the Company to suppliers which will be applied against future billings.

9. Property and Equipment

The movements and balances in this account are as follows:

	Transportation and Delivery Equipment	Leasehold Improvements	Office Equipment	Furniture and Fixtures	Computer Software License	Total
Cost	P7,389,343	D2 205 220	D4 500 700	P1.759.428	Р-	P12,967,796
December 31, 2017 Additions	6 635 464	P2,295,229	P1,523,796 152,898	16,000		6,804,362
December 31, 2018 Additions	14,024,807 1,848,214	2,295, 22 9 -	1,676,694 566,875	1,775,428	1,021,152	19,772,158 3,436,241
December 31, 2019	15,873,021	2,295,229	2,243,569	1,775,428	1,021,152	23,208,399
Accumulated Depreciation and Amortization						
December 31, 2017 Depreciation and	3,418,644	1,391,060	1,334,940	1,726,280		7,870,924
amortization	1,800,905	706,140	184,631	39,147	-	2,730,823
December 31, 2018 Depreciation and	5,219,549	2,097,200	1,519,571	1,765,427	7	10,601,747
amortization	2,503,146	198,029	249,144	8,000	235,900	3,194,219
December 31, 2019	7,722,695	2,295,229	1,768,715	1,773,427	235,900	13,795,966
Net Book Value	D0 005 050	D400.000	D457 400	D40 004	D	D0 470 414
December 31, 2018	P8,805,258	P198,029	P157,123	P10,001	P -	P9,170,411
December 31, 2019	P8,150,326	P -	P474,854	P2,001	P785,252	P9,412,433

Depreciation and amortization expense for the years ended December 31, 2019 and 2018 were charged as part of "Operating Expenses" in profit or loss.

10. Refundable Deposits

This account consists of:

	Note	2019	2018
Security deposits	16	P3,981,061	P2,007,564
Others		146,818	138,319
	19	P4,127,879	P2,145,883
	The same of the sa	The second secon	

11. Trade and Other Payables

This account consists of:

			2018 (As restated -
	Note	2019	see Note 22)
Trade payables	19	P992,362,760	P496,420,164
Non-trade payables	19	112,569,905	75,505,513
Accrued expenses	19	17,486,364	6,459,610
Statutory obligations		2,546,406	3,900,026
		P1,124,965,435	P582,285,313

Trade payables are non-interest-bearing and are generally on a 30 to 60-day payment term.

Non-trade payables are amounts owed to non-trade suppliers such as manpower agencies, freight companies and other non-trade payment transactions. These are non-interest-bearing and are generally on a 30-day payment term.

Accrued expenses consist of accruals for interest, utilities, advertisement and other operating expenses.

12. Notes Payable

In 2018, the Company entered into various unsecured, short-term loans with maturities of less than one year from Metropolitan Bank and Trust Company and Asia United Bank totaling to P203,000,000 with a fixed annual interest of 5.25% to 6.00% and P150,000,000 with fixed annual interest of 6.00%, respectively. These notes were paid in 2019.

On November 20, 2019, the Company obtained an unsecured, three-month loan from Metropolitan Bank and Trust Company amounting to P120,000,000 with a fixed interest of 4.50%.

The proceed from these loan availments were intended to finance the Company's working capital requirements.

Interest expense recognized in profit or loss relating to notes payable amounted to P6,745,000 and P7,560,695 for the years ended December 31, 2019 and 2018, respectively.

13. Related Party Transactions

Transactions and account balances with related parties as at and for the years ended December 31 are as follows:

Category/			Transactions	Outstand	ing Balance		
Transaction	Year	Ref	During the Year	Receivable	Payable	Terms	Conditions
Parent Company							
 Interest expense 	2019	C	P -	P -	P -	Annual interest at 1.8%,	
	2018		1,750,100		-	payable on a monthly basis	
 Dividends 	2019	14	50,000,000		50,000,000	Due and demandable	Unsecured
	2018		100,000,000	4	200,000,000		
Entities under							
Common Control							
 Sales of goods 	2019	6. a	2,375,870,288	567,717,139		30 days credit term;	Unsecured:
•	2018		1,313,414,818	185,699,843		non-interest bearing	no impairmen
 Lease expense 	2019	16, b	14,472,541		27,559,957	Payable on a monthly basis	Unsecured
•	2018		12, 127,004		21,179,433	,	
Stockholder							
 Advances 	2019	d			659,500,000	2 years; annual interest of 4%	Unsecured
	2018		659,500,000		659,500,000		
 Interest expense 	2019	d	26,663,694			Annual interest of 4,00%,	Unsecured
	2018	_	4 134 722		4 134 722	payable on a monthly basis	
	2019			P567,717,139	P737,059,957		
	2018			P185,699,843	P884,814,155		

- a. In the normal course of business, the Company distributes wines, liquors and water to entities under common control.
- b. The Company entered into lease agreements with an entity under common control for its office space and warehouse. Lease expenses include amortization expense on ROU assets and interest expense on lease liabilities (see Note 16).
- c. In prior years, the Company received cash advances from its Parent Company in a form of promissory notes. These advances earn fixed annual interest rate of 1.8% with maturities of two (2) years. The principal, amounting to P234,000,000, and related interest, amounting to P1,750,100, were paid by the Company in 2018.
- d. In 2018, the Company received cash advances from a stockholder in a form of promissory notes. These advances earn fixed annual interest rate of 4.00% with maturities of one (1) year. The advances were intended for the Company's working capital requirements to finance inventory purchases.

On November 5, 2019, both parties renewed the promissory note for the same amount and interest rate with a new maturity date of November 21, 2021.

Interest expense recognized in profit or loss relating to advances from a stockholder amounted to P26,663,694 and P4,134,722 for the years ended December 31, 2019 and 2018, respectively. As at December 31, 2019 and 2018, outstanding interest payable related to these loans recorded as part of "Accrued expenses" under "Trade and other payables" account in the statement of financial position amounted to nil and P4,134,722, respectively (see Note 11).

There is no key management compensation since the key management roles are functionally domiciled under the Parent Company.

Amounts owed by and owed to related parties are to be settled in cash.

14. Equity

Capital Stock

The balances as at December 31, 2019 and 2018 are as follows:

	Number of Shares	Amount
Authorized P100 par value	7,500,000	P750,000,000
Issued and Outstanding		
Balance at beginning and end of year	7,500,000	P750,000,000

Ordinary shares carry one vote per share and a right to dividends.

Declaration of Dividends

On November 28, 2017, the Company's BOD approved the declaration of cash dividends of P13.33 per share or an aggregate amount of P100,000,000, payable to stockholders of record as of the same date. These were paid in 2019.

On December 18, 2018, the Company's BOD approved the declaration of cash dividends of P13.33 per share or an aggregate amount of P100,000,000, payable to stockholders of record as of the same date. These were paid in 2019.

On December 5, 2019, the Company's BOD approved the declaration of cash dividends of P6.66 per share or an aggregate amount of P50,000,000 payable to stockholders of record as of the same date. These dividends are outstanding as of December 31, 2019.

Retained Earnings

Under the Philippine Corporation Code (the Code), stock corporations are prohibited from retaining surplus profits in excess of 100% of their paid-up capital stock except when justified by any of the reasons mentioned in the code.

On December 13, 2018, the BOD approved the appropriation of P950,000,000 from the Company's unappropriated retained earnings to finance the acquisition of land, and construction and establishment of new warehouse and related facilities. The construction is expected to be completed in December 2020.

As at December 31, 2019, the Company has retained earnings in excess of its paidup capital amounting to P952,740,656. These retained earnings, which resulted substantially from the net income for the current year, will be subjected to yearly cycle of capital structure review wherein management will determine the amount of cash dividends to be declared, subject to statutory approvals and clearances. It is the Company's practice to declare cash dividends on a yearly basis subject to the availability of cash.

15. Cost of Goods Sold

This account consists of:

	Note	2019	2018
Inventory at beginning of year Net purchases	7	P2,541,957,090 7,016,121,399	P1,262,556,953 5,299,165,560
Total goods available for sale Inventory at end of year	7	9,558,078,489 3,427,765,849	6,561,722,513 2,541,957,090
		P6,130,312,640	P4,019,765,423

16. Lease Agreements

Company as Lessee

- a. The Company entered into a lease agreement with an entity under common control for its office space with an area of 150.84 square meters. The lease is for a period of two (2) years until June 30, 2016. The lease was renewed for another 3 years until June 30, 2019. The parties have agreed to further renew the lease for a period of three (3) years from July 1, 2019 to June 30, 2022. The lease has an annual escalation rate of 5%.
- b. The Company entered into a lease agreement with an entity under common control for a warehouse with an area of 5,770.84 square meters. The lease is for a period of two (2) years commencing on January 1, 2016 until December 31, 2017. The lease was renewed for another three (3) years until December 31, 2020.
- c. The Company entered into a lease agreement with an entity under common control for a warehouse with an area of 2,025.38 square meters. The lease is for a period of five (5) years from May 1, 2019 to April 30, 2024. The lease has annual escalation rate of 3%.

The lease payments provides for, among others, security deposits amounting to P3,981,061 and P2,007,564 as at December 31, 2019 and 2018, respectively, which are shown under "Refundable Deposits" account in the statements of financial position (see Note 10).

On transition to PFRS 16, the Company recognized ROU assets in relation to lease agreements (a) and (b). As at January 1, 2018, the ROU assets and lease liabilities recognized amounted to P1,066,473 and P1,141,075, respectively.

The movement of the ROU assets and lease liabilities for the years ended December 31, 2019 and 2018 are as follows:

i. Right-of-Use Assets

	Note	2019	2018 (As restated - see Note 22)
Balance at beginning of year		P20,667,907	P1,066,473
Additions Amortization charge for the year	13	19,225,021 (13,157,340)	30,468,624 (10,867,190)
Balance at end of year		P26,735,588	P20,667,907

ii. Lease Liabilities

			2018
			(As restated -
	Note	2019	see Note 22)
Balance at beginning of year		P21,179,433	P1,141,075
Additions		19,225,021	30,468,624
Interest charge for the year	13	1,315,201	1,259,814
Payments made		(14,159,698)	(11,690,080)
Balance at end of year		P27,559,957	P21,179,433

Maturity analyses of the undiscounted lease liabilities as at December 31, 2019 and 2018 are as follows:

	Undiscounted Lease Payments	Interest	Present Value of Lease Liabilities
Not later than one year Later than one year but not later	P15,416,045	P984,753	P14,431,292
than five years	14,164,593	1,035,928	13,128,665
Balance at December 31, 2019	P29,580,638	P2,020,681	P27,559,957
	Undiscounted Lease Payments	Interest	Present Value of Lease Liabilities
Not later than one year Later than one year but not later	P11,308,034	P763,514	P10,544,520
than five years	10,906,888	271,975	10,634,913
Balance at December 31, 2018	P22,214,922	P1,035,489	P21,179,433

As at December 31, 2019 and 2018, the Company's lease liabilities are classified in the statements of financial positions as follows:

		2018
		(As restated -
	2019	see Note 22)
Current	P14,431,292	P10,544,520
Noncurrent	13,128,665	10,634,913
	P27,559,957	P21,179,433

iii. Amounts recognized in profit or loss

	13	P14,472,541	P12,127,004
Interest on lease liabilities		1,315,201	1,259,814
Amortization expense		P13,157,340	P10,867,190
	Note	2019	(As restated - see Note 22)
			2018

iv. Amounts recognized in the statement of cash flows

		2018
		(As restated -
	2019	see Note 22)
Total cash outflow for leases	P14,159,698	P11,690,080

17. Retirement Benefits Liability

The Company has an unfunded, noncontributory, defined benefits retirement plan covering all of its regular, full-time employees. Under the plan, the employees are entitled to retirement benefits equivalent to an amount computed based on Republic Act No. 7641, *Retirement Pay Law*, equivalent to one-half month's salary for every year of service, with six months or more of service considered as one year.

Costs are determined in accordance with the actuarial studies made for the plan. Annual cost is determined using the projected unit credit method. The Company's latest actuarial valuation date is December 31, 2019.

The following table shows the reconciliation from the opening balances to the closing balances for retirement benefits liability and its components:

	2019	2018
Balance at beginning of year	P1,112,907	P1,550,561
Recognized in Profit or Loss		+
Interest cost	83,691	83,420
Current service cost	219,313	199,914
	303,004	283,334
Recognized in Other Comprehensive Income		
Actuarial loss (gain) arising from:		
Change in financial assumptions	1,258,666	(315, 195)
Change in demographic assumptions	(383,834)	(952, 123)
Experience adjustments	49,849	666,330
	924,681	(600,988)
Benefits paid	-	(120,000)
Balance at end of year	P2,340,592	P1,112,907

The retirement benefits costs is recognized as part of "Salaries and other employee benefits" account under operating expenses in profit or loss.

As at December 31, 2019 and 2018, accumulated remeasurements on retirement benefits amounted to P364,826 loss and P559,855 gain, respectively, as presented in the statements of financial position.

The plan exposes the Company to actuarial risks such as interest rate risk, longevity risk and salary risk as follows:

Interest Risk

The present value of the defined benefits obligation is calculated using a discount rate determined by reference to market yields to government bonds. Generally, a decrease in the interest rate of a reference government bonds will increase the plan obligation.

Longevity and Salary Risks

The present value of the defined obligation is calculated by reference to the best estimate of the mortality of the plan participants both during and after their employment and to their future salaries. Consequently, increases in the life expectancy and salary of the plan participants will result in an increase in the plan obligation.

The principal actuarial assumptions (in percentages) used to determine retirement benefits are as follows:

	2019	2018
Discount rate	5.21%	7.53%
Future salary increases	8.00%	3.00%

Assumptions for mortality and disability rates are based on published statistics and mortality and disability tables.

The weighted average duration of defined benefits obligation is 11.8 and 11.3 years as at December 31, 2019 and 2018, respectively.

As at December 31, the reasonably possible changes to one of the relevant actuarial assumptions, while holding all other assumptions constant, would have affected the defined benefits liability by the amounts below:

	2019 Defined Benefits Liability		2018 Defined Benefits Liability	
	1 Percent	1 Percent	1 Percent	1 Percent
	Increase	Decrease	Increase	Decrease
Discount rate	(P145,351)	P98,539	(P94,820)	P72,562
Salary increase rate	210,653	(163,841)	44,516	(22,258)

Although the analysis does not take into account the full distribution of cash flows expected under the plan, it does provide an approximation of the sensitivity of the assumption shown.

Funding Arrangements

The plan is unfunded and noncontributory. Benefit claims under the retirement benefits plan obligation are paid directly by the Company when they become due.

Asset-Liability Matching (ALM)

The Company does not perform any ALM study. The Company has no plan assets to match against liabilities under the retirement plan.

Maturity analyses based on a ten (10) year projection of the expected future benefit payments is as follows:

	December 31, 2019				
			Within 1 Year	Within 1-5 Years	More than 5 Years
Retirement benefits liability	P2,340,592	P3,268,187	Р -	P89,252	P3,178,935

	December 31, 2018				
	Carrying	Contractual	Within	Within	More than
	Amount	Cash Flows	1 Year	1-5 Years	5 Years
Retirement benefits					
liability	P1,112,907	P1,816,821	P -	P -	P1,816,821

18. Income Taxes

The Company's provision for income tax are all current which represents regular corporate income tax (RCIT) in both years.

The Company elected to avail of the optional standard deduction (OSD) which is equivalent to 40% of total gross income in 2019 and 2018.

The reconciliation of the provision for income tax computed at the statutory income tax rate and the provision for income tax shown in profit or loss for the years ended December 31 is as follows:

	2019	2018
Income before income tax	P1,479,997,626	P954, 499,5 42
Provision for income tax at the statutory income tax rate of 30% Additions to (reductions from) income taxes	P443,999,288	P286,349,863
resulting to the tax effects of: Availment of optional standard deduction Non-deductible expenses	(246,873,886) 175,857,003	(163,790,600) 121,692,160
Change in unrecognized deferred income tax asset Interest income subjected to final tax	(1,713,053) (958,523)	2,153,770 (719,294)
Provision for income tax	P370,310,829	P245,685,899

The following table shows the amounts of temporary differences for which no deferred income tax asset was recognized because management believes that it is not probable that the tax benefits of these temporary differences will be availed of as the Company intends to continue its availment of the optional standard deduction in the subsequent years:

7.00	2019	2018
Retirement benefits liability	P2,340,592	P1,112,907
PFRS16, Leases adjustment	824,369	511,526
Unrealized foreign exchange losses - net	252,952	6,578,977
	P3,417,913	P8,203,410

19. Financial Risk and Capital Management Objectives and Policies

Objectives and Policies

The Company's BOD has overall responsibility for the establishment and oversight of the Company's risk management framework. The BOD has delegated to management the responsibility of developing and monitoring the Company's risk management policies.

The Company's risk management policies are established to identify and analyze the risks faced by the Company, to set appropriate risk limits and controls, and to monitor risks and adherence to limits. Risk management policies and systems are reviewed regularly to reflect changes in market conditions and the Company's activities. The Company, through its training and management standards and procedures, aims to develop a disciplined and constructive control environment, in which all employees understand their roles and obligations.

The BOD oversees how management monitors compliance with the Company's risk management policies and procedures and reviews the adequacy of the risk management framework in relation to the risks faced by the Company.

The Company has exposure to the following risks from its use of financial instruments:

- Credit Risk
- Liquidity Risk
- Market Risk

This note presents information about the Company's exposure to each of the above risks, the Company's objectives, policies and processes for measuring and managing risks, and the Company's management of capital.

The Company's overall risk management program seeks to minimize potential adverse effects on the financial performance of the Company. There were no changes in the exposures to each of the above risks and to the Company's objectives, policies and processes for measuring and managing the risk from the previous period. The policies for managing specific risks are summarized below:

Credit Risk

Credit risk represents the risk of loss the Company would incur if credit customers and counterparties fail to perform their contractual obligations. The Company's credit risk arises from the Company's use of its financial assets. Credit risk management involves entering into financial transactions only with counterparties with acceptable credit rating.

The carrying amount of financial assets represents the maximum credit exposure to credit risk as at December 31 as follows:

	Note	2019	2018
Cash in banks	5	P167,406,035	P82,180,501
Trade and other receivables	6	1,444,904,280	848,714,407
Refundable deposits	10	4,127,879	2,145,883
		P1,616,438,194	P933,040,791

As at December 31, 2019 and 2018, the aging per class of financial assets is as follows:

	December 31, 2019						
	Neither Past		Past Due	-5			
	Due nor Impaired	1 to 30 Days	31 to 120 Days	More than 120 Days	Impaired	Total	
Cash in banks	P167,406,035	P -	Р.	Ρ.	P -	P167,406,035	
Trade and other receivables	1,147,239,146	254,138,824	43,526,310	-	-	1,444,904,280	
Refundable deposits	4,127,879			*	-	4,127,879	
	P1,318,773,060	P254,138,824	P43,526,310	Р.	P -	P1,616,438,194	

	December 31, 2018						
	Neither Past		Past Due				
	Due nor 1 to 30 Impaired Days		31 to 120 Days	More than 120 Days	Impaired	Total	
Cash in banks	P82,180,501	P -	P -	P -	P -	P82,180,501	
Trade and other receivables	743,270,866	104,759,320	614,636	69,785		848,714,407	
Refundable deposits	2,145,883			-	-	2,145,883	
	P827,597,050	P104,759,320	P614,636	P69,785	P -	P933,040,791	

As at December 31, 2019 and 2018, no allowance for impairment losses on trade and other receivables was recognized.

Based on the historical default rates, the Company believes that no impairment allowance is necessary in respect of trade and other receivables that are past due but not impaired because such accounts relate to customers that have good payment records with the Company. On the other hand, the Company believes that no impairment loss is necessary in respect of other financial assets since they are neither past due nor impaired.

The Company's policy is to enter into transactions with a diversity of credit worthy parties to mitigate any significant concentration of credit risk. There is no significant concentration of credit risk within the Company.

As at December 31, 2019 and 2018, the Company does not expect any counterparty, other than trade customers, to fail in meeting its obligations, thus, related risk is deemed to be insignificant.

Credit Quality

In monitoring and controlling credit extended to counterparty, the Company adopts a comprehensive credit rating system based on financial and non-financial assessments of its customers. Financial factors being considered comprised of the financial standing of the customer while the non-financial aspects include but are not limited to the assessment of the customer's nature of business, management profile, industry background, payment habit and both present and potential business dealings with the Company.

As at December 31, 2019 and 2018, the cash in banks, trade receivables and refundable deposits which are neither past due nor impaired are categorized under high grade quality.

The Company assessed the credit quality of the following financial assets that are neither past due nor impaired as follows:

- a. Cash in banks were assessed as high grade since these are deposited in reputable banks with a good credit standing, which have a low profitability of insolvency and can be withdrawn anytime. The credit quality of these financial assets is considered to be high grade.
- b. Trade and other receivables were assessed as high grade since these have a high probability of collection and there is no history of default.

c. Refundable deposits were assessed as high grade since these security deposits are refundable at the end of the lease term which is expected from a reputable service provider.

Expected Credit Loss Assessment as at December 31, 2019

The Company allocates each exposure to a credit risk on data that are determined to be predictive of the risk of loss (including but not limited to external ratings, audited financial assets, management accounts and cash flow projections and available press information about customers) and applying expected credit judgment. Credit risk grades are defined using qualitative and quantitative factors that are indicative of the risk of default.

In measuring the expected credit losses, the trade and other receivables have been assessed on a collective basis as they pose shared credit risk characteristics. They have been grouped based on the days past due.

The following table provides information about the exposure to credit risk for trade and other receivables as at December 31, 2019 and 2018:

		2019	
	Gross Carrying Amount	Impairment Loss Allowance	Credit- impaired
Current (not past due)	P1,147,239,146	P -	No
1 - 30 days past due	254,138,824		No
31 - 120 days past due	43,526,310		No
Balance at December 31, 2019	P1,444,904,280	P -	

	2018			
		Impairment		
	Gross Carrying	Loss		
	Amount	Allowance	Credit-impaired	
Current (not past due)	P743,270,666	P ~	No	
1 - 30 days past due	104,759,320	-	No	
31 - 120 days past due	614,636	-	No	
More than 120 days	69,785		No	
Balance at December 31, 2018	P848,714,407	P -		

The Company uses an allowance matrix to measure the ECLs of trade and other receivables from individual customers.

Loss rates are based on actual credit loss experience over two years considering circumstances at the reporting date. Any adjustment to the loss rates for forecasts of future economic conditions are not expected to be material. The Company applies the simplified approach in providing for expected credit losses prescribed by PFRS 9, which permits the use of the lifetime expected loss provision and applies a provision matrix.

The maturity of the Company's receivables is less than one year so the lifetime expected credit losses and the 12-month expected credit losses are similar.

The additional allowance for impairment in respect of trade and other receivables of the Company as a result of the expected credit loss assessment amounted to nil as at December 31, 2019 and 2018. The application of the expected loss rates to the trade and other receivables of the Company does not have a material impact on the financial statements, hence, no additional provision was recognized during 2019.

Exposures within each credit risk grade are assessed based on delinquency and actual credit loss experience. The Company considered both historical loss rate and forward-looking assumptions. The Company assessed that the impact of forward-looking assumption is immaterial.

Liquidity Risk

Liquidity risk is the risk that the Company will not be able to meet its financial obligations as they fall due. The Company manages liquidity risk by maintaining a balance between continuity of funding and flexibility in operations. Treasury controls and procedures are in place to ensure that sufficient cash is maintained to cover daily operational and working capital requirements, as well as capital expenditures and loan payments. Management closely monitors the Company's future and contingent obligations and sets up required cash reserves as necessary in accordance with internal requirements.

The following are contractual maturities of financial liabilities as at December 31:

	December 31, 2019					
	Carrying	Contractual	1 Year	More than		
	Amount	Cash Flows	or Less	1 Year		
Financial Liabilities						
Trade and other payables*	P1,122,419,029	P1,122,419,029	P1,122,419,029	P -		
Notes payable**	120,000,000	120,300,000	120,300,000	-		
Advances from a stockholder***	659,500,000	708,522,833	26,380,000	682,142,833		
Dividends payable	50,000,000	50,000,000	50,000,000	-		
Lease liabilities	27,559,957	29,580,638	15,416,045	14,164,593		
Total	P1,979,478,986	P2,030,822,500	P1,334,515,074	P696,307,426		

^{*}Excluding statutory obligations amounting to P2,546,406.

^{***}Including of future interest payable with interest rates of 4.00%

	December 31, 2018					
	Carrying	Contractual	1 Year	More than		
	Amount	Cash Flows	or Less	1 Year		
Financial Liabilities						
Trade and other payables*	P574,250,565	P574,250,565	P574,250,565	P -		
Notes payable**	353,000,000	355,958,250	355,958,250	-		
Advances from a stockholder***	663,634,722	690,014,722	690,014,722	-		
Dividends payable	200,000,000	200,000,000	200,000,000	_		
Lease liabilities	21,179,433	22,214,922	11,308,034	10,906,888		
Total	P1,812,064,720	P1,842,438,459	P1,831,531,571	P10,906,888		

^{*}Excluding statutory obligations and accrued interest payable amounting to P3,900,026 and P4,134,722 (see Notes 11 and 13).

It is not expected that the cash flows included in the maturity analysis could occur significantly earlier, or at significantly different amounts.

^{**}Including future interest payable with interest rates of 4.50%.

^{**}Including future interest payable with interest rates of 5.25%.

^{***}Including accrued interest payable amounting to P4,134,722 and future interest payable with interest rates of 4.00% (see Note 13).

Market Risk

Market risk is the risk that changes in market prices, such as foreign exchange rates, interest rates and other market prices will affect the Company's income or the value of its holdings of financial instruments. The objective of market risk management is to manage and control market risk exposures within acceptable parameters, while optimizing the return. The Company is subject to various risks, including foreign currency risk and interest rate risk.

Interest Rate Risk

Interest rate risks is the risk that future cash flows from a financial instrument (cash flow interest rate risk) or its fair value (fair value interest rate risk) will fluctuate because of changes in market interest rates.

The Company's exposure to the risk for changes in market interest rates relates mainly to the Company's notes payable, advances from a stockholder and advances from Parent Company. The Company manages this risk by transacting its loans either with short-term maturities or with fixed interest rates. Accordingly, management believes that the Company does not have significant interest rate risk.

Foreign Currency Exchange Risk

Foreign currency exchange risk is the risk that the fair value or future cash flows of a financial instrument will fluctuate because of changes in foreign exchange rates. The Company's exposure to foreign currency risk relates primarily to the Company's foreign currency-denominated monetary assets and monetary liabilities. The currencies in which these transactions are primarily denominated are in United States dollar (USD), Singaporean dollar (SGD) and Euro (EUR).

The following table shows the Company's foreign currency-denominated monetary assets and monetary liabilities and their Philippine peso (PHP) equivalents as at December 31:

	December 31, 2019				
	USD	SGD	EUR	PHP Equivalent	
Foreign currency - denominated monetary asset:					
Cash	325,460		•	16,515,167	
Foreign currency - denominated monetary liabilities			4		
Trade payables	20,538	57,036	16,835,426	953,390,742	
Net foreign currency - denominated monetary asset (liabilities)	304,922	(57,036)	(16,835,426)	(936,875,575)	
	December 31, 2018				
	USD	SGD	EUR	PHP Equivalent	
Foreign currency - denominated monetary assets					
Cash	41,406	-	-	2,183,099	
Trade receivables	1,658,325	-	-	87,433,551	
	1,699,731	-	-	89,616,650	
Foreign currency - denominated monetary liabilities					
Trade payable	165,970	21,100	7,868,164	484,099,184	
Net foreign currency - denominated monetary asset (liabilities)	1,533,761	(21,100)	(7,868,164)	(394,482,534)	

In translating the foreign currency-denominated monetary assets and monetary liabilities into Philippine peso amounts, the significant exchange rates applied are as follows:

	2019	2018
USD	50.74	52.72
SGD	37.49	38.47
EUR	56.35	60.31

The following table demonstrates sensitivity of cash flows due to changes in foreign exchange rates with all variables held constant.

	D	ecember 31, 2019	
	Percentage Decrease in Foreign Exchange Rates	Increase (Decrease) in Income before Income Tax	
USD	(3.76%)	(P581,071)	
SGD	(2.55%)	54,571	
EUR	(6.57%)	62,317,633	

	D	ecember 31, 2018	
	Percentage Increase in Foreign Exchange Rates	Increase (Decrease) in Income before Income Tax	
USD	6%	P4,851,593	
SGD	3%	(24,352)	
EUR	2%	(9,490,579)	

Changes in foreign exchange rates are based on the average of the banks' forecasted closing exchange rates during the first quarter of the following calendar year. A movement in the opposite direction would increase/decrease income before income tax by the same amount, on the basis that all other variables remains constant.

Capital Risk Management

The primary objective of the Company's capital management is to ensure that it maintains a strong credit rating and healthy capital ratios in order to support its businesses and maximize shareholder value.

The Company manages its capital structure and makes adjustments, in the light of changes in economic conditions. To maintain or adjust the capital structure, the Company may pay-off existing debts, return capital to stockholders or issue new shares.

The Company defines capital as paid-in capital stock and retained earnings.

There were no changes in the Company's approach to capital management during the year.

The Chief Financial Officer has the overall responsibility for monitoring of capital in proportion to risk. Profiles for capital ratios are set in the light of changes in the Company's external environment and the risks underlying the Company's business operations and industry.

The Company is not subject to externally-imposed capital requirements.

20. Fair Values of Financial Instruments

Cash, Trade and Other Receivables, Trade and Other Payables and Dividends Payable

The carrying amounts of the Company's cash, trade and other receivables, trade and other payables (excluding statutory obligations) and dividends payable approximate their fair values due to the short-term maturities of these financial instruments.

Refundable Deposits

The carrying amount of refundable deposit approximates its fair values as the impact of discounting is not significant.

Notes Payable and Advances from a Stockholder

The estimated fair values of notes payable and advances from a stockholder are based on the present value of expected future cash flows using the applicable market rates for similar types of loans at reporting date. The difference between the carrying amount and fair value of notes payable and advances from a stockholder is considered immaterial by management.

Lease Liabilities

The fair value of lease liabilities was estimated as the present value of all future cash flows discounted using the incremental borrowing rate.

21. Reconciliation Between the Opening and Closing Balances for Liabilities Arising from Financing Activities

Reconciliation of movements of liabilities to cash flows arising from financing activities are as follows:

	December 31, 2019					
	Notes Payable	Accrued Interests	Advances from a Stockholder	Dividends Payable	Total	
Balances at beginning of year	P353,000,000	P4,134,722	P659,500,000	P200,000.000	P1,216,634,722	
Payments of:						
Notes payable	(353,000,000)				(353,000,000)	
Interest	-	(37,543,416)			(37,543,416)	
Dividends payable				(200,000,000)	(200,000,000)	
Proceeds from availment of:						
Notes payable	120,000,000	-		-	120,000,000	
interest expense		33,408,694			33,408,694	
Dividends declared				50,000,000	50,000,000	
Balances at end of year	P120,000,000	Р.	P659,500,000	P50,000,000	P829,500,000	

	December 31, 2018						
	Notes Payable	Accrued Interests	Advances from a Stockholder and Parent Company	Dividends Payable	Total		
Balances at beginning of year	P700,000,000	P940,732	P234,000,000	P100,000,000	P1,034,940,732		
Payments to:							
Advances from Parent							
Company	-	-	(234,000,000)	-	(234,000,000)		
Notes payable	(700,000,000)	-			(700,000,000)		
Interest	-	(10,251,527)		-	(10,251,527)		
Proceeds from availment of:							
Notes payable	353,000,000				353,000,000		
Advances from a							
stockholder		-	859,500,000	-	659,500,000		
Interest expense		13,445,517			13,445,517		
Dividends declared				100,000,000	100,000,000		
Balances at end of year	P353,000,000	P4,134,722	P659,500,000	P200,000,000	P1,216,634,722		

22. Prior Period Restatements

The Company restated its statement of financial position as at December 31, 2018 and January 1, 2018 and its profit or loss for the year ended December 31, 2018 in accordance with PAS 8 as effect of adoption of PFRS 16 (see Note 16). These restatements have material impact on the statement of financial position and profit or loss as at the beginning of the earliest period presented. The following tables summarizes the impacts on the Company's financial statements.

December 31, 2018	As Previously Reported	Adjustments	As Restated
Statement of Financial Position			
ROU assets - net	P -	P20,667,907	P20,667,907
Trade and other payables	582,320,705	(35,392)	582,285,313
Lease liabilities - current		10,544,520	10,544,520
Lease liabilities - net of current portion	-	10,634,913	10,634,913
Retained earnings - unappropriated	643,529,993	(476, 134)	643,053,859
Statement of Comprehensive Income			
Depreciation and amortization	P2,730,823	P10,867,190	P13,598,013
Rent	11,690,079	(11,690,079)	-
Interest expense	13,445,517	1,259,814	14,705,331
Net income	709,250,568	(436,925)	708,813,643
Statement of Cash Flows			
Net cash used in operating activities	(P242,753,161)	P11,798,510	(P230,954,651)
Net cash used in investing activities	(6,804,362)	(108,430)	(6,912,792)
Net cash from financing activities	68,248,473	(11,690,080)	56,558,393
	As Previously		
January 1, 2018	Reported	Adjustments	As Restated
Statement of Financial Position			
ROU assets - net	Р -	P1,066,473	P1,066,473
Trade and other payables	183,718,013	(35,393)	183,682,620
Lease liabilities - current	•	745,356	745,356
Lease liabilities - net of current portion	-	395,719	395,719
Retained earnings	984,279,425	(39,209)	984,240,216

23. Subsequent Events

On March 8, 2020, under Proclamation 922, the President of the Philippines (the "President") has declared a state of public health emergency due to the spread of the Corona Virus Disease 2019 (COVID-19) in the country. Subsequently on March 16, 2020, under Proclamation 929, the previously declared state of public health emergency was upgraded into a state of calamity. To manage the spread of the COVID-19, the entire Luzon has been placed under an Enhanced Community Quarantine (ECQ), effective from March 17, 2020 until April 12, 2020, which was further extended to May 15, 2020. During the ECQ, a strict home quarantine is implemented in all households, all public transportation are suspended, provision for food and essential health services is regulated and the presence of uniformed military personnel to enforce quarantine procedures is heightened. Liquor bans have also been implemented in several areas under ECQ wherein drinking alcoholic beverages in public areas is prohibited and retail stores are only allowed to sell the same during a limited time in the day. On May 16, 2020 onwards, the Philippine government placed different areas of the country either Modified Enhanced Community Quarantine (MECQ) or General Community Quarantine (GCQ), depending on the assessed risk. Several local government units lifted the liquor bans under MECQ and GCQ, subject to certain restrictions. Since the Company's primary operation is the importation and distribution of wines and spirits, the Company was only able to operate limitedly amidst the quarantine period. Moreover, the Company continues to have a skeletal workforce to oversee and make sure facilities, vital equipment, sanitation and security are adequately and properly maintained.

The Company has assessed that the ECQ being implemented by the government will have a potential unfavorable impact on the Company's revenues including the collection of its receivables, among others. However, the quantitative impact of this event on the Company's financial performance for the succeeding quarters is not yet determinable at this date. Nonetheless, the expected decline in operations does not pose a material uncertainty on the Company's ability to continue as a going concern.

24. Supplementary Information Required by the Bureau of Internal Revenue (BIR) Based on Revenue Regulations No.15-2010

In addition to the disclosures mandated under PFRS, and such other standards and/or conventions as may be adopted, companies are required by the BIR to provide in the notes to financial statements, certain supplementary information for the taxable year. The amounts relating to such supplementary information may not necessarily be the same with those amounts disclosed in the financial statements which were prepared in accordance with PFRS. The following is the supplementary information required for the taxable year ended December 31, 2019:

a. VAT

Output VAT	P972,183,691
Account title used: Basis of the Output VAT:	
Vatable sales	P8,069,341,355
Sale to government	32,189,403
Zero rated sales	50,565,310
Exempt sales	3,429,043
Total sales	P8,155,525,111
Input VAT	
Beginning of the year	P91,102,251
Current year transactions:	
 Domestic purchases of goods other than capital 	
goods	97,565,440
 b. Importations other than capital goods 	738,110,519
c. Others	54,742,122
Deductions from input tax	(1,367,889)
Other adjustments	1,751,063
Total allowable input VAT	P981,903,506
Total Vat payable (refundable) during the year	(P9,719,815)
Less: VAT payments during the year	(19,023,013)
Balance at the end of the year	P28,742,828

b. Customs Duties and Tariff Fees:

Landed cost of imports	P6,150,920,995
Customs duties paid or accrued	404,911,839
	P6,555,832,834

c. Excise Taxes

mported excisable items:	
a. Spirits	P1,795,245,538
b. Wines	30,014,518
	P1,825,260,056

d. Documentary Stamp Tax

Documentary stamp tax paid during the year recognized under "Taxes and licenses" account under Operating	
Expenses	
On loan instruments	P5,466,524
On others	1,095,106
	P6,561,630

e. Withholding Taxes

Expanded withholding taxes Tax on compensation and benefits	P18,141,365 1,334,245
	P19,475,610

f. All Other Taxes (Local and National)

Other taxes paid during the year recognized under "Taxes and licenses" account under Operating	
Expenses	
License and permit fees	P20,249,272
Others	79,762
	P20,329,034

g. Tax Cases and Assessment

On May 17, 2018, March 28, 2019 and June 19, 2019, the Company received Letters of Authority from the BIR to examine the Company's books of accounts and other accounting records for the periods January 1, 2016 to December 31, 2016, January 1, 2018 to December 31, 2018 and January 1, 2017 to December 31, 2017, respectively.

On September 16, 2019, the Company received Notice of Discrepancy for excise tax deficiency and its' related VAT for taxable years 2018 and 2017.

In August to October 2019, the Company paid the total deficiency taxes, including penalties and interest, in relation to these assessments amounting to P17,732,340.

As at December 31, 2019, the Company has no pending nor outstanding tax cases.

Information on tariff fees, paid or accrued, are not applicable since the Company did not enter into transaction which will result to payment or accrual of such taxes.



R.G. Manabat & Co. The KPMG Center, 9/F 6787 Ayala Avenue, Makati City Philippines 1226

Telephone

+63 (2) 8885 7000

Fax

+63 (2) 8894 1985

Website

home.kpmg/ph

Email

ph-inquiry@kpmg.com

REPORT OF INDEPENDENT AUDITORS TO ACCOMPANY SUPPLEMENTARY INFORMATION FOR FILING WITH THE SECURITIES AND EXCHANGE COMMISSION

The Board of Directors and Stockholders Montosco, Inc. 1501 Federal Tower, Dasmariñas Street Binondo, Manila

We have audited, in accordance with Philippine Standards on Auditing, the financial statements of Montosco, Inc. (the "Company"), a wholly-owned subsidiary of Cosco Capital, Inc., as at and for the years ended December 31, 2019 and 2018, on which we have rendered our report dated June 25, 2020.

Our audits were made for the purpose of forming an opinion on the basic financial statements of the Company taken as a whole. The supplementary information included in the following accompanying Schedule of Reconciliation of Retained Earnings Available for Dividend Declaration is the responsibility of the Company's management.

This supplementary information is presented for purposes of complying with the Revised Securities Regulation Code Rule 68 and is not a required part of the basic financial statements. Such information has been subjected to the auditing procedures applied in the audits of the basic financial statements and, in our opinion, is fairly stated, in all material respects, in relation to the basic financial statements taken as a whole.

R.G. MANABAT & CO.

Partner

CPA License No. 088825

SEC Accreditation No. 1548-AR-1, Group A, valid until December 17, 2021

Tax Identification No. 152-885-329

BIR Accreditation No. 08-001987-36-2018

Issued September 20, 2018; valid until September 19, 2021

PTR No. MKT 8116783

Issued January 2, 2020 at Makati City

June 25, 2020 Makati City, Metro Manila

MONTOSCO, INC.

SCHEDULE OF RECONCILIATION OF RETAINED EARNINGS AVAILABLE FOR DIVIDEND DECLARATION FOR THE YEAR ENDED DECEMBER 31, 2019

	(Figures based on functional currency audited financial statements)
Unappropriated Retained Earnings, January 1, 2019	P643,053,859
Net income based on the face of audited financial statements	1,109,686,797
Less: Dividend declaration during the year	(50,000,000)
Unappropriated Retained Earnings, as adjusted, December 31, 2019	P1,702,740,656

SEC Registration Number

COVER SHEET

For

AUDITED FINANCIAL STATEMENTS

	ואו ט	PA	N																										
1	0	N	Т	0	S	С	0	,		1	N	С		_			4												_
	Α		W	h	0	1	1	у	-	0	w	n	е	d		S	u	b	s	i	d	i	а	r	у		0	f	
,	0	S	С	0		С	а	р	i	t	а	1	,		1	n	С)										
PF	RIN	CIP	AL	OF	FIC	E (No.	/ S1	ree	t/E	Bara	nga	ay / C	ity	/ T	own	/ Pi	rovi	nce)									_
1	5	0	1		F	е	d	е	r	а	1		Т	0	w	е	r		D	а	s	m	а	r	i	ñ	а	s	
3	t	r	е	е	t	. 1		В	i	n	0	n	d	0	1		М	а	n	i	1	а							
				orm A									nt rec							Se	con	dary	Lice	ense	Тур	e, If	Арр	lical	ole
			pany V.CO							_		pany	NY y's T ((02)	elep	hon	e N	ımbe		N				Mol	bile	Nun	nber			
		N	o. of	Sto	ckh	olde	ers		1		Anı	nual	Mee	ting	(Mo	onth	/ Da	у)	1		·					ith /	Day)	1
		7 June 30 December 31																											
		_							C	ON	ITA	СТ	PER	SO	N I	NF	ORI	MAT	гю	N									
			ne of				rsor					act p	PER erson	MU	<i>IST</i> b	e an		cer o	f the	Cor	1e N	lumt		1	ħ	/lobi	le N	umb	er
			ne of				rsor					act p	erson	MU	<i>IST</i> b	e an		cer o	f the	Cor	1e N	lumt]	7	/lobi	le N	umb	er

Note 1: In case of death, resignation or cessation of office of the officer designated as contact person, such incident shall be reported to the Commission within thirty (30) calendar days from the occurrence thereof with information and complete contact details of the new contact person designated.

2: All Boxes must be properly and completely filled-up. Failure to do so shall cause the delay in updating the corporation's records with the Commission and/or non-receipt of Notice of Deficiencies. Further, non-receipt of Notice of Deficiencies shall not excuse the corporation from liability for its deficiencies.



STATEMENT OF MANAGEMENT'S RESPONSIBILITY FOR FINANCIAL STATEMENTS

The management of MONTOSCO, INC. (the "Company") is responsible for the preparation and fair presentation of the financial statements for the years ended December 31, 2018 and 2017, in accordance with the prescribed financial reporting framework indicated therein, and for such internal control as management determines is necessary to enable the preparation of financial statements that are free form material misstatement, whether due to fraud or error.

In preparing the financial statements, management is responsible for assessing the Company's ability to continue as a going concern, disclosing, as applicable matters related to going concern and using the going concern basis of accounting unless management either intends to liquidate the Company or to cease operations, or has no realistic alternative but to do so.

The Board of Directors is responsible for overseeing the Company's financial reporting process.

The Board of Directors reviews and approves the financial statements and submits the same to the stockholders.

R.G. Manabat & Co., the independent auditor appointed by the stockholders, has audited the financial statements of the Company in accordance with Philippine Standards on Auditing, and in its report to the stockholders, has expressed its opinion on the fairness of presentation upon completion of such audit.

JANNELLE O. UY

President & Chairman of the Board

MARIA CRISANTA A. RELOS

Treasurer

Signed this 11th day of April 2019



R.G. Manabat & Co. The KPMG Center, 9/F 6787 Ayala Avenue, Makati City Philippines 1226

Telephone

+63 (2) 885 7000

Fax Internet +63 (2),894 1985 www.kpmg.com.ph

Email

ph-inquiry@kpmq.com.ph

REPORT OF INDEPENDENT AUDITORS

The Board of Directors and Stockholders **Montosco**, **Inc.**1501 Federal Tower, Dasmariñas Street Binondo, Manila

Report on the Audit of the Financial Statements

Opinion

We have audited the financial statements of Montosco, Inc. (the "Company"), a wholly-owned subsidiary of Cosco Capital, Inc., which comprise the statements of financial position as at December 31, 2018 and 2017, and the statements of comprehensive income, statements of changes in equity and statements of cash flows for the years then ended, and notes, comprising significant accounting policies and other explanatory information.

In our opinion, the accompanying financial statements present fairly, in all material respects, the financial position of the Company as at December 31, 2018 and 2017, and its financial performance and its cash flows for the years then ended in accordance with Philippine Financial Reporting Standards (PFRS).

Basis for Opinion

We conducted our audits in accordance with Philippine Standards on Auditing (PSA). Our responsibilities under those standards are further described in the *Auditors' Responsibilities for the Audit of the Financial Statements* section of our report. We are independent of the Company in accordance with the Code of Ethics for Professional Accountants in the Philippines (Code of Ethics) together with the ethical requirements that are relevant to our audits of the financial statements in the Philippines, and we have fulfilled our other ethical responsibilities in accordance with these requirements and the Code of Ethics. We believe that the audit evidence we have obtained is sufficient and appropriate to provide a basis for our opinion.

KPMG

Responsibilities of Management and the Board of Directors for the Financial Statements

Management is responsible for the preparation and fair presentation of the financial statements in accordance with PFRS, and for such internal control as management determines is necessary to enable the preparation of financial statements that are free from material misstatement, whether due to fraud or error.

In preparing the financial statements, management is responsible for assessing the Company's ability to continue as a going concern, disclosing, as applicable, matters related to going concern and using the going concern basis of accounting unless management either intends to liquidate the Company or to cease its operations, or has no realistic alternative but to do so

The Board of Directors is responsible for overseeing the Company's financial reporting process.

Auditors' Responsibilities for the Audit of the Financial Statements

Our objectives are to obtain reasonable assurance about whether the financial statements as a whole are free from material misstatement, whether due to fraud or error, and to issue an auditors' report that includes our opinion. Reasonable assurance is a high level of assurance, but is not a guarantee that an audit conducted in accordance with PSA will always detect a material misstatement when it exists. Misstatements can arise from fraud or error and are considered material if, individually or in the aggregate, they could reasonably be expected to influence the economic decisions of users taken on the basis of these financial statements.

As part of an audit in accordance with PSA, we exercise professional judgment and maintain professional skepticism throughout the audits. We also:

- Identify and assess the risks of material misstatement of the financial statements, whether due to fraud or error, design and perform audit procedures responsive to those risks, and obtain audit evidence that is sufficient and appropriate to provide a basis for our opinion. The risk of not detecting a material misstatement resulting from fraud is higher than for one resulting from error, as fraud may involve collusion, forgery, intentional omissions, misrepresentations, or the override of internal control.
- Obtain an understanding of internal control relevant to the audits in order to design
 audit procedures that are appropriate in the circumstances, but not for the purpose
 of expressing an opinion on the effectiveness of the Company's internal control.
- Evaluate the appropriateness of accounting policies used and the reasonableness of accounting estimates and related disclosures made by management.
- Conclude on the appropriateness of management's use of the going concern basis of accounting and, based on the audit evidence obtained, whether a material uncertainty exists related to events or conditions that may cast significant doubt on the Company's ability to continue as a going concern. If we conclude that a material uncertainty exists, we are required to draw attention in our auditors' report to the related disclosures in the financial statements or, if such disclosures are inadequate, to modify our opinion. Our conclusions are based on the audit evidence obtained up to the date of our auditors' report. However, future events or conditions may cause the Company to cease to continue as a going concern.

KPMG

Evaluate the overall presentation, structure and content of the financial statements, including the disclosures, and whether the financial statements represent the underlying transactions and events in a manner that achieves fair presentation.

We communicate with the Board of Directors and management regarding, among other matters, the planned scope and timing of the audits and significant audit findings, including any significant deficiencies in internal control that we identify during our audits.

Report on the Supplementary Information Required Under Revenue Regulations No. 15-2010 of the Bureau of Internal Revenue

Our audits were conducted for the purpose of forming an opinion on the basic financial statements taken as a whole. The supplementary information in Note 22 to financial statements is presented for purposes of filing with the Bureau of Internal Revenue and is not a required part of the basic financial statements. Such supplementary information is the responsibility of management. The supplementary information has been subjected to the auditing procedures applied in our audits of the basic financial statements. In our opinion, the supplementary information is fairly stated, in all material respects, in relation to the basic financial statements taken as a whole.

R.G. MANABAT & CO.

GREGORIO I. SAMBRANO, JR.

Partner

CPA License No. 088825

SEC Accreditation No. 1548-AR-1, Group A, valid until December 17, 2021

Tax Identification No. 152-885-329

BIR Accreditation No. 08-001987-36-2018

Issued September 20, 2018; valid until September 19, 2021

PTR No. MKT 7333635

Issued January 3, 2019 at Makati City

April 29, 2019 Makati City, Metro Manila



R.G. Manabat & Co. The KPMG Center, 9/F 6787 Ayala Avenue, Makati City Philippines 1226

Telephone

+63 (2) 885 7000

Fax

+63 (2) 894 1985

Internet

www.kpmg.com.ph

Email

ph-inquiry@kpmg.com.ph

REPORT OF INDEPENDENT AUDITORS TO ACCOMPANY FINANCIAL STATEMENTS FOR FILING WITH THE SECURITIES AND EXCHANGE COMMISSION

The Board of Directors and Stockholders Montosco, Inc. 1501 Federal Tower, Dasmariñas Street Binondo, Manila

We have audited the accompanying financial statements of Montosco, Inc. (the "Company"), a wholly-owned subsidiary of Cosco Capital, Inc., as at and for the year ended December 31, 2018, on which we have rendered our report dated April 29, 2019.

In compliance with Securities Regulation Code Rule 68, As Amended, we are stating that the said Company has only one (1) stockholder owning one hundred (100) or more shares.

R.G. MANABAT & CO.

GREGORIO I. SAMBRANO.

CPA License No. 088825

SEC Accreditation No. 1548-AR-1, Group A, valid until December 17, 2021

Tax Identification No. 152-885-329

BIR Accreditation No. 08-001987-36-2018

Issued September 20, 2018; valid until September 19, 2021

PTR No. MKT 7333635

Issued January 3, 2019 at Makati City

April 29, 2019 Makati City, Metro Manila



R.G. Manabat & Co. The KPMG Center, 9/F 6787 Ayala Avenue, Makati City

Philippines 1226

Telephone

+63 (2) 885 7000

Fax

+63 (2) 894 1985

Internet Email

www.kpmg.com.ph

ph-inquiry@kpmg.com.ph

REPORT OF INDEPENDENT AUDITORS TO ACCOMPANY SUPPLEMENTARY INFORMATION FOR FILING WITH THE SECURITIES AND EXCHANGE COMMISSION

The Board of Directors and Stockholders Montosco, Inc. 1501 Federal Tower, Dasmariñas Street Binondo, Manila

We have audited, in accordance with Philippine Standards on Auditing, the financial statements of Montosco, Inc. (the "Company"), a wholly-owned subsidiary of Cosco Capital, Inc., as at and for the year ended December 31, 2018, on which we have rendered our report dated April 29, 2019.

Our audit was made for the purpose of forming an opinion on the basic financial statements of the Company taken as a whole. The supplementary information in the accompanying Schedule of Philippine Financial Reporting Standards and Interpretations is the responsibility of the Company's management.

This supplementary information is presented for purposes of complying with the Securities Regulation Code Rule 68, As Amended, and is not a required part of the basic financial statements. Such supplementary information has been subjected to the auditing procedures applied in the audit of the basic financial statements and, in our opinion, are fairly stated, in all material respects, in relation to the basic financial statements taken as a whole.

R.G. MANABAT & CO.

GREGORIO I. SAMBRANO, JR

Partner

CPA License No. 088825

SEC Accreditation No. 1548-AR-1, Group A, valid until December 17, 2021

Tax Identification No. 152-885-329

BIR Accreditation No. 08-001987-36-2018

Issued September 20, 2018; valid until September 19, 2021

PTR No. MKT 7333635

Issued January 3, 2019 at Makati City

April 29, 2019

Makati City, Metro Manila

MONTOSCO, INC. (A Wholly-owned Subsidiary of Cosco Capital, Inc.)

FINANCIAL STATEMENTS December 31, 2018 and 2017

MONTOSCO, INC.

(A Wholly	-owned	Subsidiary	of Cosco	Capital,	inc.)
CTA	TEMEN	TO OF FINIA	NICIAL DO	CITION	

		(4)	MAI Z 1 ZUI9 December 31
	Note	2018	RECEIVED SUBJECT AD TVI
ASSETS			AND THE PROPERTY OF
Current Assets			U
Cash	5, 1 9	P82,601,501	P263,925,726
Trade and other receivables	6, 19	848,714,407	1,053,351,711
Inventories	7, 15	2,541,957,090	1,262,556,953
Prepaid expenses and other current assets	8	740,298,607	427,302,948
Total Current Assets		4,213,571,605	3,007,137,338
Noncurrent Assets			
Property and equipment - net	9	9,170,411	5,096,872
Refundable deposits	10, 19	2,145,883	2,037,453
Total Noncurrent Assets		11,316,294	7,134,325
		P4,224,887,899	P3,014,271,663
			9
Current Liabilities Trade and other payables Advances from a stockholder Notes payable Dividends payable Income tax payable	11, 19 13, 19 12, 19 13, 14, 19 13, 19	P582,320,705 659,500,000 353,000,000 200,000,000 84,864,439	P183,718,013 700,000,000 100,000,000 60,764,797 234,000,000
Current Liabilities Trade and other payables Advances from a stockholder Notes payable Dividends payable Income tax payable	13, 19 12, 19 13, 14, 19	659,500,000 353,000,000 200,000,000	700,000,000 100,000,000 60,764,797
Current Liabilities Trade and other payables Advances from a stockholder Notes payable Dividends payable Income tax payable Advances from Parent Company Total Current Liabilities Noncurrent Liability	13, 19 12, 19 13, 14, 19	659,500,000 353,000,000 200,000,000 84,864,439	700,000,000 100,000,000 60,764,797 234,000,000 1,278,482,810
Current Liabilities Trade and other payables Advances from a stockholder Notes payable Dividends payable Income tax payable Advances from Parent Company Total Current Liabilities Noncurrent Liability	13, 19 12, 19 13, 14, 19 13, 19	659,500,000 353,000,000 200,000,000 84,864,439 - 1,879,685,144	700,000,000 100,000,000 60,764,797 234,000,000
Current Liabilities Trade and other payables Advances from a stockholder Notes payable Dividends payable Income tax payable Advances from Parent Company Total Current Liabilities Noncurrent Liability Retirement benefits liability Total Liabilities Equity Capital stock	13, 19 12, 19 13, 14, 19 13, 19	659,500,000 353,000,000 200,000,000 84,864,439 - 1,879,685,144 1,112,907	700,000,000 100,000,000 60,764,797 234,000,000 1,278,482,810 1,550,561 1,280,033,371
Current Liabilities Trade and other payables Advances from a stockholder Notes payable Dividends payable Income tax payable Advances from Parent Company Total Current Liabilities Noncurrent Liability Retirement benefits liability Total Liabilities Equity Capital stock Retained earnings	13, 19 12, 19 13, 14, 19 13, 19	659,500,000 353,000,000 200,000,000 84,864,439 - 1,879,685,144 1,112,907 1,880,798,051 750,000,000	700,000,000 100,000,000 60,764,797 234,000,000 1,278,482,810 1,550,561 1,280,033,371
Current Liabilities Trade and other payables Advances from a stockholder Notes payable Dividends payable Income tax payable Advances from Parent Company Total Current Liabilities Noncurrent Liability Retirement benefits liability Total Liabilities Equity Capital stock Retained earnings Unappropriated	13, 19 12, 19 13, 14, 19 13, 19 17	659,500,000 353,000,000 200,000,000 84,864,439 - 1,879,685,144 1,112,907 1,880,798,051 750,000,000 643,529,993	700,000,000 100,000,000 60,764,797 234,000,000 1,278,482,810 1,550,561 1,280,033,371
Current Liabilities Trade and other payables Advances from a stockholder Notes payable Dividends payable Income tax payable Advances from Parent Company Total Current Liabilities Noncurrent Liability Retirement benefits liability Total Liabilities Equity Capital stock Retained earnings Unappropriated Appropriated	13, 19 12, 19 13, 14, 19 13, 19	659,500,000 353,000,000 200,000,000 84,864,439 - 1,879,685,144 1,112,907 1,880,798,051 750,000,000	700,000,000 100,000,000 60,764,797 234,000,000 1,278,482,810
Noncurrent Liability Retirement benefits liability Total Liabilities Equity Capital stock Retained earnings Unappropriated	13, 19 12, 19 13, 14, 19 13, 19 17	659,500,000 353,000,000 200,000,000 84,864,439 - 1,879,685,144 1,112,907 1,880,798,051 750,000,000 643,529,993	700,000,000 100,000,000 60,764,797 234,000,000 1,278,482,810 1,550,561 1,280,033,371 750,000,000

See Notes to Financial Statements.




P4,224,887,899 P3,014,271,663

MONTOSCO, INC. (A Wholly-owned Subsidiary of Cosco Capital, Inc.) STATEMENTS OF COMPREHENSIVE INCOME

		Years Ende	ed December 31
	Note	2018	2017
NET SALES	13	P5,291,847,624	P3,647,917,229
COST OF GOODS SOLD	15	4,019,765,423	2,767,822,893
GROSS PROFIT		1,272,082,201	880,094,336
OPERATING EXPENSES			
Advertisement		190,123,388	111,354,403
Distribution costs		76,069,173	62,499,779
Outside services		44,034,167	28,179,248
Salaries and other employee benefits		21,587,006	18,213,055
Rent	16	11,690,079	15,354,658
Taxes and licenses		10,699,402	17,140,918
Utilities and communication		7,059,934	3,239,763
Insurance		6,163,715	7,034,651
Transportation and travel		6,110,201	5,213,951
Depreciation and amortization	9	2,730,823	2,793,476
Representation and entertainment		1,514,791	1,397,385
Miscellaneous		14,575,670	8,691,768
		392,358,349	281,113,055
INCOME FROM OPERATIONS		879,723,852	598,981,281
OTHER INCOME - Net			
Commission income		53,674,117	68,593,291
Foreign exchange gain (loss) - net		32,586,368	(19,031,679)
Interest expense	12, 13	(13,445,517)	
Interest income	5	2,397,647	781,573
		75,212,615	42,594,091
INCOME BEFORE INCOME TAX		954,936,467	641,575,372
PROVISION FOR INCOME TAX	18	245,685,899	170,808,156
NET INCOME		709,250,568	470,767,216
OTHER COMPREHENSIVE INCOME (LOSS)			
Item that will not be reclassified to profit or loss in subsequent periods Remeasurement gain on retirement benefits	17	600,988	440.0
Income tax effect		•	(12,340)
		600,988	(12,340)
TOTAL COMPREHENSIVE INCOME		P709,851,556	P470,754,876


See Notes to Financial Statements.



MONTOSCO, INC. (A Wholly-owned Subsidiary of Cosco Capital, Inc.) STATEMENTS OF CHANGES IN EQUITY

Years	Ended	December	31

	Capital Stock (Note 14)	Stock Dividends Distributable (Note 14)	Retained Earnings		Accumulated Remeasurements on	
			Unappropriated (Note 14)	Appropriated (Note 14)	Retirement Benefits	Total
Balances as at December 31, 2016	P210,000,000	P540,000,000	P613,512,209	P -	(P28,793)	P1,363,483,416
Net income for the year		•	470,767,216	-	-	470,767,216
Other comprehensive loss for the year		4	-	-	(12,340)	(12,340)
Stock dividends issuances	540,000,000	(540,000,000)		-	-	
Cash dividends declared during the year	-		(100,000,000)			(100,000,000)
Balances as at December 31, 2017	750,000,000	-	984,279,425	-	(41,133)	1,734,238,292
Net income for the year	-	-	709,250,568		-	709,250,568
Other comprehensive income for the year	-	-	-		600,988	600,988
Cash dividends declared during the year			(100,000,000)		-	(100,000,000)
Appropriations during the year			(950,000,000)	950,000,000		
Balances as at December 31, 2018	P750,000,000	P -	P643,529,993	P950,000,000	P559,855	P2,344,089,848



MONTOSCO, INC. (A Wholly-owned Subsidiary of Cosco Capital, Inc.) STATEMENTS OF CASH FLOWS

CASH FLOWS FROM OPERATING	Note	2018	2017
CASH FLOWS FROM OPERATING		2010	2017
ACTIVITIES			
Income before income tax Adjustments for:		P954,936,467	P641,575,372
Interest expense	12, 13, 21	13,445,517	7,749,094
Unrealized foreign exchange loss - net	,,	6,578,977	3,047,788
Depreciation and amortization	9	2,730,823	2,793,476
Interest income	5	(2,397,647)	(781,573)
Retirement benefits costs	17	283,334	345,565
Operating income before working capital			
changes		975,577,471	654,729,722
Decrease (increase) in:			
Trade and other receivables		203,575,979	(202,602,216)
Inventories		(1,279,400,137)	212,561,049
Prepaid expenses and other current asse	ets	(312,995,659)	(337,927,097)
Refundable deposits		(108,430)	1,197,276
Increase (decrease) in trade and other			
payables		389,906,225	(425,456,548)
Cash used in operations		(23,444,551)	(97,497,814)
Income taxes paid	_	(221,586,257)	(206,574,950)
Interest received	5	2,397,647	781,573
Retirement benefits paid	17	(120,000)	-
Net cash used in operating activities		(242,753,161)	(303,291,191)
CASH FLOWS FROM AN INVESTING ACTIVITY			
Additions to property and equipment	9	(6,804,362)	(2,402,268)
CASH FLOWS FROM FINANCING			
ACTIVITIES Payments of:	21		
Advances from Parent Company	13	(234,000,000)	(290,000,000)
Notes payable		(700,000,000)	(175,000,000
Interest		(10,251,527)	(6,808,362
Proceeds from availment of:		•	
Advances from a stockholder	13	659,500,000	-
Notes payable		353,000,000	700,000,000
Net cash from financing activities		68,248,473	228,191,638
EFFECT OF EXCHANGE RATE CHANGE	ES		
ON CASH		(15,175)	8,007
NET DECREASE IN CASH		(181,324,225)	(77,493,814
CASH AT BEGINNING OF YEAR		263,925,726	341,419,540

See Notes to Financial Statements.

APR 3/0 2019

I declar ateria Dunker in

MONTOSCO, INC. (A Wholly-owned Subsidiary of Cosco Capital, Inc.)

NOTES TO FINANCIAL STATEMENTS

1. Reporting Entity

Montosco, Inc. (the "Company") was incorporated and registered with the Philippine Securities and Exchange Commission (SEC) on August 13, 2008. The principal activity of the Company is to engage in the business of trading consumer goods on wholesale basis.

The Company is a wholly-owned subsidiary of Cosco Capital, Inc. (the "Parent Company"), a company incorporated in the Philippines. Cosco's shares of stock are listed for trading at the Philippine Stock Exchange (PSE).

The Company's registered office address is at the 1501 Federal Tower, Dasmariñas Street, Binondo, Manila.

2. Basis of Preparation

Statement of Compliance

The financial statements have been prepared in accordance with Philippine Financial Reporting Standards (PFRS). PFRS are based on International Financial Reporting Standards (IFRS) issued by the International Accounting Standards Board (IASB). PFRS which are issued by the Philippine Financial Reporting Standards Council (FRSC), consist of PFRS, Philippine Accounting Standards (PAS), and Philippine Interpretations based on the International Financial Reporting Interpretations Committee (IFRIC) interpretations.

Basis of Measurement

The financial statements have been prepared on the historical cost basis of accounting except for the retirement benefits liability which is measured at the present value of the defined benefits obligation.

Functional and Presentation Currency

The financial statements are measured using the currency of the primary economic environment in which the Company operates. The financial statements are presented in Philippine peso, which is also the Company's functional currency. All amounts are rounded to the nearest peso, except when otherwise indicated.

Authorization for Issuance of the Financial Statements

The accompanying financial statements of the Company as at and for the years ended December 31, 2018 and 2017 were approved and authorized for issue by the Board of Directors (BOD) on April 11, 2019.

3. Summary of Significant Accounting Policies

The accounting policies set out below have been applied consistently to all years presented in these financial statements, except for the changes in accounting policies as explained below.

Adoption of New or Revised Standards and Interpretations

The Company has adopted the following new or revised standards and interpretations starting January 1, 2018 and accordingly, changed its accounting policies. Except as otherwise indicated, the adoption of these standards did not have any significant impact on the Company's financial statements. These standards are as follows:

PFRS 9, Financial Instruments (2014) replaces PAS 39, Financial Instruments: Recognition and Measurement and supersedes the previously published versions of PFRS 9 that introduced new classifications and measurements requirements (in 2009 and 2010) and a new hedge accounting model (in 2013).

PFRS 9 includes revised guidance on the classification and measurement of financial assets that reflects the business model in which assets are managed and their cash flow characteristics, including a new forward-looking expected credit loss model for calculating impairment, and guidance on own credit risk on financial liabilities measured at fair value. PFRS 9 incorporates new hedge accounting requirements that represent a major overhaul of hedge accounting and introduces significant improvements by aligning the accounting more closely with risk management.

Classification and Measurement of Financial Assets and Financial Liabilities PFRS 9 contains three principal classification categories for financial assets: (1) measured at amortized cost; (2) measured at fair value through other comprehensive income (FVOCI); and (3) measured at fair value through profit or loss (FVTPL). The classification of financial assets under PFRS 9 is generally based on the business model in which the financial asset is managed and its contractual cash flow characteristics. PFRS 9 eliminates the previous PAS 39 categories of held to maturity (HTM) investments, loans and receivables and available for sale (AFS) financial assets.

The following table shows the original measurement categories under PAS 39 and the new measurement categories under PFRS 9 for each class of the Company's financial assets as at January 1, 2018.

Financial Assets	Original Classification under PAS 39	New Classification under PFRS 9	Original Carrying Amount under PAS 39	New Carrying Amount under PFRS 9
Cash in banks	Loans and	Financial Assets		
	receivables	at Amortized cost	P263,509,726	P263,509,726
Trade and other	Loans and	Financial Assets		
receivables	receivables	at Amortized cost	1,053,351,711	1,053,351,711
Refundable	Loans and	Financial Assets		
deposits	receivables	at Amortized cost	2,037,453	2,037,453
Total Financial A	ssets		P1,318,898,890	P1,318,898,890

Financial assets that were previously classified as loans and receivables were all classified at amortized cost as the Company intends to hold these assets to maturity to collect contractual cash flows which consist solely of payments of principal and interest on the principal amount outstanding.

PFRS 9 largely retains the existing requirements in PAS 39 for the classification and measurement of financial liabilities. The adoption of PFRS 9 has not had a significant effect on the Company's accounting policies related to financial liabilities.

There were no financial assets or financial liabilities which the Company has previously designated as at FVTPL under PAS 39 that were subject to reclassification or which the Company has elected to reclassify upon the application of PFRS 9. There were no financial assets or financial liabilities which the Company has elected to designate as at FVTPL at the date of initial application of PFRS 9.

Impairment of Financial Assets

PFRS 9 replaces the "incurred loss" model in PAS 39 with an "expected credit loss" (ECL) model in relation to the impairment of financial assets. The new impairment model applies to financial assets measured at amortized cost. Under PFRS 9, credit losses are recognized earlier than under PAS 39. For assets in the scope of PFRS 9 impairment model, impairment losses are generally expected to increase and become more volatile. The Company has assessed that the impact of providing ECL is immaterial. Thus, the Company has determined that the application of PFRS 9's impairment requirements as at January 1, 2018 did not result in an additional allowance for impairment.

General Hedging Accounting

The adoption of PFRS 9 with respect to hedging accounting has not had an impact on the Company's accounting policies since the Company has no hedging transactions.

The Company has used an exemption not to restate comparative information. The classification and measurement requirements previously applied in accordance with PAS 39 and disclosure requirements in PFRS 7 are retained for the comparative period. Accordingly, the information presented for the comparative period does not reflect the requirements of PFRS 9 and the consequential amendments to PFRS 7.

PFRS 15, Revenue from Contracts with Customers, replaces PAS 11, Construction Contracts, PAS 18, Revenue, IFRIC-13, Customer Loyalty Programmes, IFRIC-18 Transfer of Assets from Customers, and SIC-31, Revenue - Barter Transactions Involving Advertising Services. The new standard introduces a new revenue recognition model for contracts with customers which specifies that revenue should be recognized when (or as) a company transfers control of goods or services to a customer at the amount to which the company expects to be entitled.

PFRS 15 requires a contract with a customer to be legally enforceable and to meet certain criteria to be within the scope of the standard and for the general model to apply. It introduces detailed guidance on identifying performance obligations which requires entities to determine whether promised goods or services are distinct. It also introduces detailed guidance on determining transaction price, including guidance on variable consideration and consideration payable to customers. The transaction price will then be generally allocated to each performance obligation in proportion to its stand-alone selling price.

Depending on whether certain criteria are met, revenue is recognized over time in a manner that best reflects the Company's performance, or at a point in time, when control of the goods or services is transferred to the customer.

The standard does not apply to insurance contracts, financial instruments or lease contracts, which fall in the scope of other PFRS. It also does not apply if two companies in the same line of business exchange non-monetary assets to facilitate sales to other parties. Furthermore, if a contract with a customer is partly in the scope of other PFRS, then the guidance on separation and measurement contained in other PFRS takes precedence.

Due to the transition method (cumulative effect method) chosen in applying PFRS 15, comparative information has not been restated to reflect the new requirements. Accordingly, the information presented for 2017 has not been restated - i.e. it is presented as previously reported under PAS 18 and related interpretations. Additionally, the disclosure requirements in PFRS 15 have not generally been applied to comparative information.

For the year ended December 31, 2018, the Company carried out a detailed review of the revenue recognition criteria applying the requirements of PFRS 15 to ensure that the same principles were being applied consistently. This review in particular examined the timing of revenue recognition and variable consideration such as discounts, rebates, listing and slotting fees/display allowances and certain payments to customers after the initial sale of goods.

Timing of Revenue Recognition

The Company concluded that PFRS 15 will not impact the timing of revenue recognition as revenue from sale of goods is currently recognized when the goods are delivered to the customers' warehouse, which is taken to be point in time at which control over the goods is transferred.

Variable Consideration

The revised accounting policy establishes that revenue is recognized to the extent that it is highly probable that a reversal in the amount of revenue recognized will not occur when the uncertainty associated with the variable consideration is subsequently settled. This means that discounts, allowances, listing and slotting fees/display allowances are deducted from revenue unless it is highly probable that they will not be incurred. Based on management's assessment, the application of PFRS 15 did not impact the current classification of these variable consideration, i.e. discounts, rebates, listing and slotting fees/display allowances and certain payments to customers after the initial sale of goods as reduction to revenue. Variable considerations are measured based on the most likely amount based on the agreement with customers.

The new standard did not have a material impact on the financial statements, including the Company's accounting policies with respect to its revenue streams.

Philippine Interpretation IFRIC-22, Foreign Currency Transactions and Advance Consideration clarifies that the transaction date to be used for translation for foreign currency transactions involving an advance payment or receipt is the date on which the entity initially recognizes the prepayment or deferred income arising from the advance consideration. For transactions involving multiple payments or receipts, each payment or receipt gives rise to a separate transaction date. The interpretation applies when an entity pays or receives consideration in a foreign currency and recognizes a non-monetary asset or liability before recognizing the related item.

The Company makes foreign currency sales and purchases. The Company's accounting policy is aligned with the interpretation.

Financial Instruments

Date of Recognition

The Company recognizes a financial asset or a financial liability in the statement of financial position when it becomes a party to the contractual provisions of the instrument. Purchases and sales of financial assets that require delivery of assets within the time frame established by regulation or convention in the marketplace are recognized on the settlement date.

Initial Recognition of Financial Instruments

Financial instruments are recognized initially at fair value. The initial measurement of financial instruments, except for those financial assets and financial liabilities at FVTPL, includes transaction costs.

Classification and Measurement of Financial Instruments - Policy Applicable from January 1, 2018

On initial recognition, the Company classifies its financial assets in the following categories: measured at amortized cost, financial assets at FVTPL and financial assets at FVOCI. The classification depends on the business model for managing the financial assets and the contractual terms of its cash flows.

The Company classifies its financial liabilities as either financial liabilities at amortized cost of financial liabilities at FVTPL. The Company classifies all financial liabilities at amortized cost, except for:

- (a) financial liabilities designated by the Company at initial recognition as at FVTPL, when doing so results in more relevant information.
- (b) financial liabilities that arise when the transfer of a financial asset does not qualify for derecognition or when the continuing involvement approach applies.
- (c) contingent consideration recognized by the Company in a business combination which shall subsequently be measured at fair value with changes recognized in profit or loss.
- (d) financial guarantee contracts and commitments to provide a loan at a below market interest rate which are initially measured at fair value and subsequently at higher of amortized amount and amount of loss allowance.

Management determines the classification of its financial assets and financial liabilities at initial recognition and, where allowed and appropriate, re-evaluates such designation at every reporting date.

Business Model Assessment

The Company makes an assessment of the objective of the business model in which a financial asset is held at a portfolio level because this best reflects the way the business is managed and information is provided to management. The information considered includes:

- the stated policies and objectives for the portfolio and the operation of those policies in practice. These include whether management's strategy focuses on earning contractual interest income, maintaining a particular interest rate profile, matching the duration of the financial assets to the duration of any related liabilities or expected cash outflows or realizing cash flows through the sale of the assets:
- how the performance of the portfolio is evaluated and reported to the Company's management;
- the risks that affect the performance of the business model (and the financial assets held within that business model) and how those risks are managed;

- how managers of the business are compensated e.g., whether compensation is based on the fair value of the assets managed or the contractual cash flows collected; and
- the frequency, volume and timing of sales of financial assets in prior periods, the reasons for such sales and expectations about future sales activity.

Solely Payments of Principal and Interest Assessment

Principal is defined as the fair value of the financial asset on initial recognition. 'Interest' is defined as consideration for the time value of money and for the credit risk associated with the principal amount outstanding during a particular period of time and for other basic lending risks and costs (e.g. liquidity risk and administrative costs), as well as a profit margin. In assessing whether the contractual cash flows are solely payments of principal and interest, the Company considers the contractual terms of the instrument. This includes assessing whether the financial asset contains a contractual term that could change the timing or amount of contractual cash flows such that it would not meet this condition. In making this assessment, the Company considers contingent events that would change the amount or timing of cash flows, terms that may adjust the contractual coupon rate, including variable-rate features, prepayment and extension features, and terms that limit the Company's claim to cash flows from specified assets (e.g. non-recourse features).

The Company has no financial assets classified as financial assets at FVTPL and FVOCI as at December 31, 2018.

Financial assets are not reclassified subsequent to their initial recognition unless the Company changes its business model for managing financial assets, in which case all affected financial assets are reclassified on the first day of the first reporting period following the change in the business model.

Financial Assets at Amortized Cost

A financial asset is measured at amortized cost if it is held within a business model whose objective is to hold assets to collect contractual cash flows, its contractual terms give rise on specified dates to cash flows that are solely payments of principal and interest on the principal amount outstanding, and it is not designated as at FVTPL.

Interest income, foreign exchange gains and losses and impairment are recognized in profit or loss. Any gain or loss on derecognition is recognized in profit or loss.

Included in this category are the Company's cash in banks, trade and other receivables and refundable deposits.

Financial Liabilities at Amortized Cost

This category pertains to financial liabilities that are not held for trading or designated as at FVTPL upon inception of the liability. These include liabilities arising from operations or borrowings. The financial liabilities are recognized initially at fair value and subsequently carried at amortized cost, taking into account the impact of applying the effective interest rate method of amortization for any related premium, discount and any directly attributable transaction costs. These financial liabilities are included in current liabilities if maturity is within twelve months from reporting date. Otherwise, these are classified as noncurrent liabilities.

This category includes the Company's trade and other payables [excluding statutory obligations and output Value-added Tax (VAT)], notes payable, advances from a stockholder, and dividends payable.

Classification and Measurement of Financial instruments - Policy Applicable before January 1, 2018

On initial recognition, the Company classifies its financial assets in the following categories: financial assets at FVTPL, loans and receivables, held-to-maturity investments and available-for-sale financial assets. The classification depends on the purpose for which the investments are acquired and whether they are quoted in an active market. Financial liabilities on the other hand, are classified into the following categories: financial liabilities at FVTPL and other financial liabilities. Management determines the classification of its financial assets and financial liabilities at initial recognition and, where allowed and appropriate, re-evaluates such designation at each reporting date.

Financial instruments are classified as liability or equity in accordance with the substance of the contractual arrangement. Interest, dividends, gains and losses relating to a financial instrument or a component that is a financial liability, are reported as expense or income. Distributions to holders of financial instruments classified as equity are charged directly to equity, net of any related income tax benefits.

As at December 31, 2017, the Company's financial assets and financial liabilities consist of loans and receivables and other financial liabilities.

Loans and receivables

Loans and receivables are non-derivative financial assets with fixed or determinable payments that are not quoted in an active market. They arise when the Company provides money, goods or services directly to a debtor with no intention of trading the receivables. After initial measurement, loans and receivables are subsequently carried at cost or amortized cost using the effective interest method less any allowance for impairment. Amortized cost is calculated taking into account any discount or premium on acquisition and includes transaction costs and fees that are an integral part of the effective interest rate and transaction costs. Gains and losses are recognized in profit or loss when the loans and receivables are derecognized or impaired, as well as through the amortization process. Loans and receivables are classified as current assets if maturity is within 12 months from the balance sheet date or the normal operating cycle, whichever is longer. Otherwise, these are classified as noncurrent assets.

As at December 31, 2017, the Company's loans and receivables include cash in banks, trade and other receivables, and refundable deposits.

Other financial liabilities

This category pertains to financial liabilities that are not held for trading or not designated as at FVPL upon the inception of the liability. These include liabilities arising from operations or borrowings (e.g., payables, accruals). Other financial liabilities are initially recognized at fair value, plus directly attributable transaction costs. After initial recognition, interest-bearing loans and borrowings are subsequently measured at amortized cost using the effective interest method. Gains and losses are recognized in profit or loss when the liabilities are derecognized as well as through the amortization process. Financial liabilities are classified as current, except for maturities greater than twelve months after the reporting date. These are classified as noncurrent liabilities.

As at December 31, 2017, the Company's other financial liabilities include trade and other payables (excluding statutory obligations and output VAT), notes payable, advances from Parent Company, and dividends payable.

Impairment of Financial Assets.

Policy Applicable from January 1, 2018

PFRS 9 replaces the "incurred loss" model in PAS 39 with an "expected credit loss" ECL model. The new impairment model applies to financial assets measured at amortized cost. Under PFRS 9, credit losses are recognized earlier than under PAS 39.

The Company measures loss allowances at an amount equal to lifetime ECLs, except for debt securities that are determined to have low credit risk at the reporting date and other debt securities and bank balances for which credit risk has not increased significantly since initial recognition, which are measured at 12-month ECLs.

Loss allowances for trade and other receivables is always measured at an amount equal to lifetime ECLs.

When determining whether the credit risk of a financial asset has increased significantly since initial recognition and when estimating ECLs, the Company considers reasonable and supportable information that is relevant and available without undue cost or effort. This includes both quantitative and qualitative information and analysis, based on the Company's historical experience and informed credit assessment and including forward-looking information.

The Company assumes that the credit risk on a financial asset has increased significantly if it is more than 90 days past due. The Company considers a financial asset to be in default when the customer is unlikely to pay its credit obligations to the Company in full, without recourse by the Company to actions such as realizing security (if any is held) or the financial asset is more than 90 days past due on any material credit obligation to the Company.

Lifetime ECLs are the ECLs that result from all possible default events over the expected life of a financial instrument. The 12-month ECLs are a portion of lifetime ECLs that represents the ECLs resulting from default events on the financial instrument that are possible within 12 months after the reporting date or a shorter period if the expected life of the instrument is less than 12 months.

The maximum period considered when estimating ECLs is the maximum contractual period over which the Company is exposed to credit risk.

ECLs are probability weighted-estimate of credit losses. Credit losses are measured as the present value of all cash shortfalls (i.e. the difference between the cash flows due to the entity in accordance with the contract and the cash flows that the Company expects to receive). ECLs are discounted at the effective interest rate of the financial asset.

At each reporting date, the Company assesses whether financial assets carried at amortized cost are credit-impaired. A financial asset is credit-impaired when one or more events that have a detrimental impact on the estimated future cash flows of the financial asset have occurred.

Evidence that a financial asset is credit-impaired includes significant financial difficulty of the borrower or issuer, a breach of contract such as default, the restructuring of a loan or advance by the Company on terms that the Company would not consider otherwise, when it is probable that the borrower will enter bankruptcy or other financial reorganization, or the disappearance of an active market for a security because of financial difficulties.

Loss allowances for financial assets measured at amortized cost are deducted from the gross carrying amount of the assets.

Financial assets are written off when there is no reasonable expectation of recovery. The Company categorizes financial assets recorded at amortized cost for write off when a debtor fails to make payments or when it is probable that the receivable will not be collected. Where amortized cost financial assets have been written off, the Company continues to engage in enforcement activity to attempt to recover the receivable due. Where recoveries are made, these are recognized in profit or loss.

Policy Applicable before January 1, 2018

The Company assesses at each reporting date whether a financial asset or group of financial assets is impaired. A financial asset or group of financial assets is deemed to be impaired if, and only if, there is objective evidence of impairment as a result of one or more events that have occurred after the initial recognition of the asset (an incurred "loss event") and that loss event (or events) has an impact on the estimated future cash flows of the financial asset or group of financial assets that can be reliably estimated. Evidence of impairment may include indications that the contracted parties or group of contracted parties is experiencing significant financial difficulty, default or delinquency in interest or principal payments, the probability that they will enter bankruptcy or other financial reorganization, and where observable data indicate that there is measurable decrease in the estimated future cash flows, such as changes in arrears or economic conditions that correlate with defaults.

Loans and Receivables

The Company first assesses whether objective evidence of impairment exists individually for financial assets that are individually significant or collectively for financial assets that are not individually significant. If there is objective evidence that an impairment loss on loans and receivables carried at amortized cost has been incurred, the amount of loss is measured as a difference between the asset's carrying amount and the present value of estimated future cash flows (excluding future credit losses that have not been incurred) discounted at the financial asset's original effective interest rate (i.e., the effective interest rate computed at initial recognition). The carrying amount of the asset shall be reduced through the use of an allowance account, and the amount of the loss shall be recognized in profit or loss.

If it is determined that no objective evidence of impairment exists for an individually assessed financial asset, whether significant or not, the asset is included in the group of financial assets with similar credit risk characteristics and that group of financial assets is collectively assessed for impairment. Assets that are individually assessed for impairment and for which an impairment loss is or continues to be recognized are not included in a collective assessment of impairment.

Loans and receivables, together with the related allowance, are written off when there is no realistic prospect of future recovery and all collateral has been realized. If, in subsequent period, the amount of the impairment loss decreases and the decrease can be related objectively to an event occurring after the impairment was recognized, the previously recognized impairment loss is reversed. Any subsequent reversal of an impairment loss is recognized in profit or loss, to the extent that the carrying amount of the asset does not exceed its amortized cost at the reversal date.

Derecognition of Financial Assets and Financial Liabilities

Financial Assets

A financial asset (or, where applicable, a part of a financial asset or part of a group of similar financial assets) is derecognized when:

- the rights to receive cash flows from the asset have expired;
- the Company retains the right to receive cash flows from the asset, but has assumed an obligation to pay them in full without material delay to a third party under a "pass-through" arrangement; or
- the Company has transferred its rights to receive cash flows from the asset and either: (a) has transferred substantially all the risks and rewards of the asset; or (b) has neither transferred nor retained substantially all the risks and rewards of the asset, but has transferred control of the asset.

When the Company has transferred its rights to receive cash flows from an asset and has neither transferred nor retained substantially all the risks and rewards of the asset nor transferred control of the asset, the asset is recognized to the extent of the Company's continuing involvement in the asset. Continuing involvement that takes the form of a guarantee over the transferred asset is measured at the lower of the original carrying amount of the asset and the maximum amount of consideration that the Company could be required to repay.

Financial Liabilities

A financial liability is derecognized when the obligation under the liability is discharged, cancelled or has expired.

When an existing financial liability is replaced by another from the same lender on substantially different terms, or the terms of an existing liability are substantially modified, such an exchange or modification is treated as a derecognition of the original liability and the recognition of a new liability. The difference in the respective carrying amounts is recognized in profit or loss.

Offsetting Financial Instruments

Financial assets and financial liabilities are offset and the net amount is reported in the statements of financial position if, and only if, there is a currently enforceable legal right to offset the recognized amounts and there is an intention to settle on a net basis, or to realize the asset and settle the liability simultaneously. This is not generally the case with master netting agreements, and the related assets and liabilities are presented gross in the statements of financial position.

Fair Value Measurement

Fair value is the price that would be received to sell an asset or paid to transfer a liability in an orderly transaction between market participants at the measurement date. The fair value measurement is based on the presumption that the transaction to sell the asset or transfer the liability takes place either in the principal market for the asset or liability, or in the absence of a principal market, in the most advantageous market for the asset or liability. The principal or the most advantageous market must be accessible to the Company.

The fair value of an asset or a liability is measured using the assumptions that the market participants would use when pricing the asset or liability, assuming that the market participants act in their economic best interest.

The Company uses valuation techniques that are appropriate in the circumstances and for which sufficient data are available to measure fair value, maximizing the use of relevant observable inputs and minimizing the use of unobservable inputs.

All assets and liabilities for which fair value is measured or disclosed in the financial statements are categorized within the fair value hierarchy, described as follows, based on the lowest level input that is significant to the fair value measurement as a whole:

- Level 1 Quoted (unadjusted) market prices in active markets for identical assets or liabilities
- Level 2 Valuation techniques for which the lowest level input that is significant to the fair value measurement is directly or indirectly observable
- Level 3 Valuation techniques for which the lowest level input that is significant to the fair value measurement is unobservable

For assets and liabilities that are recognized in the financial statements on a recurring basis, the Company determines whether transfers have occurred between Levels in the hierarchy by reassessing categorization (based on the lowest level input that is significant to the fair value measurement as a whole) at the end of each reporting period.

For the purpose of fair value disclosures, the Company has determined classes of assets and liabilities on the basis of the nature, characteristics and risks of the asset or liability and the level of the fair value hierarchy as explained above.

As at December 31, 2018 and 2017, no financial asset or financial liability was recognized at fair value. The Company has no other assets or liabilities with recurring and non-recurring fair value measurements.

Inventories

Inventories, which consist of spirits, wines and water, are valued at the lower of cost and net realizable value (NRV). Cost is comprised of purchase price, expenditure incurred in acquiring the inventories and other costs incurred in bringing them to their present location and condition. Cost is determined using the first-in, first-out method.

NRV represents the estimated selling price less costs to be incurred in marketing, selling and distribution. In determining the NRV, the Company considers any adjustment necessary to write-down inventories to NRV for slow-moving and near expiry products based on physical inspection and management evaluation.

Prepaid Expenses and Other Current Assets

Prepaid Expenses and Advances

Prepaid expenses and advances represent expenses not yet incurred but already paid in cash. Prepaid expenses and advances are initially recorded as assets and measured at the amount of cash paid. Subsequently, these are charged to profit or loss as these are consumed in operations or expire with the passage of time.

Prepaid expenses and advances are classified in the statements of financial position as current asset when the cost of goods or services related to the prepayment are expected to be incurred within one (1) year from the reporting date. Otherwise, prepayments are classified as noncurrent assets.

Value-added Tax

Revenues, expenses and assets are recognized net of the amount of VAT, except:

- where the tax incurred on a purchase of assets or services is not recoverable from the taxation authority, in which case the tax is recognized as part of the cost of acquisition of the asset or as part of the expense item as applicable; and
- receivables and payables that are stated with the amount of tax included.

The net amount of tax recoverable from, or payable to, the taxation authority is included as part of "Prepaid expenses and other current assets" account or "Trade and other payables" account in the statements of financial position.

Refundable Deposits

Refundable deposits are cash paid for the lease agreements covering the office spaces and warehouse which are expected to be refunded upon the termination of the lease. These are carried at net realizable value and classified as current for leases which will expire within 12 months from the reporting period otherwise, these will be classified as noncurrent.

Property and Equipment

Property and equipment are stated at cost less accumulated depreciation and amortization and any impairment in value. The initial cost of items of property and equipment consists of its purchase price, including import duties and any directly attributable costs of bringing the asset to its working condition and location for its intended use. Expenditures incurred after the property and equipment have been put into operation, such as repairs and maintenance and overhaul costs, are normally charged to profit or loss in the period the costs are incurred. In situations where it can be clearly demonstrated that the expenditures have resulted in an increase in the future economic benefits expected to be obtained from the use of an item of property and equipment beyond its originally assessed standard of performance, the expenditures are capitalized as an additional cost of the item of property and equipment.

Depreciation and amortization are computed on a straight-line basis over the estimated useful lives of the assets as follows:

	Number of Years
Transportation and delivery equipment	5
Leasehold improvements	3 or lease term, whichever is shorter
Furniture and fixtures	2
Office equipment	2

Depreciation and amortization of an item of property and equipment begins when it becomes available for use, i.e., when it is in the location and condition necessary for it to be capable of operating in the manner intended by management. Depreciation or amortization ceases at the earlier of the date that the item is classified as held for sale (or included in a disposal group that is classified as held for sale) in accordance with PFRS 5, *Noncurrent Assets Held for Sale and Discontinued Operations*, and the date the asset is derecognized.

The estimated useful lives and depreciation and amortization method are reviewed periodically to ensure that the periods and method of depreciation and amortization are consistent with the expected pattern of economic benefits from items of property and equipment.

Fully depreciated assets are retained in the accounts until they are no longer in use and no further depreciation is recognized in the profit or loss. When assets are retired or otherwise disposed of, the cost and the related accumulated depreciation and amortization and any impairment in value are removed from the accounts and any resulting gain or loss is recognized in profit or loss.

Borrowing Costs

Borrowing costs are capitalized if they are directly attributable to the acquisition, construction or production of a qualifying asset. The capitalization of borrowing costs: (i) commences when the activities to prepare the asset are in progress and expenditures and borrowing costs are being incurred; (ii) is suspended during the extended periods in which active development, improvement and construction of the assets are interrupted; and (iii) ceases when substantially all the activities necessary to prepare the assets are completed. If the resulting carrying amount of the asset exceeds its recoverable amount, an impairment loss is recorded. Borrowing costs include interest charges and other costs incurred in connection with the borrowing of funds.

Other borrowing costs are recognized as expense in the period in which they are incurred.

Impairment of Noncurrent Nonfinancial Assets

The Company assesses, at end of each reporting period, whether there is indication that its noncurrent nonfinancial assets which consist of property and equipment may be impaired. If any such indication exists and where the carrying amount exceeds the estimated recoverable amount, the assets or the cash generating unit (CGU) are written down to their recoverable amounts. The recoverable amount of the nonfinancial assets is the greater of fair value less cost to sell and value-in-use. The fair value less cost to sell is the amount obtainable from the sale of an asset in an arm's length transaction. In assessing value-in-use, the estimated future cash flows are discounted to their present value using a pre-tax discount rate that reflects current market assessments of the time value of money and the risks specific to the asset. For an asset that does not generate largely independent cash inflows, the recoverable amount is determined for the CGU to which the asset belongs. Impairment losses, if any, are recognized in profit or loss in those expense categories consistent with the function of the impaired asset.

A previously recognized impairment loss is reversed only if there has been a change in the estimates used to determine the asset's recoverable amount since the last impairment loss was recognized. If that is the case, the carrying amount of the asset is increased to its recoverable amount. The increased amount cannot exceed the carrying amount that would have been determined, net of depreciation and amortization, had no impairment loss been recognized for the asset in prior years. Such reversal is recognized unless the asset is carried at revalued amount, in which case the reversal is treated as a revaluation increase. After such a reversal, the depreciation and amortization charge are adjusted in future periods to allocate the asset's revised carrying amount on a systemic basis over its remaining useful life.

Capital Stock

Ordinary or Common shares are classified as equity. The proceeds from the issuance of ordinary or common shares are presented in equity as capital stock to the extent of the par value of the issued and outstanding shares and any excess of the proceeds over the par value of the shares issued, less any incremental costs directly attributable to the issuance, net of tax, is presented in equity as additional paid-in capital.

Retained Earnings

Retained earnings represent the cumulative balance of periodic net income or loss, dividend contributions, correction of prior year errors, effect of changes in accounting policy and other capital adjustments.

Unappropriated retained earnings represent that portion which is free and can be declared as dividends to stockholders. Appropriated retained earnings represent that portion which has been restricted and, therefore, not available for dividend declaration.

Dividends on Common Shares

Cash and property dividends on common shares are recognized as liability and deducted from equity when approved by the BOD of the Company. Stock dividend declared but not yet issued is presented as "Capital stock dividend distributable" in the statement of financial position. When the stock dividends are declared, the amount of stock dividends are treated as transfers from retained earnings to common shares.

Dividends for the year that are approved after the reporting date are dealt with as an event after the reporting date.

Revenue Recognition

Prior to January 1, 2018, under PAS 18, *Revenue*, revenue is recognized to the extent that it is probable that the economic benefits will flow to the Company and the amount of revenue can be reliably measured.

Upon adoption of PFRS 15 beginning January 1, 2018, revenue from contracts with customers is recognized upon transfer of goods to the customer at an amount that reflects the consideration to which the Company expects to be entitled in exchange for those goods.

The following specific recognition criteria must also be met before revenue is recognized:

Sale of Goods

Revenue is recognized at the point in time when control of the asset is transferred to the customer, generally upon delivery. If it is probable that discounts will be granted and the amount can be measured reliably, then the discount is recognized as a reduction of revenue as the sales are recognized. Revenue is recognized net of variable considerations, i.e. discounts, rebates, listing and slotting fees/display allowances and certain payments to customers after the initial sale of goods as reduction to revenue.

Commission Income

Commission is recognized at a point in time when the related indirect sale of goods have been received and accepted by the buyer at their premises.

Interest Income

Interest income is recognized in profit or loss as it accrues, taking into account the effective yield on the asset.

Cost and Expense Recognition

Cost of Goods Sold

Cost of goods sold is recognized when goods are shipped to the buyer. Expenses are recognized upon utilization of services or at the date they are incurred.

Operating Expenses

Operating expenses are costs incurred to sell or distribute the goods and administering the business. It includes documentation processing and delivery, among others. Operating expenses are expensed as incurred.

Other Comprehensive Income

Other comprehensive income comprises items of income and expense (including items previously presented under the statement of changes in equity) that are not recognized in profit or loss for the year in accordance with PFRS.

Employee Benefits

Short-term Employee Benefits

Short-term employee benefits are expensed as the related service is provided. A liability is recognized for the amount expected to be paid if the Company has a present legal or constructive obligation to pay this amount as a result of the past service provided by the employee and the obligation can be estimated reliably.

Retirement Benefits Liability and Costs

The Company has an unfunded, noncontributory defined benefits retirement plan covering substantially all permanent, regular and full-time employees. The Company's obligation in respect of the defined benefits is calculated by estimating the amount of the future benefits that employees have earned in the current and prior period and discounting that amount.

The calculation of defined benefits obligations is performed on a periodic basis by a qualified actuary using the projected unit credit method.

Remeasurements of the retirement benefits liability, which comprise of actuarial gains and losses, are recognized immediately in other comprehensive income. The Company determines the interest expense on the retirement benefits liability for the period by applying the discount rate used to measure the retirement benefits liability at the beginning of the annual period to the then retirement benefits liability, taking into account any changes in the retirement benefits liability during the period as a result of benefit payments, if any. Interest expense and other expenses related to defined benefits plans are recognized in profit or loss.

When the benefits of the plan are changed or when the plan is curtailed, the resulting change in benefit that relates to past service or gain or loss on curtailment is recognized immediately in profit or loss. The Company recognizes gains or losses on the settlement of defined benefits plans when the settlement occurs.

Leases

The determination of whether an arrangement is, or contains, a lease is based on the substance of the arrangement and requires an assessment of whether the fulfillment of the arrangement is dependent on the use of a specific asset or assets and the arrangement conveys a right to use the asset. A reassessment is made after the inception of the lease only if one of the following applies:

- (a) there is a change in contractual terms, other than a renewal or extension of the arrangement;
- (b) a renewal option is exercised or an extension is granted, unless the term of the renewal or extension was initially included in the lease term;

- (c) there is a change in the determination of whether fulfillment is dependent on a specific asset; or
- (d) there is a substantial change to the asset.

Where a reassessment is made, lease accounting shall commence or cease from the date when the change in circumstances gives rise to the reassessment for scenarios (a), (c) or (d) above, and at the date of renewal or extension period for scenario (b).

Company as Lessee

Leases where the lessors retain substantially all the risks and benefits of ownership of the asset are classified as operating leases. Operating lease payments are recognized as expense in profit or loss on a straight-line basis over the lease term. Associated costs such as maintenance and insurance are expensed as incurred.

Income Taxes

Provision for income tax is composed of current income tax and deferred income tax. Provision for income tax is recognized in profit or loss except to the extent that it relates to items recognized directly in equity or in other comprehensive income, in which case, it is recognized directly in equity or in other comprehensive income.

Current Income Tax

Current income tax assets and liabilities for the current and prior periods are measured at the amount expected to be recovered from or paid to the taxation authorities. The tax rates and tax laws used as basis to compute the amount are those that have been enacted or substantively enacted at the reporting date.

Deferred Income Tax

Deferred income tax is provided, using the balance sheet liability method, on all temporary differences at the reporting date between the tax bases of assets and liabilities and their carrying amounts for financial reporting purposes.

Deferred income tax liabilities are recognized for all taxable temporary differences. Deferred income tax assets are recognized for all deductible temporary differences, to the extent that it is probable that sufficient future taxable profits will be available against which the deductible temporary differences can be utilized.

The carrying amount of deferred income tax assets is reviewed at each reporting date and reduced to the extent that it is no longer probable that sufficient future taxable profits will be available to allow all or part of the deferred income tax assets to be utilized. Unrecognized deferred income tax assets are reassessed at each reporting date and are recognized to the extent that it has become probable that sufficient future taxable profits will allow the deferred income tax asset to be recovered.

Deferred income tax assets and deferred income tax liabilities are measured at the tax rates that are expected to apply to the year when the asset is realized or the liability is settled, based on tax rates and tax laws that have been enacted or substantively enacted at the reporting date.

Deferred income tax assets and deferred income tax liabilities are offset, if a legally enforceable right exists to offset current income tax assets against current income tax liabilities and the deferred income taxes relate to the same taxable entity and the same taxation authority.

Related Party Transactions and Relationships

Related party relationships exist when the party has the ability to control, directly or indirectly, through one or more intermediaries, or exercise significant influence over the other party in making financial and operating decisions. Such relationships also exist between and/or among entities which are under common control with the reporting entity and its key management personnel, directors or stockholders. In considering each possible related party relationship, attention is directed to the substance of the relationship, and not merely to the legal form. Related parties may be individual or corporate entities.

Foreign Currency Denominated Transactions and Translation

Transactions in foreign currencies are recorded using the functional currency exchange rate at the date of transaction. Outstanding monetary assets and monetary liabilities denominated in foreign currencies are translated using the closing exchange rate at the reporting date. All differences are taken to profit or loss. Non-monetary items that are measured in terms of historical cost in a foreign currency are translated using the exchange rates as at the dates of the initial transactions.

Provisions

Provisions are recognized when the Company has a present obligation (legal or constructive) as a result of a past event, it is probable (i.e., more likely than not) that an outflow of resources embodying economic benefits will be required to settle the obligation, and a reliable estimate can be made of the amount of the obligation. Where the Company expects some or all of the provision to be reimbursed, the reimbursement is recognized as a separate asset, but only when the reimbursement is virtually certain. The expense relating to any provision is presented in profit or loss, net of reimbursement. If the effect of the time value of money is material, provisions are discounted using the current pre-tax rate that reflects, where appropriate, the risks specific to the liability. Where discounting is used, the increase in the provision due to the passage of time is recognized as interest expense. Provisions are reviewed at each reporting date and adjusted to reflect the current best estimate.

Contingencies

Contingent liabilities are not recognized in the financial statements but are disclosed in the notes to financial statements unless the outflow of resources embodying economic benefits is remote. Contingent assets are not recognized in the financial statements but disclosed in the notes to financial statements when an inflow of economic benefits is probable.

Events After the Reporting Date

Events after the reporting date that provide additional information about the Company's position at the reporting date (adjusting events) are reflected in the financial statements. Events after the reporting date that are not adjusting events are disclosed in the notes to financial statements when material.

Standards Issued But Not Yet Adopted

A number of new standards, amendments to standards and interpretations are effective for annual periods beginning after January 1, 2018. However, the Company has not applied the following relevant and applicable new or amended standards and interpretations in preparing these financial statements. Unless otherwise stated, none of these are expected to have a significant effect on the Company's financial statements.

The Company plans to adopt the following new or amended standards and interpretations on the respective effective dates, as applicable.

Effective January 1, 2019

PFRS 16, Leases supersedes PAS 17, Leases and the related Philippine Interpretations. The new standard introduces a single lease accounting model for lessees under which all major leases are recognized on-balance sheet, removing the lease classification test. Lease accounting for lessors essentially remains unchanged except for a number of details including the application of the new lease definition, new sale-and-leaseback guidance, new sub-lease guidance and new disclosure requirements.

Practical expedients and targeted reliefs were introduced including an optional lessee exemption for short-term leases (leases with a term of 12 months or less) and low-value items, as well as the permission of portfolio-level accounting instead of applying the requirements to individual leases. New estimates and judgmental thresholds that affect the identification, classification and measurement of lease transactions, as well as requirements to reassess certain key estimates and judgments at each reporting date were also introduced.

Early adoption is permitted. The Company has completed an initial assessment of the potential impact on its financial statements. The actual impact of applying PFRS 16 on the financial statements in the period of initial application will depend on future economic conditions and the Company's latest assessment of whether it will exercise any lease renewal options.

So far, the most significant impact identified is that the Company will recognize new assets and liabilities for the operating lease of its office space and warehouse.

In addition, the nature of expenses related to this lease will now change as PFRS 16 replaces the straight-line operating lease expense with a depreciation charge for right-of-use of assets and interest expense on lease liabilities.

Philippine Interpretation IFRIC-23, Uncertainty over Income Tax Treatments clarifies how to apply the recognition and measurement requirements in PAS 12, Income Taxes when there is uncertainty over income tax treatments. Under the interpretation, whether the amounts recorded in the financial statements will differ to that in the tax return, and whether the uncertainty is disclosed or reflected in the measurement, depends on whether it is probable that the tax authority will accept the Company's chosen tax treatment. If it is not probable that the tax authority will accept the Company's chosen tax treatment, the uncertainty is reflected using the measure that provides the better prediction of the resolution of the uncertainty - either the most likely amount or the expected value.

The interpretation also requires the reassessment of judgments and estimates applied if facts and circumstances change - e.g. as a result of examination or action by tax authorities, following changes in tax rules or when a tax authority's right to challenge a treatment expires.

Early adoption is permitted. The interpretation can be initially applied retrospectively applying PAS 8, Accounting Policies, Changes in Accounting Estimates and Errors if possible without the use of hindsight, or retrospectively with the cumulative effect recognized at the date of initial application without restating comparative information.

The Company is currently assessing the potential impact of adopting this interpretation.

PAS 19, Employee Benefits - Plan Amendment, Curtailment or Settlement (Amendments) clarify that on amendment, curtailment or settlement of a defined benefit plan, an entity now uses updated actuarial assumptions to determine its current service cost and net interest for the period. The effect of the asset ceiling is disregarded when calculating the gain or loss on any settlement of the plan and is dealt with separately in other comprehensive income.

The amendments apply for plan amendments, curtailments or settlements that occur on or after the beginning of the first annual reporting period that begins on or after January 1, 2019. Earlier application is permitted.

Effective January 1, 2020

• Amendments to References to Conceptual Framework in PFRS Standards sets out amendments to PFRS Standards, their accompanying documents and PFRS practice statements to reflect the issuance of the revised Conceptual Framework for Financial Reporting in 2018 (2018 Conceptual Framework). The 2018 Conceptual Framework includes a new chapter on measurement, guidance on reporting financial performance, improved definitions of an asset and a liability, and guidance supporting these definitions, and clarifications in important areas, such as the roles of stewardships, prudence and measurement uncertainty in financial reporting.

Some Standards, their accompanying documents and PFRS practice statements contain references to, or quotations from, the International Accounting Standards Committee (IASC)'s Framework for the Preparation and Presentation of Financial Statements adopted by the International Accounting Standards Board (IASB) in 2001 or the Conceptual Framework for Financial Reporting issued in 2010. The amendments update some of those references and quotations so that they refer to the 2018 Conceptual Framework, and makes other amendments to clarify which version of the Conceptual Framework is referred to in particular documents.

- PAS 1, Presentation of Financial Statements and PAS 8, Accounting Policies, Changes in Accounting Estimates and Errors Definition of Material (Amendments) refine the definition of material. The amended definition of material states that information is material if omitting, misstating or obscuring it could reasonably be expected to influence the decisions that the primary users of general purpose financial statements make on the basis of those financial statements, which provide financial information about a specific reporting entity. The amendments clarify the definition of material and its application by:
 - (a) raising the threshold at which information becomes material by replacing the term "could influence" with "could reasonably be expected to influence";
 - (b) including the concept of "obscuring information" alongside the concept of "omitting" and "misstating" information in the definition;
 - (c) clarifying that the users to which the definition refers are the primary users of general purpose financial statements referred to in the Conceptual Framework;
 - (d) clarifying the explanatory paragraphs accompany the definition; and
 - (e) aligning the wording of the definition of material across PFRS Standards and other publications.

The amendments are expected to help entities make better materiality judgments without substantively changing existing requirements.

The amendments apply prospectively. Earlier application is permitted.

4. Management's Use of Judgments, Accounting Estimates and Assumptions

The preparation of the financial statements in accordance with PFRS requires management to exercise judgments, make accounting estimates and use assumptions that affect reported amounts of assets, liabilities, income and expenses and related disclosures. Future events may occur which will cause the assumptions used in arriving at the accounting estimates to change. The effects of any change in accounting estimates are reflected in the financial statements as they become reasonably determinable.

Accounting judgments, estimates and assumptions are continually evaluated and are based on historical experience and other factors including expectations of future events that are believed to be reasonable under the circumstances.

Judgments

In the process of applying the Company's accounting policies, management has made the following judgments, apart from those involving estimation, which has the most significant effect on the amounts recognized in the financial statements.

Determination of the Company's Functional Currency

The Company considers factors, including but not limited to, the currency that mainly influences sales prices of its goods and the currency in which receipts from operating activities are usually retained. Based on the economic substance of the underlying circumstances relevant to the Company, the functional currency has been determined to be the Philippine peso. It is the currency that mainly influences the Company's operations.

Determination on whether an Agreement Contains a Lease

The Company uses its judgment in determining whether an arrangement contains a lease, based on the substance of the arrangement at the inception date, and makes assessment on whether the arrangement is dependent on the use of the specific asset or assets, the arrangement conveys a right to use the asset and the arrangement transfers substantially all the risk and rewards incidental to ownership to the Company.

Recognition of Revenue

The Company uses its judgment in determining the timing of the transfer of control on the goods that it delivered and services that it rendered. The Company determined that the control is transferred for sale of goods when the Company has transferred physical possession of the goods and obtained the right to payment for the goods which is upon the customer's acceptance of the goods at the customer's warehouse. Further, for commission income, control over the goods for the indirect sale is transferred upon buyer's acceptance of the goods at their premises.

Accounting Estimates and Assumptions

The key estimates and assumptions concerning the future and other key sources of estimation uncertainty at the reporting date that have significant risk of causing a material adjustment to the carrying amounts of assets and liabilities within the next financial year are described below:

Allowance for Impairment Losses on Trade and Other Receivables and Refundable Deposits

The Company uses the expected credit loss model in estimating the level of allowance which includes forecasts of future events and conditions. A credit loss is measured as the present value of all cash shortfalls (the difference between the cash flows that the Company expects to receive). The model represents a probability-weighted estimate of the difference over the remaining life of the receivables. The maturity of the Company's receivables is less than one year so the lifetime expected credit loss and the 12-month expected credit losses are similar. In addition, management assessed that the credit risk for its trade and other receivables and refundable deposits as at the reporting date are low, therefore the Company did not have to assess whether a significant increase in credit risk has occurred. An increase in the allowance for impairment losses would increase the recorded operating expenses and decrease current assets.

No impairment losses were recognized in 2018 and 2017 in respect of the Company's financial assets because management assessed that these are fully recoverable.

The combined carrying amounts of the Company's trade and other receivables and refundable deposits are P850,860,290 and P1,055,389,164 as at December 31, 2018 and 2017, respectively (see Note 19).

Determination of NRV of Inventories

The Company's estimates of the NRV of inventories are based on the most reliable evidence available at the time the estimates are made, of the amount that the inventories are expected to be realized. These estimates consider the inventory obsolescence, physical deterioration, fluctuations of price or cost directly relating to events occurring after the end of the period to the extent that such events confirm conditions existing at the end of the period. A new assessment is made at NRV in each subsequent period. When the circumstances that previously caused inventories to be written down below cost no longer exist or when there is a clear evidence of an increase in NRV because of changes in economic circumstances, the amount of the write-down is reversed so that the new carrying amount is the lower of the cost and the revised NRV.

The carrying amounts of inventories as at December 31, 2018 and 2017 are P2,541,957,090 and P1,262,556,953, respectively (see Note 7). No allowance to reduce inventory to NRV was recognized in 2018 and 2017.

Estimation of Useful Lives of Property and Equipment

The Company estimates the useful lives of property and equipment based on the period over which these assets are expected to be available for use. The estimated useful lives of property and equipment are reviewed periodically and are updated if expectations differ from previous estimates due to asset utilization, internal technical evaluation, technological changes, environmental and anticipated use of the assets tempered by related industry benchmark information. It is possible that future financial performance could be materially affected by changes in these estimates brought about by changes in the factors mentioned. Any reduction in the estimated useful lives of the property and equipment would increase depreciation and amortization expense and decrease noncurrent assets.

The estimated useful lives of property and equipment are discussed in Note 3 to financial statements. There is no change in the estimated useful lives of property and equipment in 2018 and 2017.

The carrying amounts of property and equipment as at December 31, 2018 and 2017 are P9,170,411 and P5,096,872, respectively (see Note 9).

Estimation of Retirement Benefits Liability and Costs

The cost of defined benefits retirement plans, as well as the present value of the retirement benefits obligation, is determined using actuarial valuations. The actuarial valuations involves making various assumptions. These include the determination of the discount rates, and future salary increases, among others. Due to the complexity of the valuation, the underlying assumptions and its long-term nature, defined benefits obligations are highly sensitive to changes in these assumptions. All assumptions are reviewed at each reporting period.

The Company has retirement benefits liability amounting to P1,112,907 and P1,550,561 as at December 31, 2018 and 2017, respectively (see Note 17).

Recognition of Deferred Income Tax Assets

The Company reviews its deferred income tax assets at each reporting date and reduces the carrying amount to the extent that it is no longer probable that sufficient future taxable profits will be available to allow all or part of the deferred income tax assets to be utilized. The Company also reviews the expected timing and tax rates upon reversal of temporary differences and adjusts the impact on deferred income tax accordingly. The Company's assessment on the recognition of deferred income tax assets is based on the forecasted taxable income of the subsequent reporting periods. This forecast is based on the Company's past results and future expectations on revenues and expenses. While the Company believes that its assumptions are appropriate and reasonable, significant changes in these assumptions may materially affect the Company's assessment of the realizability of deferred income tax assets and may lead to future addition to the provision for deferred income tax.

As at December 31, 2018 and 2017, the Company has not recognized deferred income tax assets arising from temporary differences amounting to a total of P7,691,884 and P4,548,349, respectively (see Note 18).

5. Cash

This account consists of:

	Note	2018	2017
Cash on hand		P421,000	P416,000
Cash in banks	19	82,180,501	263,509,726
		P82,601,501	P263,925,726

Cash in banks earns interest at the respective bank deposit rates.

Interest income recognized in profit or loss amounted to P2,397,647 and P781,573 in 2018 and 2017, respectively.

6. Trade and Other Receivables

This account consists of:

	Note	2018	2017
Trade			
Third parties		P657,395,462	P765,425,643
Related parties	13	185,699,843	284,419,163
Nontrade		1,097,882	808,890
Others		4,521,220	2,698,015
	19	P848,714,407	P1,053,351,711

Trade receivables are non-interest-bearing and are generally on a 30 to 90-day credit term.

Non-trade receivables pertain to receivables from suppliers for the reimbursements of expenses incurred by the Company for brand promotions. These are non-interest-bearing and are generally on a 30-day credit term.

There was no allowance for impairment losses on receivables as at December 31, 2018 and 2017.

7. Inventories

This account consists of:

Note	2018	2017
	P2,521,243,647	P1,185,079,637
	20,713,443	76,443,123
		1,034,193
15	P2,541,957,090	P1,262,556,953
		P2,521,243,647 20,713,443

Cost of goods sold recognized in profit or loss amounted to P4,019,765,423 and P2,767,822,893 in 2018 and 2017, respectively (see Note 15).

8. Prepaid Expenses and Other Current Assets

This account consists of:

	2018	2017
Prepaid duties and taxes	P543,115,123	P188,806,480
Advances to suppliers	105,397,992	238,290,465
Input VAT	91,102,251	-
Prepaid import charges	369,522	137,703
Other prepaid expenses	313,719	68,300
	P740,298,607	P427,302,948

Prepaid duties and taxes include advance payment for excise taxes, custom's duties and seals for purchased goods not yet received.

Advances to suppliers pertain to partial downpayment made by the Company to suppliers which will be applied against future billings.

9. Property and Equipment

The movements and balances in this account are as follows:

	Transportation and Delivery Equipment	Leasehold Improvements	Office Equipment	Furniture and Fixtures	Total
Cost					
December 31, 2016	P5,187,557	P2,295,229	P1,323,314	P1,759,428	P10,565,528
Additions	2,201,786	4	200,482		2,402,268
December 31, 2017	7,389,343	2,295,229	1,523,796	1,759,428	12,967,796
Additions	6,635,464	•	152,898	16,000	6,804,362
December 31, 2018	14,024,807	2,295,229	1,676,694	1,775,428	19,772,158
Accumulated Depreciation and Amortization					
December 31, 2016	2,036,574	599,496	997,764	1,443,614	5,077,448
Depreciation and amortization	1,382,070	791,564	337,176	282,666	2,793,476
December 31, 2017	3,418,644	1,391,060	1,334,940	1,726,280	7,870,924
Depreciation and amortization	1,800,905	706,140	184,631	39,147	2,730,823
December 31, 2018	5,219,549	2,097,200	1,519,571	1,765,427	10,601,747
Net Book Value					
December 31, 2017	P3,970,699	P904,169	P188,856	P33,148	P5,096,872
December 31, 2018	P8,805,258	P198,029	P157,123	P10,001	P9,170,411

Depreciation and amortization expense for the years ended December 31, 2018 and 2017 were charged as part of "Operating Expenses" in profit or loss.

10. Refundable Deposits

This account consists of:

	Note	2018	2017
Security deposits	16	P2,007,564	P1,914,634
Others		138,319	122,819
	19	P2,145,883	P2,037,453

11. Trade and Other Payables

This account consists of:

	Note	2018	2017
Trade payables	19	P496,420,164	P106,781,808
Non-trade payables	. 19	75,505,513	24,167,746
Accrued expenses	19	6,495,002	29,663,434
Statutory obligations		3,900,026	2,102,453
Output VAT - net		-	20,741,783
Others	19		260,789
		P582,320,705	P183,718,013

Trade payables are non-interest-bearing and are generally on a 30 to 60-day payment term.

Non-trade payables are amounts owed to non-trade suppliers such as manpower agencies, freight companies and other non-trade payment transactions. These are non-interest bearing and are generally on a 30-day payment term.

Accrued expenses consist of accruals for interest, utilities, advertisement and other operating expenses.

12. Notes Payable

This account pertains to unsecured, peso-denominated short-term notes from various local banks with maturities of less than one (1) year and bear annual interests from 3.75% to 6.00% in 2018 and 2.13% in 2017. These loans were intended for the Company's working capital requirements to finance inventory purchases.

Interest expense recognized in profit or loss relating to notes payable amounted to P7,560,695 and P1,791,094 for the years ended December 31, 2018 and 2017, respectively.

13. Related Party Transactions

Transactions and account balances with related parties as at and for the years ended December 31 are as follows:

Category/			Transactions	Outstandi	ng Balance		
Transaction	Year	Ref	During the Year	Receivable	Payable	Terms	Conditions
Parent Company							
 Advances 	2018	13c	P -	р.	Ρ.	2 years; interest-bearing	Unsecured
	2017	13c	-		234,000,000		
 Interest expense 	2018	13c	1,750,100			Annual interest at 1.8%,	
	2017	13c	5,958,000			payable on a monthly basis	
 Dividends 	2018	14	100,000,000		200,000,000	Due and demandable	Unsecured
	2017	14	100,000,000	*	100,000,000		
Entities under							
Common Control							
 Sales of goods 	2018	6, 13a	1,313,414,818	185,699,843	-	30 days	Unsecured;
	2017	6, 13a	952,094,114	284,419,163		Credit term; non-interest bearing	no impairment
 Rent expense 	2018	135	11,690,079			•	
·	2017	13b	11,133,409		-		
Stockholder							
 Advances 	2018	13d	659,500,000		659,500,000	1 year; interest-bearing	Unsecured
	2017	13d					
 Interest expense 	2018	13d	4,134,722		4,134,722	Annual interest at 4.0%,	Unsecured
	2017	13d		-		payable on a monthly basis	
	2018			P185,699,843	P863,634,722		
	2017			P284,419,163	P334,000,000		

- a. In the normal course of business, the Company distributes wines, liquors and water to entities under common control.
- b. The Company entered into operating lease agreements with an entity under common control for its office space and warehouse (see Note 16).
- c. The Company received cash advances from its Parent Company in a form of promissory notes. These advances earn fixed annual interest rate of 1.8% with maturities of two (2) years. The principal, including interest, was paid by the Company in 2018.
- d. The Company received cash advances from a stockholder in a form of promissory notes. These advances earn fixed annual interest rate of 4.0% with maturities of one (1) year. The advances were intended for the Company's working capital requirements to finance inventory purchases.

There is no key management compensation since the key management roles are functionally domiciled under the Parent Company.

Amounts owed by and owed to related parties are to be settled in cash.

14. Equity

Capital Stock

The balances as at December 31, 2018 and 2017 are as follows:

		2018	2017	
	Number of Shares	Amount	Number of Shares	Amount
Authorized P100 par value	7,500,000	P750,000,000	7,500,000	P750,000,000
Issued and Outstanding Balance at beginning of year Stock issuances	7,500,000	P750,000,000	2,100,000 5,400,000	P210,000,000 540,000,000
Balance at end of year	7,500,000	P750,000,000	7,500,000	P750,000,000

Ordinary shares carry one vote per share and a right to dividends.

On December 8, 2016, the Company's BOD approved the increase in its authorized capital stock from P210,000,000 divided into 2,100,000 common shares to P750,000,000 divided into 7,500,000 shares of common stock, both at P100 par value to accommodate the stock dividends declared.

On July 5, 2017, the SEC approved the Company's increase in authorized capital stock. Upon approval of the increase in authorized capital stock, the stock dividends amounting to P540,000,000 were applied against the increase in authorized capital stock and the related shares were issued.

Declaration of Dividends

On November 28, 2017, the Company's BOD approved the declaration of cash dividends of P13.33 per share or an aggregate amount of P100,000,000, payable to stockholders of record as of the same date.

On December 18, 2018, the Company's BOD approved the declaration of cash dividends of P13.33 per share or an aggregate amount of P100,000,000, payable to stockholders of record as of the same date. Both dividends remain outstanding as at December 31, 2018.

Retained Earnings

Under the Philippine Corporation Code (the Code), stock corporations are prohibited from retaining surplus profits in excess of 100% of their paid-up capital stock except when justified by any of the reasons mentioned in the code.

As at December 31, 2017, the Company has retained earnings in excess of its paidup capital amounting to P234,279,425. These retained earnings will be subjected to yearly cycle of capital structure review wherein management will determine the amount of cash dividends to be declared, subject to statutory approvals and clearances. On December 13, 2018, the BOD approved the appropriation of P950,000,000 from the Company's unappropriated retained earnings to finance the acquisition of land, and construction and establishment of new warehouse and related facilities. The construction is expected to be completed in December 2020.

15. Cost of Goods Sold

This account consists of:

	Note	2018	2017
Inventory at beginning of year		P1,262,556,953	P1,475,118,002
Net purchases		5,299,165,560	2,555,261,844
Total goods available for sale		6,561,722,513	4,030,379,846
Inventory at end of year	7	2,541,957,090	1,262,556,953
		P4,019,765,423	P2,767,822,893

16. Lease Agreements

Company as Lessee

- a. The Company entered into a lease agreement with an entity under common control for its office space with an area of 150.84 square meters. The lease is for a period of two (2) years until June 30, 2016. The lease was renewed for another 3 years until June 30, 2019. The lease has an annual escalation rate of 5%. Rent expense amounted to P783,192 and P731,643 in 2018 and 2017, respectively.
- b. The Company entered into a lease agreement with a third party for a warehouse with an area of 3,869 square meters. The lease is for a period of three (3) years commencing on November 1, 2014 until October 31, 2017. The lease agreement was not renewed.
- c. The Company entered into a lease agreement with an entity under common control for a warehouse with an area of 5,770.84 square meters. The lease is for a period of two (2) years commencing on January 1, 2016 until December 31, 2017. The lease was renewed for another three (3) years until December 31, 2020. Rent expense amounted to P10,906,887 and P10,387,512 in 2018 and 2017, respectively.

The lease payments provides for, among others, security deposits amounting to P2,007,564 and P1,914,634 as at December 31, 2018 and 2017, respectively, which are shown under "Refundable Deposits" account in the statements of financial position (see Note 10).

Total rent expense on the above-mentioned lease agreements recognized in profit or loss amounted to P11,690,079 and P15,354,658 in 2018 and 2017, respectively.

Future minimum lease payments under noncancellable operating leases as at December 31 are as follows:

	2018	2017
Not later than one year	P11,871,480	P749,340
Later than one year but not later than five years	12,024,844	383,808
	P23,896,324	P1,133,148

17. Retirement Benefits Liability

The Company has an unfunded, noncontributory, defined benefits retirement plan covering all of its regular, full-time employees. Under the plan, the employees are entitled to retirement benefits equivalent to an amount computed based on Republic Act No. 7641, *Retirement Pay Law*, equivalent to one-half month's salary for every year of service, with six months or more of service considered as one year.

Costs are determined in accordance with the actuarial studies made for the plan. Annual cost is determined using the projected unit credit method. The Company's latest actuarial valuation date is December 31, 2018.

The following table shows the reconciliation from the opening balances to the closing balances for retirement benefits liability and its components:

P1,550,561	P1,204,996
83,420	64,829
199,914	280,736
283,334	345,565
666,330	-
(315,195)	-
(952,123)	-
(600,988)	
(120,000)	-
P1,112,907	P1,550,561
	283,334 666,330 (315,195) (952,123) (600,988) (120,000)

The retirement benefits costs is recognized as part of "Salaries and other employee benefits" account under operating expenses in the statements of comprehensive income.

The plan exposes the Company to actuarial risks such as interest rate risk, longevity risk and salary risk as follows:

Interest Risk

The present value of the defined benefits obligation is calculated using a discount rate determined by reference to market yields to government bonds. Generally, a decrease in the interest rate of a reference government bonds will increase the plan obligation.

Longevity and Salary Risks

The present value of the defined obligation is calculated by reference to the best estimate of the mortality of the plan participants both during and after their employment and to their future salaries. Consequently, increases in the life expectancy and salary of the plan participants will result in an increase in the plan obligation.

The principal actuarial assumptions (in percentages) used to determine retirement benefits are as follows:

	2018
Discount rate	7.52%
Future salary increases	3.00%

Assumptions for mortality and disability rates are based on published statistics and mortality and disability tables.

The weighted average duration of defined benefits obligation is 11.3 years as at December 31, 2018.

As at December 31, the reasonably possible changes to one of the relevant actuarial assumptions, while holding all other assumptions constant, would have affected the defined benefits liability by the amounts below:

	2018	3	2017		
	Defined Benefits Liability		Defined Benefits Liability		
	1 Percent	1 Percent	1 Percent	1 Percent	
	Increase	Decrease	Increase	Decrease	
Discount rate	(P94,820)	P72,562	(P98,926)	P67,915	
Salary increase rate	44,516	(22,258)	62,022	(31,011)	

Although the analysis does not take into account the full distribution of cash flows expected under the plan, it does provide an approximation of the sensitivity of the assumption shown.

Funding Arrangements

The plan is unfunded and noncontributory. Benefit claims under the retirement benefits plan obligation are paid directly by the Company when they become due.

Asset-Liability Matching (ALM)

The Company does not perform any ALM study. The Company has no plan assets to match against liabilities under the retirement plan.

Maturity analysis based on a ten (10) year projection of the expected future benefit payments is as follows:

	December 31, 2018					
			ntractual Within sh Flows 1 Year			
Retirement benefits liability	P1,112,907	P1,816,821	P -	P -	P1,816,821	

18. Income Taxes

The components of provision for income tax are shown below:

	2018	2017
Current	P245,685,899	P171,220,940
Deferred	4	(412,784)
	P245,685,899	P170,808,156

The current provision for income tax represents regular corporate income tax (RCIT) in both years.

The Company elected to avail of the optional standard deduction (OSD) which is equivalent to 40% of total gross income in 2018 and 2017.

The reconciliation of the provision for income tax computed at the statutory income tax rate and the provision for income tax shown in profit or loss for the years ended December 31 is as follows:

	2018	2017
Income before income tax	P954,936,467	P641,575,372
Provision for income tax at the statutory income tax rate of 30%	P286,480,940	P192,472,611
Additions to (reductions from) income taxes resulting to the tax effects of:		
Availment of optional standard deduction	(163,790,600)	(114,147,292)
Non-deductible expenses	121,692,160	92,368,150
Change in unrecognized deferred income tax		
asset	2,058,693	-
Interest income subjected to final tax	(719,294)	(234,472)
Derecognition of deferred income tax asset	-	349,159
Provision for income tax	P245,685,899	P170,808,156
		THE RESERVE AND ADDRESS OF THE PARTY OF THE

The following table shows the amounts of temporary differences for which no deferred income tax asset was recognized because management believes that it is not probable that the tax benefits of these temporary differences will be availed of as the Company intends to continue its availment of the optional standard deduction in the subsequent years:

2018	2017
P6,578,977	P3,047,788
1,112,907	1,500,561
P7,691,884	P4,548,349
	P6,578,977 1,112,907

19. Financial Risk and Capital Management Objectives and Policies

Objectives and Policies

The Company's BOD has overall responsibility for the establishment and oversight of the Company's risk management framework. The BOD has delegated to management the responsibility of developing and monitoring the Company's risk management policies.

The Company's risk management policies are established to identify and analyze the risks faced by the Company, to set appropriate risk limits and controls, and to monitor risks and adherence to limits. Risk management policies and systems are reviewed regularly to reflect changes in market conditions and the Company's activities. The Company, through its training and management standards and procedures, aims to develop a disciplined and constructive control environment, in which all employees understand their roles and obligations.

The BOD oversees how management monitors compliance with the Company's risk management policies and procedures and reviews the adequacy of the risk management framework in relation to the risks faced by the Company.

The Company has exposure to the following risks from its use of financial instruments:

- Credit Risk
- Liquidity Risk
- Market Risk

This note presents information about the Company's exposure to each of the above risks, the Company's objectives, policies and processes for measuring and managing risks, and the Company's management of capital.

The Company's overall risk management program seeks to minimize potential adverse effects on the financial performance of the Company. There were no changes in the exposures to each of the above risks and to the Company's objectives, policies and processes for measuring and managing the risk from the previous period. The policies for managing specific risks are summarized below:

Credit Risk

Credit risk represents the risk of loss the Company would incur if credit customers and counterparties fail to perform their contractual obligations. The Company's credit risk arises from the Company's use of its financial assets. Credit risk management involves entering into financial transactions only with counterparties with acceptable credit rating.

The carrying amount of financial assets represents the maximum credit exposure to credit risk as at December 31 as follows:

	Note	2018	2017
Cash in banks	5	P82,180,501	P263,509,726
Trade and other receivables	6	848,714,407	1,053,351,711
Refundable deposits	10	2,145,883	2,037,453
		P933,040,791	P1,318,898,890

As at December 31, 2018 and 2017, the aging per class of financial assets is as follows:

December 31, 2018					
Neither Past		Past Due			
Due nor Impaired		31 to 120 Days	More than 120 Days	Impaired	Total
P82,180,501	P -	P -	Р -	P -	P82,180,501
					0.10 = 1.1 .0=
743,270,666	104,759,320	614,636	69,785		848,714,407
2,145,883	•				2,145,883
P827,597,050	P104,759,320	P614,636	P69,785	P -	P933,040,791
	Due nor Impaired P82,180,501 743,270,666 2,145,883	Due nor 1 to 30 Days	Neither Past Due	Neither Past Past Due	Neither Past

		December 31, 2017					
	Neither Past		Past Due				
	Due nor Impaired	1 to 30 Days	31 to 120 Days	More than 120 Days	Impaired	Total	
Cash in banks Trade and other	P263,509,726	Р.	Р.	P -	Р.	P263,509,726	
receivables	833,065,992	184,336,352	35,949,367	-		1,053,351,711	
Refundable deposits	2,037,453					2,037,453	
	P1,098,613,171	P184,336,352	P35,949,367	Р -	ρ.	P1,318,898,890	

As at December 31, 2018 and 2017, no allowance for impairment losses on trade and other receivables was recognized.

Based on the historical default rates, the Company believes that no impairment allowance is necessary in respect of trade and other receivables that are past due but not impaired because such accounts relate to customers that have good payment records with the Company. On the other hand, the Company believes that no impairment loss is necessary in respect of other financial assets since they are neither past due nor impaired.

The Company's policy is to enter into transactions with a diversity of credit worthy parties to mitigate any significant concentration of credit risk. There is no significant concentration of credit risk within the Company.

As at December 31, 2018 and 2017, the Company does not expect any counterparty, other than trade customers, to fail in meeting its obligations, thus, related risk is deemed to be insignificant.

Credit Quality

In monitoring and controlling credit extended to counterparty, the Company adopts a comprehensive credit rating system based on financial and non-financial assessments of its customers. Financial factors being considered comprised of the financial standing of the customer while the non-financial aspects include but are not limited to the assessment of the customer's nature of business, management profile, industry background, payment habit and both present and potential business dealings with the Company.

The credit quality of the Company's financial assets that are neither past due nor impaired as at December 31, 2018 and 2017 are as follows:

	December 31, 2018			
	High Grade	Standard Grade	Substandard Grade	Total
Cash in banks	P82,180,501	P -	P -	P82,180,501
Trade and other receivables	743,270,666	-		743,270,666
Refundable deposits	2,145,883	-	-	2,145,883
Total	P827,597,050	Р.	Р.	P827,597,050

	December 31, 2017			
	High Grade	Standard Grade	Substandard Grade	Total
Cash in banks	P263,509,726	P -	P -	P263,509,726
Trade and other receivables	833,065,992	-	-	833,065,992
Refundable deposits	2,037,453			2,037,453
Total	P1,098,613,171	Ρ-	Р -	P1,098,613,171

The Company assessed the credit quality of the following financial assets that are neither past due nor impaired as follows:

- a. Cash in banks were assessed as high grade since these are deposited in reputable banks with a good credit standing, which have a low profitability of insolvency and can be withdrawn anytime. The credit quality of these financial assets is considered to be high grade.
- b. Trade and other receivables and refundable deposits were assessed as high grade since these have a high probability of collection and there is no history of default.

Expected Credit Loss Assessment as at December 31, 2018

The Company allocates each exposure to a credit risk on data that are determined to be predictive of the risk of loss (including but not limited to external ratings, audited financial assets, management accounts and cash flow projections and available press information about customers) and applying expected credit judgment. Credit risk grades are defined using qualitative and quantitative factors that are indicative of the risk of default.

Exposures within each credit risk grade are assessed based on delinquency and actual credit loss experience. The Company considered both historical loss rate and forward-looking assumptions. The Company assessed that the impact of forward-looking assumption is immaterial.

Liquidity Risk

Liquidity risk is the risk that the Company will not be able to meet its financial obligations as they fall due. The Company manages liquidity risk by maintaining a balance between continuity of funding and flexibility in operations. Treasury controls and procedures are in place to ensure that sufficient cash is maintained to cover daily operational and working capital requirements, as well as capital expenditures and loan payments. Management closely monitors the Company's future and contingent obligations and sets up required cash reserves as necessary in accordance with internal requirements.

The following are contractual maturities of financial liabilities as at December 31:

	December 31, 2018				
	Carrying	Contractual	1 Year	More than	
	Amount	Cash Flows	or Less	1 Year	
Financial Liabilities					
Trade and other payables*	P578,420,679	P578,420,679	P578,420,679	Р-	
Notes payable	353,000,000	355,958,250	355,958,250		
Advances from a Stockholder	659,500,000	685,880,000	685,880,000	-	
Dividends payable	200,000,000	200,000,000	200,000,000	-	
Total	P1,790,920,679	P1,820,258,929	P1,820,258,929	P -	

^{*}Excluding statutory obligations amounting to P3,900,026.

Carrying	Contractual	4 3 4	
Amount	Contractual Cash Flows	1 Year or Less	More than 1 Year
	2.44		
P160,873,777	P160,873,777	P160,873,777	P -
700,000,000	706,412,847	706,412,847	-
234,000,000	238,212,000	238,212,000	-
100,000.000	100,000,000	100,000,000	-
P1,194,873,777	P1,205,498,624	P1,205,498,624	Р-
	P160,873,777 700,000,000 234,000,000 100,000,000	Amount Cash Flows P160,873,777 P160,873,777 700,000,000 706,412,847 234,000,000 238,212,000 100,000,000 100,000,000	Amount Cash Flows or Less P160,873,777 P160,873,777 P160,873,777 700,000,000 706,412,847 706,412,847 234,000,000 238,212,000 238,212,000 100,000,000 100,000,000 100,000,000

^{*}Excluding statutory obligations and Output VAT amounting to P22,844,236.

It is not expected that the cash flows included in the maturity analysis could occur significantly earlier, or at significantly different amounts.

Market Risk

Market risk is the risk that changes in market prices, such as foreign exchange rates, interest rates and other market prices will affect the Company's income or the value of its holdings of financial instruments. The objective of market risk management is to manage and control market risk exposures within acceptable parameters, while optimizing the return. The Company is subject to various risks, including foreign currency risk and interest rate risk.

Interest Rate Risk

Interest rate risks is the risk that future cash flows from a financial instrument (cash flow interest rate risk) or its fair value (fair value interest rate risk) will fluctuate because of changes in market interest rates.

The Company's exposure to the risk for changes in market interest rates relates mainly to the Company's notes payable, advances from a stockholder and advances from Parent Company. The Company manages this risk by transacting its loans either with short-term maturities or with fixed interest rates. Accordingly, management believes that the Company does not have significant interest rate risk.

Foreign Currency Risk

Foreign currency risk is the risk that the fair value or future cash flows of a financial instrument will fluctuate because of changes in foreign exchange rates. The Company's exposure to foreign currency risk relates primarily to the Company's foreign currency-denominated monetary assets and monetary liabilities. The currencies in which these transactions are primarily denominated are in United States dollar (USD), Singaporean dollar (SGD) and Euro (EUR).

The following table shows the Company's foreign currency-denominated monetary assets and monetary liabilities and their Philippine peso (PHP) equivalents as at December 31:

	December 31, 2018			
	USD	SGD	EUR	PHP Equivalent
Foreign currency - denominated monetary assets				
Cash	41,406		-	2,183,099
Trade receivables	1,658,325			87,433,551
	1,699,731		4	89,616,650
Foreign currency - denominated monetary liabilities	3		52	
Trade payable	(165,970)	(21,100)	(7,868,164)	(484,099,184)
Net foreign currency - denominated monetary assets (liabilities)	1,533,761	(21,100)	(7,868,164)	(394,482,534)

	December 31, 2017			
				PHP
	USD	SGD	EUR	Equivalent
Foreign currency - denominated monetary assets				
Cash	206,431	1.*	-	10,307,120
Trade receivables	3,289,798			164,259,589
	3,496,229			174,566,709
Foreign currency - denominated monetary fiabilities				
Trade payable		(35,406)	(466,798)	(29,148,710)
Net foreign currency - denominated monetary assets (liabilities)	3.496.229	(35,406)	(466,798)	145,417,999

In translating the foreign currency-denominated monetary assets and monetary liabilities into Philippine peso amounts, the significant exchange rates applied are as follows:

	2018	2017
USD	52.72	49.93
SGD	38.47	37.32
EUR	60.31	59.61

The following table demonstrates sensitivity of cash flows due to changes in foreign exchange rates with all variables held constant.

	D	December 31, 2018	
	Percentage Increase in Foreign Exchange Rates	Effect in Income before Income Tax	
USD	6%	P4,851,593 increase	
SGD	3%	24,352 decrease	
EUR	2%	9,490,579 decrease	

	D	December 31, 2017		
	Percentage Increase in Foreign Exchange Rates	Effect in Income before Income Tax		
USD	5%	P8,728,336 increase		
SGD	7%	92,495 decrease		
EUR	9%	2,504,325 decrease		

Changes in foreign exchange rates are based on the average of the banks' forecasted closing exchange rates during the first quarter of the following calendar year. A movement in the opposite direction would increase/decrease income before income tax by the same amount, on the basis that all other variables remains constant.

Capital Risk Management

The primary objective of the Company's capital management is to ensure that it maintains a strong credit rating and healthy capital ratios in order to support its businesses and maximize shareholder value.

The Company manages its capital structure and makes adjustments, in the light of changes in economic conditions. To maintain or adjust the capital structure, the Company may pay-off existing debts, return capital to stockholders or issue new shares.

The Company defines capital as paid-in capital stock and retained earnings.

There were no changes in the Company's approach to capital management during the year.

The Chief Financial Officer has the overall responsibility for monitoring of capital in proportion to risk. Profiles for capital ratios are set in the light of changes in the Company's external environment and the risks underlying the Company's business operations and industry.

The Company is not subject to externally-imposed capital requirements.

20. Fair Values of Financial Instruments

Cash, Trade and Other Receivables, Trade and Other Payables, Advances from a Stockholder, Advances from Parent Company, Notes Payable and Dividends Payable

The carrying amounts approximate fair values primarily due to the relatively short-term maturities of these financial instruments.

Refundable Deposits

The carrying amount of refundable deposit approximates its fair values as the impact of discounting is not significant.

21. Note to Statements of Cash Flows

Reconciliation of movements of liabilities to cash flows arising from financing activities are as follows:

	December 31, 2018				
	Notes Payable	Accrued Interests	Advances from a Stockholder and Parent Company	Dividends Payable	Total
Balances at beginning of year	P700,000,000	P940,732	P234,000,000	P100,000,000	P1,034,940,732
Payments of:					
Advances from Parent					
Company			(234,000,000)		(234,000,000)
Notes payable	(700,000,000)				(700,000,000)
Interest		(10,251,527)			(10,251,527)
Proceeds from availment of:					
Notes payable	353,000,000				353,000,000
Advances from a					
stockholder		•	659,500,000	1.5	659,500,000
Interest expense		13,445,517			13,445,517
Dividends declared				100,000,000	100,000,000
	(347,000,000)	3,193,990	425,500,000	100,000,000	181,693,990
Balances at end of year	P353,000,000	P4,134,722	P659,500,000	P200,000,000	P1,216,634,722

	December 31, 2017					
	Notes Payable	Accrued Interests	Advances from a Stockholder and Parent Company	Dividends Payable	Total	
Balances at beginning of year	P175,000,000	р.	P524,000,000	р.	P699,000,000	
Payments to: Advances from Parent						
Company			(290,000,000)		(290,000,000	
Notes payable	(175,000,000)				(175,000,000	
Interest		(6,808,362)			(6,808,362	
Proceeds from availment of:						
Notes payable	700,000,000				700,000,000	
Interest expense		7,749,094	4		7,749,094	
Dividends declared				100,000,000	100,000,000	
	525,000,000	940,732	(290,000,000)	100,000,000	335,940,732	
Balances at end of year	P700,000,000	P940,732	P234,000,000	P100,000,000	P1,034,940,732	

22. Supplementary Information Required by the Bureau of Internal Revenue (BIR) Based on Revenue Regulations No.15-2010

In addition to the disclosures mandated under PFRS, and such other standards and/or conventions as may be adopted, companies are required by the BIR to provide in the notes to financial statements, certain supplementary information for the taxable year. The amounts relating to such supplementary information may not necessarily be the same with those amounts disclosed in the financial statements which were prepared in accordance with PFRS. The following is the supplementary information required for the taxable year ended December 31, 2018:

a. VAT

Output VAT	P624,540,780
Account title used:	
Basis of the Output VAT:	
Vatable sales	P5,180,043,232
Sale to government	24,463,267
Zero-rated sales	85,922,459
Exempt sales	1,418,656
	P5,291,847,614
Input VAT	
Beginning of the year	Р -
Current year's domestic purchases:	
 a. Goods other than capital goods 	91,797,291
 b. Services lodged under other accounts 	27,449,324
VAT on importations	569,073,553
VAT payments and other adjustments	27,322,863
VAT credits used	(624,540,780
Balance at the end of the year	P91,102,251
Customs Duties and Tariff Fees:	
Landed cost of imports	P4,742,279,612
Customs duties paid or accrued	334,098,708
	P5,076,378,320
Excise Taxes	
Imported excisable items:	
a. Spirits	P1,272,816,415
a. Opinio	40 000 000
b. Wines	12,908,666

d. Documentary Stamp Tax

e.

f.

Documentary stamp tax paid during the year recognized under "Taxes and licenses" account under Operating Expenses	
On loan instruments	P5,921,455
On others	789,571
	P6,711,026
Withholding Taxes	
Expanded withholding taxes	P14,152,256
Tax on compensation and benefits	1,246,354
	P15,398,610
All Other Taxes (Local and National)	

g. Tax Cases and Assessment

License and permit fees

Expenses

Others

As at December 31, 2018, the Company has no pending tax cases nor has received tax assessments notices from the BIR.

P3,810,755

177,621 P3,988,376

Information on tariff fees, paid or accrued, are not applicable since the Company did not enter into transaction which will result to payment or accrual of such taxes.

"ANNEX B-5"



R.G. Manabat & Co. The KPMG Center, 9/F 6787 Ayala Avenue, Makati City Philippines 1226

Telephone

+63 (2) 885 7000

Fax

+63 (2) 894 1985

Internet


www.kpmg.com.ph

Email

ph-inquiry@kpmg.com.ph

REPORT OF INDEPENDENT AUDITORS

The Board of Directors and Stockholders Montosco, Inc.
1501 Federal Tower, Dasmariñas Street Binondo, Manila



Report on the Audit of the Financial Statements

Opinion

We have audited the financial statements of Montosco, Inc. (the "Company"), a wholly-owned subsidiary of Cosco Capital, Inc., which comprise the statements of financial position as at December 31, 2017 and 2016, and the statements of comprehensive income, statements of changes in equity and statements of cash flows for the years then ended, and notes, comprising significant accounting policies and other explanatory information.

In our opinion, the accompanying financial statements present fairly, in all material respects, the financial position of the Company as at December 31, 2017 and 2016, and its financial performance and its cash flows for the years then ended in accordance with Philippine Financial Reporting Standards (PFRS).

Basis for Opinion

We conducted our audits in accordance with Philippine Standards on Auditing (PSA). Our responsibilities under those standards are further described in the Auditors' Responsibilities for the Audit of the Financial Statements section of our report. We are independent of the Company in accordance with the Code of Ethics for Professional Accountants in the Philippines (Code of Ethics) together with the ethical requirements that are relevant to our audit of the financial statements in the Philippines, and we have fulfilled our other ethical responsibilities in accordance with these requirements and the Code of Ethics. We believe that the audit evidence we have obtained is sufficient and appropriate to provide a basis for our opinion.



Responsibilities of Management and Those Charged With Governance for the Financial Statements

Management is responsible for the preparation and fair presentation of the financial statements in accordance with PFRS, and for such internal control as management determines is necessary to enable the preparation of financial statements that are free from material misstatement, whether due to fraud or error.

In preparing the financial statements, management is responsible for assessing the Company's ability to continue as a going concern, disclosing, as applicable, matters related to going concern and using the going concern basis of accounting unless management either intends to liquidate the Company or to cease its operations, or has no realistic alternative but to do so.

Those charged with governance are responsible for overseeing the Company's financial reporting process.

Auditors' Responsibilities for the Audit of the Financial Statements

Our objectives are to obtain reasonable assurance about whether the financial statements as a whole are free from material misstatement, whether due to fraud or error, and to issue an auditors' report that includes our opinion. Reasonable assurance is a high level of assurance, but is not a guarantee that an audit conducted in accordance with PSA will always detect a material misstatement when it exists. Misstatements can arise from fraud or error and are considered material if, individually or in the aggregate, they could reasonably be expected to influence the economic decisions of users taken on the basis of these financial statements.

As part of an audit in accordance with PSA, we exercise professional judgment and maintain professional skepticism throughout the audit. We also:

- Identify and assess the risks of material misstatement of the financial statements, whether due to fraud or error, design and perform audit procedures responsive to those risks, and obtain audit evidence that is sufficient and appropriate to provide a basis for our opinion. The risk of not detecting a material misstatement resulting from fraud is higher than for one resulting from error, as fraud may involve collusion, forgery, intentional omissions, misrepresentations, or the override of internal control.
- Obtain an understanding of internal control relevant to the audit in order to design audit procedures that are appropriate in the circumstances, but not for the purpose of expressing an opinion on the effectiveness of the Company's internal control.
- Evaluate the appropriateness of accounting policies used and the reasonableness of accounting estimates and related disclosures made by management.
- Conclude on the appropriateness of management's use of the going concern basis of accounting and, based on the audit evidence obtained, whether a material uncertainty exists related to events or conditions that may cast significant doubt on the Company's ability to continue as a going concern. If we conclude that a material uncertainty exists, we are required to draw attention in our auditors' report to the related disclosures in the financial statements or, it is a disclosures are inadequate, to modify our opinion. Our conclusions are based to the date of our auditors' report. However, future event in the company to cease to continue as a going conset.



Evaluate the overall presentation, structure and content of the financial statements. including the disclosures, and whether the financial statements represent the underlying transactions and events in a manner that achieves fair presentation.

We communicate with those charged with governance regarding, among other matters, the planned scope and timing of the audit and significant audit findings, including any significant deficiencies in internal control that we identify during our audit.

Report on the Supplementary Information Required Under Revenue Regulations No. 15-2010 of the Bureau of Internal Revenue

Our audit was conducted for the purpose of forming an opinion on the basic financial statements taken as a whole. The supplementary information in Note 21 to the financial statements is presented for purposes of filing with the Bureau of Internal Revenue and is not a required part of the basic financial statements. Such supplementary information is the responsibility of management. The supplementary information has been subjected to the auditing procedures applied in our audit of the basic financial statements. In our opinion, the supplementary information is fairly stated, in all material respects, in relation to the basic financial statements taken as a whole.

R.G. MANABAT & CO.

MARIA ARLEENE C. Y

Partner

CPA License No. 0108855

Tax Identification No. 225-068-761


BIR Accreditation No. 08-002511-041-2018

Issued February 6, 2018, valid until February 5, 2021

PTR No. 6615158MD

Issued January 3, 2018 at Makati City

April 26, 2018 Makati City, Metro Manila



MONTOSCO, INC. (A Wholly-owned Subsidiary of Cosco Capital, linc. STATEMENTS OF FINANCIAL POSITION



2017	2016
P263,925,726	P341,419,540
1,053,351,711	853,925,392
1,262,556,953	1,475,118,002
427,302,948	89,375,851

December 31

Total Current Assets		3,007,137,338	2,759,838,785	
Noncurrent Assets				
Property and equipment - net	8	5,096,872	5,488,080	
Refundable deposits	9	2,037,453	3,234,729	
Total Noncurrent Assets		7,134,325	8,722,809	

Note

4

5

6

P3,014,271,663 P2,768,561,594

LIABILITIES AND EQUITY

ASSETS

Inventories

Current Assets


Cash and cash equivalents

Trade and other receivables

Prepaid expenses and other current assets

		P3.014.271.663	P2.768.561.594
Total Equity		1,734,238,292	1,363,483,416
benefits		(41,133)	(28,793)
Retained earnings Accumulated remeasurements on retirement	13	984,279,425	613,512,209
Stock dividends distributable	13	004 270 425	540,000,000
Capital stock	13	750,000,000	210,000,000
Equity	40	750 000 000	240 000 000
Total Liabilities		1,280,033,371	1,405,078,178
Total Noncurrent Liabilities		1,550,561	235,605,440
Deferred income tax liability - net	17	· ·	400,444
Advances from Parent Company - noncurrent	12	-	234,000,000
Retirement benefits liability	16	1,550,561	1,204,996
Noncurrent Liabilities			
Total Current Liabilities		1,278,482,810	1,169,472,738
Dividends payable	13	100,000,000	-
Income tax payable		60,764,797	96,118,807
Notes payable	11	700,000,000	175,000,000
Trade and other payables Advances from Parent Company - current	10 12	P183,718,013 234,000,000	P608,353,931 290,000,000
Current Liabilities			5000 000 004
LIABILITIES AND EQUITY			


See Notes to the Financial Statements.




MONTOSCO, INC. (A Wholly-owned Subsidiary of Cosco Capital, Inc.) STATEMENTS OF COMPREHENSIVE INCOME

		Years Ende	ed December 31
	Note	2017	2016
NET SALES	12a	P3,647,917,229	P3,113,653,128
COST OF GOODS SOLD	14	2,767,822,893	2,373,019,245
GROSS PROFIT		880,094,336	740,633,883
OPERATING EXPENSES			
Advertisement		111,354,403	100,944,144
Distribution costs		62,499,779	24,448,651
Outside services		28,179,248	43,300,317
Salaries and other employee benefits		18,213,055	15,913,616
Taxes and licenses		17,140,918	5,611,970
Rent	15	15,354,658	16,484,343
Insurance		7,034,651	7,274,001
Transportation and travel		5,213,951	2,823,243
Depreciation and amortization	8	2,793,476	1,850,926
Representation and entertainment		1,397,385	1,366,388
Management fee	12d	-	70,000,000
Miscellaneous		11,931,531	9,682,268
		281,113,055	299,700,867
INCOME FROM OPERATIONS		598,981,281	440,933,016
OTHER INCOME (CHARGES) - Net			
Commission income		68,593,291	72,188,191
Interest expense	11, 12c		
Foreign exchange gain (loss) - net	18		
Interest income	4		
		42,594,091	60,992,910
INCOME BEFORE INCOME TAX		641,575,372	501,925,926
PROVISION FOR INCOME TAX	17	170,808,156	150,516,098
NET INCOME		470,767,216	351,409,828
OTHER COMPREHENSIVE LOSS			
Item that will never be reclassified to profit or loss			
Remeasurement loss on retirement benefits	16		(41,133
Income tax effect	. •	(12,340	
michigan direct		(12,340	
TOTAL COMPREHENSIVE INCOME		P470,754,876	P351,381,035

See Notes to the Financial Statements.





MONTOSCO, INC. (A Wholly-owned Subsidiary of Cosco Capital, Inc.) STATEMENTS OF CHANGES IN EQUITY

	Capital Stock (Note 13)	Stock Dividends Distributable (Note 13)	Retained Earnings (Note 13)	Accumulated Remeasurements on Retirement Benefits	Total
As at December 31, 2015	P210,000,000	Р-	P802,102,381	P -	P1,012,102,381
Net income for the year Other comprehensive loss for the year	:		351,409,828	(28,793)	351,409,828 (28,793)
Total comprehensive income (loss) Stock dividends declared	•	540,000,000	351,409,828 (540,000,000)	(28,793)	351,381,035
As at December 31, 2016	210,000,000	540,000,000	613,512,209	(28,793)	1,363,483,416
Net income for the year Other comprehensive loss for the year		7	470,767,216 -	- (12,340)	470,767,216 (12,340)
Total comprehensive income (loss)	110	•	470,767,216	(12,340)	470,754,876
Stock issuance Cash dividends declared during the year	540,000,000	(540,000,000)	- (100,000,000)		- (100,000,000)
Transactions with owners	540,000,00 0	(540,000,000)	(100,000,000)		(100,000,000)
As at December 31, 2017	P750,000,000	Р.	P984,279,425	(P41,133)	P1,734,238,292

See Notes to the Financial Statements.

MONTOSCO, INC. (A Wholly-owned Subsidiary of Cosco Capital, Inc.) STATEMENTS OF CASH FLOWS

	Note	2017	2016
CASH FLOWS FROM OPERATING			
ACTIVITIES			
Income before income tax		P641,575,372	P501,925,926
Adjustments for:		1-041,010,012	F301,923,920
Interest expense	11, 12	7,749,094	12,335,226
Unrealized foreign exchange loss (gain) - net	11, 12	3,047,788	(2,539,807)
Depreciation and amortization	8	2,793,476	1,850,926
Retirement benefits costs	16	345,565	1,163,863
Interest income	4	(781,573)	(349,956)
Operating income before working capital		(101,010)	(010,000)
changes		654,729,722	514,386,178
Decrease (increase) in:		00-1,1 20,1 22	011,000,110
Trade and other receivables		(202,602,216)	(135,961,135)
Inventories		212,561,049	137,540,203
Prepaid expenses and other current assets		(337,927,097)	(71,258,225)
Refundable deposits		1,197,276	(1,516,990)
Increase (decrease) in trade and other		.,,	(1,010,000)
payables		(425,456,548)	470,935,642
Cash generated from (absorbed by) operations		(97,497,814)	914,125,673
Income taxes paid		(206,574,950)	(104,720,277)
Interest paid		(6,808,362)	(10,978,466)
Interest received		781,573	349,956
Net cash provided by (used in) operating			
activities		(310,099,553)	798,776,886
CARLIEL OVICE FROM AN INVESTING			
CASH FLOWS FROM AN INVESTING ACTIVITY			
Additions to property and equipment	8	(2,402,268)	(5,367,691
		(2,402,200)	(5,507,031
CASH FLOWS FROM FINANCING			
ACTIVITIES			
Payments to:		(000 000 000)	/400 007 000
Advances from Parent Company		(290,000,000)	(486,297,220
Notes payable		(175,000,000)	(239,000,000
Cash dividends paid		700 000 000	(50,000,0000 175,000,000
Proceeds from availment of notes payable		700,000,000	173,000,000
Net cash provided by (used in) financing		225 000 000	(600 207 220
activities		235,000,000	(600,297,220
EFFECT OF EXCHANGE RATE CHANGES			
ON CASH AND CASH EQUIVALENTS		8,007	32,030
NET INCREASE (DECREASE) IN CASH AND			
		(77,493,814)	193 ,144,005
CASH EQUIVALENTS			
CASH EQUIVALENTS			
		341,419,540	148,275,535
CASH EQUIVALENTS CASH AND CASH EQUIVALENTS AT BEGINNING OF YEAR		341,419,540	148,275,535
CASH EQUIVALENTS CASH AND CASH EQUIVALENTS AT	VE ALIF	341,419,540 P263,925,726	148,275,535 P341,419,540

See Notes to the Financial Sta

MAY 2 2018

EXCISE LT REGULATORY UP-

MONTOSCO, INC. (A Wholly-owned Subsidiary of Cosco Capital, Inc.) NOTES TO THE FINANCIAL STATEMENTS

1. Reporting Entity

Montosco, Inc. (the "Company") was incorporated and registered with the Philippine Securities and Exchange Commission (SEC) on August 13, 2008. The principal activity of the Company is to engage in the business of trading consumer goods on wholesale or retail basis. The Company started its commercial operations on June 1, 2011.

The Company is a wholly-owned subsidiary of Cosco Capital, Inc. ("Cosco" or "Parent Company"), a company incorporated in the Philippines. Cosco's shares of stock are listed for trading at the Philippine Stock Exchange (PSE).

The Company's registered office address is at the 1501 Federal Tower, Dasmariñas Street, Binondo, Manila.

2. Basis of Preparation

Statement of Compliance

The financial statements have been prepared in accordance with Philippine Financial Reporting Standards (PFRS). PFRS are based on International Financial Reporting Standards (IFRS) issued by the International Accounting Standards Board (IASB). PFRS which are issued by the Philippine Financial Reporting Standards Council (FRSC), consist of PFRS, Philippine Accounting Standards (PAS), and Philippine Interpretations based on the International Financial Reporting Interpretations Committee (IFRIC) interpretations.

The accompanying financial statements as at and for the year ended December 31, 2017 and 2016 of the Company were approved and authorized for issue by the Board of Directors (BOD) on April 26, 2018.

Basis of Measurement

The financial statements have been prepared on the historical cost basis of accounting.

Functional and Presentation Currency

The financial statements are measured using the currency of the primary economic environment in which the Company operates. The financial statements are presented in Philippine peso, which is also the Company's functional currency. All amounts are rounded to the nearest peso, except when otherwise indicated.

Management's Use of Significant Judgments, Estimates and Assumptions

The Company's financial statements prepared in accordance with PFRS require management to exercise judgments, make accounting estimates and use assumptions that affect the application of accounting policies and the amounts reported in the financial statements at the reporting date. However, uncertainty about these estimates and assumptions could result in an outcome that could require a material adjustment to the carrying amount of the affected asset or liability in the future.

Judgments, estimates and assumptions are continually evaluated and are based on historical experience and other factors, including expectations of future events that are believed to be reasonable under the circumstances. Revisions are recognized in the period in which the judgments and estimates are revised and in any future period affected.

Judgments

In the process of applying the Company's accounting policies, management has made the following judgments, apart from those involving estimation, which has the most significant effect on the amounts recognized in the financial statements.

Determination of the Company's Functional Currency

The Company considers factors, including but not limited to, the currency that mainly influences sales prices of its goods and costs of its products. Based on the economic substance of the underlying circumstances relevant to the Company, the functional currency has been determined to be the Philippine peso. It is the currency that mainly influences the Company's operations.

Operating Lease - Company as a Lessee

The Company entered into various lease agreements for its office space and warehouses as a lessee. The Company has determined that the lessors retain all significant risks and rewards of ownership of these properties which are accounted for under operating leases.

Rent expense recognized in the profit or loss amounted to P15,354,658 and P16,484,343 in 2017 and 2016, respectively (see Note 15).

Impairment of Non-financial Assets

The Company assesses, at the end of each reporting period, whether there is any indication that its non-financial assets which pertain to property and equipment are impaired. If any such indication exists, the Company estimates the recoverable amount of these assets. Determining the fair value of these non-financial asset which requires the determination of the future cash flows expected to be generated from the continued use and ultimate disposition of such assets, requires the Company to make estimates and assumptions that can materially affect the financial statements. Future events could cause management to conclude that these assets are impaired. Any resulting impairment loss could have a material adverse impact on the Company's financial position and financial performance. The preparation of the estimated future cash flows involves significant judgment and estimations. While management believes that the assumptions made are appropriate and reasonable, significant changes in management assumptions may materially affect the assessment of recoverable values and may lead to future additional impairment charges under PFRS.

No impairment loss was recognized in 2017 and 2016 for the non-financial assets. The carrying amount of property and equipment as at December 31, 2017 and 2016 amounted to P5,096,872 and P5,488,080 as at December 31, 2017 and 2016, respectively (see Note 8).

Accounting Estimates and Assumptions

The key estimates and assumptions used in the financial statements are based upon management's evaluation of relevant facts and circumstances as of the date of the financial statements. Actual results could differ from such estimates.

Allowance for Impairment Losses on Receivables

The Company maintains an allowance for impairment losses at a level considered adequate to provide for potential uncollectible receivables. The level of this provision is evaluated by management on the basis of factors that affect the collectability of the accounts. These factors include, but are not limited to, the length of the Company's relationship with the debtors, their payment behavior and known market factors. The Company reviews the age and status of receivables, and identified accounts that are to be provided with allowance on a regular basis. The amount and timing of recorded expenses for any period would differ if the Company made different judgments or utilized different methodologies. An increase in allowance for impairment losses would increase the Company's recorded operating expenses and decrease current assets.

The carrying amount of receivables amounted to P1,053,351,711 and P853,925,392 as at December 31, 2017 and 2016, respectively (see Note 5).

Based on evaluation made by the management, no impairment indicator was noted on the Company's receivables in 2017 and 2016.

Determination of Net Realizable Value (NRV) of Inventories

The Company's estimates of the NRV of inventories are based on the most reliable evidence available at the time the estimates are made, of the amount that the inventories are expected to be realized. These estimates consider the inventory obsolescence, physical deterioration, fluctuations of price or cost directly relating to events occurring after the end of the period to the extent that such events confirm conditions existing at the end of the period. A new assessment is made at NRV in each subsequent period. When the circumstances that previously caused inventories to be written down below cost no longer exist or when there is a clear evidence of an increase in NRV because of changes in economic circumstances, the amount of the write-down is reversed so that the new carrying amount is the lower of the cost and the revised NRV.

Management assessed that no allowance to write-down inventories to NRV was necessary as at December 31, 2017 and 2016. The cost of inventories amounted to P1,262,556,953 and P1,475,118,002 as at December 31, 2017 and 2016, respectively (see Note 6).

Evaluating Useful Lives of Property and Equipment

The Company estimates the useful lives of property and equipment based on the period over which these assets are expected to be available for use. The estimated useful lives of property and equipment are reviewed periodically and are updated if expectations differ from previous estimates due to asset utilization, internal technical evaluation, technological changes, environmental and anticipated use of the assets tempered by related industry benchmark information. It is possible that future financial performance could be materially affected by changes in these estimates brought about by changes in the factors mentioned. Any reduction in the estimated useful lives of the property and equipment would increase depreciation and amortization expense and decrease noncurrent assets.

The estimated useful lives of property and equipment are discussed in Note 3 to the financial statements. There is no change in the estimated useful lives of property and equipment in 2017 and 2016.

The carrying amount of property and equipment amounted to P5,096,872 and P5,488,080 as at December 31, 2017 and 2016, respectively (see Note 8).

Estimation of Retirement Benefits Liability and Expense

The cost of defined benefits retirement plans, as well as the present value of the retirement obligation, is determined using actuarial valuations. The actuarial valuations involves making various assumptions. These include the determination of the discount rates, expected rates of return of assets, future salary increases, mortality rates and future pension increases. Due to the complexity of the valuation, the underlying assumptions and its long-term nature, defined benefits obligations are highly sensitive to changes in these assumptions. All assumptions are reviewed at each reporting period.

The Company has retirement benefits liability amounting to P1,550,561 and P1,204,996 as at December 31, 2017 and 2016, respectively (see Note 16).

Recognition of Deferred Income Tax Assets

The Company reviews its deferred income tax assets at each reporting date and reduces the carrying amount to the extent that is no longer probable that sufficient future taxable profits will be available to allow all or part of the deferred income tax assets to be utilized. The Company also reviews the expected timing and tax rates upon reversal of temporary differences and adjusts the impact on deferred income tax accordingly. The Company's assessment on the recognition of deferred income tax assets is based on the forecasted taxable income of the subsequent reporting periods. This forecast is based on the Company's past results and future expectations on revenues and expenses. While the Company believes that its assumptions are appropriate and reasonable, significant changes in these assumptions may materially affect the Company's assessment of the realizability of deferred income tax assets and may lead to future addition to the provision for deferred income tax.

The Company has recognized deferred income tax assets arising from retirement benefits liability amounting to P361,499 as at December 31, 2016 (see Note 17).

3. Summary of Significant Accounting Policies and Financial Reporting Practices

The accounting policies set out below have been applied consistently to all years presented in these financial statements, except for the changes in accounting policies as explained below.

Adoption of Amendments to Standards

The Company has adopted the following relevant and applicable amendments to standards starting January 1, 2017 and accordingly, changed its accounting policies.

Disclosure Initiative (Amendments to PAS 7, Statement of Cash Flows). The amendments address financial statements users' requests for improved disclosures about an entity's net debt relevant to understanding an entity's cash flows. The amendments require entities to provide disclosures that enable users of financial statements to evaluate changes in liabilities arising from financing activities, including both changes arising from cash flows and non-cash changes - e.g. by providing a reconciliation between the opening and closing balances in the statement of financial position for liabilities arising from financing activities.

The Company provided a reconciliation between the opening and closing balances for liabilities arising from financing activities (see Note 20).

- Recognition of Deferred Tax Assets for Unrealized Losses (Amendments to PAS 12 Income Taxes). The amendments clarify that:
 - the existence of a deductible temporary difference depends solely on a comparison of the carrying amount of an asset and its tax base at the end of the reporting period, and is not affected by possible future changes in the carrying amount or expected manner of recovery of the asset;
 - the calculation of future taxable profit in evaluating whether sufficient taxable profit will be available in future periods excludes tax deductions resulting from the reversal of the deductible temporary differences;
 - the estimate of probable future taxable profit may include the recovery of some of an entity's assets for more than their carrying amount if there is sufficient evidence that it is probable that the entity will achieve this; and
 - an entity assesses a deductible temporary difference related to unrealized losses in combination with all of its other deductible temporary differences, unless a tax law restricts the utilization of losses to deduction against income of a specific type.

The following interpretations and amendments to standards are not expected to have impact on the Company's financial statements:

 Annual Improvements to PFRSs 2014 - 2016 Cycle - Clarification of the scope of the standard (Amendments to PFRS 12, Disclosure of Interests in Other Entities).

New Standards and Interpretations and Amendments to Standards Not Yet Adopted A number of new standards and amendments to standards are effective for annual periods beginning after January 1, 2017. However, the Company has not applied the following relevant and applicable new or amended standards in preparing these financial statements.

Effective January 1, 2018

PFRS 9, Financial Instruments (2014). PFRS 9 (2014) replaces PAS 39, Financial Instruments: Recognition and Measurement and supersedes the previously published versions of PFRS 9 that introduced new classifications and measurement requirements (in 2009 and 2010) and a new hedge accounting model (in 2013). PFRS 9 includes revised guidance on the classification and measurement of financial assets, including a new expected credit loss model for calculating impairment, guidance on own credit risk on financial liabilities measured at fair value and supplements the new general hedge accounting requirements published in 2013. PFRS 9 incorporates new hedge accounting requirements that represent a major overhaul of hedge accounting and introduces significant improvements by aligning the accounting more closely with risk management.

The new standard is to be applied retrospectively for annual periods beginning on or after January 1, 2018 with early adoption permitted.

The adoption of PFRS 9 will have no significant impact on the classification and measurement of the Company's financial assets and financial liabilities at January 1, 2018. Further, future adoption of the new hedge accounting requirements will have no effect on the Company's financial statements since the Company has no transactions eligible for hedge accounting. However, the adoption will have an effect on the amount of the Company's credit losses. The management has not yet fully assessed the financial impact of these changes as of date.

PFRS 15, Revenue from Contracts with Customers replaces PAS 11 Construction Contracts, PAS 18 Revenue, IFRIC 13 Customer Loyalty Programmes, IFRIC 18 Transfer of Assets from Customers and SIC-31, Revenue - Barter Transactions Involving Advertising Services. The new standard introduces a new revenue recognition model for contracts with customers which specifies that revenue should be recognized when (or as) a company transfers control of goods or services to a customer at the amount to which the company expects to be entitled. Depending on whether certain criteria are met, revenue is recognized over time, in a manner that best reflects the company's performance. or at a point in time, when control of the goods or services is transferred to the customer. The standard does not apply to insurance contracts, financial instruments or lease contracts, which fall in the scope of other PFRS. It also does not apply if two companies in the same line of business exchange nonmonetary assets to facilitate sales to other parties. Furthermore, if a contract with a customer is partly in the scope of another PFRS, then the guidance on separation and measurement contained in the other PFRS takes precedence.

The new standard is effective for annual periods beginning on or after January 1, 2018, with early adoption permitted.

The Company has an ongoing assessment of the application of PFRS 15 on the Company's financial statements.

Philippine Interpretation IFRIC-22 Foreign Currency Transactions and Advance Consideration. The interpretation clarifies that the transaction date to be used for translation for foreign currency transactions involving an advance payment or receipt is the date on which the entity initially recognizes the prepayment or deferred income arising from the advance consideration. For transactions involving multiple payments or receipts, each payment or receipt gives rise to a separate transaction date. The interpretation applies when an entity pays or receives consideration in a foreign currency and recognizes a non-monetary asset or liability before recognizing the related item.

The interpretation is effective for annual periods beginning on or after January 1, 2018, with early adoption permitted.

The Company has an ongoing assessment of the application of IFRIC 22 on the Company's financial statements.

Effective January 1, 2019

PFRS 16, Leases supersedes PAS 17 Leases and the related Philippine Interpretations. The new standard introduces a single lease accounting model for lessees under which all major leases are recognized on-balance sheet, removing the lease classification test. Lease accounting for lessors essentially remains unchanged except for a number of details including the application of the new lease definition, new sale-and-leaseback guidance, new sub-lease guidance and new disclosure requirements. Practical expedients and targeted reliefs were introduced including an optional lessee exemption for short-term leases (leases with a term of 12 months or less) and low-value items, as well as the permission of portfolio-level accounting instead of applying the requirements to individual leases. New estimates and judgmental thresholds that affect the identification, classification and measurement of lease transactions, as well as requirements to reassess certain key estimates and judgments at each reporting date were introduced.

PFRS 16 is effective for annual periods beginning on or after January 1, 2019. Earlier application is permitted for entities that apply PFRS 15 Revenue from Contracts with Customers at or before the date of initial application of PFRS 16.

Future adoption of the standards will result in the recognition of the right-of-use of asset, lease liability and additional disclosures. Management is still evaluating the financial impact of the new standard on the Company's financial statements as of the reporting period.

Philippine Interpretation IFRIC-23 Uncertainty over Income Tax Treatments clarifies how to apply the recognition and measurement requirements in PAS 12 Income Taxes when there is uncertainty over income tax treatments. Under the interpretation, whether the amounts recorded in the financial statements will differ to that in the tax return, and whether the uncertainty is disclosed or reflected in the measurement, depends on whether it is probable that the tax authority will accept the Company's chosen tax treatment. If it is not probable that the tax authority will accept the Company's chosen tax treatment, the uncertainty is reflected using the measure that provides the better prediction of the resolution of the uncertainty - either the most likely amount or the expected value. The interpretation also requires the reassessment of judgements and estimates applied if facts and circumstances change - e.g. as a result of examination or action by tax authorities, following changes in tax rules or when a tax authority's right to challenge a treatment expires.

The interpretation is effective for annual periods beginning on or after January 1, 2019. Earlier application is permitted.

The following interpretations to standards are not expected to have impact on the Company's financial statements:

- Transfers of Investment Property (Amendments to PAS 40, Investment Property);
- Classification and Measurement of Share-based Payment Transactions (Amendments to PFRS 2, Share-based Payment);
- Applying PFRS 9 with PFRS 4, Insurance Contracts (Amendments to PFRS 4);
- Annual Improvements to PFRS 2014 2016 Cycle:
 - Amendment to PFRS 1, First-time Adoption of Philippine Financial Reporting Standards Deletion of short-term exemptions for first-time adopters; and
 - Amendment to PAS 28, Investments in Associates and Joint Ventures -Measuring an associate or joint venture at fair value;

- Prepayment Features with Negative Compensation (Amendments to PFRS 9);
 and
- Long-term Interests in Associates and Joint Ventures (Amendments to PAS 28).

Financial Instruments

Date of recognition

The Company recognizes a financial asset or a financial liability in the statements of financial position when it becomes a party to the contractual provisions of the instrument. Purchases and sales of financial assets that require delivery of assets within the time frame established by regulation or convention in the marketplace are recognized on the settlement date.

Initial recognition and classification of financial instruments

Financial instruments are recognized initially at fair value. The initial measurement of financial instruments, except for those classified as financial assets at fair value through profit or loss (FVPL), includes transaction costs.

On initial recognition, the Company classifies its financial assets in the following categories: financial assets at FVPL, loans and receivables, held-to-maturity investments and available-for-sale financial assets. The classification depends on the purpose for which the investments are acquired and whether they are quoted in an active market. Financial liabilities on the other hand, are classified into the following categories: financial liabilities at FVPL and other financial liabilities. Management determines the classification of its financial assets and financial liabilities at initial recognition and, where allowed and appropriate, re-evaluates such designation at each reporting date.

Financial instruments are classified as liability or equity in accordance with the substance of the contractual arrangement. Interest, dividends, gains and losses relating to a financial instrument or a component that is a financial liability, are reported as expense or income. Distributions to holders of financial instruments classified as equity are charged directly to equity, net of any related income tax benefits.

As at December 31, 2017 and 2016, the Company's financial assets and financial liabilities consist of cash and cash equivalents, loans and receivables, and other financial liabilities.

'Day 1' Difference

Where the transaction price in a non-active market is different from the fair value from other observable current market transactions in the same instrument or based on a valuation technique whose variables include only data from observable market, the Company recognizes the difference between the transaction price and fair value (a 'Day 1' difference) in profit or loss unless it qualifies for the recognition as some other type of asset. In cases where use is made of data which is not observable, the difference between the transaction price and model value is only recognized in profit or loss when the inputs become observable or when the instrument is derecognized. For each transaction, the Company determines the appropriate method of recognizing the 'Day 1' difference amount.

Loans and Receivables

Loans and receivables are non-derivative financial assets with fixed or determinable payments that are not quoted in an active market. They arise when the Company provides money, goods or services directly to a debtor with no intention of trading the receivables. After initial measurement, loans and receivables are subsequently carried at cost or amortized cost using the effective interest method less any allowance for impairment. Amortized cost is calculated taking into account any discount or premium on acquisition and includes transaction costs and fees that are an integral part of the effective interest rate and transaction costs. Gains and losses are recognized in profit or loss when the loans and receivables are derecognized or impaired, as well as through the amortization process. Loans and receivables are classified as current assets if maturity is within 12 months from the balance sheet date or the normal operating cycle, whichever is longer. Otherwise, these are classified as noncurrent assets.

Cash includes cash on hand and in banks which are stated at face value. Cash equivalents are short-term, highly liquid investments that are readily convertible to known amounts of cash with original maturities of up to three months or less from dates of acquisition and are subject to an insignificant risk of change in value.

As at December 31, 2017 and 2016, the Company's loans and receivables include cash in banks and cash equivalents, trade and other receivables and refundable deposits.

Other Financial Liabilities

This category pertains to financial liabilities that are not held for trading or not designated as at FVPL upon the inception of the liability. These include liabilities arising from operations or borrowings (e.g., payables, accruals). Other financial liabilities are initially recognized at fair value, plus directly attributable transaction costs. After initial recognition, interest-bearing loans and borrowings are subsequently measured at amortized cost using the effective interest method. Gains and losses are recognized in profit or loss when the liabilities are derecognized as well as through the amortization process. Financial liabilities are classified as current, except for maturities greater than twelve months after the reporting date. These are classified as noncurrent liabilities.

As at December 31, 2017 and 2016, the Company's other financial liabilities include trade and other payables (excluding statutory obligations), notes payable, dividends payable and advances from Parent Company.

Impairment of Financial Assets

The Company assesses at each reporting date whether a financial asset or group of financial assets is impaired. A financial asset or group of financial assets is deemed to be impaired if, and only if, there is objective evidence of impairment as a result of one or more events that have occurred after the initial recognition of the asset (an incurred "loss event") and that loss event (or events) has an impact on the estimated future cash flows of the financial asset or group of financial assets that can be reliably estimated. Evidence of impairment may include indications that the contracted parties or group of contracted parties is experiencing significant financial difficulty, default or delinquency in interest or principal payments, the probability that they will enter bankruptcy or other financial reorganization, and where observable data indicate that there is measurable decrease in the estimated future cash flows, such as changes in arrears or economic conditions that correlate with defaults.

Loans and Receivables

The Company first assesses whether objective evidence of impairment exists individually for financial assets that are individually significant or collectively for financial assets that are not individually significant. If there is objective evidence that an impairment loss on loans and receivables carried at amortized cost has been incurred, the amount of loss is measured as a difference between the asset's carrying amount and the present value of estimated future cash flows (excluding future credit losses that have not been incurred) discounted at the financial asset's original effective interest rate (i.e., the effective interest rate computed at initial recognition). The carrying amount of the asset shall be reduced through the use of an allowance account, and the amount of the loss shall be recognized in profit or loss.

If it is determined that no objective evidence of impairment exists for an individually assessed financial asset, whether significant or not, the asset is included in the group of financial assets with similar credit risk characteristics and that group of financial assets is collectively assessed for impairment. Assets that are individually assessed for impairment and for which an impairment loss is or continues to be recognized are not included in a collective assessment of impairment.

Loans and receivables, together with the related allowance, are written off when there is no realistic prospect of future recovery and all collateral has been realized. If, in subsequent period, the amount of the impairment loss decreases and the decrease can be related objectively to an event occurring after the impairment was recognized, the previously recognized impairment loss is reversed. Any subsequent reversal of an impairment loss is recognized in profit or loss, to the extent that the carrying amount of the asset does not exceed its amortized cost at the reversal date.

Derecognition of Financial Assets and Financial Liabilities

Financial Assets

A financial asset (or, where applicable a part of a financial asset or part of a group of similar financial assets) is derecognized where:

- the rights to receive cash flows from the asset have expired;
- the Company retains the right to receive cash flows from the asset, but has assumed an obligation to pay them in full without material delay to a third party under a "pass-through" arrangement; or
- the Company has transferred its rights to receive cash flows from the asset and either: (a) has transferred substantially all the risks and rewards of the asset; or (b) has neither transferred nor retained substantially all the risks and rewards of the asset, but has transferred control of the asset.

Where the Company has transferred its right to receive cash flows from an asset or has entered into a "pass-through" arrangement, and has neither transferred nor retained substantially all the risks and rewards of the asset nor transferred control of the asset, the asset is recognized to the extent of the Company's continuing involvement in the asset. Continuing involvement that takes the form of a guarantee over the transferred asset is measured at the lower of the original carrying amount of the asset and the maximum amount of consideration that the Company could be required to repay.

Financial Liabilities

A financial liability is derecognized when the obligation under the liability is discharged, cancelled or has expired.

Where an existing financial liability is replaced by another from the same lender on substantially different terms, or the terms of an existing liability are substantially modified, such an exchange or modification is treated as a derecognition of the original liability and the recognition of a new liability, and the difference in the respective carrying amounts is recognized in profit or loss.

Offsetting Financial Instruments

Financial assets and financial liabilities are offset and the net amount reported in the statements of financial position if, and only if, there is a currently enforceable legal right to offset the recognized amounts and there is an intention to settle on a net basis, or to realize the asset and settle the liability simultaneously. This is not generally the case with master netting agreements, and the related assets and liabilities are presented gross in the statements of financial position.

Fair Value Measurement

Fair value is the price that would be received to sell an asset or paid to transfer a liability in an orderly transaction between market participants at the measurement date. The fair value measurement is based on the presumption that the transaction to sell the asset of transfer the liability takes place either in the principal market for the asset or liability, or in the absence of a principal market, in the most advantageous market for the asset or liability. The principal or the most advantageous market must be accessible to the Company.

The fair value of an asset or a liability is measured using the assumptions that the market participants would use when pricing the asset or liability, assuming that the market participants act in their economic best interest.

All assets and liabilities for which fair value is measured or disclosed in the financial statements are categorized within the fair value hierarchy, described as follows, based on the lowest level input that is significant to the fair value measurement as a whole:

- Level 1 Quoted prices (unadjusted) in active markets for identical assets or liabilities.
- Level 2 Inputs other than quoted prices included within Level 1 that are observable for the asset or liability, or either directly or indirectly; and or liability.
- Level 3 Inputs for the asset or liability that are based on observable market data.

For assets and liabilities that are recognized in the financial statements on a recurring basis, the Company determines whether transfers have occurred between Levels in the hierarchy by reassessing categorization (based on the lowest level input that is significant to the fair value measurement as a whole) at the end of each reporting period.

For the purpose of fair value disclosures, the Company has determined classes of assets and liabilities on the basis of the nature, characteristics and risks of the asset or liability and the level of the fair value hierarchy as explained above.

As at December 31, 2017 and 2016, no financial asset or liability was recognized at fair value. The Company has no other assets or liabilities with recurring and non-recurring fair value measurements.

Inventories

Inventories, which consist of wines and spirits, are valued at the lower of cost and net realizable value (NRV). Cost is comprised of purchase price, expenditure incurred in acquiring the inventories and other costs incurred in bringing them to their present location and condition. Cost is determined using the first-in, first-out method.

NRV represents the estimated selling price less costs to be incurred in marketing, selling and distribution. In determining the NRV, the Company considers any adjustment necessary to write-down inventories to NRV for slow-moving and near expiry products based on physical inspection and management evaluation.

Property and Equipment

Property and equipment are stated at cost less accumulated depreciation and amortization and any impairment in value. The initial cost of items of property and equipment consists of its purchase price, including import duties and any directly attributable costs of bringing the asset to its working condition and location for its intended use. Expenditures incurred after the fixed assets have been put into operation, such as repairs and maintenance and overhaul costs, are normally charged to profit or loss in the period the costs are incurred. In situations where it can be clearly demonstrated that the expenditures have resulted in an increase in the future economic benefits expected to be obtained from the use of an item of property and equipment beyond its originally assessed standard of performance, the expenditures are capitalized as an additional cost of the item of property and equipment.

Depreciation and amortization are computed on a straight-line basis over the estimated useful lives of the assets as follows:

	Number of Years
Transportation and delivery equipment	5
Leasehold improvements	3 or lease term, whichever is shorter
Furniture and fixtures	2
Office equipment	2

Depreciation and amortization of an item of property and equipment begins when it becomes available for use, i.e., when it is in the location and condition necessary for it to be capable of operating in the manner intended by management. Depreciation or amortization ceases at the earlier of the date that the item is classified as held for sale (or included in a disposal group that is classified as held for sale) in accordance with PFRS 5, *Noncurrent Assets Held for Sale and Discontinued Operations*, and the date the asset is derecognized.

The estimated useful lives and depreciation and amortization method are reviewed periodically to ensure that the periods and method of depreciation and amortization are consistent with the expected pattern of economic benefits from items of property and equipment.

Fully depreciated assets are retained in the accounts until they are no longer in use and no further depreciation is recognized in the profit or loss. When assets are retired or otherwise disposed of, the cost and the related accumulated depreciation and amortization and any impairment in value are removed from the accounts and any resulting gain or loss is recognized in profit or loss.

Borrowing Costs

Borrowing costs are capitalized if they are directly attributable to the acquisition, construction or production of a qualifying asset. The capitalization of borrowing costs: (i) commences when the activities to prepare the asset are in progress and expenditures and borrowing costs are being incurred; (ii) is suspend during the extended periods in which active development, improvement and construction of the assets are interrupted; and (iii) ceases when substantially all the activities necessary to prepare the assets are completed. If the resulting carrying amount of the asset exceeds its recoverable amount, an impairment loss is recorded. Borrowing costs include interest charges and other costs incurred in connection with the borrowing of funds.

Other borrowing costs are recognized as expense in the period in which they are incurred

Impairment of Non-financial Assets

The Company assesses, at end of each reporting period, whether there is indication that its non-financial assets which is property and equipment, may be impaired. If any such indication exists and where the carrying amount exceeds the estimated recoverable amount, the assets or the cash generating unit (CGU) are written down to their recoverable amounts. The recoverable amount of the non-financial assets is the greater of fair value less cost to sell and value-in-use. The fair value less cost to sell is the price that would be received to sell an asset in an ordinary transaction between market participants less cost to sell. In assessing value-in-use, the estimated future cash flows are discounted to their present value using a pre-tax discount rate that reflects current market assessments of the time value of money and the risks specific to the asset. For an asset that does not generate largely independent cash inflows, the recoverable amount is determined for the CGU to which the asset belongs. Impairment losses, if any, are recognized in profit or loss in those expense categories consistent with the function of the impaired asset.

A previously recognized impairment loss is reversed only if there has been a change in the estimates used to determine the asset's recoverable amount since the last impairment loss was recognized. If that is the case, the carrying amount of the asset is increased to its recoverable amount. The increase amount cannot exceed the carrying amount that would have been determined, net of depreciation and amortization, had no impairment loss been recognized for the asset in prior years. Such reversal is recognized unless the asset is carried at revalued amount, in which case the reversal is treated as a revaluation increase. After such a reversal, the depreciation and amortization charge are adjusted in future periods to allocate the asset's revised carrying amount on a systemic basis over its remaining useful life.

Capital Stock

Common stock is classified as equity. The proceeds from the issuance of common stock are presented in equity as capital stock to the extent of the par value of the issued and outstanding shares.

Retained Earnings

Retained earnings represent the cumulative balance of periodic net income or loss, dividend contributions, correction of prior year errors, effect of changes in accounting policy and other capital adjustments.

Dividends on Common Stock

Cash dividends on common stock are recognized as liability and deducted from equity when approved by the BOD of the Company. Stock dividends are distribution of earnings in the form of Company shares. When the stock dividends are declared, the amount of stock dividends are treated as transfers from retained earnings to common stock.

Dividends for the year that are approved after the reporting date are dealt with as an event after the reporting date.

Revenue Recognition

Revenue is recognized to the extent that it is probable that the economic benefits will flow to the Company and the amount of revenue can be reliably measured. The following specific recognition criteria must also be met before revenue is recognized:

Sales of Goods

Revenue from the sale of goods is measured at the fair value of the consideration received or receivable, net of value-added tax (VAT), returns, discounts, and rebates. Revenue is recognized when the significant risks and rewards of ownership have been transferred to the buyer, recovery of the consideration is probable, the associated costs and possible return of goods can be estimated reliably, and there is no continuing involvement with the goods. Transfer of risks and rewards of ownership coincide with the delivery of the products to the customers, under normal credit terms.

Interest Income

Interest income is recognized as it accrues, taking into account the effective yield on the asset.

Commission Income

Commission income is recognized as income at the same time as the costs are incurred which generally coincides upon performance of service.

Cost and Expense Recognition

Cost of goods sold is recognized when goods are shipped to the buyer. Expenses are recognized upon utilization of services or at the date they are incurred.

Expenses are also recognized when a decrease in future economic benefit related to a decrease in an asset or an increase in a liability that can be measured reliably has arisen. Expenses are recognized on the basis of a direct association between costs incurred and the earning of specific items of income; on the basis of systematic and rational allocation procedures when economic benefits are expected to arise over several accounting periods and the association can only be broadly or indirectly determined; or immediately when an expenditure produces no future economic benefits or when, and to the extent that future economic benefits do not qualify, or cease to qualify, for recognition as an asset.

Employee Benefits

Short-term Employee Benefits

Short-term employee benefits are expensed as the related service is provided. A liability is recognized for the amount expected to be paid if the Company has a present legal or constructive obligation to pay this amount as a result of the past service provided by the employee and the obligation can be estimated reliably.

Retirement Benefits Liability and Cost

The Company has an unfunded, noncontributory defined benefits retirement plan covering substantially all permanent, regular, full-time employees. The Company's obligation in respect of the defined benefits is calculated by estimating the amount of the future benefits that employees have earned in the current and prior periods, discounting that amount.

The calculation of defined benefits obligations is performed on a periodic basis by a qualified actuary using the projected unit credit method.

Remeasurements of the retirement benefits liability, which comprise of actuarial gains and losses, are recognized immediately in other comprehensive income. Such remeasurement are also immediately recognized in equity under "Accumulated remeasurements on retirement benefits". The Company determines the net interest expense on the retirement benefits liability for the period by applying the discount rate used to measure the defined benefits obligation at the beginning of the annual period to the then retirement benefits liability, taking into account any changes in the retirement benefits liability during the period as a result of benefit payments, if any. Interest expense and other expenses related to defined benefits plans are recognized in profit or loss.

When the benefits of the plan are changed or when the plan is curtailed, the resulting change in benefit that relates to past service or gain or loss on curtailment is recognized immediately in profit or loss. The Company recognizes gains or losses on the settlement of defined benefits plans when the settlement occurs.

Leases

The determination of whether an arrangement is, or contains, a lease is based on the substance of the arrangement and requires an assessment of whether the fulfillment of the arrangement is dependent on the use of a specific asset or assets and the arrangement conveys a right to use the asset. A reassessment is made after the inception of the lease only if one of the following applies:

- (a) there is a change in contractual terms, other than a renewal or extension of the arrangement;
- (b) a renewal option is exercised or an extension is granted, unless the term of the renewal or extension was initially included in the lease term;
- (c) there is a change in the determination of whether fulfillment is dependent on a specific asset; or
- (d) there is a substantial change to the asset.

Where a reassessment is made, lease accounting shall commence or cease from the date when the change in circumstances gives rise to the reassessment for scenarios (a), (c) or (d) above, and at the date of renewal or extension period for scenario (b).

Company as Lessee

Leases where the lessors retain substantially all the risks and benefits of ownership of the asset are classified as operating leases. Operating lease payments are recognized as expense in the profit or loss on a straight-line basis over the lease term. Associated costs such as maintenance and insurance are expensed as incurred.

Income Taxes

Current Income Tax

Current income tax assets and liabilities for the current and prior periods are measured at the amount expected to be recovered from or paid to the taxation authorities. The tax rates and tax laws used as basis to compute the amount are those that have been enacted or substantively enacted at the reporting date.

Deferred Income Tax

Deferred income tax is provided, using the balance sheet liability method, on all temporary differences at the reporting date between the tax bases of assets and liabilities and their carrying amounts for financial reporting purposes.

Deferred income tax liabilities are recognized for all taxable temporary differences. Deferred income tax assets are recognized for all deductible temporary differences, to the extent that it is probable that sufficient future taxable profits will be available against which the deductible temporary can be utilized.

The carrying amount of deferred income tax assets is reviewed at each reporting date and reduced to the extent that it is no longer probable that sufficient future taxable profits will be available to allow all or part of the deferred income tax assets to be utilized.

Deferred income tax assets and deferred income tax liabilities are measured at the tax rates that are expected to apply to the year when the asset is realized or the liability is settled, based on tax rates and tax laws that have been enacted or substantively enacted at the reporting date.

Deferred income tax assets and deferred income tax liabilities are offset, if a legally enforceable right exists to offset current income tax assets against current income tax liabilities and the deferred income taxes relate to the same taxable entity and the same taxation authority.

Deferred income tax relating to items recognized directly in equity is recognized in other comprehensive income. Deferred income tax items are recognized in correlation to the underlying transaction either in other comprehensive income or directly in equity.

Value-added Tax (VAT)

Revenues, expenses and assets are recognized net of the amount of VAT, except:

- where the VAT incurred on a purchase of assets or services is not recoverable from the taxation authority, in which case the VAT is recognized as part of the cost of acquisition of the asset or as part of the expense item as applicable; and
- receivables and payables that are stated with the amount of VAT included.

The net amount of tax recoverable from, or payable to, the taxation authority is included as part of "Prepaid expenses and other current assets" or "Trade and other payables" in the statements of financial position.

Related Party Transactions and Relationships

Related party relationships exist when the party has the ability to control, directly or indirectly, through one or more intermediaries, or exercise significant influence over the other party in making financial and operating decisions. Such relationships also exist between and/or among entities which are under common control with the reporting entity and its key management personnel, directors or stockholders. In considering each possible related party relationship, attention is directed to the substance of the relationship, and not merely to the legal form. Related parties may be individual or corporate entities.

Foreign Currency Transactions and Translation

Transactions in currencies other than Philippine peso are recorded at the rates of exchange prevailing on the dates of the transactions. Outstanding monetary assets and liabilities denominated in foreign currencies are translated using the closing exchange rate at the reporting date. All differences are taken to profit or loss. Non-monetary items that are measured in terms of historical cost in a foreign currency are translated using the exchange rates as at the dates of the initial transactions.

Provisions

Provisions are recognized when the Company has a present obligation (legal or constructive) as a result of a past event, it is probable (i.e., more likely than not) that an outflow of resources embodying economic benefits will be required to settle the obligation, and a reliable estimate can be made of the amount of the obligation. Where the Company expects some or all of the provision to be reimbursed, the reimbursement is recognized as a separate asset, but only when the reimbursement is virtually certain. The expense relating to any provision is presented in profit or loss, net of reimbursement. If the effect of the time value of money is material, provisions are discounted using the current pre-tax rate that reflects, where appropriate, the risks specific to the liability. Where discounting is used, the increase in the provision due to the passage of time is recognized as interest expense. Provisions are reviewed at each reporting date and adjusted to reflect the current best estimate.

Contingencies

Contingent liabilities are not recognized in the financial statements but are disclosed in the notes to the financial statements unless the outflow of resources embodying economic benefits is remote. Contingent assets are not recognized in the financial statements but disclosed in the notes to the financial statements when an inflow of economic benefits is probable.

Events After the Reporting Date

Post year-end events that provide additional information about the Company's position at the reporting date (adjusting events) are recognized in the financial statements. Post year-end events that are not adjusting events are disclosed in the notes to the financial statements when material.

4. Cash and Cash Equivalents

This account consists of:

	Note	2017	2016
Cash on hand		P416,000	P406,800
Cash in banks	18	263,509,726	176,012,740
Cash equivalents	18	200,000,720	165,000,000
		P263,925,726	P341,419,540

Cash in banks earns interest at the respective bank deposit rates. Cash equivalents are money market placements made for varying period up to three months, and earn interest at the respective money market placement rate of 1.9% in 2017 and 2016.

Interest income recognized in profit or loss amounted to P781,573 and P349,956 in 2017 and 2016, respectively.

5. Trade and Other Receivables

This account consists of:

	Note	2017	2016
Trade			
Third parties		P765,425,643	P729,945,140
Related parties	12 a	284,419,163	116,338,022
Non-trade		808,890	7,636,207
Others		2,698,015	6,023
	18	P1,053,351,711	P853,925,392

Trade receivables are non-interest-bearing and are generally on a 30 to 90-day credit term.

Non-trade receivables pertain to receivables from suppliers for the reimbursements of expenses made by the Company for brand promotions. These are non-interest-bearing and are generally on a 30-day credit term.

There was no allowance for impairment losses on receivables as at December 31, 2017 and 2016.

6. Inventories

This account consists of:

	Note	2017	2016
At cost:			
Spirits		P1,185,079,637	P1,437,358,278
Wines		76,443,123	35,786,557
Water		1,034,193	1,973,167
	14	P1,262,556,953	P1,475,118,002

Cost of goods sold recognized in profit or loss amounted to P2,767,822,893 and P2,373,019,245 in 2017 and 2016, respectively (see Note 14).

7. Prepaid Expenses and Other Current Assets

This account consists of:

	2017	2016
Advances to suppliers	P238,290,465	P73,521,051
Prepaid expenses:		
Duties and taxes	188,806,480	15,041,788
Other import charges	137,703	5,512
Others	68,300	807,500
	P427,302,948	P89,375,851

Advances to suppliers pertain to partial downpayment made by the Company to suppliers which will be applied against future billings.

8. Property and Equipment

The movements and balances in this account are as follows:

	Transportation and Delivery Equipment	Leasehold Improvements	Office Equipment	Furniture and Fixtures	Total
Cost December 31, 2015 Additions	P2,401,843 2,785,714	P161,200 2,134,029	P980,422 342,892	P1,654,372 105,056	P5,197,837 5,367,691
December 31, 2016 Additions	5,187,557 2,2 01,786	2,295,229	1,323,314 200,482	1,759,428	10,565,528 2,402,268
December 31, 2017	7,389,343	2,295,229	1,523,796	1,759,428	12,967,796
Accumulated Depreciation and Amortization December 31, 2015 Depreciation and amortization	1,562,411 474,163	12,979 586,517	563,288 434,476	1,087,844 355,770	3,226,522 1,850,926
December 31, 2016 Depreciation and amortization	2,036,574 1,382,070	599,498 791,564	997,764 337,176	1,443,614 282,666	5,077,448 2,793,476
December 31, 2017	3,418,644	1,391,060	1,334,940	1,726,280	7,870,924
Net Book Value December 31, 2016	P3,150,983	P1,695,733	P325,550	P315,814	P5,488,080
December 31, 2017	P3,970,699	P904,169	P188,856	P33,148	P5,096,872

Depreciation and amortization expense for the years ended December 31, 2017 and 2016 were charged as part of Operating Expenses.

9. Refundable Deposits

This account consists of:

	Note	2017	2016
Security deposits	15	P1,914,634	P3,168,359
Others		122,819	66,370
	18	P2,037,453	P3,234,729

10. Trade and Other Payables

This account consists of:

	Note	2017	2016
Trade	18	P106,781,808	P448,960,525
Accrued expenses	18	29,663,434	13,079,891
Non-trade	18	24,167,746	120,080,653
Output VAT - net		20,741,783	14,506,988
Statutory obligations		2,102,453	11,373,481
Others	18	260,789	352,393
		P183,718,013	P608,353,931

Trade payables are non-interest-bearing and are generally on a 30 to 60-day payment term.

Accrued expenses consist of accruals for interest, utilities, advertisement and other operating expenses.

Non-trade payables are amounts owed to non-trade suppliers such as manpower agencies, freight companies and other non-trade payment transactions. These are non-interest bearing and are generally on a 30-day payment term.

11. Notes Payable

This account pertains to unsecured, peso-denominated short-term notes from various local banks with maturities of less than one (1) year and bear fixed annual interests of 2.13% and 2.38% in 2017 and 2016. These loans were intended for the Company's working capital requirements to finance inventory purchases.

Interest expense recognized in profit or loss relating to notes payable amounted to P1,791,094 and P4,205,228 for the years ended December 31, 2017 and 2016, respectively.

12. Related Party Transactions

Transactions and account balances with related parties as at and for the years ended December 31 are as follows:

			Transactions	Outstanding Balance			
Category/ Transaction	Year	Ref	During the Year	Receivable	Payable	Terms	Conditions
Parent Company							
 Advances 	2017	12c	Ρ.	P -	P234,000,000	Payable on demand on	Unsecured
	2016	120	234,000,000	•	524,000,000	the second year from the date at receipt	
· Interest expense	2017	10, 12c	5,958,000			Annual interest at 1.8%,	
	2016	10, 12c	11,478,417			payable on a monthly basis	
Management fee	2017	12d	_				
3	2016	12d	70,000,000		67,900,000	Due and demandable	Unsecured
 Dividends 	2017	13	100,000,000		100,000,000	Due and demandable	Unsecured
	2016	13	540,000,000		540,000,000		
Entities under Common							
Control							
 Sales of goods 	2017	5 12a	952,094,114	284,419,163		30 days	Unsecured:
	2016	5, 12a	587,280,749	116,338,022	•	Credit term; non-interest bearing	no impairmer
 Rent expense 	2017	12b	11,133,409		-	Demandable:	Unsecured
,	2016	120	11,097,890		926,220	non-interest bearing	
 Others 	2017					•	
	2016		162,401		162,401	Due and demandable	Unsecured
	2017			P284,419,163	P334,000,000		
	2016			P116,338,022	P1,132,988,621		

- a. In the normal course of business, the Company distributes wines, liquors and water to entities under common control.
- b. The Company entered into lease agreements with an entity under common control for its office space and warehouse (see Notes 15a and 15c).
- c. The Company received cash advances from its Parent Company in a form of promissory notes. These advances earn fixed annual interest rate of 1.8% with maturities of two (2) years.
- d. The Company pays management fee to its Parent Company for the management consultancy and financial services by the Parent Company.

There is no key management compensation since the key management roles are functionally domiciled under Cosco.

Amounts owed by and owed to related parties are to be settled in cash.

13. Equity

Capital Stock

The balances as at December 31, 2017 and 2016 are as follows:

2017			2016
Number of Shares	Amount	Number of Shares	Amount
7,500,000	P750,000,000	2,100,000	P210,000,000
2,100,000 5,400,000	P210,000,000 540,000,000	2,100,000 -	P210,000,000
7,500,000	P750,000,000	2,100,000	P210,000,000
	Number of Shares 7,500,000 2,100,000 5,400,000	Number of Shares Amount 7,500,000 P750,000,000 2,100,000 P210,000,000 5,400,000 540,000,000	Number of Shares Amount Number of Shares 7,500,000 P750,000,000 2,100,000 2,100,000 P210,000,000 2,100,000 5,400,000 540,000,000 -

Ordinary shares carry one vote per share and a right to dividends.

On December 8, 2016, the Company's BOD approved the increase in its authorized capital stock from P210.0 million divided into 2,100,000 shares of common stock to P750.0 million divided into 7,500,000 shares of common stock, both at P100 par value to accommodate the stock dividends declared as discussed below.

On July 5, 2017, the SEC approved the Company's increase in authorized capital stock. Upon approval of the increase in authorized capital stock, the stock dividends amounting to P540,000,000 were applied against the increase in authorized capital stock and the related shares were issued.

Declaration of Dividends

Cash Dividends

On November 28, 2017, the Company's BOD approved the declaration of cash dividends of P13.33 per share or an aggregate amount of P100,000,000, payable to stockholders of record as of the same date.

Stock Dividends

On December 8, 2016, the Company's BOD approved the declaration of stock P257.14 per share or an aggregated amount of dividends of P540,000,000, distributable to stockholders of record as of the same date. Accordingly, the stock dividends declared have been presented as stock dividends distributable in the equity section of the 2016 statement of financial position and statement of changes in equity.

Under the Philippine Corporation Code (the Code), stock corporations are prohibited from retaining surplus profits in excess of 100% of their paid-up capital stock except when justified by any of the reasons mentioned in the code.

As at December 31, 2017, the Company has excess retained earnings amounting to P234,279,425 over its paid-up capital amounting to P750,000,000. These retained earnings will be subjected to yearly cycle of capital structure review wherein management will determine the amount of cash dividends to be declared, subject to statutory approvals and clearances.

14. Cost of Goods Sold

This account consists of:

	Note	2017	2016
Inventory at beginning of year Net purchases		P1,475,118,002 2,555,261,844	P1,612,658,205 2,235,479,042
Total goods available for sale Inventory at end of year	6	4,030,379,846 1,262,556,953	3,848,137,247 1,475,118,002
		P2,767,822,893	P2,373,019,245

15. Lease Agreements

Company as Lessee

- a. The Company entered into a lease agreement with an entity under common control for its office space with an area of 150.84 square meters. The lease is for a period of two (2) years until June 30, 2016. The lease was renewed for another 3 years until June 30, 2019. The lease has an annual escalation rate of 5%. Rent expense amounted to P731,643 and P693,051 in 2017 and 2016, respectively.
- b. The Company entered into a lease agreement with a third party for a warehouse with an area of 3,869 square meters. The lease is for a period of three (3) years commencing on November 1, 2014 until October 31, 2017. The lease agreement was not renewed.
- c. The Company entered into a lease agreement with an entity under common control for a warehouse with an area of 5,770.84 square meters. The lease is for a period of two (2) years commencing on January 1, 2016 until December 31, 2017, renewable upon mutual consent of both parties. Rent expense amounted to P10,387,512 in 2017 and 2016.

The lease payments provides for, among others, security deposits amounting to P1,914,634 and P3,168,359 as at December 31, 2017 and 2016, respectively, which are shown under "Refundable deposits" in the statements of financial position (see Note 9).

Total rent expense on the above-mentioned lease agreements recognized in profit or loss amounted to P15,354,658 and P16,484,343 in 2017 and 2016, respectively.

Future minimum lease under non-cancellable operating leases as at December 31 are as follows:

	2017	2016
Within one year	P749,340	P15,125,406
One year but not more than five years	383,808	1,243,256
	P1,133,148	P16,368,662

16. Retirement Benefits Liability

The Company has an unfunded, noncontributory, defined benefits retirement plan covering all of its regular, full-time employees. Costs are determined in accordance with the actuarial studies made for the plan. Under the plan, the employees are entitled to retirement benefits equivalent to an amount computed based on Republic eAct No. 7641, *Retirement Pay Law*, equivalent to one-half month's salary for every year of service, with six months or more of service considered as one year.

Costs are determined in accordance with the actuarial studies made for the plan. Annual cost is determined using the projected unit credit method. The Company's latest actuarial valuation date is December 31, 2016.

The succeeding table summarize the components of retirement benefits cost under a defined benefits retirement plan recognized in profit or loss and the amount of retirement benefits liability recognized in the statements of financial position.

	2017	2016
Balance at beginning of year	P1,204,996	Р-
Recognized in profit or loss		
Interest cost	64,829	42,374
Current service cost	280,736	280,736
Past service cost	-	840,753
	345,565	1,163,863
Recognized in other comprehensive income		
Actuarial loss (gain) arising from:		
Financial assumptions		(76,283)
Experience adjustments		117,416
		41,133
Balance at end of year	P1,550,561	P1,204,996

The retirement benefits costs is recognized as part of "Salaries and other employee benefits" under Operating Expenses in profit or loss.

The plan exposes the Company to actuarial risks such as interest rate risk, longevity risk and salary risk as follows:

Interest Risk

The present value of the defined benefits obligation is calculated using a discount rate determined by reference to market yields to government bonds. Generally, a decrease in the interest rate of a reference government bonds will increase the plan obligation.

Longevity and Salary Risks

The present value of the defined obligation is calculated by reference to the best estimate of the mortality of the plan participants both during and after their employment and to their future salaries. Consequently, increases in the life expectancy and salary of the plan participants will result in an increase in the plan obligation.

The principal actuarial assumptions (in percentages) used to determine retirement benefits in 2016 are as follows:

Discount rate	5.38%
Future salary increases	3.00%

Assumptions for mortality and disability rates are based on published statistics and mortality and disability tables.

The weighted average duration of defined benefits obligation is 18.31 years as at December 31, 2016.

As at December 31, the reasonably possible changes to one of the relevant actuarial assumptions, while holding all other assumptions constant, would have affected the defined benefits liability by the amounts below:

	2017 Defined Benefit Liability		2016 Defined Benefit Liability	
	1 Percent	1 Percent	1 Percent	1 Percent
	Increase	Decrease	Increase	Decrease
Discount rate	(P98,926)	P67,915	(P194,287)	P241,871
Salary increase rate	62,022	(31,011)	231,511	(190,188)

Although the analysis does not take into account the full distribution of cash flows expected under the plan, it does provide an approximation of the sensitivity of the assumption shown.

It should be noted that in the event a benefit claim arises under that plan, the benefits shall be due and payable from the Company.

Funding Arrangements

The plan is unfunded and noncontributory. Benefit claims under the defined benefits retirement obligation are paid directly by the Company when they become due.

Asset-Liability Matching (ALM)

The Company does not perform any ALM study. The Company has no plan assets to match against liabilities under the retirement obligation.

Maturity analysis of the benefit payments is as follows:

	, -	Contractual Cash Flows	Within 1 Year	Within 1-5 Years	More than 5 Years
Retirement benefits			_		
liability	P1,204,996	P779,807	P -	P -	P779,807

17. Income Taxes

The components of provision for income tax are shown below:

	2017	2016
Current	P171,220,940	P150,261,646
Deferred	(412,784)	254,452
	P170,808,156	P150,516,098

In 2017, the Company opted to apply optional standard deduction (OSD) which is equivalent to 40% of total gross income.

The reconciliation of the provision for income tax computed at the statutory income tax rate and the provision for income tax shown in profit or loss for the years ended December 31 is as follows:

	2017	2016
Income before income tax	P641,575,372	P501,925,926
Provision for income tax at the statutory income tax rate of 30% Additions to (reductions from) income taxes resulting to the tax effects of:	P192,472,611	P150,577,778
Non-deductible expenses	92,368,150	43,307
Derecognition of deferred tax asset	349,159	-
Interest income subjected to final tax	(234,472)	(104,987)
Availment of optional standard deduction	(114,147,292)	
	P170,808,156	P150,516,098

The components of the Company's net deferred income tax liability are as follows:

	2016
Unrealized foreign exchange gain - net	(P761,943)
Retirement benefits liability	361,499
	(P400,444)

The movements of net deferred income tax liability are accounted for as follows:

	2017	2016
Amount charged to profit or loss	(P412,784)	P254,452
Amount charged to OCI relating to remeasurement on defined benefits plan	12,340	(12,340)
Increase (decrease) in net deferred income tax liability	(P400,444)	P242,112

18. Financial Risk and Capital Management Objectives and Policies

Objectives and Policies

The Company's BOD has overall responsibility for the establishment and oversight of the Company's risk management framework. The BOD has delegated to management the responsibility of developing and monitoring the Company's risk management policies.

The Company's risk management policies are established to identify and analyze the risks faced by the Company, to set appropriate risk limits and controls, and to monitor risks and adherence to limits. Risk management policies and systems are reviewed regularly to reflect changes in market conditions and the Company's activities. The Company, through its training and management standards and procedures, aims to develop a disciplined and constructive control environment, in which all employees understand their roles and obligations.

The BOD oversees how management monitors compliance with the Company's risk management policies and procedures and reviews the adequacy of the risk management framework in relation to the risks faced by the Company.

The Company has exposure to the following risks from its use of financial instruments:

- Credit Risk
- Liquidity Risk
- Market Risk

This note presents information about the Company's exposure to each of the above risks, the Company's objectives, policies and processes for measuring and managing risks, and the Company's management of capital.

The Company's overall risk management program seeks to minimize potential adverse effects on the financial performance of the Company. The policies for managing specific risks are summarized below:

Credit Risk

Credit risk represents the risk of loss the Company would incur if credit customers and counterparties fail to perform their contractual obligations. The Company's credit risk arises from the Company's use of its financial assets. Credit risk management involves entering into financial transactions only with counterparties with acceptable credit rating.

The carrying amount of financial assets represents the maximum credit exposure. The maximum exposure to credit risk as at December 31 is as follows:

	Note	2017	2016
Cash in banks and cash			
equivalents	4	P263,509,726	P341,012,740
Trade and other receivables	5	1,053,351,711	853,925,392
Refundable deposits	9	2,037,453	3,234,729
		P1,318,898,890	P1,198,172,861

As at December 31, 2017 and 2016, the aging per class of financial assets is as follows:

	December 31, 2017					
	Neither Past		Past Due			
	Due nor Impaired	1 to 30 Days	31 to 120 Days	More than 120 Days	Impaired	Total
Cash in banks cash equivalents	P263,509,726	Р.	Р.	Р.	ρ.	P263,509,726
Trade and other receivables	833,065,992	184,336,352	35,949,367			1,053,351,711
Refundable deposits	2,037,453					2,037,453
	P1,098,613,171	P184,336,352	P35,949,367	Р.	Р-	P1,318,898,890

			December 3	1,2016		
	Neither Past		Past Due			
		1 to 30	31 to 120	More than		
	Due nor Impaired	Days	Days	120 Days	Impaired	Total
Cash in banks cash equivalents	P341,012,740	р.	Р.	Р.	р.	P341.012.740
Trade and other	F341,012,740		r -	, -		1 341,012,140
receivables	832,478,983	11,019,713	8,469,141	1,957,555		853,925,392
Refundable deposits	3,234,729					3,234,729
	P1,176,726,452	P11,019,713	P8,469,141	P1,957,555	Р.	P1,198,172,861

As at December 31, 2017 and 2016, no allowance for impairment losses on trade and other receivables was recognized.

Based on the historical default rates, the Company believes that, apart from above, no impairment allowance is necessary in respect of trade and other receivables that are past due but not impaired because such accounts relate to customers that have good payment records with the Company. On the other hand, the Company believes that no impairment loss is necessary in respect of other receivables since they are neither past due nor impaired.

The Company's policy is to enter into transactions with a diversity of credit worthy parties to mitigate any significant concentration of credit risk. There is no significant concentration of credit risk within the Company.

As at December 31, 2017 and 2016, the Company does not expect any counterparty, other than trade customers, to fail in meeting its obligations, thus, related risk is deemed to be insignificant.

Credit Risk Concentration. The Company's exposure to credit risk arises from default of counterparty. Generally, the maximum credit risk exposure of receivables is its carrying amount without considering collaterals or credit enhancements, if any. The Company has no significant concentration of credit risk since the Company deals with a large number of customers. The Company does not execute any credit guarantee in favor of any counterparty.

Credit Quality. In monitoring and controlling credit extended to counterparty, the Company adopts a comprehensive credit rating system based on financial and non-financial assessments of its customers. Financial factors being considered comprised of the financial standing of the customer while the non-financial aspects include but are not limited to the assessment of the customer's nature of business, management profile, industry background, payment habit and both present and potential business dealings with the Company.

The credit quality of the Company's financial assets as at December 31, 2017 and 2016 are as follows:

	December 31, 2017			
	Hi g h Grade	Standard Grade	Substandard Grade	Total
Cash in banks and cash equivalents Trade and other	P263,925,726	Р -	Р.	P263,925,726
receivables Refundable deposits		1,040,914,689 2,037,453	12,437,022 -	1,053,351,711 2,037,453
Total	P263,925,726	P1,042,952,142	P12,437,022	1,318,898,890

	December 31, 2016			
	Hi g h Grade	Standard Grade	Substandard Grade	Total
Cash in banks and cash equivalents Trade and other	P341,012,740	Р-	Р -	P341,012,740
receivables Refundable deposits	:	832,478,983 3,234,729	21,446,409 -	853,925,392 3,234,729
Total	P341,012,740	P835,713,712	P21,446,409	P1,198,172,361

High grade receivables pertain to those receivables from clients or customers that consistently pay before the maturity date. Standard grade receivables include those that are collected on their due dates event without an effort from the Company to follow them up. Receivables which are collected on their due dates provided that the Company made a persistent effort to collect them are included under substandard grade receivables.

Liquidity Risk

Liquidity risk is the risk that the Company will not be able to meet its financial obligations as they fall due. The Company manages liquidity risk by maintaining a balance between continuity of funding and flexibility in operations. Treasury controls and procedures are in place to ensure that sufficient cash is maintained to cover daily operational and working capital requirements, as well as capital expenditures and debt service payments. Management closely monitors the Company's future and contingent obligations and sets up required cash reserves as necessary in accordance with internal requirements.

The following are contractual maturities of financial liabilities:

	As at December 31, 2017			
	Carrying Amount	Contractual Cash Flows	1 Year or Less	More than 1 Year
Financial Liabilities				
Trade and other payables*	P160,873,777	P160,873,777	P160,873,777	Р-
Notes payable	700,000,000	706,412,847	706,412,847	-
Advances from Parent				
Company	234,000,000	238,212,000	238,212,000	
Dividends payable	100,000,000	100,000,000	100,000,000	
Total	P1,194,873,777	P1,205,498,624	P1,205,498,624	Р-

^{*}Excluding statutory obligations and Output VAT.

		As at Decemb	er 31, 2016	
	Carrying Amount	Contractual Cash Flows	1 Year or Less	More than 1 Year
Financial Liabilities				
Trade and other payables*	P582,473,462	P582,473,462	P582,473,462	Ρ-
Notes payable	175,000,000	175,396,844	175,396,844	
Advances from Parent				
Company	524,000,000	537,833,500	9,563,000	528,270,500
Total	P1,281,473,462	P1,295,703,806	P767,433,306	P528,270,500

^{*}Excluding statutory obligations and Output VAT.

It is not expected that the cash flows included in the maturity analysis could occur significantly earlier, or at significantly different amounts.

Market Risk

Market risk is the risk that changes in market prices, such as foreign exchange rates, interest rates and other market prices will affect the Company's income or the value of its holdings of financial instruments. The objective of market risk management is to manage and control market risk exposures within acceptable parameters, while optimizing the return. The Company is subject to various risks, including foreign currency risk and interest rate risk.

Interest Rate Risk

The Company's interest rate risk management policy centers on reducing the Company's exposure to changes in interest rates. Exposure to changes in market interest rates relate primarily to the Company's cash in banks and notes payable.

As at December 31, 2017 and 2016, the interest rate profile of the Company's interest-bearing financial instruments is as follows:

	Note	2017	2016
Fixed Rate Financial Instruments Financial Asset			
Cash in banks	5	P263,509,726	P176,012,740
Financial Liabilities			
Advances from Parent Company	13c	(234,000,000)	(524,000,000)
Notes payable	12	(700,000,000)	(175,000,000)
		(934,000,000)	(699,000,000)
		(P670,490,274)	(P522,987,260)

The Company does not account for any fixed rate financial assets and financial liabilities at FVPL. Therefore, a change in interest rates at the reporting date would not affect profit or loss.

Foreign Currency Risk

Foreign currency risk is the risk that the fair value or future cash flows of a financial instrument will fluctuate because of changes in foreign exchange rates. The Company's exposure to foreign currency risk relates primarily to the Company's foreign currency-denominated monetary assets and liabilities. The currencies in which these transactions are primarily denominated are United States dollar (USD), Singaporean dollar (SGD) and Euro (EUR).

The following table shows the Company's foreign currency-denominated monetary assets and liabilities and their Philippine peso (PHP) equivalents as at December 31:

	December 31, 2017			
				PHP
	USD	SGD	EUR	Equivalent
Foreign currency - denominated monetary assets				
Cash	206,431			10,307,120
Trade receivables	3,289,798			164,259,589
	3,496,229		•	174,566,709
Foreign currency - denominated monetary liabilities		25.400	466 700	20 440 740
Trade payable		35,406	466,798	29,148,710
Net foreign currency - denominated monetary assets (liabilities)	3,496,229	(35,406)	(466,798)	145,417,999
	December 31, 2016			
	USD	SGD	EUR	PHP Equivalent
Foreign currency - denominated monetary assets				
Cash	795,866		-	39,644,478
Trade receivables	1,902,890		-	94,788,655
	2,698,756		•	134,433,133
Foreign currency - denominated monetary liabilities				
Trade payable		51,417	1,679,588	88,836,883
Net foreign currency - denominated monetary assets (liabilities)	2,698,756	(51,417)	(1,679,588)	45,596,250

In translating the foreign currency-denominated monetary assets and liabilities into Philippine peso amounts, the significant exchange rates applied are as follows:

	2017	2016
USD	49.93	49.81
SGD	37.32	34.35
EUR	59.61	51.84

The following table demonstrates sensitivity of cash flows due to changes in foreign exchange rates with all variables held constant.

	De	December 31, 2017	
	Percentage Increase In Foreign Exchange Rates	Effect in Income before Income Tax	
USD	5%	P6,109,835 increase	
SGD	7%	64,751 decrease	
EUR	9%	1,753,117 decrease	

	Dec	December 31, 2016	
	Percentage Increase in Foreign Exchange Rates	Effect in Income before Income Tax	
USD	1%	P941,032 increase	
SGD	5%	61,823 decrease	
EUR	3%	1,828,481 decrease	

Changes in foreign exchange rates are based on the average of the banks' forecasted closing exchange rates during the first quarter of the following calendar year. A movement in the opposite direction would increase/decrease income before income tax by the same amount, on the basis that all other variables remains constant.

Capital Risk Management

The Company's objectives, when managing capital, are to increase the value of stockholders' investment and maintain high growth by applying free cash flows to selective investments that would further the Company's worth. The Company sets strategies with the objective of establishing a versatile and resourceful financial management and capital structure.

The Company defines capital as paid-in capital stock and retained earnings.

There were no changes in the Company's approach to capital management during the year.

The Chief Financial Officer has the overall responsibility for monitoring of capital in proportion to risk. Profiles for capital ratios are set in the light of changes in the Company's external environment and the risks underlying the Company's business operations and industry.

The Company is not subject to externally-imposed capital requirements.

19. Fair Values of Financial Instruments

Cash and Cash Equivalents, Trade and Other Receivables, Trade and Other Payables, Notes Payable and Dividends Payable

The carrying amounts approximate fair values primarily due to the relatively short-term maturities of these financial instruments.

Refundable Deposits and Advances from Parent Company

The carrying amount of refundable deposit approximates its fair values as the impact of discounting is not significant.

20. Reconciliation of Movements of Liabilities to Cash Flows Arising from Financing Activities

The reconciliation of movements of liabilities to cash flows arising from financing activities in 2017 are as follow:

	Notes Payable	Accrued interests	Advances from a Related Party	Dividends Payable	Total
Balance at beginning of year	P175,000,000	Р.	524,000,000	Р.	P699,000,000
Cash flow from financing activities					
Proceeds from availment of					
notes payable	700, 000,000	•	•		700,000,000
Payment of principal	(175, 000,000)	•	(290,000,000)		(465,000,000)
Interest expense	•	7,749,094			7,749,094
Interest paid		(6,808,362)			(6,808,362)
Dividends paid				100,000,000	100,000,000
	525,000,000	940,732	(290,000,000)	100,000,000	335,940,732
Balance at end of year	P700,000,000	P940,732	P234,000,000	P100,000,000	P1,034,940,732

21. Supplementary Information Required by the Bureau of Internal Revenue (BIR) Based on Revenue Regulations No.15-2010

In addition to the disclosures mandated under PFRS, and such other standards and/or conventions as may be adopted, companies are required by the BIR to provide in the notes to the financial statements, certain supplementary information for the taxable year. The amounts relating to such supplementary information may not necessarily be the same with those amounts disclosed in the financial statements which were prepared in accordance with PFRS. The following are the tax supplementary information required for the taxable year ended December 31, 2017:

A. VAT

Output VAT	P428,690,826
Account title used:	
Basis of the Output VAT:	
Vatable sales	P3,572,423,554
Zero-rated sales	75,493,675
	P3,647,917,229

Input VAT Beginning of the year Current year's domestic purchases: a. Goods other than capital goods b. Services lodged under other accounts VAT on importations Claims for tax credit/refund and other adjustments Balance at the end of the year Customs Duties and Tariff Fees: Landed cost of imports Customs duties paid or accrued Excise Taxes Imported excisable items: a. Spirits b. Wines Documentary Stamp Tax Documentary stamp tax paid during the year	P - 90,196,676 14,647,677 229,143,168 (333,987,521) P - P1,909,526,399 125,698,938 P2,035,225,337 P520,619,760 38,928,982 P559,548,742
Current year's domestic purchases: a. Goods other than capital goods b. Services lodged under other accounts VAT on importations Claims for tax credit/refund and other adjustments Balance at the end of the year Customs Duties and Tariff Fees: Landed cost of imports Customs duties paid or accrued Excise Taxes Imported excisable items: a. Spirits b. Wines Documentary Stamp Tax	90,196,676 14,647,677 229,143,168 (333,987,521) P - P1,909,526,399 125,698,938 P2,035,225,337
a. Goods other than capital goods b. Services lodged under other accounts VAT on importations Claims for tax credit/refund and other adjustments Balance at the end of the year Customs Duties and Tariff Fees: Landed cost of imports Customs duties paid or accrued Excise Taxes Imported excisable items: a. Spirits b. Wines Documentary Stamp Tax	14,647,677 229,143,168 (333,987,521 P - P1,909,526,399 125,698,938 P2,035,225,337 P520,619,760 38,928,982
b. Services lodged under other accounts VAT on importations Claims for tax credit/refund and other adjustments Balance at the end of the year Customs Duties and Tariff Fees: Landed cost of imports Customs duties paid or accrued Excise Taxes Imported excisable items: a. Spirits b. Wines Documentary Stamp Tax	14,647,677 229,143,168 (333,987,521 P - P1,909,526,399 125,698,938 P2,035,225,337 P520,619,760 38,928,982
VAT on importations Claims for tax credit/refund and other adjustments Balance at the end of the year Customs Duties and Tariff Fees: Landed cost of imports Customs duties paid or accrued Excise Taxes Imported excisable items: a. Spirits b. Wines Documentary Stamp Tax	229,143,168 (333,987,521 P - P1,909,526,399 125,698,938 P2,035,225,337
Claims for tax credit/refund and other adjustments Balance at the end of the year Customs Duties and Tariff Fees: Landed cost of imports Customs duties paid or accrued Excise Taxes Imported excisable items: a. Spirits b. Wines Documentary Stamp Tax	P1,909,526,399 125,698,938 P2,035,225,337
Balance at the end of the year Customs Duties and Tariff Fees: Landed cost of imports Customs duties paid or accrued Excise Taxes Imported excisable items: a. Spirits b. Wines Documentary Stamp Tax	P - P1,909,526,399 125,698,938 P2,035,225,337 P520,619,760 38,928,982
Customs Duties and Tariff Fees: Landed cost of imports Customs duties paid or accrued Excise Taxes Imported excisable items: a. Spirits b. Wines Documentary Stamp Tax	P1,909,526,399 125,698,938 P2,035,225,337 P520,619,760 38,928,982
Customs duties paid or accrued Excise Taxes Imported excisable items:	125,698,938 P2,035,225,337 P520,619,760 38,928,982
Customs duties paid or accrued Excise Taxes Imported excisable items:	125,698,938 P2,035,225,337 P520,619,760 38,928,982
Excise Taxes Imported excisable items: a. Spirits b. Wines Documentary Stamp Tax	P2,035,225,337 P520,619,760 38,928,982
Imported excisable items: a. Spirits b. Wines Documentary Stamp Tax	P520,619,760 38,928,982
Imported excisable items: a. Spirits b. Wines Documentary Stamp Tax	38,928,982
a. Spirits b. Wines Documentary Stamp Tax	38,928,982
b. Wines Documentary Stamp Tax	38,928,982
Documentary Stamp Tax	
	P559,548,742
recognized under "Taxes and licenses" account under Operating Expenses	
	D0 700 606
On issuance of shares of stocks	P2,700,000
On loan instruments On others	1,158,055 886,895
Officialis	P4,744,950
Withholding Taxes	
Tax on compensation and benefits	P1,990,533
Creditable withholding taxes	12,058,081
All Other Taxes (Local and National)	
Other taxes paid during the year recognized under "Taxes and licenses" account under Operating	
Expenses	
License and permit fees Others	P3,455,897 1,289,921
	P4,745,818

G. Tax Cases and Assessment

As at December 31, 2017, the Company has no pending tax cases nor has received tax assessments notices from the BIR.

Information on tariff fees, paid or accrued, are not applicable since the Company did not enter into transaction which will result to payment or accrual of such taxes.



R.G. Manabat & Co. The KPMG Center, 9/F 6787 Avala Avenue, Makati City

Philippines 1226

+63 (2) 885 7000

Fax Internet

Telephone

+63 (2) 894 1985

Email

www.kpmg.com.ph ph-inquiry@kpmg.com.ph

REPORT OF INDEPENDENT AUDITORS ON SUPPLEMENTARY INFORMATION

The Board of Directors and Stockholders Montosco, Inc. 1501 Federal Tower, Dasmariñas Street Binondo, Manila

We have audited, in accordance with Philippine Standards on Auditing, the accompanying financial statements of Montosco, Inc. (the "Company"), a wholly-owned subsidiary of Cosco Capital, Inc., as at and for the years ended December 31, 2017 and 2016, and have issued our report dated April 26, 2018.

Our audit was made for the purpose of forming an opinion on the financial statements of the Company taken as a whole. Supplementary information included in the following accompanying additional components is the responsibility of the Company's management:

- Schedule of Philippine Financial Reporting Standards and Interpretations; and
- Reconciliation of Retained Earnings Available for Dividend Declaration.

This supplementary information is presented for purposes of complying with the Securities Regulation Code Rule 68, As Amended, and are not a required part of the basic financial statements. Such supplementary information have been subjected to the auditing procedures applied in the audit of the basic financial statements and, in our opinion, are fairly stated, in all material respects, in relation to the basic financial statements taken as a whole.

R.G. MANABAT & CO.

Maria Orline C. The MARIA ARLEENE C. Y Partner

CPA License No. 0108855

Tax Identification No. 225-068-761

BIR Accreditation No. 08-002511-041-2018

Issued February 6, 2018, valid until February 5, 2021

PTR No. 6615158MD

Issued January 3, 2018 at Makati City

April 26, 2018

Makati City, Metro Manila

MONTOSCO, INC.

INTERPRET	FINANGIAL REPORTING STANDARDS AND IATIONS LOT December 31, 2017	Adopted	Not Adopted	Not Applicable
Statements	Framework Phase A: Objectives and qualitative	1		
PFRSs Prac	ctice Statement Management Commentary			1
Philippine F	Financial Reporting Standards			3,-10
PFRS 1 (Revised)	First-time Adoption of Philippine Financial Reporting Standards			1
	Amendments to PFRS 1 and PAS 27: Cost of an Investment in a Subsidiary, Jointly Controlled Entity or Associate			1
	Amendments to PFRS 1: Additional Exemptions for First-time Adopters			1
	Amendment to PFRS 1: Limited Exemption from Comparative PFRS 7 Disclosures for First-time Adopters			1
	Amendments to PFRS 1: Severe Hyperinflation and Removal of Fixed Date for First-time Adopters			1
	Amendments to PFRS 1: Government Loans			1
	Annual Improvements to PFRSs 2009 - 2011 Cycle: First- time Adoption of Philippine Financial Reporting Standards - Repeated Application of PFRS 1			1
	Annual Improvements to PFRSs 2009 - 2011 Cycle: Borrowing Cost Exemption			1
	Annual Improvements to PFRSs 2011 - 2013 Cycle: PFRS version that a first-time adopter can apply			1
	Annual Improvements to PFRSs 2014 - 2016 Cycle: Deletion of short-term exemptions for first-time adopters		1	
PFRS 2	Share-based Payment			1
	Amendments to PFRS 2: Vesting Conditions and Cancellations			1
	Amendments to PFRS 2: Group Cash-settled Share-based Payment Transactions			1
	Annual Improvements to PFRSs 2010 - 2012 Cycle: Meaning of 'vesting condition'			1
	Amendments to PFRS 2: Classification and Measurement of Share-based Payment Transactions		1	
PFRS 3	Business Combinations			1
(Revised)	Annual Improvements to PFRSs 2010 - 2012 Cycle: Classification and measurement of contingent consideration			1
	Annual Improvements to PFRSs 2011 - 2013 Cycle: Scope exclusion for the formation of joint arrangements			1
PFRS 4	Insurance Contracts			1
	Amendments to PAS 39 and PFRS 4: Financial Guarantee Contracts			1
	Amendments to PFRS 4: Applying PFRS 9, Financial Instruments with PFRS 4, Insurance Contracts		1	

INTERPRE	E FINANCIAL REPORTING STANDARDS AND TATIONS: SOF December 31, 2017	Adopted	Not Adopted	Not Applicable
PFRS 5	Non-current Assets Held for Sale and Discontinued Operations			1
	Annual Improvements to PFRSs 2012 - 2014 Cycle: Changes in method for disposal			1
PFRS 6	Exploration for and Evaluation of Mineral Resources			1
PFRS 7	Financial Instruments: Disclosures	1		
	Amendments to PFRS 7: Transition	1		
	Amendments to PAS 39 and PFRS 7: Reclassification of Financial Assets			1
	Amendments to PAS 39 and PFRS 7: Reclassification of Financial Assets - Effective Date and Transition			1
	Amendments to PFRS 7: Improving Disclosures about Financial Instruments	1		
	Amendments to PFRS 7: Disclosures - Transfers of Financial Assets			1
	Amendments to PFRS 7: Disclosures - Offsetting Financial Assets and Financial Liabilities	1		
	Amendments to PFRS 7: Mandatory Effective Date of PFRS 9 and Transition Disclosures	1		
	Annual Improvements to PFRSs 2012 - 2014 Cycle: 'Continuing involvement' for servicing contracts			1
	Annual Improvements to PFRSs 2012 - 2014 Cycle: Offsetting disclosures in condensed interim financial statements			1
PFRS 8	Operating Segments			1
	Annual Improvements to PFRSs 2010 - 2012 Cycle: Disclosures on the aggregation of operating segments			1
PFRS 9	Financial Instruments		1	
	Amendments to PFRS 9: Prepayment Features with Negative Compensation		1	
PFRS 10	Consolidated Financial Statements			1
	Amendments to PFRS 10, PFRS 11, and PFRS 12: Consolidated Financial Statements, Joint Arrangements and Disclosure of Interests in Other Entities: Transition Guidance			1
	Amendments to PFRS 10, PFRS 12, and PAS 27 (2011): Investment Entities			₹.
	Amendments to PFRS 10 and PAS 28: Sale or Contribution of Assets between an Investor and its Associate or Joint Venture		1	
	Amendments to PFRS 10, PFRS 12 and PAS 28: Investment Entities: Applying the Consolidation Exception			1
PFRS 11	Joint Arrangements			1
	Amendments to PFRS 10, PFRS 11, and PFRS 12: Consolidated Financial Statements, Joint Arrangements and Disclosure of Interests in Other Entities: Transition Guidance			1
	Amendments to PFRS 11: Accounting for Acquisitions of Interests in Joint Operations			1

INTERPRE	FINANCIAL REFORMING STANDARDS AND IANIONS FOI December 31, 2017	Adopted	ीर्जा अव्रक्षाक्ष	्रम् अक्षांस्य
PFRS 12	Disclosure of Interests in Other Entities			1
	Amendments to PFRS 10, PFRS 11, and PFRS 12: Consolidated Financial Statements, Joint Arrangements and Disclosure of Interests in Other Entities: Transition Guidance			1
	Amendments to PFRS 10, PFRS 12, and PAS 27 (2011): Investment Entities			1
	Amendments to PFRS 10, PFRS 12 and PAS 28: Investment Entities: Applying the Consolidation Exception			1
	Annual Improvements to PFRSs 2014 - 2016 Cycle: Clarification of the scope of the standard			1
PFRS 13	Fair Value Measurement	1		
	Annual Improvements to PFRSs 2010 - 2012 Cycle: Measurement of short-term receivables and payables	1		
	Annual Improvements to PFRSs 2011 - 2013 Cycle: Scope of portfolio exception			1
PFRS 14	Regulatory Deferral Accounts			1
PFRS 15	Revenue from Contracts with Customers		1	
PFRS 16	Leases		1	
Philippine /	Accounting Standards			
PAS 1	Presentation of Financial Statements	1		
(Revised)	Amendment to PAS 1: Capital Disclosures	1		
	Amendments to PAS 32 and PAS 1: Puttable Financial Instruments and Obligations Arising on Liquidation			1
	Amendments to PAS 1: Presentation of Items of Other Comprehensive Income	1		
	Annual Improvements to PFRSs 2009 - 2011 Cycle: Presentation of Financial Statements - Comparative Information beyond Minimum Requirements	1		
	Annual Improvements to PFRSs 2009 - 2011 Cycle: Presentation of the Opening Statement of Financial Position and Related Notes	1		
	Amendments to PAS 1: Disclosure Initiative	1		
PAS 2	Inventories	1		
PAS 7	Statement of Cash Flows	1		
	Amendments to PAS 7: Disclosure Initiative	1		
PAS 8	Accounting Policies, Changes in Accounting Estimates and Errors	1		
PAS 10	Events after the Reporting Period	1		
PAS 11	Construction Contracts			1
PAS 12	Income Taxes	1		
	Amendment to PAS 12: Deferred Tax: Recovery of Underlying Assets			1
	Amendments to PAS 12: Recognition of Deferred Tax Assets for Unrealized Losses			1

INTERPRET	FINANCIAL REPORTING STANDARDS AND ATIONS of December 31, 2017	Adopted	(NO) Adopted	Not Applicable
PAS 16	Property, Plant and Equipment	1		
	Annual Improvements to PFRSs 2009 - 2011 Cycle: Property, Plant and Equipment - Classification of Servicing Equipment			1
	Annual Improvements to PFRSs 2010 - 2012 Cycle: Restatement of accumulated depreciation (amortization) on revaluation (Amendments to PAS 16 and PAS 38)			1
	Amendments to PAS 16 and PAS 38: Clarification of Acceptable Methods of Depreciation and Amortization			1
	Amendments to PAS 16 and PAS 41: Agriculture: Bearer Plants			1
PAS 17	Leases	1		
PAS 18	Revenue	1		
PAS 19	Employee Benefits	1		
(Amended)	Amendments to PAS 19: Defined Benefit Plans: Employee Contributions			1
	Annual Improvements to PFRSs 2012 - 2014 Cycle: Discount rate in a regional market sharing the same currency - e.g. the Eurozone			1
PAS 20	Accounting for Government Grants and Disclosure of Government Assistance			1
PAS 21	The Effects of Changes in Foreign Exchange Rates	1		
	Amendment: Net Investment in a Foreign Operation			1
PAS 23 (Revised)	Borrowing Costs	1		
PAS 24	Related Party Disclosures	1		
(Revised)	Annual Improvements to PFRSs 2010 - 2012 Cycle: Definition of 'related party'	1		
PAS 26	Accounting and Reporting by Retirement Benefit Plans	1		
PAS 27	Separate Financial Statements			1
(Amended)	Amendments to PFRS 10, PFRS 12, and PAS 27 (2011): Investment Entities			1
	Amendments to PAS 27: Equity Method in Separate Financial Statements			1
PAS 28	Investments in Associates and Joint Ventures			1
(Amended)	Amendments to PFRS 10 and PAS 28: Sale or Contribution of Assets between an Investor and its Associate or Joint Venture		1	
	Amendments to PFRS 10, PFRS 12 and PAS 28: Investment Entities: Applying the Consolidation Exception			1
	Annual Improvements to PFRSs 2014 - 2016 Cycle: Measuring an associate or joint venture at fair value		1	
	Amendments to PAS 28: Long-term Interests in Associates and Joint Ventures		1	
PAS 29	Financial Reporting in Hyperinflationary Economies			1

INTERPRE	E FINANCIAL REPORTING STANDARDS AND MATIONS S of December 31, 2017	Adapted	Not Adopted	Not Applicable
PAS 32	Financial Instruments: Disclosure and Presentation	1		
	Amendments to PAS 32 and PAS 1: Puttable Financial Instruments and Obligations Arising on Liquidation			1
	Amendment to PAS 32: Classification of Rights Issues			1
	Amendments to PAS 32: Offsetting Financial Assets and Financial Liabilities	1		
	Annual Improvements to PFRSs 2009 - 2011 Cycle: Financial Instruments Presentation - Income Tax Consequences of Distributions			1
PAS 33	Earnings per Share			1
PAS 34	Interim Financial Reporting			1
	Annual Improvements to PFRSs 2009 - 2011 Cycle: Interim Financial Reporting - Segment Assets and Liabilities			1
	Annual Improvements to PFRSs 2012 - 2014 Cycle: Disclosure of information "elsewhere in the interim financial report'			1
PAS 36	Impairment of Assets	✓		
	Amendments to PAS 36: Recoverable Amount Disclosures for Non-Financial Assets			1
PAS 37	Provisions, Contingent Liabilities and Contingent Assets	1		
PAS 38	Intangible Assets			1
	Annual Improvements to PFRSs 2010 - 2012 Cycle: Restatement of accumulated depreciation (amortization) on revaluation (Amendments to PAS 16 and PAS 38)			1
	Amendments to PAS 16 and PAS 38: Clarification of Acceptable Methods of Depreciation and Amortization			1
PAS 39	Financial Instruments: Recognition and Measurement	1		
	Amendments to PAS 39: Transition and Initial Recognition of Financial Assets and Financial Liabilities			1
	Amendments to PAS 39: Cash Flow Hedge Accounting of Forecast Intragroup Transactions			1
	Amendments to PAS 39: The Fair Value Option			1
	Amendments to PAS 39 and PFRS 4: Financial Guarantee Contracts			1
	Amendments to PAS 39 and PFRS 7: Reclassification of Financial Assets			1
	Amendments to PAS 39 and PFRS 7: Reclassification of Financial Assets - Effective Date and Transition			1
	Amendments to Philippine Interpretation IFRIC-9 and PAS 39: Embedded Derivatives			1
	Amendment to PAS 39: Eligible Hedged Items			1
	Amendment to PAS 39: Novation of Derivatives and Continuation of Hedge Accounting			1
PAS 40	Investment Property			1
	Annual Improvements to PFRSs 2011 - 2013 Cycle: Inter- relationship of PFRS 3 and PAS 40 (Amendment to PAS 40)			1
	Amendments to PAS 40: Transfers of Investment Property		1	

INTERPRE	EFINANCIAL REPORTING STANDARDS AND TATIONS 5 of December 31, 2017	Adopted	Not Adopted	Not Applicable
PAS 41	Agriculture		And the second of the second	1
	Amendments to PAS 16 and PAS 41: Agriculture: Bearer Plants			1
Philippine	Interpretations			
IFRIC 1	Changes in Existing Decommissioning, Restoration and Similar Liabilities			1
IFRIC 2	Members' Share in Co-operative Entities and Similar Instruments			1
IFRIC 4	Determining Whether an Arrangement Contains a Lease	1		
IFRIC 5	Rights to Interests arising from Decommissioning, Restoration and Environmental Rehabilitation Funds			1
IFRIC 6	Liabilities arising from Participating in a Specific Market - Waste Electrical and Electronic Equipment			1
IFRIC 7	Applying the Restatement Approach under PAS 29 Financial Reporting in Hyperinflationary Economies			1
IFRIC 9	Reassessment of Embedded Derivatives			1
	Amendments to Philippine Interpretation IFRIC-9 and PAS 39: Embedded Derivatives			1
IFRIC 10	Interim Financial Reporting and Impairment			1
IFRIC 12	Service Concession Arrangements			1
IFRIC 13	Customer Loyalty Programmes			1
IFRIC 14	PAS 19 - The Limit on a Defined Benefit Asset, Minimum Funding Requirements and their Interaction			1
	Amendments to Philippine Interpretations IFRIC- 14, Prepayments of a Minimum Funding Requirement			1
IFRIC 16	Hedges of a Net Investment in a Foreign Operation			1
IFRIC 17	Distributions of Non-cash Assets to Owners			1
IFRIC 18	Transfers of Assets from Customers			1
IFRIC 19	Extinguishing Financial Liabilities with Equity Instruments			1
IFRIC 20	Stripping Costs in the Production Phase of a Surface Mine			1
IFRIC 21	Levies			1
IFRIC 22	Foreign Currency Transactions and Advance Consideration		1	
IFRIC 23	Uncertainty over Income Tax Treatments		1	
SIC-7	Introduction of the Euro			1
SIC-10	Government Assistance - No Specific Relation to Operating Activities			1
SIC-15	Operating Leases - Incentives			1
SIC-25	Income Taxes - Changes in the Tax Status of an Entity or its Shareholders			1
SIC-27	Evaluating the Substance of Transactions Involving the Legal Form of a Lease			1
SIC-29	Service Concession Arrangements: Disclosures.			1
SIC-31	Revenue - Barter Transactions Involving Advertising Services			1
SIC-32	Intangible Assets - Web Site Costs			1

INTERPRE	FINANCIAL REPORTING STANDARDS AND TATIONS S TOT December 31, 2017	Adopted	Noi Adoptija	Amblicable
Philippine I	nterpretations Committee Questions and Answers			
PIC Q&A 2006-01	PAS 18, Appendix, paragraph 9 - Revenue recognition for sales of property units under pre-completion contracts			1
PIC Q&A 2006-02	PAS 27.10(d) - Clarification of criteria for exemption from presenting consolidated financial statements			1
PIC Q&A 2007-01- Revised	PAS 1.103(a) - Basis of preparation of financial statements if an entity has not applied PFRSs in full			1
PIC Q&A 2007-02	PAS 20.24.37 and PAS 39.43 - Accounting for government loans with low interest rates [see PIC Q&A No. 2008-02]			✓
PIC Q&A 2007-03	PAS 40.27 - Valuation of bank real and other properties acquired (ROPA)			1
PIC Q&A 2007-04	PAS 101.7 - Application of criteria for a qualifying NPAE			1
PIC Q&A 2008-01- Revised	PAS 19.78 - Rate used in discounting post-employment benefit obligations	1		
PIC Q&A 2008-02	PAS 20.43 - Accounting for government loans with low interest rates under the amendments to PAS 20			1
PIC Q&A 2009-01	Framework.23 and PAS 1.23 - Financial statements prepared on a basis other than going concern			1
PIC Q&A 2009-02	PAS 39.AG71-72 - Rate used in determining the fair value of government securities in the Philippines			1
PIC Q&A 2010-01	PAS 39.AG71-72 - Rate used in determining the fair value of government securities in the Philippines			1
PIC Q&A 2010-02	PAS 1R.16 - Basis of preparation of financial statements	1		
PIC Q&A 2010-03	PAS 1 Presentation of Financial Statements - Current/non- current classification of a callable term loan			1
PIC Q&A 2011-01	PAS 1.10(f) - Requirements for a Third Statement of Financial Position			1
PIC Q&A 2011-02	PFRS 3.2 - Common Control Business Combinations			1
PIC Q&A 2011-03	Accounting for Inter-company Loans	1		
PIC Q&A 2011-04	PAS 32.37-38 - Costs of Public Offering of Shares			1
PIC Q&A 2011-05	PFRS 1.D1-D8 - Fair Value or Revaluation as Deemed Cost			1
PIC Q&A 2011-06	PFRS 3, Business Combinations (2008), and PAS 40, Investment Property - Acquisition of Investment properties - asset acquisition or business combination?			1
PIC Q&A 2012-01	PFRS 3.2 - Application of the Pooling of Interests Method for Business Combinations of Entities Under Common Control in Consolidated Financial Statements			1
PIC Q&A 2012-02	Cost of a New Building Constructed on the Site of a Previous Building			1
PIC Q&A 2013-01	Applicability of SMEIG Final Q&As on the Application of IFRS for SMEs to Philippine SMEs			1
PIC Q&A 2013-02	Conforming Changes to PIC Q&As - Cycle 2013			1

INTERPRET	FINANCIAL REPORTING SYANDARDS AND ATTONS: of December 31, 2017.	Adopted	Not Adopted	Nor Applicable
PIC Q&A 2013-03 (Revised)	PAS 19 - Accounting for Employee Benefits under a Defined Contribution Plan subject to Requirements of Republic Act (RA) 7641, The Philippine Retirement Law			~
PIC Q&A 2015-01	Conforming Changes to PIC Q&As - Cycle 2015	1		
PIC Q&A 2016-01	Conforming Changes to PIC Q&As - Cycle 2016	1		
PIC Q&A 2016-02	PAS 32 and PAS 38 - Accounting Treatment of Club Shares Held by an Entity			1
PIC Q&A 2016-04	Application of PFRS 15 "Revenue from Contracts with Customers" on Sale of Residential Properties under Pre-Completion Contracts			1
PIC Q&A 2017-01	Conforming Changes to PIC Q&As - Cycle 2017	1		
PIC Q&A 2017-02	PAS 2 and PAS 16 - Capitalization of operating lease cost as part of construction costs of a building			1
PIC Q&A 2017-03	PAS 28 - Elimination of profits and losses resulting from transactions between associates and/or joint ventures			1
PIC Q&A 2017-04	PAS 24 - Related party relationships between parents, subsidiary, associate and non-controlling shareholder	1		
PIC Q&A 2017-05	PFRS 7 - Frequently asked questions on the disclosure requirements of financial instruments under PFRS 7, Financial Instruments: Disclosures	1		
PIC Q&A 2017-06	PAS 2, 16 and 40 - Accounting for Collector's Items			1
PIC Q&A 2017-07	PFRS 10 - Accounting for reciprocal holdings in associates and joint ventures			1
PIC Q&A 2017-08	PFRS 10 - Requirement to prepare consolidated financial statements where an entity disposes of its single investment in a subsidiary, associate or joint venture			1
PIC Q&A 2017-09	PAS 17 and Philippine Interpretation SIC-15 - Accounting for payments between and among lessors and lessees			1
PIC Q&A 2017-10	PAS 40 - Separation of property and classification as investment property			1
PIC Q&A 2017-11	PFRS 10 and PAS 32 - Transaction costs incurred to acquire outstanding non-controlling interest or to sell non-controlling interest without a loss of control			1
PIC Q&A 2017-12	Subsequent Treatment of Equity Component Arising from Intercompany Loans			1
PIC Q&A 2018-01	Voluntary changes in accounting policy			1
PIC Q&A 2018-02	Non-controlling interests and goodwill impairment test			1
PIC Q&A 2018-03	Fair value of PPE and depreciated replacement cost			~
PIC Q&A 2018-04	Inability to measure fair value reliably for biological assets within the scope of PAS 41			1
PIC Q&A 2018-05	Maintenance requirement of an asset held under lease			1
PIC Q&A 2018-06	Cost of investment in subsidiaries in SFS when pooling is applied			1

INTERPRE	E FINANCIAL REPORTING STANDARDS AND TATIONS s of December 31, 2017	Adopted	Noi Adopted	Modeline Modeline
PIC Q&A 2018-07	Cost of an associate, joint venture, or subsidiary in separate financial statements			1
PIC Q&A 2018-08	Accounting for the acquisition of non-wholly owned subsidiary that is not a business			1
PIC Q&A 2018-09	Classification of deposits and progress payments as monetary or non-monetary items			1
PIC Q&A 2018-10	Scope of disclosure of inventory write-down			1

Legend:

Adopted - means a particular standard or interpretation is relevant to the operations of the entity (even if it has no effect or no material effect on the financial statements), for which there may be a related particular accounting policy made in the financial statements and/or there are current transactions the amounts or balances of which are disclosed on the face or in the notes of the financial statements.

Not Adopted - means a particular standard or interpretation is effective but the entity did not adopt it due to either of these two reasons: 1) The entity has deviated or departed from the requirements of such standard or interpretation; or 2) The standard provides for an option to early adopt it but the entity decided otherwise.

Not Applicable - means the standard or interpretation is not relevant at all to the operations of the entity.

MONTOSCO, INC.

1501 Federal Tower, Dasmariñas Street, Binondo, Manila SCHEDULE OF RECONCILIATION OF RETAINED EARNINGS AVAILABLE FOR DIVIDEND DECLARATION DECEMBER 31, 2017

Unappropriated Retained Earnings, beginning Adjustment in previous year's reconciliation: Unrealized foreign exchange gain - net (except		P613,512,209
those attributable to cash and cash equivalents)		(6,391,070)
Unappropriated Retained Earnings, as adjusted, beginning		607,121,139
Net Income based on the face of audited financial statements	P470,767,216	÷
Less: Non-actual income Unrealized foreign exchange gain - net (except those attributable to cash and cash equivalents)	3,039,781	
Net Income Actual/Realized		473,806,997
Less: Dividend declaration during the year		100,000,000
Unappropriated Retained Earnings, as adjusted, ending		P980,928,136





REPUBLIC OF THE PHILIPPINES

SECURITIES AND EXCHANGE COMMISSION

Ground Floor. Secretariat Building, PICC City Of Pasay, Metro Manila

COMPANY REG. NO. CS201002286

CERTIFICATE OF FILING OF AMENDED ARTICLES OF INCORPORATION

KNOW ALL PERSONS BY THESE PRESENTS:

This is to certify that the amended articles of incorporation of the

MERITUS PRIME DISTRIBUTIONS, INC.

(Amending Article HI thereof)

copy annexed, adopted on September 14, 2018 by majority vote of the Board of Directors and by the vote of the stockholders owning or representing at least two-thirds of the outstanding capital stock, and certified under oath by the Corporate Secretary and a majority of the Board of Directors of the corporation was approved by the Commission on this date pursuant to the provision of Section 16 of the Corporation Code of the Philippines, Batas Pambansa Blg. 68, approved on May 1, 1980, and copies thereof are filed with the Commission.

Unless this corporation obtains or already has obtained the appropriate Secondary License from this Commission, this Certificate does not authorize it to undertake business activities requiring a Secondary License from this Commission such as, but not limited to acting as: broker or dealer in securities, government securities eligible dealer (GSED), investment adviser of an investment company, close-end or open-end investment company, investment house, transfer agent, commodity/financial futures exchange/broker/merchant, financing/lending company and time shares/club shares/membership certificates issuers or selling agents thereof; nor to operate a fiat money to virtual currency exchange. Neither does this Certificate constitute as permit to undertake activities for which other government agencies require a license or permit.

IN WITNESS WHEREOF, I have set my hand and caused the seal of this Commission to be affixed to this Certificate at Pasay City, Metro Manila, Philippines, this _____ day of April, Twenty Nineteen.

DANIEL P. GABUYO Assistan Director

SO Order 1188 Series of 2018

STA/qba

COVER SHEET

for Applications at COMPANY REGISTRATION AND MONITORING DEPARTMENT

		Na	ture	of Ap	plicat	tion																S	EC Re	egistr	ation	Numb	oer		
AMENDMENT														C	S	2	0	1	0	0	2	2	8	6					
									•			F	orme	r Con	npan	v Nai	me												
3.0	173	15	-	m	-	10		I.	- n	7	1		Г		-			D	-	10	77	m	-	10	NT.	C			
Inf	E	R	1	T	U	S	_	P	R	1	M	E	L	D	1	S	Т	R		В	U	1	1	0	N	S	1	\vdash	
I	N	C																											
						Т	Г	Т		Г		Г								Г		Г							Г
			_	_		-	-	_		_	_		ΔN	IENC)FD	TO:			_	-	_	_	_		_				
														Com			е												
						Г		Т											П	Г									Г
=						_	_	-											_	_				-				_	
																				L									
			_			_	_	_	Pr	incipa	al Offi	ice (l	No./St	reet/E	aran	gay/C	ity/To	wn)P	rovir	nce)	_	_	_		_	_		_	
U	N	I	T		7	0	4		F	E	D	E	R	A	L		T	0	W	E	R								L
D	A	s	М	A	R	I	Ñ	A	s		s	T				В	I	N	0	N	D	0	,	M	A	N			A
		Г				Г	Г	Г		Г													Г		1	7	O.	O	6
_	_	_				_	_	-	-	_	-		77	ANY IN				_	_	_	_	_			1	1	V	U	0
	10.0	9		any Er					1			Con	npany	's Tele			ber/s	_	1			_	- A	Aobile	Numt	er	_		1
	IF	0(0)	mei	itus	pn.	COIT	1	_	1		_				3-66				1		_								1
								The de	signate	d persor				PERS(gent of	the Co	rporatio	n							
_	_		Name	of Co	ntact	Perso	n	_		1			Em	all Add	ress	_	_	1	_	Teleph	one N	umbe	rls	1		Mob	oile Nu	mber	-
	E	Eve	lyn	B. B	lina	nita	n								_	_	_			02)	522	-880)1				_	_	_
												C	ontac	t Pers	on's	Addre	288										_		
_		_	_	_	_			_						aldez						_		_	_	_				_	
-										T	о бе	acco	mpli	shed	by C	RMD	Pers	sonn Date							Sign	nature			
Assi	gned	Proc	esso	r					_		_				_						_		_					_	
				_	_	_	_		_	_	_				_	_		_	_	_	_		_		_	_			
												_																	
Do	cum	ent l	.D.																										
Rece	eived b	ру Со	rpora	te Fili	ng aı	nd Re	cord	s Divi	sion (CFRD))																		
ron	varde	a to:																											
	-			oorate en La			nersh	nip Re	egistra	ation	Divisi	ion			_	_	_	_	_	_	_		_	_	_		_	_	
				ncial			and A	udit (Divisio	on													_						-
				nsing																									
		1	Con	nplian	ce M	lonito	nng (Divis	on						_		_	_	_		_		_			_	_	_	-

AMENDED ARTICLES OF INCORPORATION

OF

MERITUS PRIME DISTRIBUTIONS, INC.

KNOW ALL MEN BY THESE PRESENTS:

The we, all of legal age, citizens and residents of the Republic of the Philippines, this day voluntarily associated ourselves together for the purpose of forming a corporation under the laws of the Republic of the Philippines.

AND WE HEREBY CERTIFY:

FIRST: The name of this corporation shall be:

MERITUS PRIME DISTRIBUTIONS, INC.

SECOND: A. That the primary purpose of this corporation is

To carry on the business of buying, selling, importing, exporting, manufacturing, repacking, preparing, bottling and distribution on wholesale of all kinds of wines and spirits, liquors, beers and other alcoholic and non-alcoholic beverages and drinks, fresh and processed foods and other consumer products and accessories as allowed by law; of dealing in and working with all kinds of ingredients, materials, articles, appliances, supplies, property, processes, machine, tools and equipment used in, necessary, convenient or incidental to the purchase, sale, import, export, manufacture, repacking, bottling and distribution of such products; and in pursuance thereof, it shall purchase, acquire, sell, dispose, and license all patent rights improved methods, trade names, trademarks and other intellectual property rights to such products, property and processes, suitable, necessary, useful or advisable in connection with any of these businesses set forth.

B. That the corporation shall have all the express powers of a corporation as provided for under Section 36 of the Corporation Code of the Philippines.

THIRD: That the place where the principal office of the corporation is to be established is at Unit 704 Federal Tower, Dasmariñas St. Brgv. 282, Zone 026, San Nicolas, Manila 1010 (As amended on September 14, 2018 by the Board of Directors and by the Stockholders and the Corporation representing at least 2/3 of the entire issued and outstanding capital stock.)

FOURTH: That the term of for which the corporation is to exist is fifty (50) years from the year from and after the date of issuance of the certificate of incorporation.

FIFTH: That the names, nationalities, and residents of the incorporators are as follows;

Name	Nationality	Residence
Maridel Behagan	Filipino	TI TO THE FORCE SHOOT, I WAS TAKEN
Lilia Gonzales	Filipino	# 1
Girlie M. Sy	Filipino	

Mary Jane Sim	Filipino	**************************************
Melissa Jean Fung	Filipino	THE BURNING WARRENCE OF THE COMMENT

SIXTH: That the number of directors of said corporation shall be Five (5) and that the names, nationalities and residences of the first directors who are to serve until their successors are elected and qualified as provided by the by-laws are as follows:

Maridel Behagan	Filipino	Hada Maria Daniela Maria
Lilia Gonzales	Filipino	**************************************
Girlie M. Sy	Filipino	*************************************
Mary Jane Sim	Filipino	
Melissa Jean Fung	Filipino	

SEVENTH: That the authorized capital stock of the corporation is Seven Hundred Fifty Million (P750,000,000.00) pesos in lawful money of the Philippines, divided into Seven Million Five Hundred (7,500,000,000) shares with the par value of One Hundred Pesos (P100.00) each.

(As amended by all the members of the Board of Directors and all stockholders representing at least two/thirds (2/3) of the entire issued and outstanding capital stock at a special meeting held on December 8, 2016).

EIGHT: That at least 25% of the authorized capital stock has been subscribed and at least 25% of the total subscription has been paid as follows:

Name	Nationality	No. of Shares Subscribed	Amount Subscribed	Amount Paid
Maridel Behagan	Filipino	25,000	2,500,000.00	625,500.00
Lilia Gonzales	Filipino	25,000	2,500,000.00	625,500.00
Girlie M. Sy	Filipino	25,000	2,500,000.00	625,000.00
Mary Jane Sim	Filipino	25,000	2,500,000.00	625,000.00
Melissa Jean Fung	Filipino	25,000	2,500,000.00	625,000.00
Total		125,000	12,500,000.00	3,125,000.00

NINTH: No transfer of stock or interest which would reduce the stock ownership of Filipino citizens to less than the required percentage of the capital stock as provided by existing laws shall be allowed or permitted to be recorded in the proper books of the corporation and this restriction shall be indicated in all or its stock certificates issued by the corporation.

TENTH: That Mary Jane Sim has been elected by the subscribers as treasurer of the Corporation to act as such until his/her successor is duly elected and qualified in accordance with the by-laws; and that as such Treasurer, he/she has been authorized to receive for and in the name and for the benefit of the corporation, all subscriptions paid by the subscribers.

ELEVENTH: That the incorporators undertake to change the name of the corporation immediately upon receipt of notice or directive from the Securities and Exchange Commission that another corporation, partnership or person has acquired a prior right to the use of the name or that the name has been declared misleading, deceptive confusingly similar to a registered name, or contrary to public morals, good customs or public policy.

In Witness whereof, we have set out hands this 10th day of February, 2010 at Manila.

(Signed)
MARIDEL BEHAGAN
LILIA GONZALES

(Signed)
GIRLIE M. SY

(Signed)
MARY JANE SIM

(Signed)
MELISSA JEAN FUNG

WITNESSES:

ACKNOWLEDGEMENT

Republic of the Philippines)
Manila.) S.S.

BEFORE ME, a Notary Public in and for Manila Philippines, this 10th day of February, 2010, personally appeared:

Name	Community Tax Certificate No.	Date & Place Issued
Maridel Behagan	02692646	Jan. 19, 2010/Manila
Lilia Gonzales	01446849	Feb. 9, 2010/Manila
Girlie M. Sy	12249799	Feb. 9, 2010/Manila
Mary Jane Sim	12249819	Jan. 19, 2010/Manila
Melissa Jean Fung	12249808	Jan. 19, 2010/Manila

all known to me and to me known to be the same persons who executed the foregoing ARTICLES OF INCORPORATION and acknowledged to me that the same is their free and voluntarily act and deed.

IN TESTIMONY WHEREOF, I have hereunto set my hand and affixed my notarial seal on the date and at the first above written.

Doc. No. 110;

Page No. 22; Book No. 1; Series of 2010 (SIGNED)

ATTY. RONALD SEGUNDINO C. CHING NOTARY PUBLIC-CITY OF MANIIA ADMIN. NO. 2009-193-UNTIL DEC. 31, 2010

ROLL NO. 54899 NO. 794111/01-04-2010 MANILA IV PTR NO. MLA. 8237440/01-04-2010/ MANILA (STOCK)

BY-LAWS

OF MERITUS PRIME DISTRIBUTIONS, INC.

(Name of Corporation)

ARTICLE I

SUBSCRIPTION, ISSUANCE AND TRANSFER OF SHARES

Section 1. Subscriptions – Subscribers to the capital stock of the corporation shall pay the value of the stock in accordance with the terms and conditions prescribed by the Board of Directors. Unpaid subscriptions shall not earn interest unless determined by the Board of Directors.

Section 2. Certificate – The stockholders shall be entitled to one or more certificates for fully paid stock subscription in his name in the books of the corporation. The certificates contain the matters required by law and the Articles of Incorporation. They shall be in such form and design as may be determined by the Board of Directors and numbered consecutively. The certificate shall be singed by the President, countersigned by the Secretary or Assistant Secretary, and sealed with the corporate seal.

Section 3. Transfer of Share - Subject to the restrictions, terms and conditions contained in the Articles of Incorporation, shares may be transferred, sold, assigned or pledged by delivery of the certificates duly indorsed by the stockholder, his attorney-in-fact, or other legally authorized person. The transfer shall be valid and binding on the corporation only upon record thereof in the books of the corporation. The Secretary shall cancel the stock certificates and issue new certificates to the transferee.

No share of stock against which the corporation holds unpaid claim shall be transferable in the books of the corporations.

All certificates surrendered for transfer shall be stamped "Cancelled" on the face thereof, together with the date of cancellation, and attached to the corresponding stub with the certificate book.

Section 4. Lost Certificates – In case any stock certificate is lost, stolen, or destroyed, a new certificate may be issued in lieu thereof in accordance with the procedure prescribed under Section 73 of the Corporation Code.











ARTICLE II

MEETINGS OF STOCKHOLDERS

Sesction 1. Annual / Regular Meetings – The annual / regular meeting of stockholders shall be held at the principal office on __June 20th___ of each year, if legal holiday then on the day following.

Section 2. Special Meeting – The special meetings of stockholders, for any purpose or purposes, may at anytime be called by any of the following: (a) Board of Directors, at its own instance, or at the written request of stockholders representing a majority of the outstanding capital stock, (b) President.

Section 3. Place of Meeting – Stockholders meetings, whether regular or special, shall be held in the principal office of the corporation or at any place designated by the Board of Directors in the city or municipality where the principal office of the corporation is located.

Section 4. Notice of Meeting – Notices for regular or special meetings of stockholders may be sent by the Secretary by personal delivery or by mail at least two (2) weeks prior to the date of the meeting to each stockholder of record at his last known address. The notice shall state the place, date and hour of the meeting, and the purpose or purposes for which the meeting is called.

When meeting of stockholders is adjourned to another or place, it shall not be necessary to give any notice of the adjourned meeting if the time and place to which the meeting is adjourned are announced at the meeting at which the adjournment is taken. At the reconvened meeting, any business may be transacted that might have been transacted on the original date of the meeting.

Section 5. Quorum – Unless otherwise provided by law, in all regular or special meeting if stockholders, a majority of the outstanding capital stock must be present or represented in order to constitute a quorum. If no quorum is constituted, the meeting shall be adjourned until the requisite amount of stock shall be present.

Section 6. Conduct of Meeting – Meeting of the stockholders shall be presided over by the President, or in his absence, by a chairman to be chosen by the stockholders. The Secretary, shall act as Secretary of every meetings, but if not present, the chairman of the meeting shall appoint a secretary of the meeting.

Section 7. Manner of Voting – At all meetings of stockholder, a stockholder may vote in person or by proxy. Unless otherwise provided in the proxy, it shall be valid only for the meeting at which it has been presented to the Secretary. All proxies must be in the hands of the Secretary before the time set for the meeting. Proxies filed with the Secretary may be revoked by the stockholders either in an instrument in writing duly presented and recorded with the Secretary, prior to a scheduled meeting or by their personal presence at the meeting.











Section 8. Closing of Transfer Books or Fixing of Record Date – For the purpose of determining the stockholders entitled to notice of to vote at, any meeting of stockholders or any adjournment thereof or to receive payment of any dividend, the Board of Directors may provide that the stock and transfer books be closed for ten (10) working days immediately preceding such meeting.

ARTICLE III

BOARD OF DIRECTORS

Section 1. Powers of Board – Unless otherwise provided by law, the corporate powers of the corporation shall be exercised, all business conducted and all property of the corporation controlled and held by the Board of Directors to be elected by and from among the stockholders. Without prejudice to such powers as may be granted by law, the Board of Directors shall also have the following powers:

- a) From time to time, to make and change rules and regulations not inconsistent with these by-laws for the management of the corporation's business and affairs;
- b) To purchase, receive, take or otherwise acquire for and in the name of the corporation, any and all properties, rights, or privileges, including securities and bonds of other corporations, for such consideration and upon such terms and conditions as the Board may deem proper or convenient;
- c) To invest the funds of the corporation in other corporations or for purposes other that those for which the corporation was organized, subject to such stockholders approval as may be required by law;
- d) To incur such indebtedness as the Board may deem necessary, to issue evidence of indebtedness including without limitation, notes, deeds of trust, bonds, debentures, or securities, subject to such stockholders approval as may be required by law, and/or pledge, mortgage, or otherwise encumber all or part of the properties of the corporation;
- e) To establish pension, retirement, bonus, or other types of incentives or compensation plans for the employees, including officers and directors of the corporation;
- f) To prosecute, maintain, defend, compromise or abandon any lawsuit in which the corporation of its officer are either plaintiffs or defendants in connection with the business of the corporation;











- g) To delegate, form time to time, any of the powers of the Board which may lawfully be delegated in the course of the current business of the corporation to any standing or special committee or to any officer or agent and to appoint any person to be agent of the corporation which such powers and upon such terms as may be deemed fit;
- h) To implement these by-laws and to act on any matter not covered by these bylaws provided such matter does not require the approval or consent of the stockholders under Corporation Code.
- Section 2. Election and Term The Board of Directors shall be elected during each regular meeting of stockholders and shall hold office for one (1) year and until their successors are elected and qualified.
- Section 3. Vacancies Any vacancy occurring in the Board of Directors other than by removal by the stockholders or by expiration of term, may be filled by the vote of at least a majority of the remaining directors, if still constituting a quorum; otherwise, the vacancy must be filled by the stockholders at a regular or at any special meeting of stockholders called for the purpose. A director so elected to fill a vacancy shall be elected only for the unexpired term of his predecessor in office.

The vacancy resulting from the removal of a director by the stockholders in the manner provided by law may be filed by election at the same meeting of stockholders without further notice, or at any regular or at any special meeting of the stockholders called for the purpose, after giving notice as prescribed in these by-laws.

- Section 4. Meetings Regular meetings of the Board of Directors shall be held once a month on such dates and at places as may be called by the Chairman of the Board, or upon the request of a majority of the Directors.
- Section 5. Notice Notice of the regular or special meeting of the Board, specifying the date, time and place of the meeting, shall be communicated by the Secretary of each director personally, or by telephone, telegram, or by written message. A director may waive this requirement, either expressly or impliedly.
- Section 6. Quorum A majority of the number of directors as fixed in the Articles of Incorporation shall constitute a quorum for the transaction of corporate business and every decision of at least a majority of the directors present at a meeting at which there is a quorum shall be valid as a corporate act, except for the election of officers which shall require the vote of a majority of all the members of the Board.
- Section 7. Conduct of the Meetings Meetings of the Board of Directors shall be presided over by the Chairman of the Board, or in his absence, by any other director chosen by the Board. The Secretary shall act as secretary of every meeting, if not present, the Chairman of the meeting shall appoint a secretary of the meeting.







Mount



Section 8. Compensation – By-resolution of the Board, each director shall receive a reasonable per diem allowance for his attendance at each meeting of the Board. As compensation, the Board shall receive and allocate an amount of not more than ten percent (10%) of the net income before income tax of the corporation during the preceding year. Such compensation shall be determined and apportioned among the directors in such manner as the Board may deem proper, subject to the approval of stockholders representing at least a majority if the outstanding capital stock at a regular or special meeting of the stockholders.

ARCTILE IV

OFFICER

Section 1. Election / Appointment – Immediately after their election, the Board of Directors shall formally organize by electing the President, the Vice-President, the Treasurer, and the Secretary at said meeting.

The Board may, from time to time, appoint such other officers as it may determine to be necessary or proper. Any two (2) or more positions may be held concurrently by the same person, except that no one shall act as President and Treasurer or Secretary at the same time.

Section 2. President – The President shall be the Chief Executive Office of the corporation and shall exercise the following functions.

- a) To preside at the meetings of the stockholders;
- b) To initiate and develop corporate objective and policies and formulate long range projects, plans and programs for the approval of the Board of Directors, including those for executive training, development and compensation;
- c) To supervise and manage the business affairs of the corporation upon the direction of the Board of Directors;
- d) To implement the administrative and operational policies of the corporation under this supervision and control;
- e) To appoint, remove, suspend or discipline employees of the corporation, prescribe their duties, and determine their salaries;
- f) To oversee the preparation of the budgets and the statements of accounts of the corporation;
- g) To represent the corporation at all functions and proceedings;











- h) To execute on behalf of the corporation all contracts, agreement and other instruments affecting the interests of the corporation which require the approval of the Board of Directors.
- i) To make reports to the Board of Directors and stockholders;
- i) To sign certificates of stock;
- k) To perform such other duties as are incident to his office or are entrusted to him by the Board of Directors.
- Section 3. The Vice-President He shall, if qualified, act as President in the absence of the latter. He shall have such other powers and duties as may from time to time be assigned to him by the Board of Directors or by the President.
- Section 4. The Secretary The Secretary must be a resident and citizen of the Philippines. He shall have the following specific powers and duties;
 - a) To record the minutes and transactions of all meetings of the directors and the stockholders and to maintain minute books of such meetings in the form and manner required by law;
 - b) To keep record books showing the details required by the law with respect to the stock certificates of the corporation, including ledgers and transfer books showing all shares of the corporation subscribed, issued and transferred;
 - c) To keep the corporate seal and affix it all papers and documents requiring a seal, and to attest by his signature all corporate documents requiring the same;
 - d) To attend to the giving and serving of all notices of the corporation required by law or these by-laws to be given;
 - e) To certify to such corporate acts, countersign corporate documents or certificates, and make reports or statements as may be required of him by law or by government rules and regulations.
 - f) To act as inspector at the election of directors and, as such, to determine the number of shares of stock outstanding and entitled to vote, the shares of stock represented at the meeting, the existence of a quorum, the validity and effect of proxies, and to receive votes, ballots or consents, hear and determine questions in connection with the right to vote, count and tabulate all votes, determine the result, and do such acts as are proper to conduct the election.
 - g) To perform such other duties as are incident to his office or as may be assigned to him by the Board of Directors or the President.











Section 5. The Treasurer – The Treasurer of the corporation shall have the following duties:

- a) To keep full and accurate accounts of receipts and disbursement in the books of the corporation;
- b) To have custody of, and be responsible for, all the funds, securities and bonds of the corporation;
- c) To deposit in the name and to the credit of the corporation, in such bank as may be designated from time to time by the Board of Directors, all the money's funds, securities, bonds, and similar valuable effects belonging to the corporations which may come under his control;
- d) To render an annual statements showing the financial condition of the corporation and such other financial reports as the Board of Directors, or the President may, from time to time require;
- e) To prepare such financial reports, statements, certifications and other documents which may, from time to time, be required by government rules and regulations and to submit the same to the proper government agencies;
- f) To exercise such powers and perform such duties and functions as may be assigned to him by the President.

Section 6. Term of Office – The term of office of all officers shall have one (1) year and until their successors are duly elected and qualified.

Section 7. Vacancies – If any position of the officers becomes vacant by reason of death, resignation, disqualification or for any other cause, the Board of Directors, by majority vote may elect a successor who shall hold office for the unexpired term.

Section 8. Compensation – The officers shall receive such remuneration as the Board of Directors may determine. A director shall not be precluded from serving the corporation in any other capacity as an officer, agent or otherwise and receiving compensation thereof.

ARTICLE V

OFFICES

Section 1. The principal office of the corporation shall be located at the place stated in Article III of the Articles of Incorporation. The corporation may have such other branch officers, either within or outside the Philippines as the Board of Directors may designate.











ARTICLE VI

AUDIT OF BOOKS, FISCAL YEAR AND DIVIDENDS

Section 1. External Auditor – At the regular stockholders meeting the external of the corporation for the ensuring year shall be appointed. The external auditor shall examine, verify and report on the earnings and expenses of the corporation.

Section 2. Fiscal Year – The fiscal year of the corporation shall begin of the first day of January and end on the last day December of each year.

Section 3. Dividends – Dividends shall be declared and paid out of the unrestricted retained earnings which shall be payable in cash, property, or stock to all stockholders on the basis of outstanding stock held by them, as often and at such times as the Board of Directors may determine and in accordance with law.



SEAL

Section 1. Form and Inscriptions – The corporate seal shall be determined by the Board of Directors.

ARTICLES VIII

AMENDMENTS

Section 1. These by-laws may be amended or replaced by the affirmative vote of at least a majority if the Board Directors and the stockholders representing a majority of the outstanding capital stock at any stockholders meeting called for that purpose. However, the power of amend, modify, repeal or adopt new by-laws may be delegated to the Board of Directors by the affirmative vote of stockholders representing not less than two-thirds of the outstanding capital stock; provided, however, that any such delegation of powers to the Board of Directors to amend, repeal or adopt new by-laws may be revoked only by the vote of stockholders representing a majority of the outstanding capital stock at a regular or special meeting.









foregoing by-laws and hereunto February . 200 to	we the undersigned stockholders have adopted the affixed our signatures this 10 th day of at Mania
incorporations;	corporation, these by-laws should be signed by all
	should be signed by majority of the subscribers and r's certificate for the adoution of the by-laws)
Afri	Haylun -
MARIDEL ¹ BEHAGAN	LILM GONZALES
GIRLIEMSY	MARY LANE SIM
MELISBA EAN FUNG	THE 18-02-18-02-1
	TIN-
D TIN-	TIN-
D	
TIN-	TIN-
D	The
TIN-	TIN-
D	F
TIN-	TIN-

"ANNEX C-2"

AMENDED GENERAL INFORMATION SHEET (GIS)

FOR THE YEAR 2020

STOCK CORPORATION



1

Securities and Exchange

GENERAL INSTRUCTIONS:

- 1. FOR USER CORPORATION: THIS GIS SHOULD BE SUBMITTED WITHIN THIRTY (30) CALENDAR DAYS FROM THE DATE OF THE ANNUAL STOCKHOLDERS' MEETING. DO NOT LEAVE ANY ITEM BLANK. WRITE "N.A." IF THE INFORMATION REQUIRED IS NOT APPLICABLE TO THE CORPORATION OR "NONE" IF THE INFORMATION IS NON-EXISTENT. IF THE ANNUAL STOCKHOLDERS MEETING IS HELD ON A DATE OTHER THAN THAT STATED IN THE BY-LAWS, THE GIS SHALL BE SUBMITTED WITHIN THIRTY (30) CALENDAR DAYS AFTER THE ELECTION OF THE DIRECTORS, TRUSTEES AND OFFICERS OF THE CORPORATION AT THE ANNUAL MEMBERS' MEETING.
- 2. IF NO MEETING IS HELD, THE CORPORATION SHALL SUBMIT THE GIS NOT LATER THAN JANUARY 30 OF THE FOLLOWING YEAR. HOWEVER, SHOULD AN ANNUAL STOCKHOLDERS' MEETING BE HELD THEREAFTER, A NEW GIS SHALL BE SUBMITTED/FILED.
- 3. THIS GIS SHALL BE ACCOMPLISHED IN ENGLISH AND CERTIFIED AND SWORN TO BY THE CORPORATE SECRETARY OF THE CORPORATION.
- 4. THE SEC SHOULD BE TIMELY APPRISED OF RELEVANT CHANGES IN THE SUBMITTED INFORMATION AS THEY ARISE. FOR CHANGES RESULTING FROM ACTIONS THAT AROSE BETWEEN THE ANNUAL MEETINGS, THE CORPORATION SHALL SUBMIT AMENDED GIS CONTAINING THE NEW INFORMATION TOGETHER WITH A COVER LETTER SIGNED THE CORPORATE SECRETARY OF THE CORPORATION. THE AMENDED GIS AND COVER LETTER SHALL BE SUBMITTED WITHIN SEVEN (7) DAYS AFTER SUCH CHANGE OCCURED OR BECAME EFFECTIVE.
- 5. SUBMIT FOUR (4) COPIES OF THE GIS TO THE RECEIVING SECTION AT THE SEC MAIN OFFICE, OR TO SEC SATELLITE OFFICES OR EXTENSION OFFICES.
 ALL COPIES SHALL UNIFORMLY BE ON A4 OR LETTER-SIZED PAPER. THE PAGES OF ALL COPIES SHALL USE ONLY ONE SIDE
- 6. ONLY THE GIS ACCOMPLISHED IN ACCORDANCE WITH THESE INSTRUCTIONS SHALL BE CONSIDERED AS HAVING BEEN FILED.
- 7. THIS GIS MAY BE USED AS EVIDENCE AGAINST THE CORPORATION AND ITS RESPONSIBLE DIRECTORS/OFFICERS FOR ANY VIOLATION OF EXISTING LAWS, RULES AND REGULATIONS

LAWS, RULES AND REGULATIONS						
••11-51-75-0=101-0:0000000000000000000000000000000	PLEASE PRINT LEGIBLY	/ =======				
CORPORATE NAME: MERITUS PRIME DISTR	DATE REGISTERED: February 17, 2010					
BUSINESS/TRADE NAME:				1		
MERITUS PRIME DISTR	IBUTIONS, INC.			FISCAL YEAR END:		
SEC REGISTRATION NUMBER:						
CS2010022	December 31st					
DATE OF ANNUAL MEETING PER BY-LAWS:	CORPORATE TAX IDENTIFICATION NUMBER (TIN)					
20th day of J	une			007-613-210		
ACTUAL DATE OF ANNUAL MEETING:				WEBSITE/URL ADDRESS:		
August 18, 2	020			www.meritusph.com		
COMPLETE PRINCIPAL OFFICE ADDRESS:				E-MAIL ADDRESS:		
Unit 704 Federal Tower, Dasmariñas St., Brg	y. 282, Zone 026, S	an Nicola	s, Manila	info@meritusph.com		
COMPLETE BUSINESS ADDRESS:				FAX NUMBER:		
Unit 704 Federal Tower, Dasmariñas St., Brg	y. 282, Zone 026, S	San Nicola	s, Manila	(02) 83539680		
NAME OF EXTERNAL AUDITOR & ITS SIGNING PARTNER:	TELEPHONE NUMBER(S):					
R.G. Manabat & Company / Gregorio I. Sambrano,	Jr.		N/A	(02) 8242-0635		
PRIMARY PURPOSE/ACTIVITY/INDUSTRY PRESENTLY ENGAGE		INDUSTR	Y CLASSIFICATION:	GEOGRAPHICAL CODE:		
To carry on the business of buying, selling, Importing, mai repacking, preparing, bottling and distribution on wholesale wines, spirits, llquors, beers and others.			sale Trade and Commission de, Except Motor Vehicle	N/A		
======= INTERCO	MPANY AFFILIAT	ONS ===				
PARENT COMPANY S	EC REGISTRATION	NO.	AD	DRESS		
Cosco Capital, Inc.	147669		No. 900 Romual	aldez St., Paco, Manila		
	EC REGISTRATION	INO.		DDRESS		
N/A	N/A			N/A		
NOTE: USE A	ADDITIONAL SHEET	F NECESSA	RY			

AMENDED GENERAL INFORMA							
STOCK CORPORAT							
======================================							
A STATE OF THE STA	ME DISTRIBUTIONS, INC.						
A. Is the Corporation a covered person under the Anti Mon (AMLA), as amended? (Rep. Acts. 9160/9164/10167/103	- , 163						
Please check the appropriate box:							
1.							
a. Banks	Jewelry dealers in precious metals, who, as a						
b. Offshore Banking Units	4. business, trade in precious metals						
c. Quasi-Banks	·						
d. Trust Entities							
e. Non-Stock Savings and Loan Associations f. Pawnshops							
g. Foreign Exchage Dealers	Jewelry dealers in precious stones, who, as a						
h. Money Changers	5. business, trade in precious stones						
i. Remittance Agents	,						
j. Electronic Money Issuers							
k. Financial Institutions which Under Special Laws are subject to							
Bangko Sentral ng Pilipinas' (BSP) supervision and/or regulation,	Company service providers which, as a business,						
including their subsidiaries and affiliates. 2.	6. provide any of the following services to third						
a. Insurance Companies	parties:						
b. Insurance Agents	a. acting as a formation agent of juridical persons						
c. Insurance Brokers	b. acting as a formation agent of further persons b. acting as (or arranging for another person to act as)						
d. Professional Reinsurers	a director or corporate secretary of a company, a						
e. Reinsurance Brokers	partner of a partnership, or a similar position in						
f. Holding Companies	r e lation to other juridical persons						
g. Holding Company Systems							
h. Pre-need Companies	c. providing a registered office, business address or						
i. Mutual Benefit Association	accommodation, correspondence or administrative						
j. All Other Persons and entities supervised and/or regulated by the	address for a company, a partnership or any other legal person or arrangement						
Insurance Commission (IC) 3.	regar person or arrangement						
a. Securities Dealers	\square d. acting as (or arranging for another person to act as)						
b. Securities Brokers	a nominee shareholder for another person						
c. Securities Salesman	7. Persons who provide any of the following services:						
☐ d. Investment Houses	a. managing of client money, securities or other assets						
e. Investment Agents and Consultants	at managing of elicite money, assurates of state assure						
f. Trading Advisors	b. management of bank, savings or securities accounts						
g. Other entities managing Securities or rendering similar services							
h. Mutual Funds or Open-end Investment Companies	c. organization of contributions for the creation,						
i. Close-end Investment Companies	operation or management of companies						
j. Common Trust Funds or Issuers and other similar entities							
k. Transfer Companies and other similar entities 1. Other entities administering or otherwise dealing in currency,	d. creation, operation or management of juridical persons or arrangements, and buying and selling						
commodities or financial derivatives based there on	business entities						
m. Entities administering of otherwise dealing in valuable objects	8. None of the above						
n. Entities administering or otherwise dealing in cash Substitutes and	Describe To carry on the business of buying, selling,						
other similar monetary instruments or property supervised and/or	nature of importing, exporting, manufacturing, repacking,						
regulated by the Securities and Exchange Commission (SEC)	business: preparing, bottling and distribution on wholesale of						
	all kinds of wines, spirits, liquors, beers and other alcoholic beverages and others						
B. Has the Corporation complied with the requirements on Custor							
(CDD) or Know Your Customer (KYC), record-keeping, and subt under the AMLA, as amended, since the last filing of its GIS?	nission of reports C Yes 6 No						
unaci die imini, as anichaea, since die last illing vi its vis:							

GIS_STOCK(v.2019) Page 2

STOCK CORPORATION

CORPORATE NA	AME:		ME	RITUS PRIME D	ISTRIBUTIONS,	INC.			
			CAPITAI	STRUCTURE					
AUTHORIZED CA	PITAL STOCK								
		TYPE OF SHARES *	NUMBER OF SHARES	PAR/STAT	TED VALUE	AMOUNT (PhP) (No. of shares X Par/Sta			
		COMMON 7,500,000		100.00		750,000,000.00			
		TOTAL	7,500,000		TOTAL P	750,000,000.0	0		
SUBSCRIBED CAP	PITAL	TOTAL	7,000,000			,			
FILIPINO	NO. OF STOCK- HOLDERS	TYPE OF SHARES *	NUMBER OF SHARES	NUMBER OF SHARES IN THE HANDS OF THE PUBLIC **	PAR/STATED VALUE	AMOUNT (PhP)	% OF OWNERSHIP		
	7	COMMON	7,500,000	100	0.00	750,000,000.00	100.00%		
	l 'H	COMMON	7,300,000	100	5.00	7 30,000,000.00	100.0070		
		TOTAL	7,500,000	TOTAL	TOTAL P	750,000,000.00	100.00%		
FOREIGN (INDICATE BY NATIONALITY)	NO. OF STOCK- HOLDERS	TYPE OF SHARES *	NUMBER OF SHARES	NUMBER OF SHARES IN THE HANDS OF THE PUBLIC **	PAR/STATED VALUE	AMOUNT (PhP)	% of ownership		
N/A	N/A	N/A	N/A	N	/A	N/A	N/A		
N/A	lly A	11/11	N/II		,	.,,,,	.,,		
Percentage of Fo	reign Equity :	TOTAL	0	TOTAL	TOTAL P	0.00	0.00%		
r er centage or r o	. o.g squity .	TOTAL			SUBSCRIBED P	750,000,000.00	100.00%		
PAID-UP CAPIT	AL								
FILIPINO	NO. OF STOCK- HOLDERS	TYPE OF SHARES *	NUMBER OF SHARES	PAR/STAT	ED VALUE	AMOUNT (PhP)	% OF OWNERSHIP		
	7	COMMON	7 5 00 000	100	0.00	750,000,000.00	100.00%		
	'	COMMON	7,500,000	100	5.00	730,000,000.00	100.0070		
		TOTAL	7,500,000		TOTAL P	750,000,000.00	100.00%		
F O R E I G N (INDICATE BY NATIONALITY)	NO. OF STOCK- HOLDERS	TYPE OF SHARES *	NUMBER OF SHARES		TED VALUE	AMOUNT (PhP)	% OF OWNERSHIP		
27.44	27.64	N/A	N. / A	M	/^	N/ / A	N/A		
N/A	N/A	N/A	N/A	N,	/A	N/A	N/A		
		TOTAL	0	momar nate **	TOTAL P	0.00	0.00%		
				TOTAL PAID-U	P P	750,000,000.00	100.00%		

NOTE: USE ADDITIONAL SHEET IF NECESSARY

^{*} Common, Preferred or other classification

^{**} Other than Directors, Officers, Shareholders owning 10% of outstanding shares.

STOCK CORPORATION

PLEASE PRINT LEGIBLY

CORPORATE NAME:	MERITUS PRI							
	Di	RECT	ORS /	OFFIC				
NAME/CURRENT RESIDENTIAL ADDRESS	NATIONALITY	INC'R	BOARD	GENDER	STOCK HOLDER	OFFICER	EXEC. COMM.	TAX IDENTIFICATION NUMBER
1. CAMILLE CLARISSE P. CO	Filipino	N	С	F	Y	Chairman and President	N/A	
2. LUCIO L. CO	Filipino	N	М	М	Y	Director	N/A	
3. SUSAN P. CO	Filipino	N	М	F	Y	Director	N/A	
4. FERDINAND VINCENT P. CO	Filipino	N	М	М	Y	Director	N/A	
5. PAMELA JUSTINE P. CO	Filipino	N	м	М	Y	Director	N/A	====
6. MARIDEL BEHAGAN	Filipino	N	N	F	N	Vice- President	N/A	
7. EVELYN B. BINANITAN	Filipino	N	N	F	N	Corporate Secretary	N/A	
8. CATHERINE W. CAI	Filipino	N	N	F	N	Treasurer	N/A	<u> </u>

INSTRUCTION:

FOR SEX COLUMN, PUT "F" FOR FEMALE, "M" FOR MALE.

FOR BOARD COLUMN, PUT "C" FOR CHAIRMAN, "M" FOR MEMBER, "I" FOR INDEPENDENT DIRECTOR. FOR INC'R COLUMN, PUT "Y" IF AN INCORPORATOR, "N" IF NOT.

FOR STOCKHOLDER COLUMN, PUT "Y" IF A STOCKHOLDER, "N" IF NOT.

FOR OFFICER COLUMN, INDICATE PARTICULAR POSITION IF AN OFFICER, FROM VP UP INCLUDING THE POSITION OF THE TREASURER,

SECRETARY, COMPLIANCE OFFICER AND/OR ASSOCIATED PERSON.

FOR EXECUTIVE COMMITTEE, INDICATE "C" IF MEMBER OF THE COMPENSATION COMMITTEE; "A" FOR AUDIT COMMITTEE; "N" FOR NOMINATION GIS STOCK (** AND FLECTION COMMITTEE. ADDITIONALLY WRITE "C" AFTER SLASH IF CHAIRMAN AND "M" IF MEMBER.

STOCK CORPORATION

CORPORATE NAME:	MERITUS PI	RIME DISTRIBUT	ions, inc.			
TOTAL NUMBER OF STOCKHOLDERS:	7	N	O. OF STOCKHOLDE	RS WITH 10	O OR MORE SHARES	1 1
TOTAL ASSETS BASED ON LATEST AUDITED FI	NANCIAL STATE	MENTS: 1	.494,110,151.00			
	S	TOCKHOLDER'S	INFORMATION			
		SHARES SU	BSCRIBED			
NAME, NATIONALITY AND CURRENT RESIDENTIAL ADDRESS	ТУРЕ	NUMBER	AMOUNT (PhP)	% OF OWNER- SHIP	AMOUNT PAID (PhP)	TAX IDENTIFICATION NUMBER
1 COSCO CAPITAL, INC.	соммон	7,499,994	749,999,400.00			
FILIPINO				100.00%	749,999,400.00	
SV- AM ROMBOUT TO THE TANK MANNIA	=	- 100 001		100.0070	, 15,555,100.00	
	TOTAL	7,499,994	749,999,400.00		-	
2. LUCIO L. CO	COMMON	1	100.00			
FILIPINO				0.00%	100.00	
	B ROWAY		400.00	0.0070	200.00	
	TOTAL	1	100.00			
3. SUSAN P. CO	COMMON	1	100.00			
FILIPINO				0.00%	100.00	
MAKAMA CIMU	TOTAL	- 1	100.00			
4 PRODUCANO UNICONE D. CO.		- 1				
4. FERDINAND VINCENT P. CO FILIPINO	COMMON	1	100.00			
Water the Avenue South Follows PAR	*			0.00%	100.00	
	TOTAL	1	100.00			
5. PAMELA JUSTINE P. CO	COMMON	1	100.00			
FILIPINO				0.00%	100.00	
	E ,			0.00%	100.00	
	TOTAL	1	100.00			
6. CAMILLE CLARISSE P. CO	COMMON	1	100.00			
FILIPINO				0.00%	100.00	
			100.00			
	TOTAL	1	100.00			
7. KATRINA MARIE P. CO	COMMON	1	100.00			
FILIPINO				0.00%	100.00	
	TOTAL	1	100.00			
TOTAL AMOUNT (CAPITAI		400 000		
TOTALAMOUNT			IT OF PAID-UP CA	100.00%	750,0	00,000.00

INSTRUCTION: SPECIFY THE TOP 20 STOCKHOLDERS AND INDICATE THE REST AS OTHERS

Note: For PDTC Nominee included in the list, please indicate further the beneficial owners owning more than 5% of any class of the company's voting securities.
Attach separate sheet, if necessary.

STOCK CORPORATION

		PLEASE PRINT LEG	IBLY	========	=======			
CORPORATE NAME:	MERITUS PRIME DISTR	IBUTIONS, INC.						
1. INVESTMENT OF COI	DDODATE	AMOUN	T (Dh	D)	DATE	F BOARD RESOLUTION		
FUNDS IN ANOTHER		AMOU	11 (711)	.,	DATE OF BOARD RESOLUTION			
1.1 STOCKS		N	/A			N/A		
1.2 BONDS/COMME by Private Corp	ERCIAL PAPER (Issued orations)	N	/A			N/A		
1.3 LOANS/ CREDIT		N	/A			N/A		
1.4 GOVERNMENT	FREASURY BILLS	N	/A			N/A		
1.5 OTHERS		N	/A			N/A		
	RPORATE FUNDS IN ACTI SES (PLEASE SPECIFY:)	VITIES UNDER ITS		DATE OF BO RESOLUTIO		DATE OF STOCKHOLDERS RATIFICATION		
	N/A			N/A		N/A		
3. TREASURY SHARES				NO. OF SHA	RES	% AS TO THE TOTAL NO. OF SHARES ISSUED		
				N/A				
4. UNRESTRICTED/UNA	APPROPRIATED RETAINI	ED EARNINGS AS OF E	VD OF	LAST FISCAL YE	AR : 393,6	06,397		
5. DIVIDENDS DECLARI	ED DURING THE IMMEDIA	ATELY PRECEDING YE	AR:					
ТҮРІ	E OF DIVIDEND		AMO	OUNT (PhP)		DATE DECLARED		
5.1 CASH				N/A		N/A		
5.2 STOCK			N/A			N/A		
5.3 PROPERTY			N/A			N/A		
4 1 1 1 1 1 1 1 1 1 1 1 1 1 1 1 1 1 1 1		TOTAL		P				
	S ISSUED DURING THE PI		_		43401			
DATE N/A		SHARES /A	+		AMOU N/A			
N/A	N	/A	+		N/F			
	EGISTRATION WITH SEC	AND OTHER GOV'T A	GENCY BSI			1 C		
NAME OF AGENCY: TYPE OF								
LICENSE/REGN.	N/A		N/A	•		N/A		
DATE ISSUED:		N/A			N/A			
DATE STARTED OPERATIONS:		N/A		N/A				
TOTAL ANNUAL CO DIRECTORS DURING T YEAR (i		TOTAL NO. OF OFFICERS FILE EMPLO			OYEES COMPLEMENT			
1,174,4	1 29.00	8		28		36		

I, EVELYN B. BINANITAN Corporate Secretary of MERITUS PRIME DISTRIBUTIONS, INC. declare under penalty of perjury that all matters set forth in this GIS have been made in good faith, duly verified by me and to the best of my knowledge and belief are true and correct.

I hereby attest that all the information in this GIS are being submitted in compliance with the rules and regulations of the Securities and Exchange Commission (SEC) the collection, processing, storage and sharing of said information being necessary to carry out the functions of public authority for the performance of the constitutionally and statutorily mandated functions of the SEC as a regulatory agency.

I further attest that I have been authorized by the Board of Directors/Trustees to file this GIS with the SEC.

I understand that the Commission may place the corporation under delinquent status for failure to submit the reportorial requirements three (3) times, consecutively or intermittently, within a period of five (5) years (Section 177, RA No. 11232).

Done this _____ 4 2020 September, 2020 in the City of Manila.

EVELYN B. BINANITAN
Comporate Secretary

SEP 1 4 2020

SUBSCRIBED AND SWORN TO before me in the City of Manila on ________ by affiant who personally appeared before me and exhibited to me her Tax Identification Card with no.

| Subscript |

Doc. No. 16/

Page No. 36

Book No. 24

Series of 2020.

CHERRIE L. M. L. M. A. R. P. M. L. Nofary Public for the City of Minila Commission Nr. 2021 079 until Drs. 31, 2021

Roll / o. 58325 IBP Lifetime Armber No. 09093 PTR No. 9120218/01-02-2020/Mla. MCLE Compliance No. VI-0022488/04-16-19 No. 900 Romualdez St., Paco, Manila



STATEMENT OF MANAGEMENT'S RESPONSIBILITY FOR FINANCIAL STATEMENTS

The management of MERITUS PRIME DISTRIBUTIONS, INC. (the "Company") is responsible for the preparation and fair presentation of the separate financial statements, including the schedule attached therein, as at and for the years ended December 31, 2019 and 2018, in accordance with the prescribed financial reporting framework indicated therein, and for such internal control as management determines is necessary to enable the preparation of the separate financial statements that are free from material misstatement, whether due to fraud or error.

In preparing the separate financial statements, management is responsible for assessing the Company's ability to continue as a going concern, disclosing, as applicable matters related to going concern and using the going concern basis of accounting unless management either intends to liquidate the Company or to cease operations, or has no realistic alternative but to do so.

The Board of Directors is responsible for overseeing the Company's financial reporting process.

The Board of Directors reviews and approves the separate financial statements including the schedule attached therein, and submits the same to the stockholders.

R.G. Manabat & Co., the independent auditor appointed by the stockholders, has audited the separate financial statements of the Company in accordance with Philippine Standards on Auditing, and in its report to the stockholders, has expressed its opinion on the fairness of presentation upon completion of such audit.

CAMILLE CLARISSE P. CO
President and Chairman of the Board

CATHERINE W. CAI Treasurer

Signed this 9th day of June 2020

COVER SHEET

for

AUDITED FINANCIAL STATEMENTS

																			SE	CR	egis	trati	on I	lum	ber				
																			С	S	2	0	1	0	0	2	2	8	6
- 1	1 N/I	D A	M.	V N	IAI	M E																							
vi	E	R	1	Т	U	s		Р	R	1	м	E		D	1	s	Т	R	1	В	U	Т	1	0	N	s	,		
	N	С			(A		w	h	0	ı	1	v	-	0	w	n	е	d										Ī
3	u	b	s	i	d	i	а		v		0	f		С	0	s		0											
2	a	D	i	t	а	1			1	n	С)				Ť												
PR		CIP	AL	OF	FIC	E (N	lo.	Str	eet	/ Ba	aran	igav	// C	ity /	To	wn /	Pro	ovin	ce)										_
J	n	i	t		7	0	4		F	е	d	е	r	a	1		Т	0	w	е	г								
	а	s	m	а	r	i	ñ	а	s		S	t			Ė		Ė		<u> </u>		Ė								Ī
В	i	n	0	n	d	0	-	М	а	n	i	1	a																r
=	-	-		-				1		-	_	_	1							-			-					_	F
		_			mail cap	_					Comp	pany	y's T	elep	hon	_	ımb]			140	Moi	bile	Num	nber			
		N	o. of	Sto	ckh	olde	rs				Anr	nual	Med	eting	(Mo	onth	/ Da	ıy)	1		F	isca	al Ye	ear (Mon	th/	Day)		,
				-	7									June	e 20)							De	cem	nber	31			
					75				C	ON	TA	СТ	PER	RSC	N I	NF	ORI	VIA	гю	N									
							The	des	igna	ted o	onta	ct p	erso	n MU	<i>ST</i> b	e an	Offic	er o	f the	Con	orat	ion							
_	- 1	Nam	e of	Cor	ıtac	t Pe	rsor	1		1		E	mai	l Ad	dres	s		1		phor	_		_	1	IV	lobil	e Nu	mb	er
	С	am	ille	Cla	riss	e P	Co).											(0)2) 2	242-	-063	35						_
										CO	NT	AC'	T P	ERS	ON	l's /	ADD	RE	SS										
							70	4 Fe	edei	ral 7	Tow	er, I	Das	mai	ina	s St	ree	t, Bi	inor	ndo	Mar	nila							

Note 1: In case of death, resignation or cessation of office of the officer designated as contact person, such incident shall be reported to the Commission within thirty (30) calendar days from the occurrence thereof with information and complete contact details of the new contact person designated.

2: All Boxes must be properly and completely filled-up. Failure to do so shall cause the delay in updating the corporation's records with the Commission and/or non-receipt of Notice of Deficiencies. Further, non-receipt of Notice of Deficiencies shall not excuse the corporation from liability for its deficiencies.

MERITUS PRIME DISTRIBUTIONS, INC.

(A Wholly-owned Subsidiary of Cosco Capital, Inc.)

FINANCIAL STATEMENTS
December 31, 2019 and 2018

With Independent Auditors' Report



R.G. Manabat & Co. The KPMG Center, 9/F 6787 Ayala Avenue, Makati City Philippines 1226

Telephone

+63 (2) 8885 7000

Fax

+63 (2) 8894 1985

Website

home.kpmg/ph

Email

ph-inquiry@kpmg.com

REPORT OF INDEPENDENT AUDITORS

The Board of Directors and Stockholders Meritus Prime Distributions, Inc. 704 Federal Tower, Dasmariñas St. Binondo, Manila

Report on the Audit of the Financial Statements

Opinion

We have audited the financial statements of Meritus Prime Distributions, Inc. (the "Company"), a wholly-owned subsidiary of Cosco Capital, Inc., which comprise the statements of financial position as at December 31, 2019 and 2018, and the statements of comprehensive income, statements of changes in equity and statements of cash flows for the years then ended, and notes, comprising significant accounting policies and other explanatory information.

In our opinion, the accompanying financial statements present fairly, in all material respects, the financial position of the Company as at December 31, 2019 and 2018, and its financial performance and its cash flows for the years then ended in accordance with Philippine Financial Reporting Standards (PFRS).

Basis for Opinion

We conducted our audits in accordance with Philippine Standards on Auditing (PSA). Our responsibilities under those standards are further described in the Auditors' Responsibilities for the Audit of the Financial Statements section of our report. We are independent of the Company in accordance with the Code of Ethics for Professional Accountants in the Philippines (Code of Ethics) together with the ethical requirements that are relevant to our audits of the financial statements in the Philippines, and we have fulfilled our other ethical responsibilities in accordance with these requirements and the Code of Ethics. We believe that the audit evidence we have obtained is sufficient and appropriate to provide a basis for our opinion.



Responsibilities of Management and the Board of Directors for the Financial Statements

Management is responsible for the preparation and fair presentation of the financial statements in accordance with PFRS, and for such internal control as management determines is necessary to enable the preparation of financial statements that are free from material misstatement, whether due to fraud or error.

In preparing the financial statements, management is responsible for assessing the Company's ability to continue as a going concern, disclosing, as applicable, matters related to going concern and using the going concern basis of accounting unless management either intends to liquidate the Company or to cease its operations, or has no realistic alternative but to do so.

The Board of Directors is responsible for overseeing the Company's financial reporting process.

Auditors' Responsibilities for the Audit of the Financial Statements

Our objectives are to obtain reasonable assurance about whether the financial statements as a whole are free from material misstatement, whether due to fraud or error, and to issue an auditors' report that includes our opinion. Reasonable assurance is a high level of assurance, but is not a guarantee that an audit conducted in accordance with PSA will always detect a material misstatement when it exists. Misstatements can arise from fraud or error and are considered material if, individually or in the aggregate, they could reasonably be expected to influence the economic decisions of users taken on the basis of these financial statements.

As part of an audit in accordance with PSA, we exercise professional judgment and maintain professional skepticism throughout the audits. We also:

- Identify and assess the risks of material misstatement of the financial statements, whether due to fraud or error, design and perform audit procedures responsive to those risks, and obtain audit evidence that is sufficient and appropriate to provide a basis for our opinion. The risk of not detecting a material misstatement resulting from fraud is higher than for one resulting from error, as fraud may involve collusion, forgery, intentional omissions, misrepresentations, or the override of internal control.
- Obtain an understanding of internal control relevant to the audits in order to design audit procedures that are appropriate in the circumstances, but not for the purpose of expressing an opinion on the effectiveness of the Company's internal control.
- Evaluate the appropriateness of accounting policies used and the reasonableness of accounting estimates and related disclosures made by management.
- Conclude on the appropriateness of management's use of the going concern basis of accounting and, based on the audit evidence obtained, whether a material uncertainty exists related to events or conditions that may cast significant doubt on the Company's ability to continue as a going concern. If we conclude that a material uncertainty exists, we are required to draw attention in our auditors' report to the related disclosures in the financial statements or, if such disclosures are inadequate, to modify our opinion. Our conclusions are based on the audit evidence obtained up to the date of our auditors' report. However, future events or conditions may cause the Company to cease to continue as a going concern.

KPING

 Evaluate the overall presentation, structure and content of the financial statements, including the disclosures, and whether the financial statements represent the underlying transactions and events in a manner that achieves fair presentation.

We communicate with the Board of Directors and management regarding, among other matters, the planned scope and timing of the audits and significant audit findings, including any significant deficiencies in internal control that we identify during our audits.

Report on the Supplementary Information Required Under Revenue Regulations No. 15-2010 of the Bureau of Internal Revenue

Our audits were conducted for the purpose of forming an opinion on the basic financial statements taken as a whole. The supplementary information in Note 24 to financial statements is presented for purposes of filing with the Bureau of Internal Revenue and is not a required part of the basic financial statements. Such supplementary information is the responsibility of management. The supplementary information has been subjected to the auditing procedures applied in our audits of the basic financial statements. In our opinion, the supplementary information is fairly stated, in all material respects, in relation to the basic financial statements taken as a whole.

R.G. MANABAT & CO.

Gregorio I. Sambrano, Jr.

Partne

CPA License No. 088825

SEC Accreditation No. 1548-AR-1, Group A, valid until December 17, 2021

Tax Identification No. 152-885-329

BIR Accreditation No. 08-001987-36-2018

Issued September 20, 2018; valid until September 19, 2021

PTR No. MKT 8116783

Issued January 2, 2020 at Makati City

June 25, 2020 Makati City, Metro Manila





R.G. Manabat & Co. The KPMG Center, 9/F 6787 Ayala Avenue, Makati City Philippines 1226

Telephone

+63 (2) 8885 7000

Fax

+63 (2) 8894 1985

Website

home.kpmg/ph

Email

ph-inquiry@kpmg.com

REPORT OF INDEPENDENT AUDITORS TO ACCOMPANY FINANCIAL STATEMENTS FOR FILING WITH THE SECURITIES AND EXCHANGE COMMISSION

The Board of Directors and Stockholders Meritus Prime Distributions, Inc. 704 Federal Tower, Dasmariñas St. Binondo, Manila

We have audited the accompanying financial statements of Meritus Prime Distributions, Inc. (the "Company"), a wholly-owned subsidiary of Cosco Capital, Inc., as at and for the year ended December 31, 2019, on which we have rendered our report dated June 25, 2020.

In compliance with Revised Securities Regulation Code Rule 68, we are stating that the said Company has one (1) stockholder owning one hundred (100) or more shares.

R.G. MANABAT & CO.

GREGORIO I. SAMBRANO, JR. Partner

CPA License No. 088825

SEC Accreditation No. 1548-AR-1, Group A, valid until December 17, 2021

Tax Identification No. 152-885-329

BIR Accreditation No. 08-001987-36-2018

Issued September 20, 2018; valid until September 19, 2021

PTR No. MKT 8116783

Issued January 2, 2020 at Makati City

June 25, 2020 Makati City, Metro Manila

MERITUS PRIME DISTRIBUTIONS, INC. (A Wholly-owned Subsidiary of Cosco Capital,	O L
(A Wholly-owned Subsidiary of Cosco Capital,	Inc.
STATEMENTS OF FINANCIAL POSITION	2)/

			7.
			FORM SUBJECTION EVIEW January 1, 2018
		December 31,	January 1.
-		2018	2018
	December 31,	(As restated -	(As restated -
Note	2019	see Note 22)	see Note 22
			\
	, ,		P74,641,298
-			336,739,024
/	717,189,440	501,595,044	624,566,976
8	348,493,202	350.652.488	242,202,868
*	1,488,988,013	1,218,695,282	1,278,150,166
		-	
16	2,458,959	5,336,946	8,214,934
9	924,248	1,896,032	3,021,269
10, 19	883,080	873,936	842,310
18	855,851	876,124	1,081,766
	5,122,138	8,983,038	13,160,279
	P1,494,110,151	P1,227,678,320	P1,291,310,445
11 12, 19	P33,791,646 296,000,000 16,214,652	P51,564,573 - 12,018,068	P54,514,583 100,000,000 7,051,346
16, 19	2,913,534	3,096,405	2,842,870
14, 19	-	75,000,000	50,000,000
-			20,000,000
	348,919,832	141,679,046	234,408,79
47	700 452	764 009	1 401 44
	760,153		1,491,44 ⁻ 6,009,939
10, 13	760 153		7,501,380
			241,910,179
	349,079,303	140,007,400	241,310,17
11	P750 000 000	P750 000 000	P750,000,00
			299,297,50
у, т		23.,030,.01	
17	823,769	765,428	102,76
	1,144,430,166	1,082,320,832	1,049,400,26
	P1,494,110,151	186PA 1827 187 187 187	10,44
		The state of the s	A MINISTER P
		9	ED
	7 8 16, 9 10, 19 18 11, 19 16, 19 14, 19 17 16, 19	Note 2019 5,19 P44,277,185 6,19 379,028,186 7 717,189,440 8 348,493,202 1,488,988,013 16 2,458,959 9 9 924,248 10, 19 833,080 18 855,851 5,122,138 P1,494,110,151 11 P33,791,646 12, 19 296,000,000 16,214,652 2,913,534 14, 19 348,919,832 17 760,153 349,679,985 14 P750,000,000 14 P750,000,000 14 93,606,397 17 823,769 1,144,430,166	Note December 31, 2019 (As restated - see Note 22) 5,19 P44,277,185 P52,180,421 6,19 379,028,186 254,266,729 7 717,189,440 561,595,644 8 348,493,202 350,652,488 1,488,988,013 1,218,695,282 16 2,458,959 5,336,946 9 924,248 1,896,032 10,19 883,080 873,936 18 855,851 876,124 5,122,138 8,983,038 P1,494,110,151 P1,227,678,320 11 P33,791,646 P51,564,573 12,19 296,000,000 16,214,652 16,19 2,913,534 3,096,405 14,19 - 75,000,000 348,919,832 141,679,046 17 760,153 764,908 16,19 - 2,913,534 760,153 3,678,442 349,679,985 145,357,488 14 P750,000,000 P750,000,000 14 393,606,3

MERITUS PRIME DISTRIBUTIONS, INC. (A Wholly-owned Subsidiary of Cosco Capital, Inc.) STATEMENTS OF COMPREHENSIVE INCOME

		Years Ende	d December 31
			2018 (As restated -
	Note	2019	see Note 22)
NET SALES	13	P958,828,756	P923,272,269
COST OF GOODS SOLD	15	780,137,292	722,487,888
GROSS PROFIT		178,691,464	200,784,381
OPERATING EXPENSES			
Outside services		14,765,449	22,885,866
Advertising		12,850,187	53,151,355
Salaries and other employee benefits	17	12,377,632	12,672,637
Taxes and licenses		6,398,861	3,963,372
Deficiency taxes		6,278,733	4,693,252
Distribution cost		4,572,407	6,121,895
Depreciation and amortization	9, 16	3,883,119	4,028,554
Transportation and travel		2,526,242	2,791,031
Insurance		1,844,564	2,925,172
Representation and entertainment		671,203	1,010,694
Miscellaneous		2,644,878	2,046,512
		68,813,275	116,290,340
INCOME FROM OPERATIONS		109,878,189	84,494,041
OTHER CHARGES - Net			
Interest expense	12, 13,16	(14,785,316)	(1,163,628)
Foreign exchange losses - net		(4,459,441)	(1,499,373)
Interest income	5	187,919	1,763,212
Bank charges		(107,404)	(158,730)
Commission expense			(285,121)
		(19,164,242)	(1,343,640)
INCOME BEFORE INCOME TAX		90,713,947	83,150,401
PROVISION FOR INCOME TAX	18	28,662,954	25,892,498
NET INCOME		62,050,993	57,257,903
OTHER COMPREHENSIVE INCOME			
Item that will never be reclassified to profit or loss in subsequent periods Remeasurement gains on retirement			
benefits	. 17	83,345	946,662
Income tax effect	18	(25,004)	(283,999)
		58,341	662,663
TOTAL COMPREHENSIVE INCOME		P62,109,334	P57,920,566

See Notes to Financial Statements.



MERITUS PRIME DISTRIBUTIONS, INC. (A Wholly-owned Subsidiary of Cosco Capital, Inc.) STATEMENTS OF CHANGES IN EQUITY FOR THE YEARS ENDED DECEMBER 31, 2019 AND 2018

	Note	Capital Stock (Note 14)	Retained Earnings (Note 14)	Accumulated Remeasurements on Retirement Benefits (Note 17)	Total
Balances at January 1, 2018, as previously reported Restatements	22	P750,000,000 -	P299,491,129 (193,628)	P102,765	P1,049,593,894 (193,628)
Balances at January 1, 2018, as restated		750,000,000	299,297,501	102,765	1,049,400,266
Net income for the year, as previously reported Restatements	22	-	57,282,485 (24,582)	-	57,282,485 (24,582)
Net income for the year, as restated Other comprehensive income for the year		-	57,257,903	662,663	57,257,903 662,663
Total comprehensive income for the year, as restated			57,257,903	662,663	57,920,566
Cash dividends declared		-	(25,000,000)	-	(25,000,000)
Balances at December 31, 2018, as restated		750,000,000	331,555,404	765,428	1,082,320,832
Net income for the year Other comprehensive income for the year		1	62,050,993	- 58,341	62,050,993 58,341
Total comprehensive income for the year			62,050,993	58,341	62,109,334
Balances at December 31, 2019		P750,000,000	P393,606,397	P823,769	P1,144,430,166

See Notes to Financial Statements.

MERITUS PRIME DISTRIBUTIONS, INC. (A Wholly-owned Subsidiary of Cosco Capital, Inc.) STATEMENTS OF CASH FLOWS

		Years Ende	d December 31
			2018
	Note	2019	(As restated - see Note 22)
CASH FLOWS FROM OPERATING			
ACTIVITIES			
Income before income tax		P90,713,947	P83,150,401
Adjustments for:			
Interest expense	12,13,16	14,785,316	1,163,628
Depreciation and amortization	9, 16	3,883,119	4,028,554
Retirement benefits costs	17	211,090	220,129
Interest income	5	(187,919)	(1,763,212)
Unrealized foreign exchange loss (gain) - net		1,690	(21,409)
Operating income before working capital chang- Decrease (increase) in:	es	109,407,243	86,778,091
Trade and other receivables		(124,761,457)	82,472,295
Inventories		(155,593,796)	62,971,332
Prepaid expenses and other current assets		2,159,286	(108,449,620)
Decrease in trade and other payables		(18,515,943)	(2,874,340)
Cash generated from (used in) operations		(187,304,667)	120,897,758
Income taxes paid		(24,471,101)	(21,004,133)
Retirement benefits paid	17	(132,500)	-
Interest received	5	187,919	1,763,212
Net cash from (used in) operating activities		(211,720,349)	101,656,837
CASH FLOWS FROM INVESTING ACTIVITIES	_		
Additions to property and equipment	9	(33,348)	(25,329)
Increase in refundable deposits	10	(9,144)	(31,626)
Cash used in investing activities		(42,492)	(56,955)
CASH FLOWS FROM FINANCING ACTIVITIES	S		
Proceeds from availment of loans payable Payments of:	21	394,000,000	
Loans payable	21	(98,000,000)	(100,000,000)
Dividends	14, 21	(75,000,000)	_
Interest on loans	12, 21	(13,815,902)	(885,698)
Lease liabilities	16	(3,312,172)	(3,197,307)
Advances from parent company	13, 21	-	(20,000,000)
Net cash from (used in) financing activities		203,871,926	(124,083,005)
EFFECT OF EXCHANGE RATE			
CHANGES ON CASH		(P12,321)	P22,246
NET DECREASE IN CASH		(7,903,236)	(22,460,877)
CASH AT BEGINNING OF YEAR		52,180,421	74,641,298
CASH AT END OF YEAR	5	P44,277,185	P52,180,421

See Notes to Financial Statements.

MERITUS PRIME DISTRIBUTIONS, INC. (A Wholly-owned Subsidiary of Cosco Capital, Inc.) NOTES TO FINANCIAL STATEMENTS

1. Reporting Entity

Meritus Prime Distributions, Inc. (the "Company") was incorporated and registered with the Philippine Securities and Exchange Commission (SEC) on February 17, 2010 to engage primarily in buying, selling, importing, exporting, manufacturing, repackaging, preparing, bottling, and distribution on wholesale of all kinds of wines, spirits, liquors, beers, and other alcoholic and non-alcoholic beverages and drinks.

The Company is a wholly-owned subsidiary of Cosco Capital, Inc. ("Cosco" or "Parent Company"), a company incorporated in the Philippines. Cosco is the ultimate Parent Company and its shares of stock are listed for trading at the Philippine Stock Exchange (PSE).

The Company's registered office address is at Unit 704 Federal Tower, Dasmariñas St., Binondo, Manila.

2. Basis of Preparation

Statement of Compliance

The financial statements have been prepared in accordance with Philippine Financial Reporting Standards (PFRS). PFRS are based on International Financial Reporting Standards (IFRS) issued by the International Accounting Standards Board (IASB). PFRS which are issued by the Philippine Financial Reporting Standards Council (FRSC), consist of PFRS, Philippine Accounting Standards (PAS), and Philippine Interpretations based on the International Financial Reporting Interpretations Committee (IFRIC) interpretations.

This is the first set of the Company's annual financial statements in which PFRS 16, *Leases*, has been applied. Changes to significant accounting policies are described in Note 3.

Basis of Measurement

The financial statements have been prepared on the historical cost basis of accounting except for the retirement benefits liability which is measured at the present value of the defined benefits obligation.

Functional and Presentation Currency

The financial statements are measured using the currency of the primary economic environment in which the Company operates. The financial statements are presented in Philippine peso, which is also the Company's functional currency. All amounts are rounded to the nearest peso, except when otherwise indicated.

Authorization for Issuance of the Financial Statements

The accompanying financial statements of the Company as at and for the years ended December 31, 2019 and 2018 were approved and authorized for issue by the Company's Board of Directors (BOD) on June 9, 2020.

3. Summary of Significant Accounting Policies

The accounting policies set out below have been applied consistently to all years presented in these financial statements, except for the changes in accounting policies as explained below.

Adoption of New or Revised Standards Amendments to Standards and Interpretations

The Company has adopted the following new standard starting January 1, 2019 and accordingly, changed its accounting policies.

PFRS 16, Leases supersedes PAS 17, Leases and the related Philippine Interpretations. The new standard introduces a single lease accounting model for lessees under which all major leases are recognized on-balance sheet, removing the lease classification test. Lease accounting for lessors essentially remains unchanged except for a number of details including the application of the new lease definition, new sale-and-leaseback guidance, new sub-lease guidance, and new disclosure requirements.

Practical expedients and targeted reliefs were introduced including an optional lessee exemption for short-term leases (leases with a term of 12 months or less) and low-value items, as well as the permission of portfolio-level accounting instead of applying the requirements to individual leases. New estimates and judgmental thresholds that affect the identification, classification, and measurement of lease transactions, as well as requirements to reassess certain key estimates and judgments at each reporting date were introduced.

The Company applied PFRS 16 using the retrospective approach, under which the cumulative effect of initial application is recognized in retained earnings as at January 1, 2018. Accordingly, the comparative information presented, as at and for the year ended December 31, 2018, is restated.

The Company used the following practical expedients when applying PFRS 16 to leases previously classified as operating leases under PAS 17:

- Applied a single discount rate to a portfolio of leases with similar characteristics;
- Applied the exemption not to recognize right-of-use assets and lease liabilities for leases for which the lease term ends within 12 months of the date of initial application;
- Excluded initial direct costs from measuring the right of-use asset at the date of initial application; and
- Used hindsight when determining the lease term if the contract contains options to extend or terminate the lease.

Impact on Financial Statements

In transition to PFRS 16 on January 1, 2019 using the retrospective approach, the Company recognized right-of-use assets and lease liabilities on the commencement date of the lease agreement. Consequently, the cumulative effect of the transition was recognized on January 1, 2018. The impact on transition as at January 1, 2018 is presented in notes for prior period restatement (see Note 22)

As at January 1, 2018, the Company recognized ROU assets and lease liabilities amounting to P8,214,934 and P8,852,809, respectively. As at December 31, 2019 and 2018, the carrying amounts of ROU assets and lease liabilities are as follows:

	Note	2019	2018
ROU Assets - net	16	P2,458,959	P5,336,946
Lease liabilities	16	2.913.534	6.009.939

When measuring lease liabilities, the Company discounted lease payments using its incremental borrowing rate as of date of lease commencement date. The weighted average rate applied is 4.74%.

The Company has also adopted the following amendments to standards and interpretations which did not have any significant impact on the Company's financial statements.

- Philippine Interpretation IFRIC-23, Uncertainty over Income Tax Treatments
- PFRS 9, Financial Instruments Prepayment Features with Negative Compensation (Amendments)
- PAS 19, Employee Benefits Plan Amendment, Curtailment or Settlement (Amendments)
- Annual Improvements to PFRS Standards 2015-2017 Cycle various standards

Financial Instruments

Date of Recognition

The Company recognizes a financial asset or a financial liability in the statement of financial position when it becomes a party to the contractual provisions of the instrument. Purchases and sales of financial assets that require delivery of assets within the time frame established by regulation or convention in the marketplace are recognized on the settlement date.

Initial Recognition of Financial Instruments

Financial instruments are recognized initially at fair value. The initial measurement of financial instruments, except for those financial assets and financial liabilities classified or designated at fair value through profit or loss (FVTPL), includes transaction costs.

Classification and Measurement of Financial Instruments

On initial recognition, the Company classifies its financial assets in the following categories: measured at amortized cost, financial assets at FVTPL and financial assets at FVOCI. The classification depends on the business model for managing the financial assets and the contractual terms of its cash flows.

The Company classifies its financial liabilities as either financial liabilities at amortized cost or financial liabilities at FVTPL. The Company classifies all financial liabilities at amortized cost, except for:

- (a) financial liabilities designated by the Company at initial recognition as at FVTPL, when doing so results in more relevant information.
- (b) financial liabilities that arise when the transfer of a financial asset does not qualify for derecognition or when the continuing involvement approach applies.
- (c) contingent consideration recognized by the Company in a business combination which shall subsequently be measured at fair value with changes recognized in profit or loss.

(d) financial guarantee contracts and commitments to provide a loan at a below market interest rate which are initially measured at fair value and subsequently at higher of amortized amount and amount of loss allowance.

Management determines the classification of its financial assets and financial liabilities at initial recognition and, where allowed and appropriate, re-evaluates such designation at every reporting date.

Business Model Assessment

The Company makes an assessment of the objective of the business model in which a financial asset is held at a portfolio level because this best reflects the way the business is managed and information is provided to management. The information considered includes:

- the stated policies and objectives for the portfolio and the operation of those policies in practice. These include whether management's strategy focuses on earning contractual interest income, maintaining a particular interest rate profile, matching the duration of the financial assets to the duration of any related liabilities or expected cash outflows or realizing cash flows through the sale of the assets:
- how the performance of the portfolio is evaluated and reported to the Company's management;
- the risks that affect the performance of the business model (and the financial assets held within that business model) and how those risks are managed;
- how managers of the business are compensated e.g., whether compensation is based on the fair value of the assets managed or the contractual cash flows collected; and
- the frequency, volume and timing of sales of financial assets in prior periods, the reasons for such sales and expectations about future sales activity.

Solely Payments of Principal and Interest Assessment

Principal is defined as the fair value of the financial asset on initial recognition. 'Interest' is defined as consideration for the time value of money and for the credit risk associated with the principal amount outstanding during a particular period of time and for other basic lending risks and costs (e.g. liquidity risk and administrative costs), as well as a profit margin. In assessing whether the contractual cash flows are solely payments of principal and interest, the Company considers the contractual terms of the instrument. This includes assessing whether the financial asset contains a contractual term that could change the timing or amount of contractual cash flows such that it would not meet this condition. In making this assessment, the Company considers contingent events that would change the amount or timing of cash flows, terms that may adjust the contractual coupon rate, including variable-rate features, prepayment and extension features, and terms that limit the Company's claim to cash flows from specified assets (e.g. non-recourse features).

The Company has no financial assets classified as financial assets at FVTPL and FVOCI as at December 31, 2019.

Financial assets are not reclassified subsequent to their initial recognition unless the Company changes its business model for managing financial assets, in which case all affected financial assets are reclassified on the first day of the first reporting period following the change in the business model.

Financial Assets at Amortized Cost

A financial asset is measured at amortized cost if it is held within a business model whose objective is to hold assets to collect contractual cash flows and its contractual terms give rise on specified dates to cash flows that are solely payments of principal and interest on the principal amount outstanding.

Interest income, foreign exchange gains and losses and impairment are recognized in profit or loss. Any gain or loss on derecognition is recognized in profit or loss.

Included in this category are the Company's cash in banks, trade and other receivables and refundable deposits.

Financial Liabilities at Amortized Cost

This category pertains to financial liabilities that are not held for trading or designated as at FVTPL upon inception of the liability. These include liabilities arising from operations or borrowings. The financial liabilities are recognized initially at fair value and subsequently carried at amortized cost, taking into account the impact of applying the effective interest rate method of amortization for any related premium, discount and any directly attributable transaction costs. These financial liabilities are included in current liabilities if maturity is within twelve months from reporting date. Otherwise, these are classified as noncurrent liabilities.

This category includes the Company's trade and other payables (excluding statutory obligations), dividends payable, loans payable and lease liabilities as at December 31, 2019 and 2018.

Impairment of Financial Assets

The Company measures loss allowances at an amount equal to lifetime ECLs, except for debt securities that are determined to have low credit risk at the reporting date and other debt securities and bank balances for which credit risk has not increased significantly since initial recognition, which are measured at 12-month ECLs.

Loss allowances for trade and other receivables is always measured at an amount equal to lifetime ECLs.

When determining whether the credit risk of a financial asset has increased significantly since initial recognition and when estimating ECLs, the Company considers reasonable and supportable information that is relevant and available without undue cost or effort. This includes both quantitative and qualitative information and analysis, based on the Company's historical experience and informed credit assessment and including forward-looking information.

The Company assumes that the credit risk on a financial asset has increased significantly if it is more than 90 days past due. The Company considers a financial asset to be in default when the borrower is unlikely to pay its credit obligations to the Company in full, without recourse by the Company to actions such as realizing security (if any is held) or the financial asset is more than 90 days past due on any material credit obligation to the Company.

Lifetime ECLs are the ECLs that result from all possible default events over the expected life of a financial instrument. The 12-month ECLs are a portion of lifetime ECLs that represents the ECLs resulting from default events on the financial instrument that are possible within 12 months after the reporting date or a shorter period if the expected life of the instrument is less than 12 months.

The maximum period considered when estimating ECLs is the maximum contractual period over which the Company is exposed to credit risk.

ECLs are probability weighted-estimate of credit losses. Credit losses are measured as the present value of all cash shortfalls (i.e. the difference between the cash flows due to the entity in accordance with the contract and the cash flows that the Company expects to receive). ECLs are discounted at the effective interest rate of the financial asset.

At each reporting date, the Company assesses whether financial assets carried at amortized cost are credit-impaired. A financial asset is credit-impaired when one or more events that have a detrimental impact on the estimated future cash flows of the financial asset have occurred.

Evidence that a financial asset is credit-impaired includes the significant financial difficulty of the borrower or issuer, a breach of contract such as default, the restructuring of a loan or advance by the Company on terms that the Company would not consider otherwise, when it is probable that the borrower will enter bankruptcy or other financial reorganization, or the disappearance of an active market for a security because of financial difficulties.

Loss allowances for financial assets measured at amortized cost are deducted from the gross carrying amount of the assets.

Financial assets are written off when there is no reasonable expectation of recovery. The Company categorizes financial assets recorded at amortized cost for write off when a debtor fails to make payments or when it is probable that the receivable will not be collected. Where amortized cost financial assets have been written off, the Company continues to engage in enforcement activity to attempt to recover the receivable due. Where recoveries are made, these are recognized in profit or loss.

Derecognition of Financial Assets and Financial Liabilities

Financial Assets

A financial asset (or, where applicable, a part of a financial asset or part of a group of similar financial assets) is derecognized when:

- the rights to receive cash flows from the asset have expired;
- the Company retains the right to receive cash flows from the asset, but has assumed an obligation to pay them in full without material delay to a third party under a "pass-through" arrangement; or
- the Company has transferred its rights to receive cash flows from the asset and either: (a) has transferred substantially all the risks and rewards of the asset; or (b) has neither transferred nor retained substantially all the risks and rewards of the asset, but has transferred control of the asset.

When the Company has transferred its rights to receive cash flows from an asset and has neither transferred nor retained substantially all the risks and rewards of the asset nor transferred control of the asset, the asset is recognized to the extent of the Company's continuing involvement in the asset. Continuing involvement that takes the form of a guarantee over the transferred asset is measured at the lower of the original carrying amount of the asset and the maximum amount of consideration that the Company could be required to repay.

Financial Liabilities

A financial liability is derecognized when the obligation under the liability is discharged, cancelled or has expired.

When an existing financial liability is replaced by another from the same lender on substantially different terms, or the terms of an existing liability are substantially modified, such an exchange or modification is treated as a derecognition of the original liability and the recognition of a new liability. The difference in the respective carrying amounts is recognized in profit or loss.

Offsetting Financial Instruments

Financial assets and financial liabilities are offset and the net amount is reported in the statement of financial position if, and only if, there is a currently enforceable legal right to offset the recognized amounts and there is an intention to settle on a net basis, or to realize the asset and settle the liability simultaneously. This is not generally the case with master netting agreements, and the related assets and liabilities are presented gross in the statement of financial position.

Fair Value Measurement

Fair value is the price that would be received to sell an asset or paid to transfer a liability in an orderly transaction between market participants at the measurement date. The fair value measurement is based on the presumption that the transaction to sell the asset or transfer the liability takes place either in the principal market for the asset or liability, or in the absence of a principal market, in the most advantageous market for the asset or liability. The principal or the most advantageous market must be accessible to the Company.

The fair value of an asset or a liability is measured using the assumptions that the market participants would use when pricing the asset or liability, assuming that the market participants act in their economic best interest.

The Company uses valuation techniques that are appropriate in the circumstances and for which sufficient data are available to measure fair value, maximizing the use of relevant observable inputs and minimizing the use of unobservable inputs.

All assets and liabilities for which fair value is measured or disclosed in the financial statements are categorized within the fair value hierarchy, described as follows, based on the lowest level input that is significant to the fair value measurement as a whole:

- Level 1 Quoted (unadjusted) market prices in active markets for identical assets or liabilities.
- Level 2 Valuation techniques for which the lowest level input that is significant to the fair value measurement is directly or indirectly observable.
- Level 3 Valuation techniques for which the lowest level input that is significant to the fair value measurement is unobservable.

For assets and liabilities that are recognized in the financial statements on a recurring basis, the Company determines whether transfers have occurred between Levels in the hierarchy by reassessing categorization (based on the lowest level input that is significant to the fair value measurement as a whole) at the end of each reporting period.

For the purpose of fair value disclosures, the Company has determined classes of assets and liabilities on the basis of the nature, characteristics and risks of the asset or liability and the level of the fair value hierarchy as explained above.

As at December 31, 2019 and 2018, no financial asset or financial liability was recognized at fair value. The Company has no other assets or liabilities with recurring and non-recurring fair value measurements.

Inventories

Inventories, which consist of spirits and wines, are valued at the lower of cost and net realizable value (NRV). Cost is comprised of purchase price, expenditure incurred in acquiring the inventories and other costs incurred in bringing them to their present location and condition. Cost is determined using the first-in, first-out method.

NRV represents the estimated selling price less costs to be incurred in marketing, selling and distribution. In determining the NRV, the Company considers any adjustment necessary to write-down inventories to NRV for slow-moving and near expiry products based on physical inspection and management evaluation.

Prepaid Expenses and Other Current Assets

Prepaid Expenses and Advances

Prepaid expenses and advances represent expenses not yet incurred but already paid in cash. Prepaid expenses and advances are initially recorded as assets and measured at the amount of cash paid. Subsequently, these are charged to profit or loss as these are consumed in operations or expire with the passage of time.

Prepaid expenses and advances are classified in the statement of financial position as current asset when the cost of goods or services related to the prepayment are expected to be incurred within one (1) year from the reporting date. Otherwise, prepayments are classified as noncurrent assets.

Value-added Tax (VAT)

Revenues, expenses and assets are recognized net of the amount of VAT, except:

- where the tax incurred on a purchase of assets or services is not recoverable from the taxation authority, in which case the tax is recognized as part of the cost of acquisition of the asset or as part of the expense item as applicable; and
- receivables and payables that are stated with the amount of tax included.

The net amount of tax recoverable from, or payable to, the taxation authority is included as part of "Prepaid expenses and other current assets" account or "Trade and other payables" account in the statement of financial position.

Refundable Deposits

Refundable deposits are cash paid for the lease agreements covering the office spaces and warehouse which are expected to be refunded upon the termination of the lease. These are carried at net realizable value and classified as current for leases which will expire within 12 months from the reporting period otherwise, these will be classified as noncurrent.

Property and Equipment

Property and equipment are stated at cost less accumulated depreciation and amortization and any impairment in value. The initial cost of items of property and equipment consists of its purchase price, including import duties and any directly attributable costs of bringing the asset to its working condition and location for its intended use. Expenditures incurred after the property and equipment have been put into operation, such as repairs and maintenance and overhaul costs, are normally charged to profit or loss in the period the costs are incurred. In situations where it can be clearly demonstrated that the expenditures have resulted in an increase in the future economic benefits expected to be obtained from the use of an item of property and equipment beyond its originally assessed standard of performance, the expenditures are capitalized as an additional cost of the item of property and equipment.

Depreciation and amortization are computed on a straight-line basis over the estimated useful lives of the assets as follows:

	Number of Years
Transportation and delivery equipment	5
Furniture and fixtures	2
Office equipment	2
Leasehold improvements	3 or lease term,
	whichever is shorter

Depreciation and amortization of an item of property and equipment begins when it becomes available for use, i.e., when it is in the location and condition necessary for it to be capable of operating in the manner intended by management. Depreciation or amortization ceases at the earlier of the date that the item is classified as held for sale (or included in a disposal group that is classified as held for sale) in accordance with PFRS 5, Noncurrent Assets Held for Sale and Discontinued Operations, and the date the asset is derecognized.

The estimated useful lives and depreciation and amortization method are reviewed periodically to ensure that the periods and method of depreciation and amortization are consistent with the expected pattern of economic benefits from items of property and equipment.

Fully depreciated assets are retained in the accounts until they are no longer in use and no further depreciation is recognized in the profit or loss. When assets are retired or otherwise disposed of, the cost and the related accumulated depreciation and amortization and any impairment in value are removed from the accounts and any resulting gain or loss is recognized in profit or loss.

Borrowing Costs

Borrowing costs are capitalized if they are directly attributable to the acquisition, construction or production of a qualifying asset. The capitalization of borrowing costs: (i) commences when the activities to prepare the asset are in progress and expenditures and borrowing costs are being incurred; (ii) is suspended during the extended periods in which active development, improvement and construction of the assets are interrupted; and (iii) ceases when substantially all the activities necessary to prepare the assets are completed. If the resulting carrying amount of the asset exceeds its recoverable amount, an impairment loss is recorded. Borrowing costs include interest charges and other costs incurred in connection with the borrowing of funds.

Other borrowing costs are recognized as expense in the period in which they are incurred.

Impairment of Noncurrent Nonfinancial Assets

The Company assesses at end of each reporting period whether there is indication that its noncurrent nonfinancial assets which include property and equipment may be impaired. If any such indication exists and where the carrying amount exceeds the estimated recoverable amount, the assets or the cash generating unit (CGU) are written down to their recoverable amounts. The recoverable amount of the nonfinancial assets is the greater of fair value less cost to sell and value-in-use. The fair value less cost to sell is the amount obtainable from the sale of an asset in an arm's length transaction. In assessing value-in-use, the estimated future cash flows are discounted to their present value using a pre-tax discount rate that reflects current market assessments of the time value of money and the risks specific to the asset. For an asset that does not generate largely independent cash inflows, the recoverable amount is determined for the CGU to which the asset belongs. Impairment losses, if any, are recognized in profit or loss in those expense categories consistent with the function of the impaired asset.

A previously recognized impairment loss is reversed only if there has been a change in the estimates used to determine the asset's recoverable amount since the last impairment loss was recognized. If that is the case, the carrying amount of the asset is increased to its recoverable amount. The increased amount cannot exceed the carrying amount that would have been determined, net of depreciation and amortization, had no impairment loss been recognized for the asset in prior years. Such reversal is recognized unless the asset is carried at revalued amount, in which case the reversal is treated as a revaluation increase. After such a reversal, the depreciation and amortization charge are adjusted in future periods to allocate the asset's revised carrying amount on a systemic basis over its remaining useful life.

Capital Stock

Ordinary or Common shares are classified as equity. The proceeds from the issuance of ordinary or common shares are presented in equity as capital stock to the extent of the par value of the issued and outstanding shares and any excess of the proceeds over the par value of the shares issued, less any incremental costs directly attributable to the issuance, net of tax, is presented in equity as additional paid-in capital.

Retained Earnings

Retained earnings represent the cumulative balance of periodic net income or loss, dividend contributions, correction of prior year errors, effect of changes in accounting policy and other capital adjustments.

Dividends on Common Shares

Cash dividends on common shares are recognized as liability and deducted from equity when approved by the BOD of the Company. Stock dividend declared but not yet issued is presented as "Capital stock dividend distributable" in the statement of financial position. When the stock dividends are declared, the amount of stock dividends are treated as transfers from retained earnings to common shares.

Dividends for the year that are approved after the reporting date are dealt with as an event after the reporting date.

Revenue Recognition

Revenue from contracts with customers is recognized upon transfer of goods to the customer at an amount that reflects the consideration to which the Company expects to be entitled in exchange for those goods.

The following specific recognition criteria must also be met before revenue is recognized:

Sale of Goods

Revenue is recognized at the point in time when control of the asset is transferred to the customer, generally upon delivery. If it is probable that discounts will be granted and the amount can be measured reliably, then the discount is recognized as a reduction of revenue as the sales are recognized. Revenue is recognized net of variable consideration such as discounts, rebates, listing and slotting fees/display allowances and certain payments to customers post the initial sale of goods.

Interest Income

Interest income is recognized in profit or loss as it accrues, taking into account the effective yield on the asset.

Cost and Expense Recognition

Cost of Goods Sold

Cost of goods sold is recognized when goods are shipped to the buyer. Expenses are recognized upon utilization of services or at the date they are incurred.

Operating Expenses

Operating expenses are costs incurred to sell or distribute the goods and administering the business. It includes documentation processing and delivery, among others. Operating expenses are expensed as incurred.

Other Comprehensive Income

Other comprehensive income comprises items of income and expense (including items previously presented under the statement of changes in equity) that are not recognized in profit or loss for the year in accordance with PFRS.

Employee Benefits

Short-term Employee Benefits

Short-term employee benefits are expensed as the related service is provided. A liability is recognized for the amount expected to be paid if the Company has a present legal or constructive obligation to pay this amount as a result of the past service provided by the employee and the obligation can be estimated reliably.

Retirement Benefits Liability and Costs

The Company has an unfunded, noncontributory defined benefits retirement plan covering substantially all permanent, regular and full-time employees. The Company's obligation in respect of the defined benefits is calculated by estimating the amount of the future benefits that employees have earned in the current and prior period and discounting that amount.

The calculation of defined benefits obligations is performed on a periodic basis by a qualified actuary using the projected unit credit method.

Remeasurements of the retirement benefits liability, which comprise of actuarial gains and losses, are recognized immediately in other comprehensive income. The Company determines the interest expense on the retirement benefits liability for the period by applying the discount rate used to measure the retirement benefits liability at the beginning of the annual period to the then retirement benefits liability, taking into account any changes in the retirement benefits liability during the period as a result of benefit payments, if any. Interest expense and other expenses related to defined benefits plans are recognized in profit or loss.

When the benefits of the plan are changed or when the plan is curtailed, the resulting change in benefit that relates to past service or gain or loss on curtailment is recognized immediately in profit or loss. The Company recognizes gains or losses on the settlement of defined benefits plans when the settlement occurs.

Leases

At inception of a contract, the Company assesses whether a contract is, or contains, a lease. A contract is, or contains, a lease if the contract conveys the right to control the use of an identified asset for a period of time in exchange for consideration. To assess whether a contract conveys the right to control the use of an identified asset, the Company assesses whether:

- the contract involves the use of an identified asset this may be specified explicitly or implicitly and should be physically distinct or represent substantially all of the capacity of a physically distinct asset. If the supplier has a substantive substitution right, then the asset is not identified;
- the Company has the right to obtain substantially all of the economic benefits from use of the asset throughout the period of use; and,
- the Company has the right to direct the use of the asset. The Company has this right when it has the decision-making rights that are most relevant to changing how and for what purpose the asset is used. In rare cases where the decision about how and for what purpose the asset is used is predetermined, the Company has the right to direct the use of the asset if either:
 - the Company has the right to operate the asset; or
 - the Company designed the asset in a way that predetermines how and for what purpose it will be used.

This policy is applied to contracts entered into, or changed, on or after January 1, 2019.

At inception or on reassessment of a contract that contains a lease component, the Company allocates the consideration in the contract to each lease component on the basis of their relative stand-alone prices.

Company as Lessee

The Company recognizes a ROU asset and a lease liability at the lease commencement date. The ROU asset is initially measured at cost, which comprises the initial amount of the lease liability adjusted for accrued rent payable at or before the commencement date, plus any initial direct costs incurred and an estimate of costs to dismantle and remove the underlying asset or to restore the underlying asset or the site on which it is located, less any lease incentives received.

The ROU asset is subsequently amortized using the straight-line method from the commencement date to the end of the lease term unless the lease transfers ownership of the underlying asset to the Company by the end of the lease term or the cost of the ROU asset reflects that the Company will exercise a purchase option. In that case, the ROU asset will be amortized over the useful life of the underlying asset, which is determined on the same basis as those of property and equipment. In addition, the ROU asset is periodically reduced by impairment loss, if any, and adjusted for certain remeasurements of the lease liability. The ROU asset is presented as a separate line item in the statement of financial position.

The lease liability is initially measured at the present value of the lease payments that are not paid at the commencement date, discounted using the interest rate implicit in the lease or, if that rate cannot be readily determined, the Company's incremental borrowing rate. Generally, the Company uses its incremental borrowing rate as the discount rate.

Lease payments included in the measurement of the lease liability comprise the following: (a) fixed payments, including in-substance payments; (b) variable lease payments that depend on an index or a rate, initially measured using the index or rate as at the commencement date; (c) amounts expected to be payable under a residual value guarantee; and, (d) the exercise price under a purchase option the Company is reasonably certain to exercise, lease payments in an optional renewal period if the Company is reasonably certain to exercise and extension option, and penalties for early termination of a lease unless the Company is reasonably certain not to terminate early.

The lease liability is measured at amortized cost using the effective interest method. It is remeasured when there is a change in future lease payments arising from a change in an index or rate; if there is a change in the Company's estimate of the amount expected to be payable under a residual value guarantee; or, if the Company changes its assessment of whether it will exercise a purchase, extension, or termination option.

When the lease liability is remeasured in this way, a corresponding adjustment is made to the carrying amount of the ROU asset, or is recorded in profit or loss if the carrying amount of the ROU asset has been reduced to zero.

The Company has presented interest expense on the lease liability separately from the depreciation charge for the ROU asset. The interest expense on lease liability is presented under "Costs and expenses" in profit or loss.

Income Taxes

Provision for income tax is composed of current income tax and deferred income tax. Provision for income tax is recognized in profit or loss except to the extent that it relates to items recognized directly in equity or in other comprehensive income, in which case, it is recognized directly in equity or in other comprehensive income.

Current Income Tax

Current income tax assets and liabilities for the current and prior periods are measured at the amount expected to be recovered from or paid to the taxation authorities. The tax rates and tax laws used as basis to compute the amount are those that have been enacted or substantively enacted at the reporting date.

Deferred Income Tax

Deferred income tax is provided, using the balance sheet liability method, on all temporary differences at the reporting date between the tax bases of assets and liabilities and their carrying amounts for financial reporting purposes.

Deferred income tax liabilities are recognized for all taxable temporary differences. Deferred income tax assets are recognized for all deductible temporary differences, to the extent that it is probable that sufficient future taxable profits will be available against which the deductible temporary differences can be utilized.

The carrying amount of deferred income tax assets is reviewed at each reporting date and reduced to the extent that it is no longer probable that sufficient future taxable profits will be available to allow all or part of the deferred income tax assets to be utilized

Deferred income tax assets and deferred income tax liabilities are measured at the tax rates that are expected to apply to the year when the asset is realized or the liability is settled, based on tax rates and tax laws that have been enacted or substantively enacted at the reporting date.

Deferred income tax assets and deferred income tax liabilities are offset, if a legally enforceable right exists to offset current income tax assets against current income tax liabilities and the deferred income taxes relate to the same taxable entity and the same taxation authority.

Related Party Transactions and Relationships

Related party relationships exist when the party has the ability to control, directly or indirectly, through one or more intermediaries, or exercise significant influence over the other party in making financial and operating decisions. Such relationships also exist between and/or among entities which are under common control with the reporting entity and its key management personnel, directors or stockholders. In considering each possible related party relationship, attention is directed to the substance of the relationship, and not merely to the legal form. Related parties may be individual or corporate entities.

Foreign Currency Denominated Transactions and Translation

Transactions in foreign currencies are recorded using the functional currency exchange rate at the date of transaction. Outstanding monetary assets and monetary liabilities denominated in foreign currencies are translated using the closing exchange rate at the reporting date. All differences are taken to profit or loss. Non-monetary items that are measured in terms of historical cost in a foreign currency are translated using the exchange rates as at the dates of the initial transactions.

Provisions

Provisions are recognized when the Company has a present obligation (legal or constructive) as a result of a past event, it is probable (i.e., more likely than not) that an outflow of resources embodying economic benefits will be required to settle the obligation, and a reliable estimate can be made of the amount of the obligation. Where the Company expects some or all of the provision to be reimbursed, the reimbursement is recognized as a separate asset, but only when the reimbursement is virtually certain. The expense relating to any provision is presented in profit or loss, net of reimbursement. If the effect of the time value of money is material, provisions are discounted using the current pre-tax rate that reflects, where appropriate, the risks specific to the liability. Where discounting is used, the increase in the provision due to the passage of time is recognized as interest expense. Provisions are reviewed at each reporting date and adjusted to reflect the current best estimate.

Contingencies

Contingent liabilities are not recognized in the financial statements but are disclosed in the notes to financial statements unless the outflow of resources embodying economic benefits is remote. Contingent assets are not recognized in the financial statements but disclosed in the notes to financial statements when an inflow of economic benefits is probable.

Events After the Reporting Date

Events after the reporting date that provide additional information about the Company's position at the reporting date (adjusting events) are reflected in the financial statements. Events after the reporting date that are not adjusting events are disclosed in the notes to financial statements when material.

Standards Issued but Not Yet Adopted

A number of new standards, amendments to standards and interpretations are effective for annual periods beginning after January 1, 2019. However, the Company has not applied the following relevant and applicable new or amended standards and interpretations in preparing these financial statements. Unless otherwise stated, none of these are expected to have a significant effect on the Company's financial statements.

The Company plans to adopt the following new or amended standards and interpretations on the respective effective dates, as applicable.

Effective January 1, 2020

• Amendments to References to Conceptual Framework in PFRS Standards sets out amendments to PFRS Standards, their accompanying documents and PFRS practice statements to reflect the issuance of the revised Conceptual Framework for Financial Reporting in 2018 (2018 Conceptual Framework). The 2018 Conceptual Framework includes a new chapter on measurement, guidance on reporting financial performance, improved definitions of an asset and a liability and guidance supporting these definitions, and clarifications in important areas, such as the roles of stewardship, prudence and measurement uncertainty in financial reporting.

Some Standards, their accompanying documents and PFRS practice statements contain references to, or quotations from, the International Accounting Standards Committee (IASC)'s Framework for the Preparation and Presentation of Financial Statements adopted by the International Accounting Standards Board (IASB) in 2001 or the Conceptual Framework for Financial Reporting issued in 2010. The amendments update some of those references and quotations so that they refer to the 2018 Conceptual Framework, and makes other amendments to clarify which version of the Conceptual Framework is referred to in particular documents.

The Company plans to adopt the amendments to standard on the required effective date.

- PAS 1, Presentation of Financial Statements and PAS 8, Accounting Policies, Changes in Accounting Estimates and Errors Definition of Material (Amendments) refine the definition of material. The amended definition of material states that information is material if omitting, misstating or obscuring it could reasonably be expected to influence the decisions that the primary users of general purpose financial statements make on the basis of those financial statements, which provide financial information about a specific reporting entity. The amendments clarify the definition of material and its application by:
 - (a.) raising the threshold **at which information** becomes material by replacing the term "could influence" with "could reasonably be expected to influence";
 - (b.) including the concept of "obscuring information" alongside the concept of "omitting" and "misstating" information in the definition;
 - (c.) clarifying that the users to which the definition refers are the primary users of general purpose financial statements referred to in the Conceptual Framework:
 - (d.) clarifying the explanatory paragraphs accompany the definition; and
 - (e.) aligning the wording of the definition of material across PFRS Standards and other publications.

The amendments are expected to help entities make better materiality judgments without substantively changing existing requirements.

The amendments apply prospectively. Earlier application is permitted.

4. Management's Use of Judgments, Accounting Estimates, and Assumptions

The preparation of the financial statements in accordance with PFRS requires management to exercise judgments, make accounting estimates and use assumptions that affect reported amounts of assets, liabilities, income and expenses and related disclosures. Future events may occur which will cause the assumptions used in arriving at the accounting estimates to change. The effects of any change in accounting estimates are reflected in the financial statements as they become reasonably determinable.

Accounting judgments, estimates and assumptions are continually evaluated and are based on historical experience and other factors including expectations of future events that are believed to be reasonable under the circumstances.

Judgments

In the process of applying the Company's accounting policies, management has made the following judgments, apart from those involving estimation, which has the most significant effect on the amounts recognized in the financial statements.

Determination of the Company's Functional Currency

The Company considers factors, including but not limited to, the currency that mainly influences sales prices of its goods and the currency in which receipts from operating activities are usually retained. Based on the economic substance of the underlying circumstances relevant to the Company, the functional currency has been determined to be the Philippine peso. It is the currency that mainly influences the Company's operations.

Identifying a Lease

The Company uses its judgment in assessing that a contract is, or contains, a lease when the contract conveys the right to control the use of an identified asset for a period of time in exchange for consideration. The Company has the right to control the asset if it has the right to obtain substantially all of the economic benefits from the use of the identified asset and the right to direct the use of the identified asset. The Company reassesses whether a contract is, or contains, a lease only if the terms and conditions of the contract are changed.

As a Lessee. The Company has entered into various contracts for the lease of warehouse space. The Company has determined that it has the right to control the use of the identified assets over their respective lease terms (see Note 16).

Determining Term and Discount Rate of Lease Arrangements

Where the Company is the lessee, management is required to make judgments about the lease term and the appropriate discount rate to calculate the present value of the lease payments.

The lease payments are discounted using the interest rate implicit in the lease. If that rate cannot be readily determined, which is generally the case for leases entered into by the Company as lessee, management uses the incremental borrowing rate, being the rate that the Company would have to pay to borrow the funds necessary to obtain an asset of similar value to the right-of-use asset in a similar economic environment with similar terms, security and conditions.

To determine the incremental borrowing rate, the Company uses an approach that starts with a risk-free interest rate adjusted for credit risk for leases held by the Company and makes adjustments specific to the lease.

In determining the lease term, management considers all facts and circumstances that create an economic incentive to exercise an extension option, or not exercise a termination option. Extension options (or periods after termination options) are only included in the lease term if it is reasonably certain that the lease will be extended (or not terminated) and, as such, included within lease liabilities.

For leases of warehouse, the following factors are usually the most relevant:

- If any leasehold improvements are expected to have a significant remaining value, the Company is typically reasonably certain to extend (or not terminate).
- If there are significant penalties to terminate (or not extend), the Company is typically reasonably certain to extend (or not terminate).
- Otherwise, the Company considers other factors, including historical lease durations, the costs and business disruption required to replace the leased asset, enforceability of the option, and business and other developments.

The lease term is reassessed if an option is actually exercised (or not exercised) or the Company becomes obliged to exercise (or not exercise) it. The assessment of reasonable certainty is only revised if a significant event or a significant change in circumstances occurs, which affects this assessment, and is within the lessee's control, for example, when significant investment in the store is made which has a useful life beyond the current lease term

Recognition of Revenue

The Company uses its judgment in determining the timing of the transfer of control on the goods that it delivered. The Company determined that the control is transferred for sale of goods when the Company has transferred physical possession of the goods and obtained the right to payment for the goods which is upon the customer's acceptance of the goods at the customer's warehouse.

Accounting Estimates and Assumptions

The key estimates and assumptions concerning the future and other key sources of estimation uncertainty at the reporting date that have significant risk of causing a material adjustment to the carrying amounts of assets and liabilities within the next financial year are described below:

Allowance for Impairment Losses on Trade and Other Receivables and Refundable Deposits

The Company uses the expected credit loss model in estimating the level of allowance which includes forecasts of future events and conditions. A credit loss is measured as the present value of all cash shortfalls (the difference between the cash flows that the Company expects to receive). The model represents a probability-weighted estimate of the difference over the remaining life of the receivables. The maturity of the Company's receivables is less than one year so the lifetime expected credit loss and the 12-month expected credit losses are similar. In addition, management assessed that the credit risk for its trade and other receivables and refundable deposits as at the reporting date are low as discussed in Note 19, therefore the Company did not have to assess whether a significant increase in credit risk has occurred. An increase in the allowance for impairment losses would increase the recorded operating expenses and decrease current assets.

The Company uses an allowance matrix to measure the ECLs of its trade receivables from individual customers. Loss rates are calculated using a "roll rate" method based on the probability of a receivable progressing through successive stages of delinquency to write-off. The loss rates computed were based on actual credit loss experience over the last three years. As the profile of the Company's trade receivables is substantially current and past due trade receivables are no more than one year, the computed estimated allowance using the loss rates is not significant to the Company's financial statements.

The combined carrying amounts of the Company's trade and other receivables and refundable deposits are P379,911,266 and P255,140,665 as at December 31, 2019 and 2018, respectively (see Notes 6, 10 and 19).

Determination of Net Realizable Value (NRV) of Inventories

The Company's estimates of the NRV of inventories are based on the most reliable evidence available at the time the estimates are made, of the amount that the inventories are expected to be realized. These estimates consider the inventory obsolescence, physical deterioration, fluctuations of price or cost directly relating to events occurring after the end of the period to the extent that such events confirm conditions existing at the end of the period. A new assessment is made at NRV in each subsequent period. When the circumstances that previously caused inventories to be written down below cost no longer exist or when there is a clear evidence of an increase in NRV because of changes in economic circumstances, the amount of the write-down is reversed so that the new carrying amount is the lower of the cost and the revised NRV.

The carrying amounts of inventories as at December 31, 2019 and 2018 are P717,189,440 and P561,595,644, respectively (see Note 7). No allowance to reduce inventory to NRV was recognized in 2019 and 2018.

Estimation of Useful Lives of Property and Equipment

The Company estimates the useful lives of property and equipment based on the period over which these assets are expected to be available for use. The estimated useful lives of property and equipment are reviewed periodically and are updated if expectations differ from previous estimates due to asset utilization, internal technical evaluation, technological changes, environmental and anticipated use of the assets tempered by related industry benchmark information. It is possible that future financial performance could be materially affected by changes in these estimates brought about by changes in the factors mentioned. Any reduction in the estimated useful lives of the property and equipment would increase depreciation and amortization expense and decrease noncurrent assets.

The estimated useful life of property and equipment is discussed in Note 3 to financial statements. There is no change in the estimated useful life of property and equipment in 2019 and 2018.

The carrying amounts of property and equipment as at December 31, 2019 and 2018 amounted to P924,248 and P1,896,032, respectively (see Note 9).

Estimation of Retirement Benefits Liability and Costs

The cost of defined benefits retirement plans, as well as the present value of the retirement benefits obligation, is determined using actuarial valuations. The actuarial valuations involve making various assumptions. These include the determination of the discount rates, and future salary increases, among others. Due to the complexity of the valuation, the underlying assumptions and its long-term nature, defined benefits obligations are highly sensitive to changes in these assumptions. All assumptions are reviewed at each reporting period.

The Company has retirement benefits liability amounting to P760,153 and P764,908 as at December 31, 2019 and 2018, respectively (see Note 17).

Recognition of Deferred Income Tax Assets

The Company reviews its deferred income tax assets at each reporting date and reduces the carrying amount to the extent that it is no longer probable that sufficient future taxable profits will be available to allow all or part of the deferred income tax assets to be utilized. The Company also reviews the expected timing and tax rates upon reversal of temporary differences and adjusts the impact on deferred income tax accordingly. The Company's assessment on the recognition of deferred income tax assets is based on the forecasted taxable income of the subsequent reporting periods. This forecast is based on the Company's past results and future expectations on revenues and expenses. While the Company believes that its assumptions are appropriate and reasonable, significant changes in these assumptions may materially affect the Company's assessment of the realizability of deferred income tax assets and may lead to future addition to the provision for deferred income tax.

The Company has recognized deferred income tax assets amounting to P855,851 and P876,124 as at December 31, 2019 and 2018, respectively (see Note 18).

5. Cash

This account consists of:

	Note	2019	2018
Cash on hand		P164,000	P191,000
Cash in banks	19	44,113,185	51,989,421
		P44,277,185	P52,180,421

Cash in banks earns interest at the respective bank deposit rates.

Interest income recognized in profit or loss amounted to P187,919 and P1,763,212 in 2019 and 2018, respectively.

6. Trade and Other Receivables

This account consists of:

	Note	2019	2018
Trade:			
Related parties	13	P247,536,614	P167,548,864
Third parties		65,462,999	55,195,223
Non-trade		67,344,199	32,699,199
Receivable from employees		188,296	327,365
	19	380,532,108	255,770,651
Less allowance for impairment losses on			
trade receivables		1,503,922	1,503,922
	19	P379,028,186	P254,266,729

The Company's trade receivables are non-interest-bearing and are generally on a 30 to 60-day credit term.

Non-trade receivables pertain to receivables from suppliers for the reimbursements of expenses made by the Company for brand promotions. These are non-interest-bearing and are generally on a 30-day credit term.

7. Inventories

This account consists of:

Note	2019	2018
	P668,311,496	P521,809,925
	48,877,944	39,785,719
15	P717,189,440	P561,595,644
		P668,311,496 48,877,944

Cost of goods sold recognized in profit or loss amounted to P780,137,292 and P722,487,888 in 2019 and 2018, respectively (see Note 15).

8. Prepaid Expenses and Other Current Assets

This account consists of:

2019	2018
P325,526,836	P303,986,181
14,055,381	46,430,770
7,143,422	-
885,411	34,537
882,152	201,000
P348,493,202	P350,652,488
	P325,526,836 14,055,381 7,143,422 885,411 882,152

Advances to suppliers pertain to partial down payment made by the Company to suppliers and will be applied against future progress billings.

9. Property and Equipment

The movements and balances in this account are as follows:

	Transportation and Delivery Equipment	Furniture and Fixtures	Office Equipment	Leasehold Improvements	Total
Cost December 31, 2017 Additions	P8,953,451	P1,051,430 20,955	P560,377 4,374	P1,794,809	P12,360,067 25,329
December 31, 2018 Additions	8,953,451	1,072,385	564,751 33,348	1,794,809	12,385,396 33,348
December 31, 2019	8,953,451	1,072,385	598,099	1,794,809	12,418,744
Accumulated Depreciation and Amortization	0.054.004	805 503	402 500	4 704 900	0 228 700
December 31, 2017 Depreciation and amortization	6,254,904 922,269	805,523 17 4,10 5	483,562 54,192	1,794,809	9,338,798 1,150,566
December 31, 2018 Depreciation and	7,177,173	979,628	537,754	1,794,809	10,489,364
amortization	886,452	90,834	27,846		1,005,132
December 31, 2019	8,063,625	1,070,462	565,600	1,794,809	11,494,496
Carrying Amounts December 31, 2018	P1,776,278	P92,757	P26,997	Р-	P1,896,032
December 31, 2019	P889,826	P1,923	P32,499	Р-	P924,248

Depreciation and amortization expense for the years ended December 31, 2019 and 2018 were charged as part of operating expenses.

Fully depreciated property and equipment that are still being used by the Company have a total cost of P9,712,032 and P7,427,899 as at December 31, 2019 and 2018, respectively.

10. Refundable Deposits

This account consists of:

	Note	2019	2018
Security deposits	16	P715,229	P706,085
Others		167,851	167,851
	19	P883,080	P873,936

11. Trade and Other Payables

This account consists of:

	Note	2019	2018
Trade payables	19	P11,226,047	P8,137,340
Nontrade payables:			
Third parties	19	19,534,167	30,292,247
Related parties	13, 19	1,511,480	1,086,113
Accrued expenses	19	686,733	389,768
Statutory obligations		511,203	868,348
Output VAT - net			10,538,341
Others	19	322,016	252,416
		P33,791,646	P51,564,573

Trade payables are non-interest-bearing and are generally on a 30 to 60-day payment term.

Non-trade payables are amounts owed to non-trade suppliers such as manpower agencies, freight companies, interest payable on loans and other non-trade transactions. These are non-interest-bearing and are generally on a 30-day payment term, except for related party balance which is due on demand.

Accrued expenses consist mainly of accruals for utilities and other operating charges.

12. Loans Payable

In 2019, the Company entered into various unsecured, short-term loans with a maturity of less than one year from Metropolitan Bank and Trust Company and Asia United Bank totaling to P81,000,000 with a fixed annual interest of 4.50% to 5.50% and P215,000,000 with fixed annual interest of 4.75% to 6.00%, respectively. The proceeds from these loan availments were intended to finance the Company's working capital requirements.

Interest expense recognized in profit or loss relating to these loans amounted to P14,569,549 and P750,191 in 2019 and 2018, respectively. As at December 31, 2019, outstanding interest payable related to these loans recorded as part of "Nontrade payables" under "Trade and other payables" account in the statement of financial position amounted to P753,647 (see Note 11).

13. Related Party Transactions

Transactions and account balances with related parties as at and for the years ended December 31 are as follows:

			Transactions	Outstandin	g Balance		
Category	Year	Note	During the Year	Trade Receivables	Nontrade Payable	Terms	Conditions
Parent Company							
 Interest 	2019		P -	P -	Р-	Monthly	Unsecured
	2018		59,000	-	-		
Entities under Common Control							
 Sale of goods 	2019	6, a	734,974,442	247,536,614		30 days	Unsecured;
· ·	2018	6, a	698,465,965	167,548,864		credit term; non-interest- bearing	no impairment
 Lease expense 	2019	16, b	3,093,754			Monthly; non-	Unsecured
·	2018	16, b	3,232,425			Interest- bearing	
 Advances 	2019	11, c	1,511,480		1,511,480	Due on demand;	Unsecured
	2018	11, C	1,086,113		1,086,113	non-interest bearing	
	2019			P247,536,614	P1,511,48 0		
	2018			P167,548,864	P1,086,113		

- a. In the normal course of business, the Company distributes wines and liquors to entities under common control.
- b. The Company entered into lease agreements with an entity under common control for its office space and warehouse (see Note 16).
- c. Cash advances obtained from entities under common control for working capital requirements.
- d. In 2018, the Company paid advances from parent company amounted to P20,000,000. No new advances were made in 2019.
- e. There is no key management compensation since the key management roles are functionally domiciled under the Parent Company.

Amounts owed by and owed to related parties are to be settled in cash.

14. Equity

Capital Stock

The balances as at December 31, 2019 and 2018 are as follows:

Number of Shares	Amount
7,500,000	P750,000,000
7,500,000	P750,000,000
	7,500,000

Ordinary shares carry one vote per share and a right to dividends.

Declaration of Dividends

On November 28, 2017, the Company's BOD approved the declaration of cash dividends of P6.67 per share or an aggregate amount of P50,000,000, payable to stockholders of record as of the same date.

On December 18, 2018, the Company's BOD approved the declaration of cash dividends of P3.33 per share or an aggregate amount of P25,000,000, payable to stockholders of record of the same date.

All outstanding dividends were paid in 2019.

15. Cost of Goods Sold

This account consists of:

	Note	2019	2018
Inventory at beginning of year Add: Net purchases		P561,595,644 935,731,088	P624,566,976 659,516,556
Total goods available for sale Less: Inventory at end of year	7	1,497,326,732 717,189,440	1,284,083,532 561,595,644
		P780,137,292	P722,487,888

16. Lease Agreements

Company as Lessee

- a. The Company entered into a lease agreement with an entity under common control for a warehouse. The term of the lease is for a period of five (5) years from January 1, 2016 to December 31, 2020. The lease has an annual escalation rate of 5%.
- b. The Company entered into a lease agreement with an entity under common control for a warehouse with a lease term of three (3) years commencing on July 1, 2015 to June 30, 2017. The lease agreement was renewed for another three (3) years from July 1, 2017 to June 30, 2020.

On transition to PFRS 16, the Company recognized retrospectively ROU assets and lease liabilities in relation to lease agreements (a) and (b). As at January 1, 2018, the ROU assets and lease liabilities recognized amounted to P8,214,934 and P8,852,809, respectively.

The movement of the ROU assets and lease liabilities for the years ended December 31, 2019 and 2018 are as follows:

i. Right-of-Use Assets

	Note	2019	2018 (As restated - see Note 22)
Balance at beginning of year Amortization charge for the year	13	P5,336,946 (2,877,987)	P8,214,934 (2,877,988)
Balance at end of year		P2,458,959	P5,336,946

ii. Lease Liabilities

			2018
			(As restated -
	Note	2019	see Note 22)
Balance at beginning of year		P6,009,939	P8,852,809
Interest charge for the year	13	215,767	354,437
Payments made		(3,312,172)	(3,197,307)
Balance at end of year		P2,913,534	P6,009,939

Maturity analyses of the undiscounted lease liabilities as at December 31, 2019 and 2018 are as follows:

Not later than one year	Undiscounted Lease Payments P2,982,781	Interest P69,247	Present Value of Lease Liabilities P2,913,534
	Undiscounted Lease Payments	Interest	Present Value of Lease Liabilities
Not later than one year Later than one year but not later than five years	P3,312,172 2,982,781	P215,767 69,247	P3,096,405 2,913,534
Balance at December 31, 2019	P6,294,953	P285,014	P6,009,939

As at December 31, 2019 and 2018, the Company's lease liabilities are classified in the statements of financial positions as follows:

		2018
		(As restated -
	2019	see Note 22)
Current	P2,913,534	P3,096,405
Noncurrent		2,913,534
	P2,913,534	P6,009,939

iii. Amounts recognized in profit or loss

		2018
		(As restated -
	2019	see Note 22)
Interest on lease liabilities	P215,767	P354,437
Amortization expense	2,877,987	2,877,988
	P3,093,754	P3,232,425

iv. Amounts recognized in the statement of cash flows

		2018
		(As restated -
	2019	see Note 22)
Total cash outflow for leases	P3,312,172	P3,197,307

The lease agreements provide for, among others, security deposits amounting to P715,229 and P706,085 as at December 31, 2019 and 2018, respectively, which are shown under "Refundable deposits" account in the statements of financial position (see Note 10).

17. Retirement Benefits Liability

The Company has an unfunded, noncontributory, defined benefits retirement plan covering all of its permanent, regular, and full-time employees. Costs are determined in accordance with the actuarial studies made for the plan. Under the plan, the employees are entitled to retirement benefits equivalent to an amount computed based on Republic Act No. 7641, *Retirement Pay Law*, equivalent to one-half month's salary for every year of service, with six months or more of service considered as one year.

Costs are determined in accordance with the actuarial studies made for the plan. Annual cost is determined using the projected unit credit method. The Company's latest actuarial valuation date is December 31, 2019.

The succeeding tables summarize the components of retirement benefits cost under a defined benefits retirement plan recognized in profit or loss and the amount of retirement benefits liability recognized in the statements of financial position.

	2019	2018
Balance at beginning of year	P764,908	P1,491,441
Recognized in profit or loss		
Interest cost	57,598	80,240
Current service cost	153,492	139,889
	211,090	220,129
Recognized in other comprehensive income		
Actuarial gain arising from:		
Financial assumptions	438,219	(266, 274)
Demographic assumptions	(862,118)	(253,953)
Experience adjustments	340,554	(426,435)
	(83,345)	(946,662)
Benefits paid	(132,500)	,
Balance at end of year	P760,153	P764,908

The retirement benefits cost is recognized as part of "Salaries and other employee benefits" account under operating expenses in profit or loss.

The plan exposes the Company to actuarial risks such as interest rate risk, longevity risk and salary risk as follows:

Interest Risk

The present value of the defined benefits obligation is calculated using a discount rate determined by reference to market yields of government bonds. Generally, a decrease in the interest rate of a reference government bonds will increase the plan obligation.

Longevity and Salary Risks

The present value of the defined benefits obligation is calculated by reference to the best estimate of the mortality of the plan participants both during and after their employment and to their future salaries. Consequently, increases in the life expectancy and salary of the plan participants will result in an increase in the plan obligation.

The principal actuarial assumptions used to determine retirement benefits in 2019 and 2018 are as follows:

	2019	2018
Discount rate	5.21%	7.53%
Future salary increases	8.00%	3.00%

Assumptions for mortality and disability rates are based on published statistics and mortality and disability tables.

The weighted average duration of defined benefits obligation is 13.4 and 13.2 years as at December 31, 2019 and 2018, respectively.

As at December 31, the reasonably possible changes to one of the relevant actuarial assumptions, while holding all other assumptions constant, would have affected the defined benefits liability by the amounts below:

	2019 Defined Benefits Liability		2018		
			Defined Benefits Liability		
	1 Percent	1 Percent 1 Percent		1 Percent	
	Increase	Decrease	Increase	Decrease	
Discount rate	(P47,206)	P32,002	(P65,247)	P49,948	
Salary increase rate	68,414	(53,211)	30,596	(15,298)	

Although the analysis does not take into account the full distribution of cash flows expected under the plan, it does provide an approximation of the sensitivity of the assumption shown.

Funding Arrangements

The plan is unfunded and non-contributory. Benefit claims under the defined benefits retirement obligation are paid directly by the Company when they become due.

Asset-Liability Matching (ALM)

The Company does not perform any ALM study. The Company has no plan assets to match against liabilities under the retirement benefits obligation.

Maturity analysis based on a ten (10) year projection of the expected future benefit payments is as follows:

	December 31, 2019						
	Carrying Amount	Contractual Cash Flows	Within 1 Year	Within 1-5 Years	More than 5 Years		
Retirement benefits liability	P 760 ,153	P1,147,119	P -	P363,968	P783,151		
	December 31, 2018						
	Carrying	Contractual	Within	Within	More than		
	Amount	Cash Flows	1 Year	1-5 Years	5 Years		
Retirement benefits							
liability	P764,908	P783,151	P -	P -	P783,151		

18. Income Taxes

The components of provision for income tax are shown below:

	2019	2018
Current	P28,667,685	P25,970,854
Deferred	(4,731)	(78,356)
	P28,662,954	P25,892,498

The current provision for income tax represents regular corporate income tax (RCIT) in both years.

The reconciliation of the provision for income tax computed at the statutory income tax rate and the provision for income tax shown in profit or loss for the years ended December 31 is as follows:

2019	2018
P90,713,947	P83,150,401
P27,214,184	P24,945,120
1,505,146 (56,376)	1,476,341 (528,963)
P28,662,954	P25,892,498
	P90,713,947 P27,214,184 1,505,146 (56,376)

The components of the Company's net deferred income tax assets are as follows:

recognized in profit or loss: Retirement benefits liability Allowance for impairment on trade receivables PFRS 16, Leases adjustment Unrealized foreign exchange loss (gain) - net Unrealized foreign exchange loss (6,423) 6,930 507 1,204,164 4,731 1,208,895 Deferred income tax liability recognized directly in other comprehensive income: Retirement benefits liability Retirement benefits liability Deferred income tax assets - net Net Balance at December 31, 2017 (as restated) December 31, 2017 (as restated) Deferred income tax assets (liability) recognized in profit or loss: Retirement benefits liability Allowance for impairment on trade receivables Unrealized foreign exchange loss (gain) - net Unrealized foreign exchange loss (gain) - net Unrealized directly in other comprehensive income: Retirement benefits liability Retirement benefits liabi		Net Balance at December 31, 2018 (as restated)	Recognized During the Year	Net Balance at December 31, 2019
PFRS 16, Leases adjustment	Retirement benefits liability	P557,513	P63,327	P620,840
Unrealized foreign exchange loss (gain) - net (6,423) 6,930 507 1,204,164 4,731 1,208,895 Deferred income tax liability recognized directly in other comprehensive income: Retirement benefits liability (328,040) (25,004) (353,044) Deferred income tax assets - net P876,124 (P20,273) P855,851 Net Balance at December 31, 2017 (as restated) During the 2018 (as restated) Deferred income tax assets (liability) recognized in profit or loss: Retirement benefits liability P491,474 P66,039 P557,513 Allowance for impairment on trade receivables 451,177 - 451,177 PFRS 16, Leases adjustment 191,362 10,535 201,897 Unrealized foreign exchange loss (gain) - net (8,205) 1,782 (6,423) 1,125,808 78,356 1,204,164 Deferred income tax liability recognized directly in other comprehensive income: Retirement benefits liability (44,042) (283,998) (328,040)		451,177	-	451,177
1,204,164			(65,526)	136,371
Deferred income tax liability recognized directly in other comprehensive income: Retirement benefits liability Deferred income tax assets - net Net Balance at December 31, 2017 (as restated) Deferred income tax assets (liability) recognized in profit or loss: Retirement benefits liability Allowance for impairment on trade receivables (pain) - net Unrealized foreign exchange loss (gain) - net Deferred income tax liability recognized in profit or loss: Retirement benefits liability P1,362 10,535 201,897 Deferred income tax assets (liability) P4,177 - 451,177 - 451,177 - 451,177 - 451,177 - 451,177 - 451,177 - 451,177 - 451,177 - 451,177 - 451,177 - 451,177 - 451,177 - 451,177 - 451,177 - 15,808 78,356 1,204,164 Deferred income tax liability recognized directly in other comprehensive income: Retirement benefits liability (44,042) (283,998) (328,040)	(gain) - net	(6,423)	6,930	507
recognized directly in other comprehensive income: Retirement benefits liability Deferred income tax assets - net Net Balance at December 31, 2017 (as restated) Deferred income tax assets (liability) recognized in profit or loss: Retirement benefits liability Allowance for impairment on trade receivables (gain) - net Unrealized foreign exchange loss (gain) - net Retirement benefits liability recognized directly in other comprehensive income: Retirement benefits liability Recognized Met Balance at Pecognized During the December 31, 2018 (as restated) Recognized Net Balance at December 31, 2018 (as restated) Recognized Net Balance at December 31, 2018 (as restated) Recognized Net Balance at December 31, 2018 (as restated) Recognized Net Balance at December 31, 2018 (as restated) Recognized Net Balance at December 31, 2018 (as restated) Recognized Net Balance at December 31, 2018 (as restated) Recognized Net Balance at December 31, 2018 (as restated) Recognized Net Balance at December 31, 2018 (as restated) Recognized Net Balance at December 31, 2018 (as restated) Recognized Net Balance at December 31, 2018 (as restated) Recognized Net Balance at December 31, 2018 (as restated) Recognized Net Balance at December 31, 2018 (as restated) Recognized Net Balance at December 31, 2018 (as restated) Recognized Net Balance at December 31, 2018 (as restated) Recognized Net Balance at December 31		1,204,164	4,731	1,208,895
Deferred income tax assets - net Net Balance at December 31, 2017 (as restated) Pass,851	comprehensive income:	(328 040)	(25.004)	(353 044)
Net Balance at December 31, 2017 (as restated) Deferred income tax assets (liability) recognized in profit or loss: Retirement benefits liability P491,474 P66,039 P557,513 Allowance for impairment on trade receivables Unrealized foreign exchange loss (gain) - net Deferred income tax liability P491,474 P66,039 P557,513 451,177 - 451,177 - 451,177 - 451,177 - 451,177 - 10,535 P191,362				
December 31, 2017 (as restated) Deferred income tax assets (liability) recognized in profit or loss: Retirement benefits liability Allowance for impairment on trade receivables Unrealized foreign exchange loss (gain) - net Deferred income tax liability P491,474 P66,039 P557,513 P491,474 P66,039 P557,513 P57,513 P57,	Deferred income tax assets - net	P876,124	(P20,273)	P855,851
Deferred income tax assets (liability) recognized in profit or loss: Retirement benefits liability P491,474 P66,039 P557,513 Allowance for impairment on trade receivables 451,177 - 451,177 PFRS 16, Leases adjustment 191,362 10,535 201,897 Unrealized foreign exchange loss (gain) - net (8,205) 1,782 (6,423) 1,125,808 78,356 1,204,164 Deferred income tax liability recognized directly in other comprehensive income: Retirement benefits liability (44,042) (283,998) (328,040)		December 31,	During the	December 31,
receivables	Retirement benefits liability		P66,039	
PFRS 16, Leases adjustment 191,362 10,535 201,897 Unrealized foreign exchange loss (gain) - net (8,205) 1,782 (6,423) 1,125,808 78,356 1,204,164 Deferred income tax liability recognized directly in other comprehensive income: Retirement benefits liability (44,042) (283,998) (328,040)		451.177	-	451.177
1,125,808 78,356 1,204,164 Deferred income tax liability recognized directly in other comprehensive income: Retirement benefits liability (44,042) (283,998) (328,040)			10,535	•
Deferred income tax liability recognized directly in other comprehensive income: Retirement benefits liability (44,042) (283,998) (328,040)	(gain) - net	(8,205)	1,782	(6,423)
Retirement benefits liability (44,042) (283,998) (328,040)		1,125,808	78,356	1,204,164
		(44.042)	(283,998)	(328,040)
	Deferred income tax assets - net		(P205,642)	

19. Financial Risk and Capital Management

Objectives and Policies

The BOD has overall responsibility for the establishment and oversight of the Company's risk management framework. The BOD has delegated to the management the responsibility of developing and monitoring the Company's risk management policies.

The Company's risk management policies are established to identify and analyze the risks faced by the Company, to set appropriate risk limits and controls, and to monitor risks and adherence to limits. Risk management policies and systems are reviewed regularly to reflect changes in market conditions and the Company's activities. The Company, through its training and management standards and procedures, aims to develop a disciplined and constructive control environment, in which all employees understand their roles and obligations.

The BOD oversees how management monitors compliance with the Company's risk management policies and procedures and reviews the adequacy of the risk management framework in relation to the risks faced by the Company.

The Company has exposure to the following risks from its use of financial instruments:

- Credit Risk
- Liquidity Risk
- Market Risk

This note presents information about the Company's exposure to each of the above risks, the Company's objectives, policies and processes for measuring and managing risks, and the Company's management of capital.

Risk Management Framework

The Company's overall risk management program seeks to minimize potential adverse effects on the financial performance of the Company. The policies for managing specific risks are summarized below:

Credit Risk

Credit risk represents the risk of loss the Company would incur if credit customers and counterparties fail to perform their contractual obligations. The Company's credit risk arises from the Company's use of its financial assets. Credit risk management involves entering into financial transactions only with counterparties with acceptable credit rating.

The carrying amount of financial assets represents the maximum credit exposure is as follows:

	Note	2019	2018
Cash in banks	5	P44,113,185	P51,989,421
Trade and other receivables - net	6	379,028,186	254,266,729
Refundable deposits	10	883,080	873,936
		P424,024,451	P307,130,086

As at December 31, 2019 and 2018, the aging per class of financial assets is as follows:

	December 31, 2019					
	Neither Past	Pas	st Due			
	Due nor Impaired	1 to 30 Days	31 to 120 Days	Past Due and Impaired	Total	
Cash in banks	P44,113,185	Р.	Р-	Р-	P44,113,185	
Trade and other receivables Refundable deposits	193,059,201 883 ₋ 080	85,815,657	100,153,328	1,503,922	380,532,108 883,080	
	P238,055,466	P85,815,657	P100,153,328	P1,503,922	P425,528,373	

			December 31, 201	8	
	Neither Past	Pas	t Due		
	Due nor Impaired	1 to 30 Days	31 to 120 Days	Past Due and Impaired	Total
Cash in banks	P51,989,421	P -	P -	P -	P51,989,421
Trade and other receivables	189,569,830	54,738,482	9,958,417	1,503,922	255,770,651
Refundable deposits	873,936	-		-	873,936
	P242,433,187	P54,738,482	P9,958,417	P1,503,922	P308,634,008

Based on the historical default rates, the Company believes that no impairment allowance is necessary in respect of trade receivables past due but not impaired because such accounts relate to customers that have good payment records with the Company. On the other hand, the Company believes that no impairment loss is necessary in respect of other receivables since they are neither past due nor impaired.

As at December 31, 2019 and 2018, the Company does not expect any counterparty, other than trade customers, to fail to meet its obligations, thus, related risk is deemed to be insignificant.

Credit Risk Concentration

The Company's exposure to credit risk arises from default of counterparty. Generally, the maximum credit risk exposure of receivables is its carrying amount without considering collaterals or credit enhancements, if any. The Company has no significant concentration of credit risk since the Company deals with a large number of customers. The Company does not execute any credit guarantee in favor of any counterparty.

Credit Quality

In monitoring and controlling credit extended to counterparty, the Company adopts a comprehensive credit rating system based on financial and nonfinancial assessments of its customers. Financial factors being considered comprised of the financial standing of the customer while the nonfinancial aspects include but are not limited to the assessment of the customer's nature of business, management profile, industry background, payment habit and both present and potential business dealings with the Company.

As at December 31, 2019 and 2018, the cash in banks, trade receivables and refundable deposits which are neither past due nor impaired are categorized under high grade quality.

The credit quality of financial assets was determined as follows:

- a. Cash in banks the credit risk of this financial instrument is considered negligible since the counterparties are reputable entities with high quality external credit ratings based on the nature of the counterparty and the Company's internal rating system.
- b. Trade and other receivables the credit quality is assessed as high grade since these have a high probability of collection and there is no history of default.
- c. Refundable deposits the credit quality is assessed to be as high grade since these security deposits are refundable at the end of the lease term which is expected from a reputable service provider.

Expected Credit Loss Assessment as at December 31, 2019

The Company allocates each exposure to a credit risk on data that are determined to be predictive of the risk of loss (including but not limited to external ratings, audited financial assets, management accounts and cash flow projections and available press information about customers) and applying expected credit judgment. Credit risk grades are defined using qualitative and quantitative factors that are indicative of the risk of default.

Exposures within each credit risk grade are assessed based on delinquency and actual credit loss experience. The Company considered both historical loss rate and forward-looking assumptions. The Company assessed that the impact of forward-looking assumption is immaterial.

Liquidity Risk

Liquidity risk is the risk that the Company will not be able to meet its financial obligations as they fall due. The Company manages liquidity risk by maintaining a balance between continuity of funding and flexibility in operation. Treasury controls and procedures are in place to ensure that sufficient cash is maintained to cover daily operational and working capital requirements, as well as capital expenditures and debt service payments. Management closely monitors the Company's future and contingent obligations and sets up required cash reserves as necessary in accordance with internal requirements.

The following are contractual maturities of financial liabilities:

	As at December 31, 2019				
	Carrying Contrac Amount Cash F		1 Year or Less	More than 1 Year	
Financial Liabilities					
Trade and other payables*	P32,526,796	P32,526,796	P32,526,796	P -	
Loans payable**	296,753,647	297,897,675	297,897,675	-	
Lease liabilities	2,913,534	2,982,781	2,982,781	-	
	P332,193,977	P333,407,252	P333,407,252	P -	

^{*}Excluding statutory obligations and accrued interest payable amounting to P511,203 and P753,647, respectively (see Notes 11 and 12).

^{**}Including accrued interest payable amounting to P753,647 and future interest payable with interest rates of 4.50% to 6.00% (see Note 12).

		As at Decem	ber 31, 2018	
	Carrying Amount	Contractual Cash Flows	1 Year or Less	More than 1 Year
Financial Liabilities				
Trade and other payables*	P40,157,884	P40,157,884	P40,157,884	P -
Dividends payable	75,000,000	75,000,000	75,000,000	-
Lease liabilities	6,009,939	6,294,953	3,312,172	2,982,781
	P121,167,823	P121,452,837	P118,470,056	P2,982,781

^{*}Excluding statutory obligations and Output VAT amounting to P11,406,689 (see Note 11).

It is not expected that the cash flows included in the maturity analysis could occur significantly earlier, or at significantly different amounts.

Market Risk

Market risk is the risk that changes in market prices, such as foreign exchange rates, interest rates and other market prices will affect the Company's income or the value of its holdings of financial instruments. The objective of market risk management is to manage and control market risk exposures within acceptable parameters, while optimizing the return. The Company is subject to various risks, including foreign currency risk and interest rate risk.

Interest Rate Risk

Interest rate risk is the risk that future cash flows from a financial instrument (cash flow interest rate risk) or its fair value (fair value interest rate risk) will fluctuate because of changes in the market interest rates.

The Company's exposure to the risks for changes in market interest rates relates mainly to the Company's loans payable and advances from Parent Company. The Company manages this risk by transacting its loans either with short-term maturities or with fixed interest rates. Accordingly, management believes that the Company does not have significant interest rate risk.

Foreign Currency Exchange Risk

Foreign currency exchange risk is the risk that the fair value or future cash flows of a financial instrument will fluctuate because of changes in foreign exchange rates. The Company's exposure to foreign currency risk relates primarily to the Company's foreign currency-denominated monetary assets and monetary liabilities. The currencies in which these transactions are primarily denominated are in United States dollar (USD), Singaporean dollar (SGD), British pound (GBP) and Euro (EUR).

The following table shows the Company's foreign currency-denominated monetary assets and monetary liabilities and their Philippine peso (PHP) equivalents as at December 31:

	December 31, 2019			
	USD	SGD	EUR	PHP Equivalent
Foreign Currency - Denominated Monetary Asset				
Cash in banks	151,494	-	-	7,687,414
Foreign Currency - Denominated Monetary Liability				
Trade payables	606	34	2,935	135,891
Net Foreign Currency - Denominated Monetary Asset				
(Liability)	150,888	(34)	(2,935)	7,551,523
		December 3	31, 2018	
1,000	USD	SGD	EUR	PHP Equivalent
Foreign Currency - Denominated Monetary Asset				
Cash in banks	152,275	-	-	8,028,557
Foreign Currency - Denominated Monetary Liability				
Trade payables	1,823		2,935	273,120
Net Foreign Currency - Denominated Monetary Assets (Liabilities)	150,452	-	(2,935)	7,755,437

In translating the foreign currency-denominated monetary assets and monetary liabilities into Philippine peso amounts, the significant exchange rates applied are as follows:

	2019	2018
USD	50.76	52.58
SGD	37.50	38.47
EUR	56.36	60.31

The following table demonstrates sensitivity of cash flows due to changes in foreign exchange rates with all variables held constant.

	Decem	nber 31, 2019	
	Percentage Decrease in Foreign Exchange Rates	Increase (decrease) in Income before Income Tax	
USD	(3%)	(P267,519)	
SGD	(3%)	32	
EUR	(7%)	10,834	

 December 31, 2018

 Percentage
 Increase (decrease) in Increase in Foreign Exchange

 Income before
 Rates
 Income Tax

 USD
 5%
 P395,538

 SGD
 3%

 EUR
 1%
 (1,770)

Changes in foreign exchange rates are based on the average of the banks' forecasted closing exchange rates during the first quarter of the following calendar year. A movement in the opposite direction would increase/decrease income before income tax by the same amount, on the basis that all other variables remains constant.

Capital Risk Management

The Company's objectives, when managing capital, are to increase the value of stockholders' investment and maintain high growth by applying free cash flows to selective investments that would further the Company's worth. The Company sets strategies with the objective of establishing a versatile and resourceful financial management and capital structure.

The Company defines capital as paid-in capital stock, retained earnings and accumulated remeasurements on retirement benefits.

There were no changes in the Company's approach to capital management during the year.

The Chief Financial Officer has the overall responsibility for monitoring of capital in proportion to risk. Profiles for capital ratios are set in the light of changes in the Company's external environment and the risks underlying the Company's business operations and industry.

The Company is not subject to externally-imposed capital requirements.

20. Fair Values of Financial Instruments

Cash, Trade and Other Receivables, Trade and Other Payables and Dividends Payable

The carrying amounts of the Company's cash, trade and other receivables, trade and other payables (excluding statutory obligations and Output VAT) and dividends payable approximate their fair values due to the short-term maturities of these financial instruments.

Refundable Deposits

In the case of security deposits, the difference between the carrying amounts and fair values is considered immaterial by management.

Loans Payable and Advances from Parent Company

The estimated fair value of loans and advances from Parent Company is based on the present value of expected future cash flows using the applicable market rates for similar types of loans at reporting date. The difference between the carrying amount and fair value of loans payable and advances from Parent Company is considered immaterial by management.

Lease Liabilities

The fair value of lease liabilities was estimated as the present value of all future cash flows discounted using the incremental borrowing rate.

21. Reconciliation Between the Opening and Closing Balances for Liabilities Arising from Financing Activities

The reconciliation of movements of liabilities to cash flows arising from financing activities in 2019 are as follow:

		December 31, 2019				
	Loans Payable	Accrued Interest	Dividends Payable	Total		
Balances at beginning of year	Р.	Р-	P75,000,000	P75,000,000		
Proceeds from loans payable	394,000,000		-	394,000,000		
Payment of principal	(98,000,000)	*	-	(98,000,000)		
Interest expense		14,569,549	-	14,569,549		
Interest paid		(13,815,902)	-	(13,815,902)		
Payment of dividends			(75,000,000)	(75,000,000)		
Balances at end of year	P296,000,000	P753,647	P -	P296,753,647		

	December 31, 2018				
	Loans Payable	Accrued Interest	Advances from Parent Company	Dividends Payable	Total
Balances at beginning of year	P100,000,000	P76,507	P20,000,000	P50,000,000	P170,076,507
Proceeds from loans payable			-	-	-
Payment of principal	(100,000,000)	-	(20,000,000)	-	(120,000,000)
Interest expense		809,191	-	-	809,191
Interest paid	-	(885,698)	-		(885,698)
Dividends declared				25,000,000	25,000,000
Balances at end of year	P -	P -	P -	P75,000,000	P75,000,000

22. Prior Period Restatements

The Company restated its statements of financial position as at December 31, 2018 and January 1, 2018 and profit or loss for the year ended December 31, 2018 in accordance with PAS 8 as effect of the adoption of the PFRS 16 (see Note 16). These restatements have material impact on the statements of financial position and profit or loss as at the beginning of the earliest period presented. The following tables summarizes the impacts on the Company's financial statements.

	As Previously		
December 31, 2018	Reported	Adjustments	As Restated
Statement of Financial Position			
ROU asset - net	P -	P5,336,946	P5,336,946
Deferred income tax assets - net	782,605	93,519	876,124
Lease liabilities - current		3,096,405	3,096,405
Lease liabilities - net of current portion		2,913,534	2,913,534
Accrued rent expense	361,264	(361,264)	-
Retained earnings	331,773,614	(218,210)	331,555,404
Statement of Comprehensive Income			
Depreciation and amortization	P1,150,566	P2,877,988	P4,028,554
Rent expense	3,197,308	(3,197,308)	
Interest expense	809,191	354,437	1,163,628
Provision for income tax	25,903,033	(10,535)	25,892,498
Net income	57,282,485	(24,582)	57,257,903
Statement of Cash Flows			
Net cash from operating activities	P98,459,530	3,197,307	P101,656,837
Net cash used financing activities	(120,885,698)	(3,197,307)	(124,083,005)

January 1, 2018	As Previously Reported	Adjustments	As Restated
Statement of Financial Position			
ROU Asset - net	P -	P8,214,934	P8,214,934
Deferred income tax assets - net	998,783	82,983	1,081,766
Lease liabilities - current	_	2,842,870	2,842,870
Lease liabilities - net of current portion	_	6,009,939	6,009,939
Accrued rent expense	361,264	(361,264)	_
Retained earnings	299,491,129	(193,628)	299,297,501

23. Subsequent Events

On March 8, 2020, under Proclamation 922, the President of the Philippines (the "President") has declared a state of public health emergency due to the spread of the Corona Virus Disease 2019 (COVID-19) in the country. Subsequently on March 16, 2020, under Proclamation 929, the previously declared state of public health emergency was upgraded into a state of calamity. To manage the spread of the COVID-19, the entire Luzon has been placed under an Enhanced Community Quarantine (ECQ), effective from March 17, 2020 until April 12, 2020, which was further extended to May 15, 2020. During the ECQ, a strict home quarantine was implemented in all households, all public transportation were suspended, provision for food and essential health services was regulated and the presence of uniformed military personnel to enforce quarantine procedures is heightened. Liquor bans have also been implemented in several areas under ECQ wherein drinking alcoholic beverages in public areas is prohibited and retail stores are only allowed to sell the same during a limited time in the day. On May 16, 2020 onwards, the Philippine government placed different areas of the country either Modified Enhanced Community Quarantine (MECQ) or General Community Quarantine (GCQ), depending on the assessed risk. Several local government units lifted the liquor bans under MECQ and GCQ, subject to certain restrictions. Since the Company's primary operation is the importation and distribution of wines and spirits, the Company was only able to operate limitedly amidst the quarantine period. Moreover, the Company continues to have a skeletal workforce to oversee and make sure facilities, vital equipment, sanitation and security are adequately and properly maintained.

The Company has assessed that the ECQ being implemented by the government will have a potential unfavorable impact on the Company's revenues including the collection of its receivables, among others. However, the quantitative impact of this event on the Company's financial performance for the succeeding quarters is not yet determinable at this date. Nonetheless, the expected decline in operations does not pose a material uncertainty on the Company's ability to continue as a going concern.

24. Supplementary Information Required by the Bureau of Internal Revenue (BIR) Based on Revenue Regulations No.15-2010

In addition to the disclosures mandated under PFRS, and such other standards and/or conventions as may be adopted, companies are required by the BIR to provide in the notes to financial statements, certain supplementary information for the taxable year. The amounts relating to such supplementary information may not necessarily be the same with those amounts disclosed in the financial statements which were prepared in accordance with PFRS. The following are the tax supplementary information required for the taxable year ended December 31, 2019:

a. VAT

Output VAT	P111,938,568
Basis of the Output VAT:	
Vatable sales	P932,821,399
Zero-rated sales	25,800,319
Exempt sales	207,038
Total sales	P958,828,756
Input VAT	
Beginning of the year	Р-
Current year transactions:	
a. Domestic purchases of goods other than capital	
goods	5,861,987
b. Importations other than capital goods	105,023,854
c. Others	7,405,050
Deductions from input tax and other adjustments	(84,898
Total allowable input VAT	P118,205,993
T-11111	(P6,267,425
I otal vat payable (refundable) during the year	
Total Vat payable (refundable) during the year Less: VAT payments during the year	(875,997
	(875,997 (P7,143,422
Less: VAT payments during the year Net VAT payable (refundable) at the end of the year Customs Duties Landed cost of imports	(P7,143,422 P875,198,783
Less: VAT payments during the year Net VAT payable (refundable) at the end of the year Customs Duties	(P7,143,422 P875,198,783 63,641,787
Less: VAT payments during the year Net VAT payable (refundable) at the end of the year Customs Duties Landed cost of imports	(P7,143,422 P875,198,783
Less: VAT payments during the year Net VAT payable (refundable) at the end of the year Customs Duties Landed cost of imports	(P7,143,422 P875,198,783 63,641,787
Less: VAT payments during the year Net VAT payable (refundable) at the end of the year Customs Duties Landed cost of imports Customs duties paid or accrued	(P7,143,422 P875,198,783 63,641,787
Less: VAT payments during the year Net VAT payable (refundable) at the end of the year Customs Duties Landed cost of imports Customs duties paid or accrued Excise Taxes	P875,198,783 63,641,787 P938,840,570
Less: VAT payments during the year Net VAT payable (refundable) at the end of the year Customs Duties Landed cost of imports Customs duties paid or accrued Excise Taxes Imported excisable items	P875,198,783 63,641,787 P938,840,570
Net VAT payments during the year Net VAT payable (refundable) at the end of the year Customs Duties Landed cost of imports Customs duties paid or accrued Excise Taxes Imported excisable items a. Spirits	P875,198,783 63,641,787 P938,840,570 P188,811,842 13,351,278
Net VAT payments during the year Net VAT payable (refundable) at the end of the year Customs Duties Landed cost of imports Customs duties paid or accrued Excise Taxes Imported excisable items a. Spirits	P875,198,783 63,641,787 P938,840,570 P188,811,842 13,351,278
Net VAT payments during the year Net VAT payable (refundable) at the end of the year Customs Duties Landed cost of imports Customs duties paid or accrued Excise Taxes Imported excisable items a. Spirits b. Wines Documentary Stamp Tax On loan instruments	P875,198,783 63,641,787 P938,840,570 P188,811,842 13,351,278 P202,163,120
Less: VAT payments during the year Net VAT payable (refundable) at the end of the year Customs Duties Landed cost of imports Customs duties paid or accrued Excise Taxes Imported excisable items a. Spirits b. Wines	P875,198,783 63,641,787 P938,840,570 P188,811,842 13,351,278 P202,163,120

e. Withholding Taxes

Tax on compensation and benefits	P533,414
Expanded withholding taxes	2,248,649
	P2,782,063
	, , ,

f. All Other Taxes (Local and National)

Other taxes paid during the year included under "Taxes and licenses" account under Operating Expenses	4
License and permit fees	P3,843,295
Others	88,235
	P3,931,530

g. Tax Cases

On July 25, 2019, the Company received a Letter of Authority from the BIR to examine the Company's books of accounts and other accounting records for the period January 1, 2018 to December 31, 2018.

On September 16, 2019, the Company received Notice of Discrepancy for excise tax deficiency and its' related VAT for taxable years 2018 and 2017.

In October 2019, the Company paid the total deficiency taxes, including penalties and interest, in relation to these assessments amounting to P6,278,733.

As at December 31, 2019, the Company has no pending nor outstanding tax cases.

Information on tariff fee paid or accrued are not applicable since the Company did not enter into transaction which will result to payment or accrual of such taxes.

COVER SHEET

for

AUDITED FINANCIAL STATEMENTS

C S 2 0 1 0 0 2 COMPANY NAME M E R I T U S P R I M E D I S T R I B U T I O N S I N C . (A W h o I I y - o w n e d	2	8	Т
M E R I T U S P R I M E D I S T R I B U T I O N S I N C . (A W h o I I y - o w n e d			
NC. (A Wholly-owned			
	,		I
Subsidiary of Cosco			
		T	T
PRINCIPAL OFFICE (No. / Street / Barangay / City / Town / Province)			_
Jnit 704 Federal Tower		T	T
		T	t
Dasmariñas St.	-	\vdash	$^{+}$
Binondo Manila	\vdash	_	÷
COMPANY INFORMATION	_		
Company's email Address Company's Telephone Number/s Mobile Number			7
www.coscocapital.com (02) 242-0635		_	
No. of Stockholders Annual Meeting (Month / Day) Fiscal Year (Month / Day) June 20 December 3)	٦
Julie 20 December 3			_
CONTACT PERSON INFORMATION			
The designated contact person <u>MUST</u> be an Officer of the Corporation			
	le Nu	umi	bei
Camille Clarisse P. Co. (02) 242-0635			_
CONTACT PERSON'S ADDRESS			
1			
704 Federal Tower, Dasmarinas Street, Binondo Manila			

Note 1: In case of death, resignation or cessation of office of the officer designated as contact person, such incident shall be reported to the Commission within thirty (30) calendar days from the occurrence thereof with information and complete contact details of the new contact person designated.

^{2:} All Boxes must be properly and completely filled-up. Failure to do so shall cause the delay in updating the corporation's records with the Commission and/or non-receipt of Notice of Deficiencies. Further, non-receipt of Notice of Deficiencies shall not excuse the corporation from liability for its deficiencies.



STATEMENT OF MANAGEMENT'S RESPONSIBILITY FOR FINANCIAL STATEMENTS

The management of **MERITUS PRIME DISTRIBUTIONS, INC.** (the "Company") is responsible for the preparation and fair presentation of the financial statements for the years ended December 31, 2018 and 2017, in accordance with the prescribed financial reporting framework indicated therein, and for such internal control as management determines is necessary to enable the preparation of financial statements that are free form material misstatement, whether due to fraud or error.

In preparing the financial statements, management is responsible for assessing the Company's ability to continue as a going concern, disclosing, as applicable matters related to going concern and using the going concern basis of accounting unless management either intends to liquidate the Company or to cease operations, or has no realistic alternative but to do so.

The Board of Directors is responsible for overseeing the Company's financial reporting process.

The Board of Directors reviews and approves the financial statements and submits the same to the stockholders.

R.G. Manabat & Co., the independent auditor appointed by the stockholders, has audited the financial statements of the Company in accordance with Philippine Standards on Auditing, and in its report to the stockholders, has expressed its opinion on the fairness of presentation upon completion of such audit.

President & Chairman of the Board

CATHERINE W. CAI

Treasurer

Signed this 11th day of April 2019



R.G. Manabat & Co. The KPMG Center, 9/F 6787 Ayala Avenue, Makati City Philippines 1226

Telephone

+63 (2) 885 7000

Fax Internet +63 (2) 894 1985 www.kpmg.com.ph

Email

ph-inquiry@kpmq.com.ph

REPORT OF INDEPENDENT AUDITORS

The Board of Directors and Stockholders **Meritus Prime Distributions, Inc.** 704 Federal Tower, Dasmariñas St. Binondo, Manila

Report on the Audit of the Financial Statements

Opinion

We have audited the financial statements of Meritus Prime Distributions, Inc. (the "Company"), a wholly-owned subsidiary of Cosco Capital, Inc., which comprise the statements of financial position as at December 31, 2018 and 2017, and the statements of comprehensive income, statements of changes in equity and statements of cash flows for the years then ended, and notes, comprising significant accounting policies and other explanatory information.

In our opinion, the accompanying financial statements present fairly, in all material respects, the financial position of the Company as at December 31, 2018 and 2017, and its financial performance and its cash flows for the years then ended in accordance with Philippine Financial Reporting Standards (PFRS).

Basis for Opinion

We conducted our audits in accordance with Philippine Standards on Auditing (PSA). Our responsibilities under those standards are further described in the *Auditors' Responsibilities for the Audit of the Financial Statements* section of our report. We are independent of the Company in accordance with the Code of Ethics for Professional Accountants in the Philippines (Code of Ethics) together with the ethical requirements that are relevant to our audits of the financial statements in the Philippines, and we have fulfilled our other ethical responsibilities in accordance with these requirements and the Code of Ethics. We believe that the audit evidence we have obtained is sufficient and appropriate to provide a basis for our opinion.

KPMG

Responsibilities of Management and the Board of Directors for the Financial Statements

Management is responsible for the preparation and fair presentation of the financial statements in accordance with PFRS, and for such internal control as management determines is necessary to enable the preparation of financial statements that are free from material misstatement, whether due to fraud or error.

In preparing the financial statements, management is responsible for assessing the Company's ability to continue as a going concern, disclosing, as applicable, matters related to going concern and using the going concern basis of accounting unless management either intends to liquidate the Company or to cease its operations, or has no realistic alternative but to do so.

The Board of Directors is responsible for overseeing the Company's financial reporting process.

Auditors' Responsibilities for the Audit of the Financial Statements

Our objectives are to obtain reasonable assurance about whether the financial statements as a whole are free from material misstatement, whether due to fraud or error, and to issue an auditors' report that includes our opinion. Reasonable assurance is a high level of assurance, but is not a guarantee that an audit conducted in accordance with PSA will always detect a material misstatement when it exists. Misstatements can arise from fraud or error and are considered material if, individually or in the aggregate, they could reasonably be expected to influence the economic decisions of users taken on the basis of these financial statements.

As part of an audit in accordance with PSA, we exercise professional judgment and maintain professional skepticism throughout the audits. We also:

- Identify and assess the risks of material misstatement of the financial statements, whether due to fraud or error, design and perform audit procedures responsive to those risks, and obtain audit evidence that is sufficient and appropriate to provide a basis for our opinion. The risk of not detecting a material misstatement resulting from fraud is higher than for one resulting from error, as fraud may involve collusion, forgery, intentional omissions, misrepresentations, or the override of internal control.
- Obtain an understanding of internal control relevant to the audits in order to design audit procedures that are appropriate in the circumstances, but not for the purpose of expressing an opinion on the effectiveness of the Company's internal control.
- Evaluate the appropriateness of accounting policies used and the reasonableness of accounting estimates and related disclosures made by management.
- Conclude on the appropriateness of management's use of the going concern basis of accounting and, based on the audit evidence obtained, whether a material uncertainty exists related to events or conditions that may cast significant doubt on the Company's ability to continue as a going concern. If we conclude that a material uncertainty exists, we are required to draw attention in our auditors' report to the related disclosures in the financial statements or, if such disclosures are inadequate, to modify our opinion. Our conclusions are based on the audit evidence obtained up to the date of our auditors' report. However, future events or conditions may cause the Company to cease to continue as a going concern.

KPMG

 Evaluate the overall presentation, structure and content of the financial statements, including the disclosures, and whether the financial statements represent the underlying transactions and events in a manner that achieves fair presentation.

We communicate with the Board of Directors and management regarding, among other matters, the planned scope and timing of the audits and significant audit findings, including any significant deficiencies in internal control that we identify during our audits.

Report on the Supplementary Information Required Under Revenue Regulations No. 15-2010 of the Bureau of Internal Revenue

Our audits were conducted for the purpose of forming an opinion on the basic financial statements taken as a whole. The supplementary information in Note 22 to financial statements is presented for purposes of filing with the Bureau of Internal Revenue and is not a required part of the basic financial statements. Such supplementary information is the responsibility of management. The supplementary information has been subjected to the auditing procedures applied in our audits of the basic financial statements. In our opinion, the supplementary information is fairly stated, in all material respects, in relation to the basic financial statements taken as a whole.

R.G. MANABAT & CO.

GRÉGORIO I. SAMBRANO, JR.

Partner

CPA License No. 088825

SEC Accreditation No. 1548-AR-1, Group A, valid until December 17, 2021

Tax Identification No. 152-885-329

BIR Accreditation No. 08-001987-36-2018

Issued September 20, 2018; valid until September 19, 2021

PTR No. MKT 7333635

Issued January 3, 2019 at Makati City

April 29, 2019 Makati City, Metro Manila



R.G. Manabat & Co. The KPMG Center, 9/F 6787 Ayala Avenue, Makati City

Philippines 1226

Telephone

+63 (2) 885 7000

Fax

+63 (2) 894 1985

Internet

www.kpmq.com.ph

Email

ph-inquiry@kpmg.com.ph

REPORT OF INDEPENDENT AUDITORS TO ACCOMPANY FINANCIAL STATEMENTS FOR FILING WITH THE SECURITIES AND EXCHANGE COMMISSION

The Board of Directors and Stockholders Meritus Prime Distributions, Inc. 704 Federal Tower, Dasmariñas St. Binondo, Manila

We have audited the accompanying financial statements of Meritus Prime Distributions, Inc. (the "Company"), a wholly-owned subsidiary of Cosco Capital, Inc., as at and for the year ended December 31, 2018, on which we have rendered our report dated April 29, 2019.

In compliance with Securities Regulation Code Rule 68, As Amended, we are stating that the said Company has one (1) stockholder owning one hundred (100) or more shares.

R.G. MANABAT & CO.

GREGORIO I SAMBRANO, JR. Partner

CPA License No. 088825

SEC Accreditation No. 1548-AR-1, Group A, valid until December 17, 2021

Tax Identification No. 152-885-329

BIR Accreditation No. 08-001987-36-2018

Issued September 20, 2018; valid until September 19, 2021

PTR No. MKT 7333635

Issued January 3, 2019 at Makati City

April 29, 2019 Makati City, Metro Manila



R.G. Manabat & Co. The KPMG Center, 9/F 6787 Ayala Avenue, Makati City

Philippines 1226

Telephone

+63 (2) 885 7000

Fax

+63 (2) 894 1985

Internet Email

www.kpmg.com.ph ph-inquiry@kpmg.com.ph

REPORT OF INDEPENDENT AUDITORS TO ACCOMPANY SUPPLEMENTARY INFORMATION FOR FILING WITH THE SECURITIES AND EXCHANGE COMMISSION

The Board of Directors and Stockholders Meritus Prime Distributions, Inc. 704 Federal Tower, Dasmariñas St. Binondo, Manila

We have audited, in accordance with Philippine Standards on Auditing, the financial statements of Meritus Prime Distributions, Inc. (the "Company"), a wholly-owned subsidiary of Cosco Capital, Inc., as at and for the year ended December 31, 2018, on which we have rendered our report dated April 29, 2019.

Our audit was made for the purpose of forming an opinion on the basic financial statements of the Company taken as a whole. The supplementary information in the accompanying Schedule of Philippine Financial Reporting Standards and Interpretations is the responsibility of the Company's management.

This supplementary information is presented for purposes of complying with the Securities Regulation Code Rule 68, As Amended, and is not a required part of the basic financial statements. Such supplementary information has been subjected to the auditing procedures applied in the audit of the basic financial statements and, in our opinion, are fairly stated, in all material respects, in relation to the basic financial statements taken as a whole.

R.G. MANABAT & CO.

Partney
CPA License No. 088825

SEC Accreditation No. 1548-AR-1, Group A, valid until December 17, 2021

Tax Identification No. 152-885-329

BIR Accreditation No. 08-001987-36-2018

Issued September 20, 2018; valid until September 19, 2021

PTR No. MKT 7333635

Issued January 3, 2019 at Makati City

April 29, 2019

Makati City, Metro Manila

MERITUS PRIME DISTRIBUTIONS, INC.

(A Wholly-owned Subsidiary of Cosco Capital, Inc.)


FINANCIAL STATEMENTS
December 31, 2018 and 2017

MERITUS PRIME DISTRIBUTIONS, INC. (A Wholly-owned Subsidiary of Cosco Capital, Inc.) STATEMENTS OF FINANCIAL POSITION

December 19 Pect To Review OF

		\D	ecember 1 con
	Note	2018	2017
ASSETS			
Current Assets			
Cash and cash equivalents	5	P52,180,421	P74,641,298
Trade and other receivables - net	6, 19	254,266,729	336,739,024
Inventories	7	561,595,644	624,566,976
Prepaid expenses and other current assets	8	350,652,488	242,202,868
Total Current Assets		1,218,695,282	1,278,150,166
Noncurrent Assets			
Property and equipment - net	9	1,896,032	3,021,269
Deferred income tax assets - net	18	782,605	998,783
Refundable deposits	10, 19	873,936	842,310
Total Noncurrent Assets		3,552,573	4,862,362
		P1,222,247,855	P1,283,012,528
LIABILITIES AND EQUITY Current Liabilities Trade and other payables Dividends payable Income tax payable	11 14, 19	P51,564,573 75,000,000 12,018,068	P54,514,583 50,000,000 7,051,346
Loans payable	12, 19	12,010,000	100,000,000
Advances from Parent Company	13, 19	_	20,000,000
Total Current Liabilities	,	138,582,641	231,565,929
Noncurrent Liabilities			
Retirement benefits liability	17	764,908	1,491,441
Accrued rent expense		361,264	361,264
Total Noncurrent Liabilities		1,126,172	1,852,705
Total Liabilities		139,708,813	233,418,634
Equity			
Capital stock	14	750,000,000	750,000,000
Retained earnings		331,773,614	299,491,129
Accumulated remeasurements on retirement			
		765,428	102,76
benefits			
benefits Total Equity		1,082,539,042	1,049,593,89


See Notes to Financial Statements.



MERITUS PRIME DISTRIBUTIONS, INC. (A Wholly-owned Subsidiary of Cosco Capital, Inc.) STATEMENTS OF COMPREHENSIVE INCOME

Years Ended December 31 Note 2018 2017 **NET SALES** 13 P923,272,269 P842,384,728 COST OF GOODS SOLD 15 722,487,888 623,615,304 **GROSS PROFIT** 200,784,381 218,769,424 **OPERATING EXPENSES** Advertising 53,151,355 95,305,310 Outside services 22,885,866 7,075,584 Salaries and other employee benefits 17 12,672,637 12,239,810 Freight out 6,121,895 14,656,127 Deficiency taxes 4,693,252 4,001,456 Taxes and licenses 3,963,372 6,872,986 Rent 16 3,197,307 5,532,900 Insurance 2,925,172 2,901,488 Transportation and travel 2,791,031 2,745,949 Depreciation and amortization 9 1,150,566 1,410,780 Representation and entertainment 1,010,694 1,078,121 Miscellaneous 2,046,512 2,108,402 116,609,659 155,928,913 **INCOME FROM OPERATIONS** 84,174,722 62,840,511 OTHER CHARGES - Net Interest income 1,763,211 821,986 Foreign exchange losses - net (1,499,373)(3,725,334)Interest expense 12, 13 (809, 191) (706, 174)(1,026,073)Commission expense (285, 121)Bank charges (158,730)(102,936)(989, 204)(4,738,531)INCOME BEFORE INCOME TAX 58,101,980 83,185,518 PROVISION FOR INCOME TAX 18 25,903,033 18,348,211 **NET INCOME** 57,282,485 39,753,769 OTHER COMPREHENSIVE INCOME Item that will never be reclassified to profit or loss in subsequent periods Remeasurement gain on retirement benefits 17 946,662 Income tax effect (283,999)662,663 TOTAL COMPREHENSIVE INCOME P57,945,148 P39,753,769

See Notes to Financial Statements.



MERITUS PRIME DISTRIBUTIONS, INC. (A Wholly-owned Subsidiary of Cosco Capital, Inc.) STATEMENTS OF CHANGES IN EQUITY

Years Ended December 31

	Capital Stock (Note 14)	Stock Dividends Distributable (Note 14)	Retained Earnings (Note 14)	Accumulated Remeasurements on Retirement Benefits (Note 17)	Total
Balances as at December 31, 2016	P350,000,000	P400,000,000	P309,737,360	P102,765	P1,059,840,125
Net income for the year	-	-	39,753,769	0.40	39,753,769
Cash dividends declared	-	-	(50,000,000)	-	(50,000,000)
Stock issuances	400,000,000	(400,000,000)	_		_
Balances as at December 31, 2017	750,000,000	-	299,491,129	102,765	1,049,593,894
Net income for the year	-	-	57,282,485	147	57,282,485
Other comprehensive income for the year	-	-	-	662,663	662,663
Cash dividends declared	-		(25,000,000)		(25,000,000)
Balances as at December 31, 2018	P750,000,000	Р -	P331,773,614	P765,428	P1,082,539,042

See Notes to Financial Statements.

MERITUS PRIME DISTRIBUTIONS, INC. (A Wholly-owned Subsidiary of Cosco Capital, Inc.) STATEMENTS OF CASH FLOWS

		Years Ended December 31		
	Note	2018	2017	
CASH FLOWS FROM OPERATING ACTIVITIES				
Income before income tax		D02 40E E40	DE0 101 000	
Adjustments for:		P83,185,518	P58,101,980	
Interest income	5	(1,763,211)	(821,986)	
Depreciation and amortization	9	1,150,566	1,410,780	
Interest expense	12, 13	809,191	706,174	
Retirement benefits costs	12, 13	220,129	333,020	
Unrealized foreign exchange gains	,,	(21,409)	(27,349)	
Rent expense in excess of billings		(21,400)	361,264	
Operating income before working capital change	700	83,580,784	60,063,883	
Decrease (increase) in:	aes.	63,360,764	00,003,003	
Trade and other receivables		82,472,295	(45,607,194)	
Inventories		62,971,332	138,475,884	
Prepaid expenses and other current assets		(108,449,620)	(198,217,848)	
Decrease in trade and other payables		(2,874,340)	(7,355,973)	
Cash generated from (used in) operations		117,700,451	(52,641,248)	
Income taxes paid		(21,004,132)	(32,799,304)	
Interest received	5	1,763,211	821,986	
Net cash from (used in) operating activities	3	98,459,530	(84,618,566)	
CASH FLOWS FROM INVESTING ACTIVITIES				
Decrease (increase) in refundable deposits	10	(31,626)	588,577	
Additions to property and equipment	9	(25,329)	(1,293,598)	
Net cash used in investing activities		(56,955)	(705,021)	
CASH FLOWS FROM FINANCING ACTIVITIES		(00,000)	(,,,,,,,,,,,,,,,,,,,,,,,,,,,,,,,,,,,,,,	
Payments of:				
Loans payable		(100,000,000)	-	
Advances from Parent Company	13	(20,000,000)	(30,000,000)	
Interest paid		(885,698)	(629,667)	
Proceeds from loans payable			100,000,000	
Net cash from (used in) financing activities		(120,885,698)	69,370,333	
EFFECT OF EXCHANGE RATE CHANGES		20.246	(40,000)	
ON CASH AND CASH EQUIVALENTS		22,246	(12,028)	
NET DECREASE IN CASH AND CASH EQUIVALENTS		(22,460,877)	(15,965,282)	
CASH AND CASH EQUIVALENTS AT BEGINNING OF YEAR		74,641,298	90,606,580	
CASH AND CASH EQUIVALENTS AT END OF YEAR	5	P52,180,421	P74,641,298	

MERITUS PRIME DISTRIBUTIONS, INC. (A Wholly-owned Subsidiary of Cosco Capital, Inc.)

NOTES TO FINANCIAL STATEMENTS

1. Reporting Entity

Meritus Prime Distributions, Inc. (the "Company") was incorporated and registered with the Philippine Securities and Exchange Commission (SEC) on February 17, 2010 to engage primarily in buying, selling, importing, exporting, manufacturing, repackaging, preparing, bottling, and distribution on wholesale of all kinds of wines, spirits, liquors, beers, and other alcoholic and non-alcoholic beverages and drinks.

The Company is a wholly-owned subsidiary of Cosco Capital, Inc. ("Cosco" or "Parent Company"), a company incorporated in the Philippines. Cosco is the ultimate Parent Company and its shares of stock are listed for trading at Philippine Stock Exchange (PSE).

The Company's registered office address is at Unit 704 Federal Tower, Dasmariñas St., Binondo, Manila.

2. Basis of Preparation

Statement of Compliance

The financial statements have been prepared in accordance with Philippine Financial Reporting Standards (PFRS). PFRS are based on International Financial Reporting Standards (IFRS) issued by the International Accounting Standards Board (IASB). PFRS which are issued by the Philippine Financial Reporting Standards Council (FRSC), consist of PFRS, Philippine Accounting Standards (PAS), and Philippine Interpretations based on the International Financial Reporting Interpretations Committee (IFRIC) interpretations.

Basis of Measurement

The financial statements have been prepared on the historical cost basis of accounting except for the retirement benefits liability which is measured at the present value of the defined benefits obligation.

Functional and Presentation Currency

The financial statements are measured using the currency of the primary economic environment in which the Company operates. The financial statements are presented in Philippine peso, which is also the Company's functional currency. All amounts are rounded to the nearest peso, except when otherwise indicated.

Authorization for Issuance of the Financial Statements

The accompanying financial statements of the Company as at and for the years ended December 31, 2018 and 2017 were approved and authorized for issue by the Company's Board of Directors (BOD) on April 11, 2019.

3. Summary of Significant Accounting Policies

The accounting policies set out below have been applied consistently to all years presented in these financial statements, except for the changes in accounting policies as explained below.

Adoption of New or Revised Standards and Interpretations

The Company has adopted the following new or revised standards and interpretations starting January 1, 2018 and accordingly, changed its accounting policies. Except as otherwise indicated, the adoption of these standards did not have any significant impact on the Company's financial statements. These standards are as follows:

 PFRS 9, Financial Instruments (2014) replaces PAS 39, Financial Instruments: Recognition and Measurement and supersedes the previously published versions of PFRS 9 that introduced new classifications and measurements requirements (in 2009 and 2010) and a new hedge accounting model (in 2013).

PFRS 9 includes revised guidance on the classification and measurement of financial assets that reflects the business model in which assets are managed and their cash flow characteristics, including a new forward-looking expected credit loss model for calculating impairment, and guidance on own credit risk on financial liabilities measured at fair value. PFRS 9 incorporates new hedge accounting requirements that represent a major overhaul of hedge accounting and introduces significant improvements by aligning the accounting more closely with risk management.

Classification and Measurement of Financial Assets and Financial Liabilities
PFRS 9 contains three principal classification categories for financial assets:
(1) measured at amortized cost; (2) measured at fair value through other comprehensive income (FVOCI); and (3) measured at fair value through profit or loss (FVTPL). The classification of financial assets under PFRS 9 is generally based on the business model in which the financial asset is managed and its contractual cash flow characteristics. PFRS 9 eliminates the previous PAS 39 categories of held to maturity, loans and receivables and available for sale.

The following table shows the original measurement categories under PAS 39 and the new measurement categories under PFRS 9 for each class of the Company's financial assets as at January 1, 2018.

Financial Assets	Original Classification under PAS 39	New Classification under PFRS 9	Original Carrying Amount under PAS 39	New Carrying Amount under PFRS 9
Cash in banks and cash equivalents	Loans and receivables	Financial assets at amortized cost	P74,440,298	P74,440,298
Trade and other receivables - net	Loans and receivables	Financial assets at amortized cost	336,739,024	336,739,024
Refundable deposits	Loans and receivables	Financial assets at amortized cost	842,310	842,310
Total Financial Assets			P412,021,632	P412,021,632

Financial assets that were previously classified as loans and receivables were all classified at amortized cost as the Company intends to hold these assets to maturity to collect contractual cash flows which consist solely of payments of principal and interest on the principal amount outstanding.

PFRS 9 largely retains the existing requirements in PAS 39 for the classification and measurement of financial liabilities. The adoption of PFRS 9 has not had a significant effect on the Company's accounting policies related to financial liabilities.

There were no financial assets or financial liabilities which the Company has previously designated as at FVTPL under PAS 39 that were subject to reclassification or which the Company has elected to reclassify upon the application of PFRS 9. There were no financial assets or financial liabilities which the Company has elected to designate as at FVTPL at the date of initial application of PFRS 9.

Impairment of Financial Assets

PFRS 9 replaces the "incurred loss" model in PAS 39 with an "expected credit loss" (ECL) model in relation to the impairment of financial assets. The new impairment model applies to financial assets measured at amortized cost. Under PFRS 9, credit losses are recognized earlier than under PAS 39. For assets in the scope of PFRS 9 impairment model, impairment losses are generally expected to increase and become more volatile. The Company has assessed that the impact of providing ECL is immaterial. Thus, the Company has determined that the application of PFRS 9's impairment requirements as at January 1, 2018 did not result in an additional allowance for impairment.

General Hedging Accounting

The adoption of PFRS 9 with respect to hedging accounting has not had an impact on the Company's accounting policies since the Company has no hedging transactions.

The Company has used an exemption not to restate comparative information. The classification and measurement requirements previously applied in accordance with PAS 39 and disclosure requirements in PFRS 7 are retained for the comparative period. Accordingly, the information presented for the comparative period does not reflect the requirements of PFRS 9 and the consequential amendments to PFRS 7.

PFRS 15, Revenue from Contracts with Customers, replaces PAS 11, Construction Contracts, PAS 18, Revenue, IFRIC-13, Customer Loyalty Programmes, IFRIC-18, Transfer of Assets from Customers, and SIC-31, Revenue - Barter Transactions Involving Advertising Services. The new standard introduces a new revenue recognition model for contracts with customers which specifies that revenue should be recognized when (or as) a company transfers control of goods or services to a customer at the amount to which the company expects to be entitled.

PFRS 15 requires a contract with a customer to be legally enforceable and to meet certain criteria to be within the scope of the standard and for the general model to apply. It introduces detailed guidance on identifying performance obligations which requires entities to determine whether promised goods or services are distinct. It also introduces detailed guidance on determining transaction price, including guidance on variable consideration and consideration payable to customers. The transaction price will then be generally allocated to each performance obligation in proportion to its stand-alone selling price.

Depending on whether certain criteria are met, revenue is recognized over time in a manner that best reflects the Company's performance, or at a point in time, when control of the goods or services is transferred to the customer.

The standard does not apply to insurance contracts, financial instruments or lease contracts, which fall in the scope of other PFRS. It also does not apply if two companies in the same line of business exchange non-monetary assets to facilitate sales to other parties. Furthermore, if a contract with a customer is partly in the scope of other PFRS, then the guidance on separation and measurement contained in other PFRS takes precedence.

Due to the transition method (cumulative effect method) chosen in applying PFRS 15, comparative information has not been restated to reflect the new requirements. Accordingly, the information presented for 2017 has not been restated - i.e. it is presented as previously reported under PAS 18 and related interpretations. Additionally, the disclosure requirements in PFRS 15 have not generally been applied to comparative information.

For the year ended December 31, 2018, the Company carried out a detailed review of the revenue recognition criteria applying the requirements of PFRS 15 to ensure that the same principles were being applied consistently. This review in particular examined the timing of revenue recognition and variable consideration such as discounts, rebates, listing and slotting fees/display allowances and certain payments to customers post the initial sale of goods.

Timing of Revenue Recognition

The Company concluded that PFRS 15 will not impact the timing of revenue recognition as revenue from sale of goods is currently recognized when the goods are delivered to the customers' warehouse, which is taken to be point in time at which control over the goods is transferred.

Variable Consideration

The revised accounting policy establishes that revenue is recognized to the extent that it is highly probable that a reversal in the amount of revenue recognized will not occur when the uncertainty associated with the variable consideration is subsequently settled. This means that discounts, allowances, listing and slotting fees/display allowances are deducted from revenue unless it is highly probable that they will not be incurred. Based on management's assessment, the application of PFRS 15 did not impact the current classification of these variable consideration, i.e. discounts, rebates, listing and slotting fees/display allowances and certain payments to customers after the initial sale of goods as reduction to revenue. Variable considerations are measured based on the most likely amount based on the agreement with customers.

The new standard did not have a material impact on the financial statements, including the Company's accounting policies with respect to its revenue streams.

Philippine Interpretation IFRIC-22, Foreign Currency Transactions and Advance Consideration clarifies that the transaction date to be used for translation for foreign currency transactions involving an advance payment or receipt is the date on which the entity initially recognizes the prepayment or deferred income arising from the advance consideration. For transactions involving multiple payments or receipts, each payment or receipt gives rise to a separate transaction date. The interpretation applies when an entity pays or receives consideration in a foreign currency and recognizes a non-monetary asset or liability before recognizing the related item.

The Company makes foreign currency sales and purchases. The Company's accounting policy is aligned with the interpretation.

Financial Instruments

Date of Recognition

The Company recognizes a financial asset or a financial liability in the statement of financial position when it becomes a party to the contractual provisions of the instrument. Purchases and sales of financial assets that require delivery of assets within the time frame established by regulation or convention in the marketplace are recognized on the settlement date.

Initial Recognition of Financial Instruments

Financial instruments are recognized initially at fair value. The initial measurement of financial instruments, except for those financial assets and financial liabilities FVTPL, includes transaction costs.

Classification and Measurement of Financial Instruments - Policy Applicable from January 1, 2018

On initial recognition, the Company classifies its financial assets in the following categories: measured at amortized cost, financial assets at FVTPL and financial assets at FVOCI. The classification depends on the business model for managing the financial assets and the contractual terms of its cash flows.

The Company classifies its financial liabilities as either financial liabilities at amortized cost of financial liabilities at FVTPL. The Company classifies all financial liabilities at amortized cost, except for:

- (a) financial liabilities designated by the Company at initial recognition as at FVTPL, when doing so results in more relevant information.
- (b) financial liabilities that arise when the transfer of a financial asset does not qualify for derecognition or when the continuing involvement approach applies.
- (c) contingent consideration recognized by the Company in a business combination which shall subsequently be measured at fair value with changes recognized in profit or loss.
- (d) financial guarantee contracts and commitments to provide a loan at a below market interest rate which are initially measured at fair value and subsequently at higher of amortized amount and amount of loss allowance.

Management determines the classification of its financial assets and financial liabilities at initial recognition and, where allowed and appropriate, re-evaluates such designation at every reporting date.

Business Model Assessment

The Company makes an assessment of the objective of the business model in which a financial asset is held at a portfolio level because this best reflects the way the business is managed and information is provided to management. The information considered includes:

- the stated policies and objectives for the portfolio and the operation of those policies in practice. These include whether management's strategy focuses on earning contractual interest income, maintaining a particular interest rate profile, matching the duration of the financial assets to the duration of any related liabilities or expected cash outflows or realizing cash flows through the sale of the assets;
- how the performance of the portfolio is evaluated and reported to the Company's management;

- the risks that affect the performance of the business model (and the financial assets held within that business model) and how those risks are managed:
- how managers of the business are compensated e.g., whether compensation is based on the fair value of the assets managed or the contractual cash flows collected; and
- the frequency, volume and timing of sales of financial assets in prior periods, the reasons for such sales and expectations about future sales activity.

Solely Payments of Principal and Interest Assessment

Principal is defined as the fair value of the financial asset on initial recognition. 'Interest' is defined as consideration for the time value of money and for the credit risk associated with the principal amount outstanding during a particular period of time and for other basic lending risks and costs (e.g. liquidity risk and administrative costs), as well as a profit margin. In assessing whether the contractual cash flows are solely payments of principal and interest, the Company considers the contractual terms of the instrument. This includes assessing whether the financial asset contains a contractual term that could change the timing or amount of contractual cash flows such that it would not meet this condition. In making this assessment, the Company considers contingent events that would change the amount or timing of cash flows, terms that may adjust the contractual coupon rate, including variable-rate features, prepayment and extension features, and terms that limit the Company's claim to cash flows from specified assets (e.g. non-recourse features).

The Company has no financial assets classified as financial assets at FVTPL and FVOCI as at December 31, 2018.

Financial assets are not reclassified subsequent to their initial recognition unless the Company changes its business model for managing financial assets, in which case all affected financial assets are reclassified on the first day of the first reporting period following the change in the business model.

Financial Assets at Amortized Cost

A financial asset is measured at amortized cost if it is held within a business model whose objective is to hold assets to collect contractual cash flows and its contractual terms give rise on specified dates to cash flows that are solely payments of principal and interest on the principal amount outstanding.

Interest income, foreign exchange gains and losses and impairment are recognized in profit or loss. Any gain or loss on derecognition is recognized in profit or loss.

Included in this category are the Company's cash in banks and cash equivalents, trade and other receivables and refundable deposits.

Financial Liabilities at Amortized Cost

This category pertains to financial liabilities that are not held for trading or designated as at FVTPL upon inception of the liability. These include liabilities arising from operations or borrowings. The financial liabilities are recognized initially at fair value and subsequently carried at amortized cost, taking into account the impact of applying the effective interest rate method of amortization for any related premium, discount and any directly attributable transaction costs. These financial liabilities are included in current liabilities if maturity is within twelve months from reporting date. Otherwise, these are classified as noncurrent liabilities.

This category includes the Company's trade and other payables (excluding statutory obligations and output Value-added Tax (VAT) and dividends payable as at December 31, 2018.

Classification and Measurement of Financial instruments - Policy Applicable before January 1, 2018

On initial recognition, the Company classifies its financial assets in the following categories: financial assets at FVTPL, loans and receivables, held-to-maturity investments and available-for-sale financial assets. The classification depends on the purpose for which the investments are acquired and whether they are quoted in an active market. Financial liabilities on the other hand, are classified into the following categories: financial liabilities at FVTPL and other financial liabilities. Management determines the classification of its financial assets and financial liabilities at initial recognition and, where allowed and appropriate, re-evaluates such designation at each reporting date.

Financial instruments are classified as liability or equity in accordance with the substance of the contractual arrangement. Interest, dividends, gains and losses relating to a financial instrument or a component that is a financial liability, are reported as expense or income. Distributions to holders of financial instruments classified as equity are charged directly to equity, net of any related income tax benefits.

As at December 31, 2017, the Company's financial assets and financial liabilities consist of loans and receivables and other financial liabilities.

Loans and Receivables

Loans and receivables are non-derivative financial assets with fixed or determinable payments that are not quoted in an active market. They arise when the Company provides money, goods or services directly to a debtor with no intention of trading the receivables. After initial measurement, loans and receivables are subsequently carried at cost or amortized cost using the effective interest method less any allowance for impairment. Amortized cost is calculated taking into account any discount or premium on acquisition and includes transaction costs and fees that are an integral part of the effective interest rate and transaction costs. Gains and losses are recognized in profit or loss when the loans and receivables are derecognized or impaired, as well as through the amortization process. Loans and receivables are classified as current assets if maturity is within 12 months from the balance sheet date or the normal operating cycle, whichever is longer. Otherwise, these are classified as noncurrent assets.

As at December 31, 2017, the Company's loans and receivables include cash in banks and cash equivalents, trade and other receivables and refundable deposits.

Other Financial Liabilities

This category pertains to financial liabilities that are not held for trading or not designated as at FVPL upon the inception of the liability. These include liabilities arising from operations or borrowings (e.g., payables, accruals). Other financial liabilities are initially recognized at fair value, plus directly attributable transaction costs. After initial recognition, interest-bearing loans and borrowings are subsequently measured at amortized cost using the effective interest method. Gains and losses are recognized in profit or loss when the liabilities are derecognized as well as through the amortization process. Financial liabilities are classified as current, except for maturities greater than twelve months after the reporting date. These are classified as noncurrent liabilities.

As at December 31, 2017, the Company's other financial liabilities include trade and other payables (excluding statutory obligations and output VAT), loans payable, advances from Parent Company and dividends payable.

Impairment of Financial Assets

Policy Applicable from January 1, 2018

PFRS 9 replaces the "incurred loss" model in PAS 39 with an "expected credit loss" ECL model. The new impairment model applies to financial assets measured at amortized cost. Under PFRS 9, credit losses are recognized earlier than under PAS 39.

The Company measures loss allowances at an amount equal to lifetime ECLs, except for debt securities that are determined to have low credit risk at the reporting date and other debt securities and bank balances for which credit risk has not increased significantly since initial recognition, which are measured at 12-month ECLs.

Loss allowances for trade and other receivables is always measured at an amount equal to lifetime ECLs.

When determining whether the credit risk of a financial asset has increased significantly since initial recognition and when estimating ECLs, the Company considers reasonable and supportable information that is relevant and available without undue cost or effort. This includes both quantitative and qualitative information and analysis, based on the Company's historical experience and informed credit assessment and including forward-looking information.

The Company assumes that the credit risk on a financial asset has increased significantly if it is more than 90 days past due. The Company considers a financial asset to be in default when the borrower is unlikely to pay its credit obligations to the Company in full, without recourse by the Company to actions such as realizing security (if any is held) or the financial asset is more than 90 days past due on any material credit obligation to the Company.

Lifetime ECLs are the ECLs that result from all possible default events over the expected life of a financial instrument. The 12-month ECLs are a portion of lifetime ECLs that represents the ECLs resulting from default events on the financial instrument that are possible within 12 months after the reporting date or a shorter period if the expected life of the instrument is less than 12 months.

The maximum period considered when estimating ECLs is the maximum contractual period over which the Company is exposed to credit risk.

ECLs are probability weighted-estimate of credit losses. Credit losses are measured as the present value of all cash shortfalls (i.e. the difference between the cash flows due to the entity in accordance with the contract and the cash flows that the Company expects to receive). ECLs are discounted at the effective interest rate of the financial asset.

At each reporting date, the Company assesses whether financial assets carried at amortized cost are credit-impaired. A financial asset is credit-impaired when one or more events that have a detrimental impact on the estimated future cash flows of the financial asset have occurred.

Evidence that a financial asset is credit-impaired includes the significant financial difficulty of the borrower or issuer, a breach of contract such as default, the restructuring of a loan or advance by the Company on terms that the Company would not consider otherwise, when it is probable that the borrower will enter bankruptcy or other financial reorganization, or the disappearance of an active market for a security because of financial difficulties.

Loss allowances for financial assets measured at amortized cost are deducted from the gross carrying amount of the assets.

Financial assets are written off when there is no reasonable expectation of recovery. The Company categorizes financial assets recorded at amortized cost for write off when a debtor fails to make payments or when it is probable that the receivable will not be collected. Where amortized cost financial assets have been written off, the Company continues to engage in enforcement activity to attempt to recover the receivable due. Where recoveries are made, these are recognized in profit or loss.

Policy Applicable before January 1, 2018

The Company assesses at each reporting date whether a financial asset or group of financial assets is impaired. A financial asset or group of financial assets is deemed to be impaired if, and only if, there is objective evidence of impairment as a result of one or more events that have occurred after the initial recognition of the asset (an incurred "loss event") and that loss event (or events) has an impact on the estimated future cash flows of the financial asset or group of financial assets that can be reliably estimated. Evidence of impairment may include indications that the contracted parties or group of contracted parties is experiencing significant financial difficulty, default or delinquency in interest or principal payments, the probability that they will enter bankruptcy or other financial reorganization, and where observable data indicate that there is measurable decrease in the estimated future cash flows, such as changes in arrears or economic conditions that correlate with defaults.

Loans and Receivables

The Company first assesses whether objective evidence of impairment exists individually for financial assets that are individually significant or collectively for financial assets that are not individually significant. If there is objective evidence that an impairment loss on loans and receivables carried at amortized cost has been incurred, the amount of loss is measured as a difference between the asset's carrying amount and the present value of estimated future cash flows (excluding future credit losses that have not been incurred) discounted at the financial asset's original effective interest rate (i.e., the effective interest rate computed at initial recognition). The carrying amount of the asset shall be reduced through the use of an allowance account, and the amount of the loss shall be recognized in profit or loss.

If it is determined that no objective evidence of impairment exists for an individually assessed financial asset, whether significant or not, the asset is included in the group of financial assets with similar credit risk characteristics and that group of financial assets is collectively assessed for impairment. Assets that are individually assessed for impairment and for which an impairment loss is or continues to be recognized are not included in a collective assessment of impairment.

Loans and receivables, together with the related allowance, are written off when there is no realistic prospect of future recovery and all collateral has been realized. If, in subsequent period, the amount of the impairment loss decreases and the decrease can be related objectively to an event occurring after the impairment was recognized, the previously recognized impairment loss is reversed. Any subsequent reversal of an impairment loss is recognized in profit or loss, to the extent that the carrying amount of the asset does not exceed its amortized cost at the reversal date.

Derecognition of Financial Assets and Financial Liabilities

Financial Assets

A financial asset (or, where applicable, a part of a financial asset or part of a group of similar financial assets) is derecognized when:

- the rights to receive cash flows from the asset have expired:
- the Company retains the right to receive cash flows from the asset, but has assumed an obligation to pay them in full without material delay to a third party under a "pass-through" arrangement; or
- the Company has transferred its rights to receive cash flows from the asset and either: (a) has transferred substantially all the risks and rewards of the asset; or (b) has neither transferred nor retained substantially all the risks and rewards of the asset, but has transferred control of the asset.

When the Company has transferred its rights to receive cash flows from an asset and has neither transferred nor retained substantially all the risks and rewards of the asset nor transferred control of the asset, the asset is recognized to the extent of the Company's continuing involvement in the asset. Continuing involvement that takes the form of a guarantee over the transferred asset is measured at the lower of the original carrying amount of the asset and the maximum amount of consideration that the Company could be required to repay.

Financial Liabilities

A financial liability is derecognized when the obligation under the liability is discharged, cancelled or has expired.

When an existing financial liability is replaced by another from the same lender on substantially different terms, or the terms of an existing liability are substantially modified, such an exchange or modification is treated as a derecognition of the original liability and the recognition of a new liability. The difference in the respective carrying amounts is recognized in profit or loss.

Offsetting Financial Instruments

Financial assets and financial liabilities are offset and the net amount is reported in the statements of financial position if, and only if, there is a currently enforceable legal right to offset the recognized amounts and there is an intention to settle on a net basis, or to realize the asset and settle the liability simultaneously. This is not generally the case with master netting agreements, and the related assets and liabilities are presented gross in the statements of financial position.

Fair Value Measurement

Fair value is the price that would be received to sell an asset or paid to transfer a liability in an orderly transaction between market participants at the measurement date. The fair value measurement is based on the presumption that the transaction to sell the asset or transfer the liability takes place either in the principal market for the asset or liability, or in the absence of a principal market, in the most advantageous market for the asset or liability. The principal or the most advantageous market must be accessible to the Company.

The fair value of an asset or a liability is measured using the assumptions that the market participants would use when pricing the asset or liability, assuming that the market participants act in their economic best interest.

The Company uses valuation techniques that are appropriate in the circumstances and for which sufficient data are available to measure fair value, maximizing the use of relevant observable inputs and minimizing the use of unobservable inputs.

All assets and liabilities for which fair value is measured or disclosed in the financial statements are categorized within the fair value hierarchy, described as follows, based on the lowest level input that is significant to the fair value measurement as a whole:

- Level 1 Quoted (unadjusted) market prices in active markets for identical assets or liabilities.
- Level 2 Valuation techniques for which the lowest level input that is significant to the fair value measurement is directly or indirectly observable.
- Level 3 Valuation techniques for which the lowest level input that is significant.
 to the fair value measurement is unobservable.

For assets and liabilities that are recognized in the financial statements on a recurring basis, the Company determines whether transfers have occurred between Levels in the hierarchy by reassessing categorization (based on the lowest level input that is significant to the fair value measurement as a whole) at the end of each reporting period.

For the purpose of fair value disclosures, the Company has determined classes of assets and liabilities on the basis of the nature, characteristics and risks of the asset or liability and the level of the fair value hierarchy as explained above.

As at December 31, 2018 and 2017, no financial asset or financial liability was recognized at fair value. The Company has no other assets or liabilities with recurring and non-recurring fair value measurements.

Inventories

Inventories, which consist of spirits, wines and water, are valued at the lower of cost and net realizable value (NRV). Cost is comprised of purchase price, expenditure incurred in acquiring the inventories and other costs incurred in bringing them to their present location and condition. Cost is determined using the first-in, first-out method.

NRV represents the estimated selling price less costs to be incurred in marketing, selling and distribution. In determining the NRV, the Company considers any adjustment necessary to write-down inventories to NRV for slow-moving and near expiry products based on physical inspection and management evaluation.

Prepaid Expenses and Other Current Assets

Prepaid Expenses and Advances

Prepaid expenses and advances represent expenses not yet incurred but already paid in cash. Prepaid expenses and advances are initially recorded as assets and measured at the amount of cash paid. Subsequently, these are charged to profit or loss as these are consumed in operations or expire with the passage of time.

Prepaid expenses and advances are classified in the statements of financial position as current asset when the cost of goods or services related to the prepayment are expected to be incurred within one (1) year from the reporting date. Otherwise, prepayments are classified as noncurrent assets.

Value-Added Tax

Revenues, expenses and assets are recognized net of the amount of VAT, except:

- where the tax incurred on a purchase of assets or services is not recoverable from the taxation authority, in which case the tax is recognized as part of the cost of acquisition of the asset or as part of the expense item as applicable; and
- receivables and payables that are stated with the amount of tax included.

The net amount of tax recoverable from, or payable to, the taxation authority is included as part of "Prepaid expenses and other current assets" account or "Trade and other payables" account in the statements of financial position.

Refundable Deposits

Refundable deposits are cash paid for the lease agreements covering the office spaces and warehouse which are expected to be refunded upon the termination of the lease. These are carried at net realizable value and classified as current for leases which will expire within 12 months from the reporting period otherwise, these will be classified as noncurrent.

Property and Equipment

Property and equipment are stated at cost less accumulated depreciation and amortization and any impairment in value. The initial cost of items of property and equipment consists of its purchase price, including import duties and any directly attributable costs of bringing the asset to its working condition and location for its intended use. Expenditures incurred after the property and equipment have been put into operation, such as repairs and maintenance and overhaul costs, are normally charged to profit or loss in the period the costs are incurred. In situations where it can be clearly demonstrated that the expenditures have resulted in an increase in the future economic benefits expected to be obtained from the use of an item of property and equipment beyond its originally assessed standard of performance, the expenditures are capitalized as an additional cost of the item of property and equipment.

Depreciation and amortization are computed on a straight-line basis over the estimated useful lives of the assets as follows:

	Number of Years
Transportation and delivery equipment	5
Leasehold improvements	3 or lease term, whichever is shorter
Furniture and fixtures	2
Office equipment	2

Depreciation and amortization of an item of property and equipment begins when it becomes available for use, i.e., when it is in the location and condition necessary for it to be capable of operating in the manner intended by management. Depreciation or amortization ceases at the earlier of the date that the item is classified as held for sale (or included in a disposal group that is classified as held for sale) in accordance with PFRS 5, *Noncurrent Assets Held for Sale and Discontinued Operations*, and the date the asset is derecognized.

The estimated useful lives and depreciation and amortization method are reviewed periodically to ensure that the periods and method of depreciation and amortization are consistent with the expected pattern of economic benefits from items of property and equipment.

Fully depreciated assets are retained in the accounts until they are no longer in use and no further depreciation is recognized in the profit or loss. When assets are retired or otherwise disposed of, the cost and the related accumulated depreciation and amortization and any impairment in value are removed from the accounts and any resulting gain or loss is recognized in profit or loss.

Borrowing Costs

Borrowing costs are capitalized if they are directly attributable to the acquisition, construction or production of a qualifying asset. The capitalization of borrowing costs: (i) commences when the activities to prepare the asset are in progress and expenditures and borrowing costs are being incurred; (ii) is suspended during the extended periods in which active development, improvement and construction of the assets are interrupted; and (iii) ceases when substantially all the activities necessary to prepare the assets are completed. If the resulting carrying amount of the asset exceeds its recoverable amount, an impairment loss is recorded. Borrowing costs include interest charges and other costs incurred in connection with the borrowing of funds.

Other borrowing costs are recognized as expense in the period in which they are incurred.

Impairment of Noncurrent Nonfinancial Assets

The Company assesses at end of each reporting period whether there is indication that its noncurrent nonfinancial assets which include property and equipment may be impaired. If any such indication exists and where the carrying amount exceeds the estimated recoverable amount, the assets or the cash generating unit (CGU) are written down to their recoverable amounts. The recoverable amount of the nonfinancial assets is the greater of fair value less cost to sell and value-in-use. The fair value less cost to sell is the amount obtainable from the sale of an asset in an arm's length transaction. In assessing value-in-use, the estimated future cash flows are discounted to their present value using a pre-tax discount rate that reflects current market assessments of the time value of money and the risks specific to the asset. For an asset that does not generate largely independent cash inflows, the recoverable amount is determined for the CGU to which the asset belongs. Impairment losses, if any, are recognized in profit or loss in those expense categories consistent with the function of the impaired asset.

A previously recognized impairment loss is reversed only if there has been a change in the estimates used to determine the asset's recoverable amount since the last impairment loss was recognized. If that is the case, the carrying amount of the asset is increased to its recoverable amount. The increased amount cannot exceed the carrying amount that would have been determined, net of depreciation and amortization, had no impairment loss been recognized for the asset in prior years. Such reversal is recognized unless the asset is carried at revalued amount, in which case the reversal is treated as a revaluation increase. After such a reversal, the depreciation and amortization charge are adjusted in future periods to allocate the asset's revised carrying amount on a systemic basis over its remaining useful life.

Capital Stock

Ordinary or Common shares are classified as equity. The proceeds from the issuance of ordinary or common shares are presented in equity as capital stock to the extent of the par value of the issued and outstanding shares and any excess of the proceeds over the par value of the shares issued, less any incremental costs directly attributable to the issuance, net of tax, is presented in equity as additional paid-in capital.

Retained Earnings

Retained earnings represent the cumulative balance of periodic net income or loss, dividend contributions, correction of prior year errors, effect of changes in accounting policy and other capital adjustments.

Dividends on Common Shares

Cash dividends on common shares are recognized as liability and deducted from equity when approved by the BOD of the Company. Stock dividend declared but not yet issued is presented as "Capital stock dividend distributable" in the statement of financial position. When the stock dividends are declared, the amount of stock dividends are treated as transfers from retained earnings to common shares.

Dividends for the year that are approved after the reporting date are dealt with as an event after the reporting date.

Revenue Recognition

Prior to January 1, 2018, under PAS 18, Revenue, revenue is recognized to the extent that it is probable that the economic benefits will flow to the Company and the amount of revenue can be reliably measured.

Upon adoption of PFRS 15 beginning January 1, 2018, revenue from contracts with customers is recognized upon transfer of goods to the customer at an amount that reflects the consideration to which the Company expects to be entitled in exchange for those goods.

The following specific recognition criteria must also be met before revenue is recognized:

Sale of Goods

Revenue is recognized at the point in time when control of the asset is transferred to the customer, generally upon delivery. If it is probable that discounts will be granted and the amount can be measured reliably, then the discount is recognized as a reduction of revenue as the sales are recognized. Revenue is recognized net of variable consideration such as discounts, rebates, listing and slotting fees/display allowances and certain payments to customers post the initial sale of goods.

Interest Income

Interest income is recognized in profit or loss as it accrues, taking into account the effective yield on the asset.

Cost and Expense Recognition

Cost of Goods Sold

Cost of goods sold is recognized when goods are shipped to the buyer. Expenses are recognized upon utilization of services or at the date they are incurred.

Operating Expenses

Operating expenses are costs incurred to sell or distribute the goods and administering the business. It includes documentation processing and delivery, among others. Operating expenses are expensed as incurred.

Other Comprehensive Income

Other comprehensive income comprises items of income and expense (including items previously presented under the statement of changes in equity) that are not recognized in profit or loss for the year in accordance with PFRS.

Employee Benefits

Short-term Employee Benefits

Short-term employee benefits are expensed as the related service is provided. A liability is recognized for the amount expected to be paid if the Company has a present legal or constructive obligation to pay this amount as a result of the past service provided by the employee and the obligation can be estimated reliably.

Retirement Benefits Liability and Costs

The Company has an unfunded, noncontributory defined benefits retirement plan covering substantially all permanent, regular and full-time employees. The Company's obligation in respect of the defined benefits is calculated by estimating the amount of the future benefits that employees have earned in the current and prior period and discounting that amount.

The calculation of defined benefits obligations is performed on a periodic basis by a qualified actuary using the projected unit credit method.

Remeasurements of the retirement benefits liability, which comprise of actuarial gains and losses, are recognized immediately in other comprehensive income. The Company determines the interest expense on the retirement benefits liability for the period by applying the discount rate used to measure the retirement benefits liability at the beginning of the annual period to the then retirement benefits liability, taking into account any changes in the retirement benefits liability during the period as a result of benefit payments, if any. Interest expense and other expenses related to defined benefits plans are recognized in profit or loss.

When the benefits of the plan are changed or when the plan is curtailed, the resulting change in benefit that relates to past service or gain or loss on curtailment is recognized immediately in profit or loss. The Company recognizes gains or losses on the settlement of defined benefits plans when the settlement occurs.

Leases

The determination of whether an arrangement is, or contains, a lease is based on the substance of the arrangement and requires an assessment of whether the fulfillment of the arrangement is dependent on the use of a specific asset or assets and the arrangement conveys a right to use the asset. A reassessment is made after the inception of the lease only if one of the following applies:

- (a) there is a change in contractual terms, other than a renewal or extension of the arrangement;
- (b) a renewal option is exercised or an extension is granted, unless the term of the renewal or extension was initially included in the lease term;
- (c) there is a change in the determination of whether fulfillment is dependent on a specific asset; or
- (d) there is a substantial change to the asset.

Where a reassessment is made, lease accounting shall commence or cease from the date when the change in circumstances gives rise to the reassessment for scenarios (a), (c) or (d) above, and at the date of renewal or extension period for scenario (b).

Company as Lessee

Leases where the lessors retain substantially all the risks and benefits of ownership of the asset are classified as operating leases. Operating lease payments are recognized as expense in profit or loss on a straight-line basis over the lease term. Associated costs such as maintenance and insurance are expensed as incurred.

Income Taxes

Provision for income tax is composed of current income tax and deferred income tax. Provision for income tax is recognized in profit or loss except to the extent that it relates to items recognized directly in equity or in other comprehensive income, in which case, it is recognized directly in equity or in other comprehensive income.

Current Income Tax

Current income tax assets and liabilities for the current and prior periods are measured at the amount expected to be recovered from or paid to the taxation authorities. The tax rates and tax laws used as basis to compute the amount are those that have been enacted or substantively enacted at the reporting date.

Deferred Income Tax

Deferred income tax is provided, using the balance sheet liability method, on all temporary differences at the reporting date between the tax bases of assets and liabilities and their carrying amounts for financial reporting purposes.

Deferred income tax liabilities are recognized for all taxable temporary differences. Deferred income tax assets are recognized for all deductible temporary differences, to the extent that it is probable that sufficient future taxable profits will be available against which the deductible temporary differences can be utilized.

The carrying amount of deferred income tax assets is reviewed at each reporting date and reduced to the extent that it is no longer probable that sufficient future taxable profits will be available to allow all or part of the deferred income tax assets to be utilized.

Deferred income tax assets and deferred income tax liabilities are measured at the tax rates that are expected to apply to the year when the asset is realized or the liability is settled, based on tax rates and tax laws that have been enacted or substantively enacted at the reporting date.

Deferred income tax assets and deferred income tax liabilities are offset, if a legally enforceable right exists to offset current income tax assets against current income tax liabilities and the deferred income taxes relate to the same taxable entity and the same taxation authority.

Related Party Transactions and Relationships

Related party relationships exist when the party has the ability to control, directly or indirectly, through one or more intermediaries, or exercise significant influence over the other party in making financial and operating decisions. Such relationships also exist between and/or among entities which are under common control with the reporting entity and its key management personnel, directors or stockholders. In considering each possible related party relationship, attention is directed to the substance of the relationship, and not merely to the legal form. Related parties may be individual or corporate entities.

Foreign Currency Denominated Transactions and Translation

Transactions in foreign currencies are recorded using the functional currency exchange rate at the date of transaction. Outstanding monetary assets and monetary liabilities denominated in foreign currencies are translated using the closing exchange rate at the reporting date. All differences are taken to profit or loss. Non-monetary items that are measured in terms of historical cost in a foreign currency are translated using the exchange rates as at the dates of the initial transactions.

Provisions

Provisions are recognized when the Company has a present obligation (legal or constructive) as a result of a past event, it is probable (i.e., more likely than not) that an outflow of resources embodying economic benefits will be required to settle the obligation, and a reliable estimate can be made of the amount of the obligation. Where the Company expects some or all of the provision to be reimbursed, the reimbursement is recognized as a separate asset, but only when the reimbursement is virtually certain. The expense relating to any provision is presented in profit or loss, net of reimbursement. If the effect of the time value of money is material, provisions are discounted using the current pre-tax rate that reflects, where appropriate, the risks specific to the liability. Where discounting is used, the increase in the provision due to the passage of time is recognized as interest expense. Provisions are reviewed at each reporting date and adjusted to reflect the current best estimate.

Contingencies

Contingent liabilities are not recognized in the financial statements but are disclosed in the notes to financial statements unless the outflow of resources embodying economic benefits is remote. Contingent assets are not recognized in the financial statements but disclosed in the notes to financial statements when an inflow of economic benefits is probable.

Events After the Reporting Date

Events after the reporting date that provide additional information about the Company's position at the reporting date (adjusting events) are reflected in the financial statements. Events after the reporting date that are not adjusting events are disclosed in the notes to financial statements when material.

Standards Issued But Not Yet Adopted

A number of new standards, amendments to standards and interpretations are effective for annual periods beginning after January 1, 2018. However, the Company has not applied the following relevant and applicable new or amended standards and interpretations in preparing these financial statements. Unless otherwise stated, none of these are expected to have a significant effect on the Company's financial statements.

The Company plans to adopt the following new or amended standards and interpretations on the respective effective dates, as applicable.

Effective January 1, 2019

PFRS 16, Leases supersedes PAS 17, Leases and the related Philippine Interpretations. The new standard introduces a single lease accounting model for lessees under which all major leases are recognized on-balance sheet, removing the lease classification test. Lease accounting for lessors essentially remains unchanged except for a number of details including the application of the new lease definition, new sale-and-leaseback guidance, new sub-lease guidance and new disclosure requirements.

Practical expedients and targeted reliefs were introduced including an optional lessee exemption for short-term leases (leases with a term of 12 months or less) and low-value items, as well as the permission of portfolio-level accounting instead of applying the requirements to individual leases. New estimates and judgmental thresholds that affect the identification, classification and measurement of lease transactions, as well as requirements to reassess certain key estimates and judgments at each reporting date were also introduced.

Early adoption is permitted. The Company has completed an initial assessment of the potential impact on its financial statements. The actual impact of applying PFRS 16 on the financial statements in the period of initial application will depend on future economic conditions and the Company's latest assessment of whether it will exercise any lease renewal options.

So far, the most significant impact identified is that the Company will recognize new assets and liabilities for the operating lease of its office space and warehouse.

In addition, the nature of expenses related to this lease will now change as PFRS 16 replaces the straight-line operating lease expense with a depreciation charge for right-of-use of assets and interest expense on lease liabilities.

Philippine Interpretation IFRIC-23, *Uncertainty over Income Tax Treatments* clarifies how to apply the recognition and measurement requirements in PAS 12, *Income Taxes* when there is uncertainty over income tax treatments. Under the interpretation, whether the amounts recorded in the financial statements will differ to that in the tax return, and whether the uncertainty is disclosed or reflected in the measurement, depends on whether it is probable that the tax authority will accept the Company's chosen tax treatment. If it is not probable that the tax authority will accept the Company's chosen tax treatment, the uncertainty is reflected using the measure that provides the better prediction of the resolution of the uncertainty - either the most likely amount or the expected value.

The interpretation also requires the reassessment of judgments and estimates applied if facts and circumstances change - e.g. as a result of examination or action by tax authorities, following changes in tax rules or when a tax authority's right to challenge a treatment expires.

Early adoption is permitted. The interpretation can be initially applied retrospectively applying PAS 8, *Accounting Policies, Changes in Accounting Estimates and Errors* if possible without the use of hindsight, or retrospectively with the cumulative effect recognized at the date of initial application without restating comparative information.

The Company is currently assessing the potential impact of adopting this interpretation.

PAS 19, Employee Benefits - Plan Amendment, Curtailment or Settlement (Amendments) clarify that on amendment, curtailment or settlement of a defined benefit plan, an entity now uses updated actuarial assumptions to determine its current service cost and net interest for the period. The effect of the asset ceiling is disregarded when calculating the gain or loss on any settlement of the plan and is dealt with separately in other comprehensive income.

The amendments apply for plan amendments, curtailments or settlements that occur on or after the beginning of the first annual reporting period that begins on or after January 1, 2019. Earlier application is permitted.

Effective January 1, 2020

• Amendments to References to Conceptual Framework in PFRS Standards sets out amendments to PFRS Standards, their accompanying documents and PFRS practice statements to reflect the issuance of the revised Conceptual Framework for Financial Reporting in 2018 (2018 Conceptual Framework). The 2018 Conceptual Framework includes a new chapter on measurement, guidance on reporting financial performance, improved definitions of an asset and a liability, and guidance supporting these definitions, and clarifications in important areas, such as the roles of stewardship, prudence and measurement uncertainty in financial reporting.

Some Standards, their accompanying documents and PFRS practice statements contain references to, or quotations from, the International Accounting Standards Committee (IASC)'s Framework for the Preparation and Presentation of Financial Statements adopted by the International Accounting Standards Board (IASB) in 2001 or the Conceptual Framework for Financial Reporting issued in 2010. The amendments update some of those references and quotations so that they refer to the 2018 Conceptual Framework, and makes other amendments to clarify which version of the Conceptual Framework is referred to in particular documents.

- PAS 1, Presentation of Financial Statements and PAS 8, Accounting Policies, Changes in Accounting Estimates and Errors Definition of Material (Amendments) refine the definition of material. The amended definition of material states that information is material if omitting, misstating or obscuring it could reasonably be expected to influence the decisions that the primary users of general purpose financial statements make on the basis of those financial statements, which provide financial information about a specific reporting entity. The amendments clarify the definition of material and its application by:
 - (a.) raising the threshold at which information becomes material by replacing the term "could influence" with "could reasonably be expected to influence";
 - (b.) including the concept of "obscuring information" alongside the concept of "omitting" and "misstating" information in the definition;
 - (c.) clarifying that the users to which the definition refers are the primary users of general purpose financial statements referred to in the Conceptual Framework;
 - (d.) clarifying the explanatory paragraphs accompany the definition; and
 - (e.) aligning the wording of the definition of material across PFRS Standards and other publications.

The amendments are expected to help entities make better materiality judgments without substantively changing existing requirements.

The amendments apply prospectively. Earlier application is permitted.

4. Management's Use of Judgments, Accounting Estimates, and Assumptions

The preparation of the financial statements in accordance with PFRS requires management to exercise judgments, make accounting estimates and use assumptions that affect reported amounts of assets, liabilities, income and expenses and related disclosures. Future events may occur which will cause the assumptions used in arriving at the accounting estimates to change. The effects of any change in accounting estimates are reflected in the financial statements as they become reasonably determinable.

Accounting judgments, estimates and assumptions are continually evaluated and are based on historical experience and other factors including expectations of future events that are believed to be reasonable under the circumstances.

Judgments

In the process of applying the Company's accounting policies, management has made the following judgments, apart from those involving estimation, which has the most significant effect on the amounts recognized in the financial statements.

Determination of the Company's Functional Currency

The Company considers factors, including but not limited to, the currency that mainly influences sales prices of its goods and the currency in which receipts from operating activities are usually retained. Based on the economic substance of the underlying circumstances relevant to the Company, the functional currency has been determined to be the Philippine peso. It is the currency that mainly influences the Company's operations.

Determination on Whether an Agreement Contains a Lease

The Company uses its judgment in determining whether an arrangement contains a lease, based on the substance of the arrangement at the inception date, and makes assessment on whether the arrangement is dependent on the use of the specific asset or assets, the arrangement conveys a right to use the asset and the arrangement transfers substantially all the risk and rewards incidental to ownership to the Company.

Rent expense recognized in the profit or loss amounted to P3,197,307 and P5,532,900 in 2018 and 2017, respectively (see Note 16).

Recognition of Revenue

The Company uses its judgment in determining the timing of the transfer of control on the goods that it delivered. The Company determined that the control is transferred for sale of goods when the Company has transferred physical possession of the goods and obtained the right to payment for the goods which is upon the customer's acceptance of the goods at the customer's warehouse.

Accounting Estimates and Assumptions

The key estimates and assumptions concerning the future and other key sources of estimation uncertainty at the reporting date that have significant risk of causing a material adjustment to the carrying amounts of assets and liabilities within the next financial year are described below:

Allowance for Impairment Losses on Trade and Other Receivables and Refundable Deposits

The Company uses the expected credit loss model in estimating the level of allowance which includes forecasts of future events and conditions. A credit loss is measured as the present value of all cash shortfalls (the difference between the cash flows that the Company expects to receive). The model represents a probability-weighted estimate of the difference over the remaining life of the receivables. The maturity of the Company's receivables is less than one year so the lifetime expected credit loss and the 12-month expected credit losses are similar. In addition, management assessed that the credit risk for its trade and other receivables and refundable deposits as at the reporting date are low as discussed in Note 19, therefore the Company did not have to assess whether a significant increase in credit risk has occurred. An increase in the allowance for impairment losses would increase the recorded operating expenses and decrease current assets.

No impairment losses were recognized in 2018 and 2017 in respect of the Company's financial assets because management assessed that these are fully recoverable.

The combined carrying amounts of the Company's trade and other receivables and refundable deposits are P255,140,665 and P337,581,334 as at December 31, 2018 and 2017, respectively (see Note 19).

Determination of Net Realizable Value (NRV) of Inventories

The Company's estimates of the NRV of inventories are based on the most reliable evidence available at the time the estimates are made, of the amount that the inventories are expected to be realized. These estimates consider the inventory obsolescence, physical deterioration, fluctuations of price or cost directly relating to events occurring after the end of the period to the extent that such events confirm conditions existing at the end of the period. A new assessment is made at NRV in each subsequent period. When the circumstances that previously caused inventories to be written down below cost no longer exist or when there is a clear evidence of an increase in NRV because of changes in economic circumstances, the amount of the write-down is reversed so that the new carrying amount is the lower of the cost and the revised NRV.

The carrying amounts of inventories as at December 31, 2018 and 2017 are P561,595,644 and P624,566,976, respectively (see Note 7). No allowance to reduce inventory to NRV was recognized in 2018 and 2017.

Estimation of Useful Lives of Property and Equipment

The Company estimates the useful lives of property and equipment based on the period over which these assets are expected to be available for use. The estimated useful lives of property and equipment are reviewed periodically and are updated if expectations differ from previous estimates due to asset utilization, internal technical evaluation, technological changes, environmental and anticipated use of the assets tempered by related industry benchmark information. It is possible that future financial performance could be materially affected by changes in these estimates brought about by changes in the factors mentioned. Any reduction in the estimated useful lives of the property and equipment would increase depreciation and amortization expense and decrease noncurrent assets.

The estimated useful life of property and equipment is discussed in Note 3 to financial statements. There is no change in the estimated useful life of property and equipment in 2018 and 2017.

The carrying amounts of property and equipment as at December 31, 2018 and 2017 amounted to P1,896,032 and P3,021,269, respectively (see Note 9).

Estimation of Retirement Benefits Liability and Costs

The cost of defined benefits retirement plans, as well as the present value of the retirement benefits obligation, is determined using actuarial valuations. The actuarial valuations involves making various assumptions. These include the determination of the discount rates, and future salary increases, among others. Due to the complexity of the valuation, the underlying assumptions and its long-term nature, defined benefits obligations are highly sensitive to changes in these assumptions. All assumptions are reviewed at each reporting period.

The Company has retirement benefits liability amounting to P764,908 and P1,491,441 as at December 31, 2018 and 2017, respectively (see Note 17).

Recognition of Deferred Income Tax Assets

The Company reviews its deferred income tax assets at each reporting date and reduces the carrying amount to the extent that it is no longer probable that sufficient future taxable profits will be available to allow all or part of the deferred income tax assets to be utilized. The Company also reviews the expected timing and tax rates upon reversal of temporary differences and adjusts the impact on deferred income tax accordingly. The Company's assessment on the recognition of deferred income tax assets is based on the forecasted taxable income of the subsequent reporting periods. This forecast is based on the Company's past results and future expectations on revenues and expenses. While the Company believes that its assumptions are appropriate and reasonable, significant changes in these assumptions may materially affect the Company's assessment of the realizability of deferred income tax assets and may lead to future addition to the provision for deferred income tax.

The Company has recognized deferred income tax assets amounting to P789,028 and P1,006,988 as at December 31, 2018 and 2017, respectively (see Note 18).

5. Cash and Cash Equivalents

This account consists of:

Note	2018	2017
	P191,000	P201,000
19	51,989,421	24,440,298
19		50,000,000
	P52,180,421	P74,641,298
	19	P191,000 19 51,989,421 19 -

Cash in banks earns interest at the respective bank deposit rates.

Interest income recognized in profit or loss amounted to P1,763,211 and P821,986 in 2018 and 2017, respectively.

6. Trade and Other Receivables

This account consists of:

	Note	2018	2017
Trade:			
Related parties	13	P167,548,864	P238,999,476
Third parties		55,195,223	69,433,925
Non-trade		32,699,199	29,398,431
Receivable from employees		327,365	411,114
	19	255,770,651	338,242,946
Less allowance for impairment losses on			
trade receivables		1,503,922	1,503,922
	19	P254,266,729	P336,739,024

The Company's trade receivables are non-interest-bearing and are generally on a 30 to 90-day credit term.

Non-trade receivables pertain to receivables from suppliers for the reimbursements of expenses made by the Company for brand promotions. These are non-interest-bearing and are generally on a 30-day credit term.

7. Inventories

This account consists of:

	Note	2018	2017
At cost:			
Spirits		P521,809,925	P569,082,470
Wines		39,785,719	55,484,506
	15	P561,595,644	P624,566,976

Cost of goods sold recognized in profit or loss amounted to P722,487,888 and P623,615,304 in 2018 and 2017, respectively (see Note 15).

8. Prepaid Expenses and Other Current Assets

This account consists of:

	2018	2017
Advances to suppliers	P303,986,181	P188,500,321
Prepaid expenses:		
Duties and taxes	46,430,770	53,209,429
Other import charges	34,537	493,118
Others	201,000	
	P350,652,488	P242,202,868

Advances to suppliers pertain to partial down payment made by the Company to suppliers and will be applied against future progress billings.

9. Property and Equipment

The movements and balances in this account are as follows:

	Transportation and Delivery Equipment	Furniture and Fixtures	Office Equipment	Leasehold Improvements	Total
Cost					
December 31, 2016	P9,194,414	P810,359	P463,744	P1,794,809	P12,263,326
Additions	955,894	241,071	96,633	-	1,293,598
Disposals	(1,196,857)				(1,196,857)
December 31, 2017	8,953,451	1,051,430	560,377	1,794,809	12,360,067
Additions		20,955	4,374		25,329
December 31, 2018	8,953,451	1,072,385	564,751	1,794,809	12,385,396
Accumulated Depreciation	on				
December 31, 2016	6,216,831	681,053	432,182	1,794,809	9,124,875
Depreciation and					
amortization	1,234,930	124,470	51,380	-	1,410,780
Disposals	(1,196,857)		-	-	(1,196,857)
December 31, 2017 Depreciation and	6,254,904	805,523	483,562	1,794,809	9,338,798
amortization	922,269	174,105	54,192		1,150,566
December 31, 2018	7,177,173	979,628	537,754	1,794,809	10,489,364
Carrying Amounts					
December 31, 2017	P2,698,547	P245,907	P76,815	Р-	P3,021,269
December 31, 2018	P1,776,278	P92,757	P26,997	Р.	P1,896,032

Depreciation and amortization expense for the years ended December 31, 2018 and 2017 were charged as part of operating expenses.

Fully depreciated property and equipment that are still being used by the Company have a total cost of P1,794,809 as at December 31, 2018 and 2017.

10. Refundable Deposits

This account consists of:

	Note	2018	2017
Security deposits	16	P706,085	P687,852
Others		167,851	154,458
	19	P873,936	P842,310

11. Trade and Other Payables

This account consists of:

	Note	2018	2017
Trade payables	19	P8,137,340	P9,231,436
Nontrade payables:			, ,
Third parties	19	30,292,247	28,599,993
Related parties	13, 19	1,086,113	3,339,714
Accrued expenses	19	389,768	7,350,043
Output VAT - net		10,538,341	4,721,990
Statutory obligations		868,348	764,925
Others	19	252,416	506,482
		P51,564,573	P54,514,583
	and the first Administration of the contraction of		

Trade payables are non-interest-bearing and are generally on a 30 to 60-day payment term.

Non-trade payables are amounts owed to non-trade suppliers such as manpower agencies, freight companies and other non-trade transactions. These are non-interest-bearing and are generally on a 30-day payment term, except for related party balance which is due on demand.

Accrued expenses consist mainly of accruals for utilities, rent, interest and other operating charges.

12. Loans Payable

This account pertains to unsecured, peso-denominated loans from various local banks with maturities of less than one (1) year and bear fixed annual interest of 2.875% and were intended to finance the Company's working capital requirements.

Loans payable amounting to P100,000,000 was paid in 2018. Interest expense recognized in profit or loss relating to these loans amounted to P750,191, and P555,674 in 2018 and 2017, respectively.

13. Related Party Transactions

Transactions and account balances with related parties as at and for the years ended December 31 are as follows:

			Transactions	Outstanding Balanc		-		
Category	Year	Note	During the Year	Trade Receivables	Advances from Parent Company	Nontrade Payable	Terms	Conditions
Parent Company								
 Advances 	2018	c	Р.	Р.	ρ.	Р.	2 years; interest	Unsecured
	2C17	c			20,000,000		bearing	
 Interest 	2018	ε	59,000					
	2017	c	150,500					
Entities under								
Common Control								
 Sale of goods 	2018	6, a	698,465,965	167,548,864			30 days	Unsecured,
	2017	6, 5	493,533,242	238,999,476			credit term; non-	no impairmen
							interest bearing	
 Rent expense 	2018	b	1,020,000					
	2017	Þ	5,171,636			-		
 Advances 	2018	11.d	1,086,113			1,086,113	Due on demand;	Unsecured
	2017	11, d	3,339,714			3,339,714	non-interest	
							bearing	
	2018			P167,548,864	р.	P1,086,113		
CONTRACTOR AND ADDRESS OF TAXABLE PARTY.	2017	* OANGER		P238,999,476	P20,000,000	P3,339,714		

- a. In the normal course of business, the Company distributes wines and liquors to entities under common control.
- b. The Company entered into lease agreements with an entity under common control for its office space and warehouse (see Note 16).
- c. The Company received cash advances from its Parent Company in a form of promissory notes. These advances earn fixed annual interest rate of 1.8% with maturities of two (2) years.
 - In 2018, the Company paid the outstanding advances from the Parent Company amounting to P20,000,000.
- d. Cash advances obtained from entities under common control for working capital requirements.
- e. There is no key management compensation since the key management roles are functionally domiciled under the Parent Company.

Amounts owed by and owed to related parties are to be settled in cash.

14. Equity

Capital Stock

The movements and balances of this account as at December 31, 2018 and 2017 are follows:

	2018			2017
	Number of Shares	Amount	Number of Shares	Amount
Authorized P100 par value	7,500,000	P750,000,000	7,500,000	P750,000,000
Issued and Outstanding Balance at beginning of year Stock issuances	7,500,000 -	P750,000,000	3,500,000 4,000,000	P350,000,000 400,000,000
Balance at end of year	7,500,000	P750,000,000	7,500,000	P750,000,000

Ordinary shares carry one vote per share and a right to dividends.

On December 8, 2016, the Company's BOD approved the increase in its authorized capital stock from P350,000,000 divided into 3,500,000 common shares to P750,000,000 divided into 7,500,000 common shares, both at P100 par value to accommodate the stock dividends declared.

On July 5, 2017, the SEC approved the Company's increase in authorized capital stock. Upon approval of the increase in authorized capital stock, the stock dividends amounting to P400,000,000 were applied against the increase in authorized capital stock and the related shares were issued.

Declaration of Dividends

On November 28, 2017, the Company's BOD approved the declaration of cash dividends of P6.67 per share or an aggregate amount of P50,000,000, payable to stockholders of record as of the same date.

On December 18, 2018, the Company's BOD approved the declaration of cash dividends in the total amount of P25,000,000, payable to stockholders as of the same date.

15. Cost of Goods Sold

This account consists of:

	Note	2018	2017
Inventory at beginning of year		P624,566,976	P763,042,860
Add: Net purchases		659,516,556	485,139,420
Total goods available for sale		1,284,083,532	1,248,182,280
Less: Inventory at end of year		624,566,976	
		P722,487,888	P623,615,304

16. Lease Agreements

Company as Lessee

- a. The Company entered into a lease agreement with a third party for a warehouse. The term of the lease is for a period of five (5) years from January 1, 2016 to December 31, 2020. The lease has an annual escalation rate of 5%.
- b. The Company entered into a lease agreement with an entity under common control for a warehouse with a lease term of three (3) years commencing on July 1, 2015 to June 30, 2017. The lease agreement was renewed for another three (3) years from July 1, 2017 to June 30, 2020 (see Note 13).

The lease agreements provide for, among others, security deposits amounting to P706,085 and P687,852 as at December 31, 2018 and 2017, respectively, which are shown under "Refundable deposits" account in the statements of financial position (see Note 10).

Total rent expense on the above-mentioned lease agreements recognized in profit or loss amounted to P3,197,307 and P5,532,900 in 2018 and 2017, respectively.

Future minimum lease payments under non-cancellable operating leases as at December 31 are as follows:

	2018	2017
Not later than one year	P3,348,172	P3,317,307
Later than one year but not later than five years	2,982,781	6,984,953
	P6,330,953	P10,302,260

17. Retirement Benefits Liability

The Company has an unfunded, noncontributory, defined benefits retirement plan covering all of its permanent, regular, and full-time employees. Costs are determined in accordance with the actuarial studies made for the plan. Under the plan, the employees are entitled to retirement benefits equivalent to an amount computed based on Republic Act No. 7641, *Retirement Pay Law*, equivalent to one-half month's salary for every year of service, with six months or more of service considered as one year.

Costs are determined in accordance with the actuarial studies made for the plan. Annual cost is determined using the projected unit credit method. The Company's latest actuarial valuation date is December 31, 2018.

The succeeding tables summarize the components of retirement benefits cost under a defined benefits retirement plan recognized in profit or loss and the amount of retirement benefits liability recognized in the statements of financial position.

	2018	2017
Balance at beginning of year	P1,491,441	P1,158,421
Recognized in profit or loss		
Interest cost	80,240	62,323
Current service cost	139,889	270,697
	220,129	333,020
Recognized in other comprehensive income		
Actuarial gain arising from:		
Financial assumptions	(266,274)	
Demographic assumptions	(253,953)	12
Experience adjustments	(426,435)	
	(946,662)	
Balance at end of year	P764,908	P1,491,441

The retirement benefits costs is recognized as part of "Salaries and other employee benefits" account under operating expenses in profit or loss.

The plan exposes the Company to actuarial risks such as interest rate risk, longevity risk and salary risk as follows:

Interest Risk

The present value of the defined benefits obligation is calculated using a discount rate determined by reference to market yields of government bonds. Generally, a decrease in the interest rate of a reference government bonds will increase the plan obligation.

Longevity and Salary Risks

The present value of the defined benefits obligation is calculated by reference to the best estimate of the mortality of the plan participants both during and after their employment and to their future salaries. Consequently, increases in the life expectancy and salary of the plan participants will result in an increase in the plan obligation.

The principal actuarial assumptions used to determine retirement benefits in 2018 and 2017 are as follows:

	2018	2017
Discount rate	7.53%	5.38%
Future salary increases	3.00%	3.00%

Assumptions for mortality and disability rates are based on published statistics and mortality and disability tables.

The weighted average duration of defined benefits obligation is 13 and 18 years as at December 31, 2018 and 2017, respectively.

As at December 31, the reasonably possible changes to one of the relevant actuarial assumptions, while holding all other assumptions constant, would have affected the defined benefits liability by the amounts below:

	20	18	20	17
	Defined Benefits Liability		Defined Benefits Liab	
	1 Percent	1 Percent	1 Percent	1 Percent
	Increase	Decrease	Increase	Decrease
Discount rate	(P65,247)	P49,948	(P95,154)	P65,325
Salary increase rate	30,596	(15,298)	59,658	(29,829)

Although the analysis does not take into account the full distribution of cash flows expected under the plan, it does provide an approximation of the sensitivity of the assumption shown.

Funding Arrangements

The plan is unfunded and non-contributory. Benefit claims under the defined benefits retirement obligation are paid directly by the Company when they become due.

Asset-Liability Matching (ALM)

The Company does not perform any ALM study. The Company has no plan assets to match against liabilities under the retirement benefits obligation.

Maturity analysis based on a ten (10) year projection of the expected future benefit payments is as follows:

	December 31, 2018				
		Contractual Cash Flows	Within 1 Year	Within 1-5 Years	More than 5 Years
Retirement benefits liability	P764,908	P783,151	P -	Р.	P783,151

18. Income Taxes

The components of provision for income tax are shown below:

P25,970,854	P18,636,618
(67,821)	(288,407)
P25,903,033	P18,348,211
	(67,821)

The current provision for income tax represents regular corporate income tax (RCIT) in both years.

The reconciliation of the provision for income tax computed at the statutory income tax rate and the provision for income tax shown in profit or loss for the years ended December 31 is as follows:

	2018	2017
Income before income tax	P83,185,518	P58,101,980
Provision for income tax at the statutory income tax rate of 30% Additions to (reductions from) income taxes resulting to the tax effects of:	P24,955,655	P17,430,594
Non-deductible expenses Interest income subjected to final tax	1,476,341 (528,963)	1,164,213 (246,596)
Provision for income tax	P25,903,033	P18,348,211

The components of the Company's net deferred income tax assets are as follows:

	2018	2017
Allowance for impairment losses on trade		
receivables	P451,177	P451,177
Retirement benefits liability	229,472	447,432
Accrued rent expense	108,379	108,379
Unrealized foreign exchange gain - net	(6,423)	(8,205)
	P782,605	P998,783

The movements of net deferred income tax assets are accounted for as follows:

2018	2017
P67,821	P288,407
(283,999)	-
(P216,178)	P288,407
	P67,821 (283,999)

19. Financial Risk and Capital Management

Objectives and Policies

The BOD has overall responsibility for the establishment and oversight of the Company's risk management framework. The BOD has delegated to the management the responsibility of developing and monitoring the Company's risk management policies.

The Company's risk management policies are established to identify and analyze the risks faced by the Company, to set appropriate risk limits and controls, and to monitor risks and adherence to limits. Risk management policies and systems are reviewed regularly to reflect changes in market conditions and the Company's activities. The Company, through its training and management standards and procedures, aims to develop a disciplined and constructive control environment, in which all employees understand their roles and obligations.

The BOD oversees how management monitors compliance with the Company's risk management policies and procedures and reviews the adequacy of the risk management framework in relation to the risks faced by the Company.

The Company has exposure to the following risks from its use of financial instruments:

- Credit Risk
- Liquidity Risk
- Market Risk

This note presents information about the Company's exposure to each of the above risks, the Company's objectives, policies and processes for measuring and managing risks, and the Company's management of capital.

Risk Management Framework

The Company's overall risk management program seeks to minimize potential adverse effects on the financial performance of the Company. The policies for managing specific risks are summarized below:

Credit Risk

Refundable deposits

Credit risk represents the risk of loss the Company would incur if credit customers and counterparties fail to perform their contractual obligations. The Company's credit risk arises from the Company's use of its financial assets. Credit risk management involves entering into financial transactions only with counterparties with acceptable credit rating.

The carrying amount of financial assets represents the maximum credit exposure is as follows:

	Note	2018	2017
Cash in banks and cash equivalents	5	P51,989,421	P74,440,298
Trade and other receivables - net	6	254,266,729	336,739,024
Refundable deposits	10	873,936	842,310
		P307,130,086	P412,021,632

As at December 31, 2018 and 2017, the aging per class of financial assets is as follows:

		D	ecember 31, 20	18	
	Neither Past	Pas	t Due		
	Due nor	1 to 30	31 to 120	Past Due and	
	Impaired	Days	Days	Impaired	Tota
Cash in banks and cash					
equivalents	P51,989,421	Ρ.	Р-	Р-	P51,989,421
Trade and other receivables	189,569,830	54,738,482	9,958,417	1,503,922	255,770,651
Refundable deposits	873,936				873,936
and the state of t	P242,433,187	P54,738,482	P9,958,417	P1,503,922	P308,634,008
		С	ecember 31, 20	17	
	Neither Past	Pas	st Due		
	Due nor	1 to 30	31 to 120	Past Due and	
	Impaired	Days	Days	Impaired	Total
Cash in banks and cash					
equivalents	P74,440,298	р.	P -	Р.	P74,440,298
Trade and other receivables	207,131,462	79,683,036	49,924,526	1,503,922	338,242,946

P79,683,036

P49,924,526

842,310

P413,525,554

P1,503,922

842,310

P282,414,070

Based on the historical default rates, the Company believes that no impairment allowance is necessary in respect of trade receivables past due but not impaired because such accounts relate to customers that have good payment records with the Company. On the other hand, the Company believes that no impairment loss is necessary in respect of other receivables since they are neither past due nor impaired.

As at December 31, 2018 and 2017, the Company does not expect any counterparty, other than trade customers, to fail to meet its obligations, thus, related risk is deemed to be insignificant.

Credit Risk Concentration

The Company's exposure to credit risk arises from default of counterparty. Generally, the maximum credit risk exposure of receivables is its carrying amount without considering collaterals or credit enhancements, if any. The Company has no significant concentration of credit risk since the Company deals with a large number of customers. The Company does not execute any credit guarantee in favor of any counterparty.

Credit Quality

In monitoring and controlling credit extended to counterparty, the Company adopts a comprehensive credit rating system based on financial and nonfinancial assessments of its customers. Financial factors being considered comprised of the financial standing of the customer while the nonfinancial aspects include but are not limited to the assessment of the customer's nature of business, management profile, industry background, payment habit and both present and potential business dealings with the Company.

The credit quality of the Company's financial assets that are neither past due nor impaired as at December 31, 2018 and 2017 are as follows:

	December 31, 2018			
	High Grade	Standard Grade	Substandard Grade	Total
Cash in banks and cash equivalents	P51,989,421	Р-	Р-	P51,989,421
Trade and other receivables	189,569,830			189,569,830
Refundable deposits	873,936			873,936
	P242,433,187	Ρ-	Ρ-	P242,433,187

	December 31, 2017			
	High Grade	Standard Grade	Substandard Grade	Total
Cash in banks and cash equivalents	P74,440,298	Р.	Р-	P74,440,298
Trade and other receivables	207,131,462		-	207,131,462
Refundable deposits	842,310	-	-	842,310
	P282,414,070	Р-	Р-	P282,414,070

The credit quality of financial assets were determined as follows:

- a. Cash in banks and cash equivalents the credit risk of this financial instrument is considered negligible since the counterparties are reputable entities with high quality external credit ratings based on the nature of the counterparty and the Company's internal rating system.
- b. Trade and other receivables the credit quality is assessed as high grade since these have a high probability of collection and there is no history of default.
- c. Refundable deposits the credit quality is assessed to be as high grade since these security deposits are refundable at the end of the lease term which is expected from a reputable service provider.

Expected Credit Loss Assessment as at December 31, 2018

The Company allocates each exposure to a credit risk on data that are determined to be predictive of the risk of loss (including but not limited to external ratings, audited financial assets, management accounts and cash flow projections and available press information about customers) and applying expected credit judgment. Credit risk grades are defined using qualitative and quantitative factors that are indicative of the risk of default.

Exposures within each credit risk grade are assessed based on delinquency and actual credit loss experience. The Company considered both historical loss rate and forward-looking assumptions. The Company assessed that the impact of forward-looking assumption is immaterial.

Liquidity Risk

Liquidity risk is the risk that the Company will not be able to meet its financial obligations as they fall due. The Company manages liquidity risk by maintaining a balance between continuity of funding and flexibility in operation. Treasury controls and procedures are in place to ensure that sufficient cash is maintained to cover daily operational and working capital requirements, as well as capital expenditures and debt service payments. Management closely monitors the Company's future and contingent obligations and sets up required cash reserves as necessary in accordance with internal requirements.

The following are contractual maturities of financial liabilities:

	As at December 31, 2018				
	Carrying Amount	Contractual Cash Flows	1 Year or Less	More than 1 Year	
Financial Liabilities Trade and other payables*	P40,157,884	P40,157,884	P40,157,884	P -	
Dividends payable	75,000,000 P115,157,884	75,000,000 P115,157,884	75,000,000 P115,157,884	P •	

^{*}Excluding statutory obligations and Output VAT amounting to P11,406,689.

	As at December 31, 2017					
	Carrying Amount	Contractual Cash Flows	1 Year or Less	More than 1 Year		
Financial Liabilities						
Trade and other payables*	P49,027,668	P49,027,668	P49,027,668	Ρ-		
Loans payable	100,000,000	100,239,583	100,239,583			
Advances from Parent Company	20,000,000	20,365,000	20,365,000	-		
Dividends payable	50,000,000	50,000,000	50,000,000			
Total	P219,027,668	P219,632,251	P219,632,251	P -		

^{*}Excluding statutory obligations and Output VAT amounting to P5,486,915

It is not expected that the cash flows included in the maturity analysis could occur significantly earlier, or at significantly different amounts.

Market Risk

Market risk is the risk that changes in market prices, such as foreign exchange rates, interest rates and other market prices will affect the Company's income or the value of its holdings of financial instruments. The objective of market risk management is to manage and control market risk exposures within acceptable parameters, while optimizing the return. The Company is subject to various risks, including foreign currency risk and interest rate risk.

Interest Rate Risk

Interest rate risk is the risk that future cash flows from a financial instrument (cash flow interest rate risk) or its fair value (fair value interest rate risk) will fluctuate because of changes in the market interest rates.

The Company's exposure to the risks for changes in market interest rates relates mainly to the Company's loans payable and advances from Parent Company. The Company manages this risk by transacting its loans either with short-term maturities or with fixed interest rates. Accordingly, management believes that the Company does not have significant interest rate risk.

Foreign Currency Risk

Foreign currency risk is the risk that the fair value or future cash flows of a financial instrument will fluctuate because of changes in foreign exchange rates. The Company's exposure to foreign currency risk relates primarily to the Company's foreign currency-denominated monetary assets and monetary liabilities. The currencies in which these transactions are primarily denominated are in United States dollar (USD), Singaporean dollar (SGD), British pound (GBP) and Euro (EUR).

The following table shows the Company's foreign currency-denominated monetary assets and monetary liabilities and their Philippine peso (PHP) equivalents as at December 31:

	December 31, 2018						
	·						PHP
	USD	SGD	GBP	EUR	Equivalent		
Foreign Currency - Denominated Monetary Assets							
Cash in banks	152,275		0.41		8,028,557		
Trade receivables			- V				
	152,275				8,028,557		
Foreign Currency - Denominated Monetary Liabilities				(0.005)	1070 400		
Trade payables	(1,823)		-	(2,935)	(273,120		
Net Foreign Currency - Denominated Monetary Assets							
(Liabilities)	150,452			(2,935)	7,755,437		

	December 31, 2017				
	USD	SGD	GBP	EUR	PHP Equivalent
Foreign Currency - Denominated Monetary Assets					
Cash in banks	22,896	-	-		1,143,207
Trade receivables				5,872	350.048
	22,896			5,872	1,493,255
Foreign Currency - Denominated Monetary Liabilities					
Trade payables	(31,840)	(244)	(1,273)	-	(1,684,317)
Net Foreign Currency - Denominated Monetary Assets (Liabilities)	(8,944)	(244)	(1,273)	5,872	(191,062)

In translating the foreign currency-denominated monetary assets and monetary liabilities into Philippine peso amounts, the significant exchange rates applied are as follows:

	2018	2017
USD	52.58	49.93
SGD	38.47	37.32
GBP	66.73	67.12
EUR	60.31	59.61

The following table demonstrates sensitivity of cash flows due to changes in foreign exchange rates with all variables held constant.

	December 31, 2018		
	Percentage Increase (Decrease) in Foreign Exchange Rates	Effect in Income before Income Tax	
USD	5%	P395,538 increase	
SGD	3%		
GBP	(6%)	•	
EUR	1%	1,770 decrease	

	December 31, 2017			
	Percentage	Effect in		
	Increase in Foreign Exchange	Income before		
	Rates	Income Tax		
USD	5%	P15,630 decrease		
SGD	7%	1,032 decrease		
GBP	10%	5,981 decrease		
EUR	9%	22,053 increase		

Changes in foreign exchange rates are based on the average of the banks' forecasted closing exchange rates during the first quarter of the following calendar year. A movement in the opposite direction would increase/decrease income before income tax by the same amount, on the basis that all other variables remains constant.

Capital Risk Management

The Company's objectives, when managing capital, are to increase the value of stockholders' investment and maintain high growth by applying free cash flows to selective investments that would further the Company's worth. The Company sets strategies with the objective of establishing a versatile and resourceful financial management and capital structure.

The Company defines capital as paid-in capital stock, retained earnings and accumulated remeasurements on retirement benefits.

There were no changes in the Company's approach to capital management during the year.

The Chief Financial Officer has the overall responsibility for monitoring of capital in proportion to risk. Profiles for capital ratios are set in the light of changes in the Company's external environment and the risks underlying the Company's business operations and industry.

The Company is not subject to externally-imposed capital requirements.

20. Fair Values of Financial Instruments

Cash and Cash Equivalents, Trade and Other Receivables, Trade and Other Payables and Dividends Payable

The carrying amounts of the Company's cash and cash equivalents, trade and other receivables, trade and other payables (excluding statutory obligations and Output VAT) and dividends payable approximate their fair values due to the short-term maturities of these financial instruments.

Refundable Deposits

In the case of security deposits the difference between the carrying amounts and fair values is considered immaterial by management.

Loans and Advances from Parent Company

The estimated fair value of loans and advances from Parent Company is based on the present value of expected future cash flows using the applicable market rates for similar types of loans at reporting date. The difference between the carrying amount and fair value of loans and advances from Parent Company is considered immaterial by management.

21. Reconciliation Between the Opening and Closing Balances for Liabilities Arising from Financing Activities

The reconciliation of movements of liabilities to cash flows arising from financing activities in 2018 are as follow:

	December 31, 2018				
	Loans Payable	Accrued Interest	Advances from Parent Company	Dividends Payablo	Total
Balances at beginning of year	P100,000,000	P76,507	P20,000,000	P50,000,000	P170,076,507
Payment of principal	(100,000,000)	-	(20,000,000)	-	(120,000,000)
Interest expense	*	809,191	•		809,191
Interest paid		(885,698)		-	(885,698)
Dividends declared				25,000,000	25,000,000
Balances at end of year	Р.	Ρ-	Р-	P75,000,000	P75,000,000

December 31, 2017				
Loans Payable	Accrued Interest	Advances from Parent Company	Dividends Payable	· Total
Р-	P -	P50,000.000	Р.	P50,000,000
100,000,000	-			100,000,000
	-	(30,000,000)		(30,000,000
	(629,667)			(629,667
	706,174		-	706,174
			50,000,000	50,000,000
P100,000,000	P76,507	P20,000,000	P50,000,000	P170,076,507
	Payable P - 100,000,000	Loans Payable Interest P - P - 100,000,000 - (629,667) 706,174	Loans Payable Accrued Interest From Parent Company P - P - P - P50,000,000 - (629,667) - 706,174	Loans Payable Accrued Interest Advances from Parent Company Dividends Payable P - P - P50,000,000 P - 100,000,000 - - - - (629,667) - - - - - 706,174 - - 50,000,000

22. Supplementary Information Required by the Bureau of Internal Revenue (BIR) Based on Revenue Regulations No.15-2010

In addition to the disclosures mandated under PFRS, and such other standards and/or conventions as may be adopted, companies are required by the BIR to provide in the notes to financial statements, certain supplementary information for the taxable year. The amounts relating to such supplementary information may not necessarily be the same with those amounts disclosed in the financial statements which were prepared in accordance with PFRS. The following are the tax supplementary information required for the taxable year ended December 31, 2018:

a. VAT

Output VAT	P106,991,31	
Basis of the Output VAT:		
Vatable sales	P889,740,216	
Sale to government	1,854,089	
Zero-rated sales	31,157,172	
Input VAT		
Beginning of the year		
Current year's domestic purchases:		
a. Goods other than capital goods	7,041,416	
b. Services lodged under other accounts	8,823,643	
VAT on importations	73,916,011	
Tax credits/payments and other adjustments	6,671,906	
Balance at the end of the year	P10,538,341	

b. Customs Duties

	P662,851,691
Customs duties paid or accrued	46,884,929
Landed cost of imports	P615,966,762

c. Excise Taxes

ported excisable items	
a. Spirits	P125,064,721
b. Wines	7,837,534
	P132,902,255

d. Documentary Stamp Tax

On loan instruments	P9,555
On others	362,216
	P371,771

e. Withholding Taxes

Tax on compensation and benefits	P646,461
xpanded withholding taxes	1,975,107
	P2,621,568

f. All Other Taxes (Local and National)

Other taxes paid during the year included under "Taxes and licenses" account under Operating Expenses	
License and permit fees	P3,493,283
Others	98,318
	P3,591,601

g. Tax Cases

As at December 31, 2018, the Company is not involved in any tax cases and has not received deficiency tax assessments from the BIR.

Information on tariff fee paid or accrued are not applicable since the Company did not enter into transaction which will result to payment or accrual of such taxes.

"ANNEX C-5"



R.G. Manabat & Co. The KPMG Center, 9/F 6787 Ayala Avenue, Makati City Philippines 1226

Telephone

+63 (2) 885 7000

Fax

+63 (2) 894 1985

Internet

www.kpmg.com.ph

Email

ph-inquiry@kpmg.com.ph

REPORT OF INDEPENDENT AUDITORS

The Board of Directors and Stockholders Meritus Prime Distributions, Inc. 704 Federal Tower, Dasmariñas Street Binondo, Manila

Report on the Audit of the Financial Statements

Opinion

We have audited the financial statements of Meritus Prime Distributions, Inc. (the "Company"), a wholly-owned subsidiary of Cosco Capital, Inc., which comprise the statements of financial position as at December 31, 2017 and 2016, and the statements of comprehensive income, statements of changes in equity and statements of cash flows for the years then ended, and notes, comprising significant accounting policies and other explanatory information.

In our opinion, the accompanying financial statements present fairly, in all material respects, the financial position of the Company as at December 31, 2017 and 2016, and its financial performance and its cash flows for the years then ended in accordance with Philippine Financial Reporting Standards (PFRS).

Basis for Opinion

We conducted our audits in accordance with Philippine Standards on Auditing (PSA). Our responsibilities under those standards are further described in the *Auditors' Responsibilities for the Audit of the Financial Statements* section of our report. We are independent of the Company in accordance with the Code of Ethics for Professional Accountants in the Philippines (Code of Ethics) together with the ethical requirements that are relevant to our audit of the financial statements in the Philippines, and we have fulfilled our other ethical responsibilities in accordance with these requirements and the Code of Ethics. We believe that the audit evidence we have obtained is sufficient and appropriate to provide a basis for our opinion.



Responsibilities of Management and Those Charged with Governance for the Financial Statements

Management is responsible for the preparation and fair presentation of the financial statements in accordance with PFRS, and for such internal control as management determines is necessary to enable the preparation of financial statements that are free from material misstatement, whether due to fraud or error.

In preparing the financial statements, management is responsible for assessing the Company's ability to continue as a going concern, disclosing, as applicable, matters related to going concern and using the going concern basis of accounting unless management either intends to liquidate the Company or to cease its operations, or has no realistic alternative but to do so.

Those charged with governance are responsible for overseeing the Company's financial reporting process.

Auditors' Responsibilities for the Audit of the Financial Statements

Our objectives are to obtain reasonable assurance about whether the financial statements as a whole are free from material misstatement, whether due to fraud or error, and to issue an auditors' report that includes our opinion. Reasonable assurance is a high level of assurance, but is not a guarantee that an audit conducted in accordance with PSA will always detect a material misstatement when it exists. Misstatements can arise from fraud or error and are considered material if, individually or in the aggregate, they could reasonably be expected to influence the economic decisions of users taken on the basis of these financial statements.

As part of an audit in accordance with PSA, we exercise professional judgment and maintain professional skepticism throughout the audit. We also:

- Identify and assess the risks of material misstatement of the financial statements, whether due to fraud or error, design and perform audit procedures responsive to those risks, and obtain audit evidence that is sufficient and appropriate to provide a basis for our opinion. The risk of not detecting a material misstatement resulting from fraud is higher than for one resulting from error, as fraud may involve collusion, forgery, intentional omissions, misrepresentations, or the override of internal control.
- Obtain an understanding of internal control relevant to the audit in order to design audit procedures that are appropriate in the circumstances, but not for the purpose of expressing an opinion on the effectiveness of the Company's internal control.
- Evaluate the appropriateness of accounting policies used and the reasonableness of accounting estimates and related disclosures made by management.
- Conclude on the appropriateness of management's use of the going concern basis of accounting and, based on the audit evidence obtained, whether a material uncertainty exists related to events or conditions that may cast significant doubt on the Company's ability to continue as a going concern. If we conclude that a material uncertainty exists, we are required to draw attention in our auditors' report to the related disclosures in the financial statements or, if such disclosures are inadequate, to modify our opinion. Our conclusions are based on the audit evidence obtained up to the date of our auditors' report. However, future events or conditions may cause the Company to cease to continue as a going concern.

KPING

Evaluate the overall presentation, structure and content of the financial statements, including the disclosures, and whether the financial statements represent the underlying transactions and events in a manner that achieves fair presentation.

We communicate with those charged with governance regarding, among other matters, the planned scope and timing of the audit and significant audit findings, including any significant deficiencies in internal control that we identify during our audit.

Report on the Supplementary Information Required Under Revenue Regulations No. 15-2010 of the Bureau of Internal Revenue

Our audit was conducted for the purpose of forming an opinion on the basic financial statements taken as a whole. The supplementary information in Note 21 to the financial statements is presented for purposes of filing with the Bureau of Internal Revenue and is not a required part of the basic financial statements. Such supplementary information is the responsibility of management. The supplementary information has been subjected to the auditing procedures applied in our audit of the basic financial statements. In our opinion, the supplementary information is fairly stated, in all material respects, in relation to the basic financial statements taken as a whole.

R.G. MANABAT & CO.

Moria Orlune C.T. MARIA ARLEENE C. W

Partner

CPA License No. 0108855

Tax Identification No. 225-068-761


BIR Accreditation No. 08-002511-041-2018

Issued February 6, 2018, valid until February 5, 2021

PTR No. 6615158MD

Issued January 3, 2018 at Makati City

April 26, 2018 Makati City, Metro Manila



MERITUS PRIME DISTRIBUTIONS, INC. (A Wholly-owned Subsidiary of Cosco Capital, Inc.)
STATEMENTS OF FINANCIAL POSITION MAY 0 4 2018

C T

D

		December 31		
	Note	2017	V 2016	
ASSETS				
Current Assets				
Cash and cash equivalents	4	P74,641,298	P90,606,580	
Trade and other receivables - net	5	336,739,024	291,131,830	
Inventories	6	624,566,976	763,042,860	
Prepaid expenses and other current assets	7	242,202,868	43,985,020	
Total Current Assets		1,278,150,166	1,188,766,290	
Noncurrent Assets				
Property and equipment - net	8	3,021,269	3,138,451	
Deferred income tax assets - net	17	998,783	710,376	
Refundable deposits	9	842,310	1,430,887	
Total Noncurrent Assets		4,862,362	5,279,714	
		P1,283,012,528	P1,194,046,004	
LIABILITIES AND EQUITY				
Current Liabilities				
Trade and other payables	10	P54,514,583	P61,833,426	
Loans payable	11	100,000,000	-	
Dividends payable		50,000,000	-	
Advances from Parent Company	12	20,000,000	50,000,000	
Income tax payable		7,051,346	21,214,032	
Total Current Liabilities		231,565,929	133,047,458	
Noncurrent Liabilities				
Retirement benefits liability	16	1,491,441	1,158,42	
Accrued rent expense	12	361,264		
Total Noncurrent Liabilities		1,852,705	1,158,421	
Total Liabilities		233,418,634	134,205,879	
Equity				
Capital stock	13	750,000,000	350,000,000	
Stock dividends distributable	13		400,000,000	
Retained earnings		299,491,129	309,737,360	
Accumulated remeasurements on retirement				
benefits		102,765	102,76	
Total Equity		1,049,593,894	1,059,840,125	
		P1,283,012,528	O CHILD WENT	
			ON SECTION	
See Notes to the Financial Statements.	MAY 02 2013			
		of The Art		

MERITUS PRIME DISTRIBUTIONS, INC. (A Wholly-owned Subsidiary of Cosco Capital, Inc.) STATEMENTS OF COMPREHENSIVE INCOME

No	ote	2017	2016
NET SALES	12	P842,384,728	P979,877,868
COST OF GOODS SOLD	14	623,615,304	728,689,540
GROSS PROFIT		218,769,424	251,188,328
OPERATING EXPENSES			
Advertising		95,305,310	31,358,349
Freight out		14,656,127	4,910,283
Salaries and other employee benefits	16	12,239,810	11,832,702
Outside services		7,075,584	11,774,062
Taxes and licenses		6,872,986	3,411,158
Rent	15	5,532,900	921,436
Deficiency taxes		4,001,456	1,006,259
Insurance		2,901,488	3,331,183
Transportation and travel		2,745,949	4,167,098
Depreciation and amortization	8	1,410,780	1,179,697
Representation and entertainment		1,078,121	1,023,300
Management fee	12	•	30,000,000
Miscellaneous		2,108,402	1,885,295
		155,928,913	106,800,822
INCOME FROM OPERATIONS	-	62,840,511	144,387,506
OTHER INCOME (CHARGES) - Net			
Interest income	4	821,986	143,813
Bank charges		(102,936)	(86,407)
	12	(706,174)	(5,282,576)
Commission expense		(1,026,073)	(5,897,745)
Foreign exchange loss - net		(3,725,334)	(2,828,333)
		(4,738,531)	(13,951,248)
INCOME BEFORE INCOME TAX		58,101,980	130,436,258
PROVISION FOR INCOME TAX	17	18,348,211	39,377,660
NET INCOME		39,753,769	91,058,598
OTHER COMPREHENSIVE INCOME			
Item that will never be reclassified to			
profit or loss Remeasurement gain on retirement benefits	16		146,807
Income tax effect	10		(44,042)
THE INCOSANTO	AS		102,765
TOTAL COMPREHENSIVE INCOME	1	P39,753,769	P91,161,363
	1	1 . 55,.55,.55	. 0 1, 10 1,000
MAY 0.2 2018	1		

MERITUS PRIME DISTRIBUTIONS, INC. (A Wholly-owned Subsidiary of Cosco Capital, Inc.) STATEMENTS OF CHANGES IN EQUITY

STATEMENTS OF CHANGES IN EQUITY FOR THE YEARS ENDED DECEMBER 31, 2017 AND 2016

	Capital Stock (Note 13)	Stock Dividends Distributable (Note 13)	Retained Earnings (Note 13)	Accumulated Remeasurements on Retirement Benefits (Note 16)	Total
As at December 31, 2015	P350,000,000	P -	P618,678,762	Р-	P968,678,762
Net income for the year Other comprehensive income for the year		1	91,058,598 -	- 102,765	91,058,598 102,765
Total comprehensive income Transaction with the owners Stock dividends declared	-	- 400, 0 00,000	91,058,598 (400,000,000)	102,765 -	91,161,363 -
As at December 31, 2016	350,000,000	400,000,000	309,737,360	102,765	1,059,840,125
Net income/total comprehensive income for the year		-	39,753,769	-	39,753,769
Transaction with owners Cash dividends declared Stock issuances	- 400,000,000	(400,000,000)	(50,000,000)	:	(50,000,000) -
Transactions with owners	400,000,000	(400,000,000)	(50,000,000)	•	(50,000,000)
As at December 31, 2017	P750,000,000	Р-	P299,491,129	P102,765	P1,049,593,894

See Notes to the Financial Statements.

MERITUS PRIME DISTRIBUTIONS, INC. (A Wholly-owned Subsidiary of Cosco Capital, Inc.) STATEMENTS OF CASH FLOWS

		Years Ende	d December 31
	Note	2017	2016
CASH FLOWS FROM OPERATING			
ACTIVITIES			
Income before income tax		P58,101,980	P130,436,258
Adjustments for:			
Depreciation and amortization	8	1,410,780	1,179,697
Interest expense	11, 12	706,174	5,282,576
Rent expense in excess of billings		361,264	-
Retirement benefits costs	16	333,020	1,305,228
Unrealized foreign exchange gain		(27,349)	(294,425)
Interest income	4	(821,986)	(143,813)
Operating income before working capital			
changes		60,063,883	137,765,521
Decrease (increase) in:			
Trade and other receivables		(45,607,194)	314,988,060
Inventories		138,475,884	311,313,476
Prepaid expenses and other current assets		(198,217,848)	181,237,990
Increase (decrease) in trade and other payables		(7,355,973)	4,314,085
Cash generated from (absorbed in) operations		(52,641,248)	949,619,132
Income taxes paid		(32,799,304)	(51,380,963)
Interest paid		(629,667)	(5,282,576)
Interest received		821,986	143,813
Net cash provided by (used in) operating			
activities		(85,248,233)	893,099,406
CASH FLOWS FROM INVESTING			
ACTIVITIES			
Additions to property and equipment	8	(1,293,598)	(1,080,892)
Increase in refundable deposits		588,577	558,319
Net cash used in investing activities		(705,021)	(522,573)
CASH FLOWS FROM FINANCING			
ACTIVITIES			
Proceeds from loans payable	11	100,000,000	4
Payments to:		,,,,,,,,,,,,,,,,,,,,,,,,,,,,,,,,,,,,,,,	
Advances from Parent Company		(30,000,000)	(431,000,000)
Loans payable	11	•	(390,000,000)
Dividends	13		(50,000,000)
Net cash provided by (used in) financing			
activities		70,000,000	(871,000,000)
EFFECT OF EVOLANCE DATE CHANGES			
EFFECT OF EXCHANGE RATE CHANGES ON CASH		(12,028)	(1,933)
		(12,020)	(1,000)
NET INCREASE (DECREASE) IN CASH AND		//= -AA	04 574 000
CASH EQUIVALENTS		(15,965,282)	21,574,900
CASH AND CASH EQUIVALENTS AT			
BEGINNING OF YEAR		90,606,580	69,031,680
CASH AND CASH EQUIVALENTS AT			-1177
END OF YEAR	4	P74,641,298	P90,606,580
The state of the s			

MERITUS PRIME DISTRIBUTIONS, INC. (A Wholly-owned Subsidiary of Cosco Capital, Inc.)

NOTES TO THE FINANCIAL STATEMENTS

1. Reporting Entity

Meritus Prime Distributions, Inc. (the "Company") was incorporated and registered with the Philippine Securities and Exchange Commission (SEC) on February 17, 2010 to engage primarily in buying, selling, importing, exporting, manufacturing, repackaging, preparing, bottling, and distribution on wholesale of all kinds of wines, spirits, liquor's, beers and other alcoholic and non-alcoholic beverages and drinks. The Company started commercial operations on April 1, 2010.

The Company is a wholly-owned subsidiary of Cosco Capital, Inc. ("Cosco" or "Parent Company"), a company incorporated in the Philippines. Cosco is the ultimate Parent Company and its shares of stock are listed for trading at Philippine Stock Exchange (PSE).

The Company's registered office address is at Unit 704 Federal Tower, Dasmariñas St., Binondo, Manila.

2. Basis of Preparation

Statement of Compliance

The financial statements have been prepared in accordance with Philippine Financial Reporting Standards (PFRS). PFRS are based on International Financial Reporting Standards (IFRS) issued by the International Accounting Standards Board (IASB). PFRS which are issued by the Philippine Financial Reporting Standards Council (FRSC), consist of PFRS, Philippine Accounting Standards (PAS), and Philippine Interpretations based on the International Financial Reporting Interpretations Committee (IFRIC) interpretations.

The accompanying financial statements of the Company as at and for the years ended December 31, 2017 and 2016 were approved and authorized for issue by the Company's Board of Directors (BOD) on April 26, 2018.

Basis of Measurement

The financial statements have been prepared on the historical cost basis of accounting.

Functional and Presentation Currency

The financial statements are measured using the currency of the primary economic environment in which the Company operates. The financial statements are presented in Philippine peso, which is also the Company's functional currency. All amounts are rounded to the nearest peso, except when otherwise indicated.

Management's Use of Significant Judgments, Estimates and Assumptions

The Company's financial statements prepared in accordance with PFRS require management to exercise judgments, make accounting estimates and use assumptions that affect the application of accounting policies and the amounts reported in the financial statements at the reporting date. However, uncertainty about these estimates and assumptions could result in an outcome that could require a material adjustment to the carrying amount of the affected asset or liability in the future.

Accounting judgments, estimates and assumptions are continually evaluated and are based on historical experience and other factors, including expectations of future events that are believed to be reasonable under the circumstances. Revisions are recognized in the period in which the judgments and estimates are revised and in any future period affected.

Judgments

In the process of applying the Company's accounting policies, management has made the following judgments, apart from those involving estimation, which has the most significant effect on the amounts recognized in the financial statements.

Determination of the Company's Functional Currency

The Company considers factors, including but not limited to, the currency that mainly influences sales prices of its goods and costs of its products. Based on the economic substance of the underlying circumstances relevant to the Company, the functional currency has been determined to be the Philippine Peso. It is the currency that mainly influences the Company's operations.

Operating Lease - Company as a Lessee

The Company entered into various lease agreements for its office space and warehouses as a lessee. The Company has determined that the lessors retain all significant risks and rewards of ownership of these properties which are accounted for under operating leases.

Rent expense recognized in the profit or loss amounted to P5,532,900 and P921,436 in 2017 and 2016, respectively (see Note 15).

Estimates and Assumptions

The key estimates and assumptions used in the financial statements are based upon management's evaluation of relevant facts and circumstances of the date of the financial statements. Actual results could differ from such estimates.

Allowance for Impairment Losses on Receivables

The Company maintains an allowance for impairment losses at a level considered adequate to provide for potential uncollectible receivables. The level of this provision is evaluated by management on the basis of factors that affect the collectibility of the accounts. These factors include, but are not limited to, the length of the Company's relationship with the debtors, their payment behavior and known market factors. The Company reviews the age and status of receivables, and identified accounts that are to be provided with allowance on a regular basis. The amount and timing of recorded expenses for any period would differ if the Company made different judgments or utilized different methodologies. An increase in allowance for impairment losses would increase the Company's recorded operating expenses and decrease current assets

Based on evaluation made by the management, no impairment indicator was noted on the Company's receivables in 2017 and 2016.

The carrying amount of receivables amounted to P336,739,024 and P291,131,830, net of allowance for impairment loss amounting to P1,503,922, as at December 31, 2017 and 2016, respectively (see Note 5).

Determination of Net Realizable Value (NRV) of Inventories

The Company's estimates of the NRV of inventories are based on the most reliable evidence available at the time the estimates are made, of the amount that the inventories are expected to be realized. These estimates consider the inventory obsolescence, physical deterioration, fluctuations of price or cost directly relating to events occurring after the end of the period to the extent that such events confirm conditions existing at the end of the period. A new assessment is made at NRV in each subsequent period. When the circumstances that previously caused inventories to be written down below cost no longer exist or when there is a clear evidence of an increase in NRV because of changes in economic circumstances, the amount of the write-down is reversed so that the new carrying amount is the lower of the cost and the revised NRV.

Management assessed that no allowance to write-down inventories to NRV was necessary as at December 31, 2017 and 2016 (see Note 6).

The cost of inventories amounted to P624,566,976 and P763,042,860 as at December 31, 2017 and 2016, respectively (see Note 6).

Estimation of Useful Lives of Property and Equipment

The Company estimates the useful lives of property and equipment based on the period over which these assets are expected to be available for use. The estimated useful lives of property and equipment are reviewed periodically and are updated if expectations differ from previous estimates due to asset utilization, internal technical evaluation, technological changes, environmental and anticipated use of the assets tempered by related industry benchmark information. It is possible that future financial performance could be materially affected by changes in these estimates brought about by changes in the factors mentioned. Any reduction in the estimated useful lives of the property and equipment would increase depreciation expense and decrease noncurrent assets.

The estimated useful lives of property and equipment are discussed in Note 3 to the financial statements. There is no change in the estimated useful lives of property and equipment in 2017 and 2016.

The carrying amount of property and equipment amounted to P3,021,269 and P3,138,451 as at December 31, 2017 and 2016, respectively (see Note 8).

Impairment of Non-financial Assets

The Company assesses at the end of each reporting period whether there is any indication that its non-financial assets which pertain to property and equipment are impaired. If any such indication exists, the Company estimates the recoverable amount of these assets. Determining the fair value of these non-financial asset which requires the determination of the future cash flows expected to be generated from the continued use and ultimate disposition of such assets, requires the Company to make estimates and assumptions that can materially affect the financial statements. Future events could cause management to conclude that these assets are impaired. Any resulting impairment loss could have a material adverse impact on the Company's financial position and financial performance. The preparation of the estimated future cash flows involves significant judgment and estimations. While management believes that the assumptions made are appropriate and reasonable, significant changes in management assumptions may materially affect the assessment of recoverable values and may lead to future additional impairment charges under PFRS.

No impairment loss was recognized for the non-financial assets in 2017 and 2016.

The carrying amount of property and equipment as at December 31, 2017 and 2016 amounted to 3,021,269 and P3,138,451, respectively (see Note 8).

Estimation of Retirement Benefits Liability and Expense

The cost of defined benefits retirement plans, as well as the present value of the defined benefits obligation, is determined using actuarial valuations. The actuarial valuations involves making various assumptions. These include the determination of the discount rates, future salary increases, mortality rates and future pension increases. Due to the complexity of the valuation, the underlying assumptions and its long-term nature, defined benefits obligations are highly sensitive to changes in these assumptions. All assumptions are reviewed at each reporting period. The Company has retirement benefits liability amounting to P1,491,441 and P1,158,421 as at December 31, 2017 and 2016, respectively (see Note 16).

Recognition of Deferred Income Tax Assets

The Company reviews its deferred income tax assets at each reporting date and reduces the carrying amount to the extent that is no longer probable that sufficient future taxable profits will be available to allow all or part of the deferred income tax assets to be utilized. The Company also reviews the expected timing and tax rates upon reversal of temporary differences and adjusts the impact on deferred income tax accordingly. The Company's assessment on the recognition of deferred income tax assets is based on the forecasted taxable income of the subsequent reporting periods. This forecast is based on the Company's past results and future expectations on revenues and expenses. While the Company believes that its assumptions are appropriate and reasonable, significant changes in these assumptions may materially affect the Company's assessment of the realizability of deferred income tax assets and may lead to future addition to the provision for deferred income tax.

The Company has recognized deferred income tax assets amounting to P998,783 and P710,376 as at December 31, 2017 and 2016, respectively (see Note 17).

Estimating Provisions and Contingencies

The Company, in the ordinary course of business, sets up appropriate provisions for its present legal or constructive obligations in accordance with its policies on provisions and contingencies. In recognizing and measuring provisions, management takes risks and uncertainties into account.

The Company does not have any contingent legal or constructive obligation that requires provision as at December 31, 2017 and 2016.

3. Summary of Significant Accounting Policies

The accounting policies set out below have been applied consistently to all years presented in these financial statements, except for the changes in accounting policies as explained below.

Adoption of Amendments to Standards

The Company has adopted the following relevant and applicable amendments to standards starting January 1, 2017 and accordingly, changed its accounting policies.

Disclosure Initiative (Amendments to PAS 7, Statement of Cash Flows). The amendments address financial statements users' requests for improved disclosures about an entity's net debt relevant to understanding an entity's cash flows. The amendments require entities to provide disclosures that enable users of financial statements to evaluate changes in liabilities arising from financing activities, including both changes arising from cash flows and non-cash changes - e.g., by providing a reconciliation between the opening and closing balances in the statement of financial position for liabilities arising from financing activities.

The Company provided a reconciliation between the opening and closing balances for liabilities arising from financing activities (see Note 20).

- Recognition of Deferred Tax Assets for Unrealized Losses (Amendments to PAS 12 Income Taxes). The amendments clarify that:
 - the existence of a deductible temporary difference depends solely on a comparison of the carrying amount of an asset and its tax base at the end of the reporting period, and is not affected by possible future changes in the carrying amount or expected manner of recovery of the asset;
 - the calculation of future taxable profit in evaluating whether sufficient taxable profit will be available in future periods excludes tax deductions resulting from the reversal of the deductible temporary differences;
 - the estimate of probable future taxable profit may include the recovery of some of an entity's assets for more than their carrying amount if there is sufficient evidence that it is probable that the entity will achieve this; and
 - an entity assesses a deductible temporary difference related to unrealized losses in combination with all of its other deductible temporary differences, unless a tax law restricts the utilization of losses to deduction against income of a specific type.

The following amendment to standards are not expected to have impact on the Company's financial statements:

 Annual Improvements to PFRSs 2014 - 2016 Cycle - Clarification of the scope of the standard (Amendments to PFRS 12, Disclosure of Interests in Other Entities). New Standards and Interpretations and Amendments to Standards Not Yet Adopted A number of new standards and amendments to standards are effective for annual periods beginning after January 1, 2017. However, the Company has not applied the following relevant and applicable new or amended standards in preparing these financial statements.

Effective January 1, 2018

PFRS 9, Financial Instruments (2014). PFRS 9 (2014) replaces PAS 39, Financial Instruments: Recognition and Measurement and supersedes the previously published versions of PFRS 9 that introduced new classifications and measurement requirements (in 2009 and 2010) and a new hedge accounting model (in 2013). PFRS 9 includes revised guidance on the classification and measurement of financial assets, including a new expected credit loss model for calculating impairment, guidance on own credit risk on financial liabilities measured at fair value and supplements the new general hedge accounting requirements published in 2013. PFRS 9 incorporates new hedge accounting requirements that represent a major overhaul of hedge accounting and introduces significant improvements by aligning the accounting more closely with risk management.

The new standard is to be applied retrospectively for annual periods beginning on or after January 1, 2018 with early adoption permitted.

The adoption of PFRS 9 will have no significant impact on the classification and measurement of the Company's financial assets and financial liabilities at January 1, 2018. Further, future adoption of the new hedge accounting requirements will have no effect on the Company's financial statements since the Company has no transactions eligible for hedge accounting. However, the adoption will have an effect on the amount of the Company's credit losses. The management has not yet fully assessed the financial impact of these changes as of date.

PFRS 15, Revenue from Contracts with Customers replaces PAS 11 Construction Contracts, PAS 18 Revenue, IFRIC 13 Customer Loyalty Programmes IFRIC 18, Transfer of Assets from Customers and SIC-31, Revenue - Barter Transactions Involving Advertising Services. The new standard introduces a new revenue recognition model for contracts with customers which specifies that revenue should be recognized when (or as) a company transfers control of goods or services to a customer at the amount to which the company expects to be entitled. Depending on whether certain criteria are met, revenue is recognized over time, in a manner that best reflects the company's performance, or at a point in time, when control of the goods or services is transferred to the customer. The standard does not apply to insurance contracts, financial instruments or lease contracts, which fall in the scope of other PFRS. It also does not apply if two companies in the same line of business exchange nonmonetary assets to facilitate sales to other parties. Furthermore, if a contract with a customer is partly in the scope of another PFRS, then the guidance on separation and measurement contained in the other PFRS takes precedence.

The new standard is effective for annual periods beginning on or after January 1, 2018, with early adoption permitted.

The Company has an ongoing assessment of the application of PFRS 15 on the Company's financial statements.

Philippine Interpretation IFRIC-22 Foreign Currency Transactions and Advance Consideration. The interpretation clarifies that the transaction date to be used for translation for foreign currency transactions involving an advance payment or receipt is the date on which the entity initially recognizes the prepayment or deferred income arising from the advance consideration. For transactions involving multiple payments or receipts, each payment or receipt gives rise to a separate transaction date. The interpretation applies when an entity pays or receives consideration in a foreign currency and recognizes a non-monetary asset or liability before recognizing the related item.

The interpretation is effective for annual periods beginning on or after January 1, 2018, with early adoption permitted.

The Company has an ongoing assessment of the application of IFRIC 22 on the Company's financial statements.

Effective January 1, 2019

PFRS 16, Leases supersedes PAS 17 Leases and the related Philippine Interpretations. The new standard introduces a single lease accounting model for lessees under which all major leases are recognized on-balance sheet, removing the lease classification test. Lease accounting for lessors essentially remains unchanged except for a number of details including the application of the new lease definition, new sale-and-leaseback guidance, new sub-lease guidance and new disclosure requirements. Practical expedients and targeted reliefs were introduced including an optional lessee exemption for short-term leases (leases with a term of 12 months or less) and low-value items, as well as the permission of portfolio-level accounting instead of applying the requirements to individual leases. New estimates and judgmental thresholds that affect the identification, classification and measurement of lease transactions, as well as requirements to reassess certain key estimates and judgments at each reporting date were introduced.

PFRS 16 is effective for annual periods beginning on or after January 1, 2019. Earlier application is permitted for entities that apply PFRS 15 *Revenue from Contracts with Customers* at or before the date of initial application of PFRS 16.

Future adoption of the standards will result in the recognition of the right-of-use of asset, lease liability and additional disclosures. Management is still evaluating the financial impact of the new standard on the Company's financial statements as of the reporting period.

Philippine Interpretation IFRIC-23 Uncertainty over Income Tax Treatments clarifies how to apply the recognition and measurement requirements in PAS 12, Income Taxes when there is uncertainty over income tax treatments. Under the interpretation, whether the amounts recorded in the financial statements will differ to that in the tax return, and whether the uncertainty is disclosed or reflected in the measurement, depends on whether it is probable that the tax authority will accept the Company's chosen tax treatment. If it is not probable that the tax authority will accept the Company's chosen tax treatment, the uncertainty is reflected using the measure that provides the better prediction of the resolution of the uncertainty - either the most likely amount or the expected value. The interpretation also requires the reassessment of judgements and estimates applied if facts and circumstances change - e.g., as a result of examination or action by tax authorities, following changes in tax rules or when a tax authority's right to challenge a treatment expires.

The interpretation is effective for annual periods beginning on or after January 1, 2019. Earlier application is permitted.

The following amendments to standards are not expected to have impact on the Company's financial statements:

- Transfers of Investment Property (Amendments to PAS 40, Investment Property);
- Classification and Measurement of Share-based Payment Transactions (Amendments to PFRS 2, Share-based Payment);
- Applying PFRS 9 with PFRS 4, Insurance Contracts (Amendments to PFRS 4);
- Annual Improvements to PFRS 2014 2016 Cycle:
 - Amendment to PFRS 1, First-time Adoption of Philippine Financial Reporting Standards - Deletion of short-term exemptions for first-time adopters; and
 - Amendment to PAS 28, Investments in Associates and Joint Ventures -Measuring an associate or joint venture at fair value;
- Prepayment Features with Negative Compensation (Amendments to PFRS 9);
 and
- Long-term Interests in Associates and Joint Ventures (Amendments to PAS 28).

Financial Instruments

Date of Recognition

The Company recognizes a financial asset or a financial liability in the statements of financial position when it becomes a party to the contractual provisions of the instrument. Purchases and sales of financial assets that require delivery of assets within the time frame established by regulation or convention in the marketplace are recognized on the settlement date.

Initial Recognition and Classification of Financial Instruments

Financial instruments are recognized initially at fair value. The initial measurement of financial instruments, except for those classified as financial assets at fair value through profit or loss (FVPL), includes transaction costs.

On initial recognition, the Company classifies its financial assets in the following categories: financial assets at FVPL, loans and receivables, held-to-maturity investments and available-for-sale financial assets. The classification depends on the purpose for which the investments are acquired and whether they are quoted in an active market. Financial liabilities on the other hand, are classified into the following categories: financial liabilities at FVPL and other financial liabilities. Management determines the classification of its financial assets and financial liabilities at initial recognition and, where allowed and appropriate, re-evaluates such designation at each reporting date.

Financial instruments are classified as liability or equity in accordance with the substance of the contractual arrangement. Interest, dividends, gains and losses relating to a financial instrument or a component that is a financial liability, are reported as expense or income. Distributions to holders of financial instruments classified as equity are charged directly to equity, net of any related income tax benefits.

As at December 31, 2017 and 2016, the Company's financial assets and financial liabilities consist of cash and cash equivalents, loans and receivables, and other financial liabilities.

'Day 1' Difference

Where the transaction price in a non-active market is different from the fair value from other observable current market transactions in the same instrument or based on a valuation technique whose variables include only data from observable market, the Company recognizes the difference between the transaction price and fair value (a 'Day 1' difference) in profit or loss unless it qualifies for the recognition as some other type of asset. In cases where use is made of data which is not observable, the difference between the transaction price and model value is only recognized in profit or loss when the inputs become observable or when the instrument is derecognized. For each transaction, the Company determines the appropriate method of recognizing the 'Day 1' difference amount.

Loans and Receivables

Loans and receivables are non-derivative financial assets with fixed or determinable payments that are not quoted in an active market. They arise when the Company provides money, goods or services directly to a debtor with no intention of trading the receivables. After initial measurement, loans and receivables are subsequently carried at cost or amortized cost using the effective interest method less any allowance for impairment. Amortized cost is calculated taking into account any discount or premium on acquisition and includes transaction costs and fees that are an integral part of the effective interest rate and transaction costs. Gains and losses are recognized in profit or loss when the loans and receivables are derecognized or impaired, as well as through the amortization process. Loans and receivables are classified as current assets if maturity is within 12 months from the balance sheet date or the normal operating cycle, whichever is longer. Otherwise, these are classified as noncurrent assets.

As at December 31, 2017 and 2016, the Company's loans and receivables include cash and cash equivalents, trade and other receivable and refundable deposits.

Cash includes cash on hand and in banks which are stated at face value. Cash equivalents are short-term, highly liquid investments that are readily convertible to known amounts of cash with original maturities of up to three months or less from dates of acquisition and are subject to an insignificant risk of change in value.

Other Financial Liabilities

This category pertains to financial liabilities that are not held for trading or not designated as at FVPL upon the inception of the liability. These include liabilities arising from operations or borrowings (e.g., payables, accruals). Other financial liabilities are initially recognized at fair value, plus directly attributable transaction costs. After initial recognition, interest-bearing loans and borrowings are subsequently measured at amortized cost using the effective interest method. Gains and losses are recognized in profit or loss when the liabilities are derecognized as well as through the amortization process. Financial liabilities are classified as current, except for maturities greater than 12 months after the reporting date. These are classified as noncurrent liabilities.

As at December 31, 2017 and 2016, the Company's other financial liabilities include trade and other payables (excluding statutory obligations), loans payable, dividends payable and advances from Parent Company.

Impairment of Financial Assets

The Company assesses, at each reporting date, whether a financial asset or group of financial assets is impaired. A financial asset or group of financial assets is deemed to be impaired if, and only if, there is objective evidence of impairment as a result of one or more events that have occurred after the initial recognition of the asset (an incurred "loss event") and that loss event (or events) has an impact on the estimated future cash flows of the financial asset or group of financial assets that can be reliably estimated. Evidence of impairment may include indications that the contracted parties or group of contracted parties is experiencing significant financial difficulty, default or delinquency in interest or principal payments, the probability that they will enter bankruptcy or other financial reorganization, and where observable data indicate that there is measurable decrease in the estimated future cash flows, such as changes in arrears or economic conditions that correlate with defaults.

Loans and Receivables

The Company first assesses whether objective evidence of impairment exists individually for financial assets that are individually significant or collectively for financial assets that are not individually significant. If there is objective evidence that an impairment loss on loans and receivables carried at amortized cost has been incurred, the amount of loss is measured as a difference between the asset's carrying amount and the present value of estimated future cash flows (excluding future credit losses that have not been incurred) discounted at the financial asset's original effective interest rate (i.e., the effective interest rate computed at initial recognition). The carrying amount of the asset shall be reduced through the use of an allowance account, and the amount of the loss shall be recognized in profit or loss.

If it is determined that no objective evidence of impairment exists for an individually assessed financial asset, whether significant or not, the asset is included in the group of financial assets with similar credit risk characteristics and that group of financial assets is collectively assessed for impairment. Assets that are individually assessed for impairment and for which an impairment loss is or continues to be recognized are not included in a collective assessment of impairment.

Loans and receivables, together with the related allowance, are written off when there is no realistic prospect of future recovery and all collateral has been realized. If, in subsequent period, the amount of the impairment loss decreases and the decrease can be related objectively to an event occurring after the impairment was recognized, the previously recognized impairment loss is reversed. Any subsequent reversal of an impairment loss is recognized in profit or loss, to the extent that the carrying amount of the asset does not exceed its amortized cost at the reversal date.

<u>Derecognition of Financial Assets and Financial Liabilities</u> *Financial Assets*

A financial asset (or, where applicable a part of a financial asset or part of a group of similar financial assets) is derecognized where:

- the rights to receive cash flows from the asset have expired;
- the Company retains the right to receive cash flows from the asset, but has assumed an obligation to pay them in full without material delay to a third party under a "pass-through" arrangement; or
- the Company has transferred its rights to receive cash flows from the asset and either: (a) has transferred substantially all the risks and rewards of the asset; or (b) has neither transferred nor retained substantially all the risks and rewards of the asset, but has transferred control of the asset.

Where the Company has transferred its right to receive cash flows from an asset or has entered into a "pass-through" arrangement, and has neither transferred nor retained substantially all the risks and rewards of the asset nor transferred control of the asset, the asset is recognized to the extent of the Company's continuing involvement in the asset. Continuing involvement that takes the form of a guarantee over the transferred asset is measured at the lower of the original carrying amount of the asset and the maximum amount of consideration that the Company could be required to repay.

Financial Liabilities

A financial liability is derecognized when the obligation under the liability is discharged, cancelled or has expired.

Where an existing financial liability is replaced by another from the same lender on substantially different terms, or the terms of an existing liability are substantially modified, such an exchange or modification is treated as a derecognition of the original liability and the recognition of a new liability, and the difference in the respective carrying amounts is recognized in profit or loss.

Offsetting Financial Instruments

Financial assets and financial liabilities are offset and the net amount reported in the statements of financial position if, and only if, there is a currently enforceable legal right to offset the recognized amounts and there is an intention to settle on a net basis, or to realize the asset and settle the liability simultaneously. This is not generally the case with master netting agreements, and the related assets and liabilities are presented gross in the statements of financial position.

Fair Value Measurement

Fair value is the price that would be received to sell an asset or paid to transfer a liability in an orderly transaction between market participants at the measurement date. The fair value measurement is based on the presumption that the transaction to sell the asset or transfer the liability takes place either in the principal market for the asset or liability, or in the absence of a principal market, in the most advantageous market for the asset or liability. The principal or the most advantageous market must be accessible to the Company.

The fair value of an asset or a liability is measured using the assumptions that the market participants would use when pricing the asset or liability, assuming that the market participants act in their economic best interest.

All assets and liabilities for which fair value is measured or disclosed in the financial statements are categorized within the fair value hierarchy, described as follows, based on the lowest level input that is significant to the fair value measurement as a whole:

- Level 1 Quoted prices (unadjusted) market prices in active markets for identical assets or liabilities
- Level 2 Inputs other than quoted prices included within level 1 that are observable for the assets or liability, either directly or indirectly
- Level 3 Inputs for the asset or liability that are not based on observable market data.

For assets and liabilities that are recognized in the financial statements on a recurring basis, the Company determines whether transfers have occurred between Levels in the hierarchy by reassessing categorization (based on the lowest level input that is significant to the fair value measurement as a whole) at the end of each reporting period.

For the purpose of fair value disclosures, the Company has determined classes of assets and liabilities on the basis of the nature, characteristics and risks of the asset or liability and the level of the fair value hierarchy as explained above.

As at December 31, 2017 and 2016, no financial asset or liability was recognized at fair value. The Company has no other assets or liabilities with recurring and non-recurring fair value measurements.

Inventories

Inventories, which consist of wines and spirits, are valued at the lower of cost and net realizable value (NRV). Cost is comprised of purchase price, expenditure incurred in acquiring the inventories and other costs incurred in bringing them to their present location and condition. Cost is determined using the first-in, first-out method.

NRV represents the estimated selling price less costs to be incurred in marketing, selling and distribution. In determining the NRV, the Company considers any adjustment necessary to write-down inventories to NRV for slow-moving and near expiry products based on physical inspection and management evaluation.

Property and Equipment

Property and equipment are stated at cost less accumulated depreciation and amortization and any impairment in value. The initial cost of items of property and equipment consists of its purchase price, including import duties and any directly attributable costs of bringing the asset to its working condition and location for its intended use. Expenditures incurred after the fixed assets have been put into operation, such as repairs and maintenance and overhaul costs, are normally charged to profit or loss in the period the costs are incurred. In situations where it can be clearly demonstrated that the expenditures have resulted in an increase in the future economic benefits expected to be obtained from the use of an item of property and equipment beyond its originally assessed standard of performance, the expenditures are capitalized as an additional cost of the item of property and equipment.

Depreciation and amortization are computed on a straight-line basis over the estimated useful lives of the assets as follows:

	Number of Years		
Transportation and delivery equipment	5		
Furniture and fixtures	2		
Office equipment	2		
Leasehold improvements	3 or lease term,		
	whichever is shorter		

Depreciation and amortization of an item of property and equipment begins when it becomes available for use, i.e., when it is in the location and condition necessary for it to be capable of operating in the manner intended by management. Depreciation or amortization ceases at the earlier of the date that the item is classified as held for sale (or included in a disposal group that is classified as held for sale) in accordance with PFRS 5, Noncurrent Assets Held for Sale and Discontinued Operations, and the date the asset is derecognized.

The estimated useful lives and depreciation and amortization method are reviewed periodically to ensure that the periods and method of depreciation and amortization are consistent with the expected pattern of economic benefits from items of property and equipment.

Fully depreciated assets are retained in the accounts until they are no longer in use and no further depreciation is recognized in profit or loss. When assets are retired or otherwise disposed of, the cost and the related accumulated depreciation and amortization and any impairment in value are removed from the accounts and any resulting gain or loss is recognized in profit or loss.

Borrowing Costs

Borrowing costs are capitalized if they are directly attributable to the acquisition, construction or production of a qualifying asset. The capitalization of borrowing costs: (i) commences when the activities to prepare the asset are in progress and expenditures and borrowing costs are being incurred; (ii) is suspend during the extended periods in which active development, improvement and construction of the assets are interrupted; and (iii) ceases when substantially all the activities necessary to prepare the assets are completed. If the resulting carrying amount of the asset exceeds its recoverable amount, an impairment loss is recorded. Borrowing costs include interest charges and other costs incurred in connection with the borrowing of funds.

Other borrowing costs are recognized as expense in the period in which they are incurred.

Impairment of Non-financial Assets

The Company assesses, at end of each reporting period, whether there is indication that its non-financial assets which is property and equipment, may be impaired. If any such indication exists and where the carrying amount exceeds the estimated recoverable amount, the assets or the cash generating unit (CGU) are written down to their recoverable amounts. The recoverable amount of the non-financial assets is the greater of fair value less cost to sell and value-in-use. The fair value less cost to sell is the price that would be received to sell an asset in an ordinary transaction between market participants less cost to sell. In assessing value-in-use, the estimated future cash flows are discounted to their present value using a pre-tax discount rate that reflects current market assessments of the time value of money and the risks specific to the asset. For an asset that does not generate largely independent cash inflows, the recoverable amount is determined for the CGU to which the asset belongs. Impairment losses, if any, are recognized in profit or loss in those expense categories consistent with the function of the impaired asset.

A previously recognized impairment loss is reversed only if there has been a change in the estimates used to determine the asset's recoverable amount since the last impairment loss was recognized. If that is the case, the carrying amount of the asset is increased to its recoverable amount. The increase amount cannot exceed the carrying amount that would have been determined, net of depreciation and amortization, had no impairment loss been recognized for the asset in prior years. Such reversal is recognized unless the asset is carried at revalued amount, in which case the reversal are treated as a revaluation increase. After such a reversal, the depreciation and amortization charge is adjusted in future periods to allocate the asset's revised carrying amount on a systemic basis over its remaining useful life.

Capital Stock

Common stock is classified as equity. The proceeds from the issuance of common stock are presented in equity as capital stock to the extent of the par value of the issued and outstanding shares.

Retained Earnings

Retained earnings represent the cumulative balance of periodic net income or loss, dividend contributions, correction of prior year errors, effect of changes in accounting policy and other capital adjustments.

Dividends on Common Stock

Cash dividends on common stock are recognized as liability and deducted from equity when approved by the BOD of the Company. Stock dividends are distribution of earnings in the form of Company shares. When the stock dividends are declared, the amount of stock dividends are treated as transfers from retained earnings to common stock.

Dividends for the year that are approved after the balance sheet date are dealt with as an event after the reporting date.

Revenue Recognition

Revenue is recognized to the extent that it is probable that the economic benefits will flow to the Company and the amount of revenue can be reliably measured. The following specific recognition criteria must also be met before revenue is recognized:

Sales of Goods

Revenue from the sale of goods is measured at the fair value of the consideration received or receivable, net of value-added tax (VAT), returns, discounts, and rebates. Revenue is recognized when the significant risks and rewards of ownership have been transferred to the buyer, recovery of the consideration is probable, the associated costs and possible return of goods can be estimated reliably, and there is no continuing involvement with the goods. Transfer of risks and rewards of ownership coincide with the delivery of the products to the customers, under normal credit terms.

Interest Income

Interest income is recognized as it accrues, taking into account the effective yield on the asset.

Cost and Expense Recognition

Cost of goods sold is recognized when goods are shipped to the buyer. Expenses are recognized upon utilization of services or at the date they are incurred.

Expenses are also recognized when a decrease in future economic benefit related to a decrease in an asset or an increase in a liability that can be measured reliably has arisen. Expenses are recognized on the basis of a direct association between costs incurred and the earning of specific items of income; on the basis of systematic and rational allocation procedures when economic benefits are expected to arise over several accounting periods and the association can only be broadly or indirectly determined; or immediately when an expenditure produces no future economic benefits or when, and to the extent that future economic benefits do not qualify, or cease to qualify, for recognition as an asset.

Employee Benefits

Short-term Employee Benefits

Short-term employee benefits are expensed as the related service is provided. A liability is recognized for the amount expected to be paid if the Company has a present legal or constructive obligation to pay this amount as a result of the past service provided by the employee and the obligation can be estimated reliably.

Retirement Benefits Liability and Cost

The Company has an unfunded, non-contributory defined benefits retirement plan covering substantially all permanent, regular, full-time employees. The Company's obligation in respect of the defined benefits is calculated by estimating the amount of the future benefits that employees have earned in the current and prior periods, discounting that amount.

The calculation of defined benefits obligations is performed on a periodic basis by a qualified actuary using the projected unit credit method.

Remeasurements of the retirement benefits liability, which comprise of actuarial gains and losses, are recognized immediately in other comprehensive income. Such remeasurement are also immediately recognized in equity under "Accumulated remeasurements on retirement benefits". The Company determines the interest expense on the retirement benefits liability for the period by applying the discount rate used to measure the defined benefits obligation at the beginning of the annual period to the then retirement benefits liability, taking into account any changes in the retirement benefits liability during the period as a result of benefit payments, if any. Interest expense and other expenses related to defined benefits plans are recognized in profit or loss.

When the benefits of the plan are changed or when the plan is curtailed, the resulting change in benefit that relates to past service or gain or loss on curtailment is recognized immediately in profit or loss. The Company recognizes gains or losses on the settlement of defined benefits plans when the settlement occurs.

Leases

The determination of whether an arrangement is, or contains, a lease is based on the substance of the arrangement and requires an assessment of whether the fulfillment of the arrangement is dependent on the use of a specific asset or assets and the arrangement conveys a right to use the asset. A reassessment is made after the inception of the lease only if one of the following applies:

- (a) there is a change in contractual terms, other than a renewal or extension of the arrangement;
- (b) a renewal option is exercised or an extension is granted, unless the term of the renewal or extension was initially included in the lease term;
- (c) there is a change in the determination of whether fulfillment is dependent on a specific asset; or
- (d) there is a substantial change to the asset.

Operating Leases - Company as Lessee

Leases where the lessors retain substantially all the risks and benefits of ownership of the asset are classified as operating leases. Operating lease payments are recognized as expense in the profit or loss on a straight-line basis over the lease term. Associated costs such as maintenance and insurance are expensed as incurred.

Where a reassessment is made, lease accounting shall commence or cease from the date when the change in circumstances gives rise to the reassessment for scenarios (a), (c) or (d) above, and at the date of renewal or extension period for scenario (b).

Income Taxes

Current Income Tax

Current income tax assets and liabilities for the current and prior periods are measured at the amount expected to be recovered from or paid to the taxation authorities. The tax rates and tax laws used as basis to compute the amount are those that have been enacted or substantively enacted at the reporting date.

Deferred Income Tax

Deferred income tax is provided on all temporary differences at the reporting date between the tax bases of assets and liabilities and their carrying amounts for financial reporting purposes.

Deferred income tax liabilities are recognized for all taxable temporary differences. Deferred income tax assets are recognized for all deductible temporary differences, to the extent that it is probable that sufficient future taxable profits will be available against which the deductible temporary differences can be utilized.

The carrying amount of deferred income tax assets is reviewed at each reporting date and reduced to the extent that it is no longer probable that sufficient future taxable profits will be available to allow all or part of the deferred income tax assets to be utilized.

Deferred income tax assets and deferred income tax liabilities are measured at the tax rates that are expected to apply to the year when the asset is realized or the liability is settled, based on tax rates and tax laws that have been enacted or substantively enacted at the reporting date.

Deferred income tax assets and deferred income tax liabilities are offset, if a legally enforceable right exists to offset current income tax assets against current income tax liabilities and the deferred income taxes relate to the same taxable entity and the same taxation authority.

Deferred income tax relating to items recognized directly in equity is recognized in other comprehensive income. Deferred income tax items are recognized in correlation to the underlying transaction either in other comprehensive income or directly in equity.

Value-added Tax (VAT)

Revenues, expenses and assets are recognized net of the amount of VAT, except:

- where the VAT incurred on a purchase of assets or services is not recoverable from the taxation authority, in which case the VAT is recognized as part of the cost of acquisition of the asset or as part of the expense item as applicable; and
- receivables and payables that are stated with the amount of VAT included.

The net amount of tax recoverable from, or payable to, the taxation authority is included as part of "Prepaid expenses and other current assets" or "Trade and other payables" in the statements of financial position.

Related Party Transactions and Relationships

Related party relationships exist when the party has the ability to control, directly or indirectly, through one or more intermediaries, or exercise significant influence over the other party in making financial and operating decisions. Such relationships also exist between and/or among entities which are under common control with the reporting entity and its key management personnel, directors or stockholders. In considering each possible related party relationship, attention is directed to the substance of the relationship, and not merely to the legal form. Related parties may be individual or corporate entities.

Foreign Currency Transactions and Translation

Transactions in currencies other than Philippine peso are recorded at the rates of exchange prevailing on the dates of the transactions. Outstanding monetary assets and liabilities denominated in foreign currencies are translated using the closing exchange rate at the reporting date. All differences are taken to profit or loss. Nonmonetary items that are measured in terms of historical cost in a foreign currency are translated using the exchange rates as at the dates of the initial transactions.

Provisions

Provisions are recognized when the Company has a present obligation (legal or constructive) as a result of a past event, it is probable (i.e., more likely than not) that an outflow of resources embodying economic benefits will be required to settle the obligation, and a reliable estimate can be made of the amount of the obligation. Where the Company expects some or all of the provision to be reimbursed, the reimbursement is recognized as a separate asset, but only when the reimbursement is virtually certain. The expense relating to any provision is presented in profit or loss, net of reimbursement. If the effect of the time value of money is material, provisions are discounted using the current pre-tax rate that reflects, where appropriate, the risks specific to the liability. Where discounting is used, the increase in the provision due to the passage of time is recognized as interest expense. Provisions are reviewed at each reporting date and adjusted to reflect the current best estimate.

Contingencies

Contingent liabilities are not recognized in the financial statements but are disclosed in the notes to the financial statements unless the outflow of resources embodying economic benefits is remote. Contingent assets are not recognized in the financial statements but disclosed in the notes to the financial statements when an inflow of economic benefits is probable.

Events After the Reporting Date

Post year-end events that provide additional information about the Company's position at the reporting date (adjusting events) are recognized in the financial statements. Post year-end events that are not adjusting events are disclosed in the notes to the financial statements when material.

4. Cash

This account consists of:

	Note	2017	2016
Cash on hand		P201,000	P195,200
Cash in banks	18	24,440,298	90,411,380
Cash equivalents	18	50,000,000	-
		P74,641,298	P90,606,580

Cash in banks earns interest at the respective bank deposit rates. Cash equivalents are money market placements made for varying period up to three (3) months, and earn interest at a money market placement rate of 3.75% in 2017.

Interest income recognized in profit or loss amounted to P821,986 and P143,813 in 2017 and 2016, respectively.

5. Trade and Other Receivables

This account consists of:

	Note	2017	2016
Trade:			
Related parties	12a	P238,999,476	P256,516,922
Third parties		69,433,925	31,126,642
Non-trade		29,398,431	4,973,856
Receivable from employees		411,114	18,332
		338,242,946	292,635,752
Less allowance for impairment losses on			
trade receivables		1,503,922	1,503,922
	18	P336,739,024	P291,131,830

The Company's trade receivables are non-interest-bearing and are generally on a 30 to 90-day credit term.

Non-trade receivables pertain to receivables from suppliers for the reimbursements of expenses made by the Company for brand promotions. These are non-interest-bearing and are generally on a 30-day credit term.

6. Inventories

This account consists of:

	Note	2017	2016
At cost			
Spirits	,	P569,082,470	P708,090,416
Wines		55,484,506	54,952,444
	14	P624,566,976	P763,042,860

Cost of goods sold recognized in profit or loss amounted to P623,615,304 and P728,689,540 in 2017 and 2016, respectively (see Note 14).

7. Prepaid Expenses and Other Current Assets

This account consists of:

	2017	2016
Advances to suppliers	P188,500,321	P43,236,546
Prepaid expenses:		
Duties and taxes	53,209,429	498,474
Other import charges	493,118	•
Others	<u>-</u>	250,000
	P242,202,868	P43,985,020

Advances to suppliers pertain to partial down payment made by the Company to suppliers and will be applied against future progress billings.

8. Property and Equipment

The movements and balances in this account are as follows:

	Transportation and Delivery Equipment	Furniture and Fixtures	Office Equipment	Leasehold Improvements	Total
Cost	2,0,0,0				
December 31, 2015	P8,265,843	P712,145	P409,637	P1,794,809	P11,182,434
Additions	928,571	98,214	54,107		1,080,892
December 31, 2016	9,194,414	810,359	463,744	1,794,809	12,263,326
Additions	955,894	241,071	96,633		1,293,598
Disposal	(1,196,857)		-		(1,196,857)
December 31, 2017	8,953,451	1,051,430	560,377	1,794,809	12,360,067
Accumulated Depreciation and Amortization					
December 31, 2015	5,166,955	589,900	393,514	1,794,809	7,945,178
Depreciation and					
amortization	1,049,876	91,153	38,668	•	1,179,697
December 31, 2016 Depreciation and	6,216,831	681,053	432,182	1,794,809	9,124,875
amortization	1,234,930	124,470	51,380		1,410,780
Disposal	(1.196,857)			-	(1,196,857)
December 31, 2017	6,254,904	805,523	483,562	1,794,809	9,338,798
Carrying Amounts					
December 31, 2016	P2,977,583	P129,306	P31,562	Р	P3,138,451
December 31, 2017	P2,698,547	P245,907	P76,815	Р-	P3,021,269

Depreciation and amortization expense for the years ended December 31, 2017 and 2016 were charged as part of operating expenses.

Fully depreciated property and equipment that are still being used by the Company have a total cost of P1,794,809 as at December 31, 2017 and 2016.

9. Refundable Deposits

This account consists of:

	Note	2017	2016
Security deposits	15	P687,852	P653,950
Container deposits		•	657,000
Others		154,458	119,937
	18	P842,310	P1,430,887

10. Trade and Other Payables

This account consists of:

	Note	2017	2016
Non-trade:	18		
Third parties		P28,599,993	P 9,697,704
Related parties	12	3,339,714	30,272,388
Trade	18	9,231,436	3,238,979
Accrued expenses	12c, 18	7,350,043	180,180
Output VAT - net		4,721,990	13,496,826
Statutory obligations		764,925	4,910,759
Others	18	506,482	36,590
		P54,514,583	P61,833,426

Trade payables are non-interest-bearing and are generally on a 30 to 60-day payment term.

Non-trade payables are amounts owed to non-trade suppliers such as manpower agencies, freight companies and other non-trade transactions. These are non-interest-bearing and are generally on a 30-day payment term.

Accrued expenses consist mainly of accruals for utilities, rent, interest and other operating charges.

11. Loans Payable

This account pertains to unsecured, peso-denominated loans from various local banks with maturities of less than one (1) year and bear fixed annual interest of 2.875% in 2017 and were intended to finance the Company's working capital requirements.

In 2016, the Company paid its loan which amounted to P390,000,000 from various local banks with maturities of less than one (1) year which bear fixed annual interest ranging from 2.375% to 2.600%.

Interest expense recognized in profit or loss relating to these loans amounted to P555,674 and P813,076 in 2017 and 2016, respectively.

12. Related Party Transactions

Transactions and account balances with related parties as at and for the years ended December 31 are as follows:

			Transactions		Outstanding Balance			
			During	Trade	Advances from	Nontrade		
Category	Year	Note	the Year	Receivables	Parent Company	Payable	Terms	Conditions
Parent Company								
 Advances 	2017	12c	Ρ.	P .	P20,000,000	P -	2 years from the	Unsecured
	2016	12c			50,000,000		time of availment	
 Interest 	2017	11, 12c	150,500		•		Fixed annual	Unsecured
	2016	11, 12c	4,469,500		1.0		interest rate of	
							1.8% on the	
							outstanding	
							balance	
 Management fee 	2016	12d	30,000,000		1.0	30,000,000	Due and	Unsecured
							demandable	
Entities under								
Common Control								
 Sale of goods 	2017	6, 12a	493,533,242	238,999,476			30 days	Unsecured:
*	2015	6, 12a	587,280,749	256,516,922			credit term; non-	no impairmen
							interest bearing	
 Rent expense 	2017	12b	5,171,636			•	Payable monthly	
	2015	125	900,000		14.	91,250	•	
 Advances 	2017	10,13e	3,339,714					
	2016	10,13e	181,138		-			
	2017			P238,999,476	P20,000,000	P3,339,714		
	2016	non-a-carpegales		P256,516,992	P50,000,000	P30,272,388		

- a. In the normal course of business, the Company distributes wines and liquors to entities under common control.
- b. The Company entered into lease agreements with an entity under common control for its office space and warehouse (see Note 16).
- c. The Company received cash advances from its Parent Company in a form of promissory notes. These advances earn fixed annual interest rate of 1.8% with maturities of two (2) years.
- d. The Company pays management fee to its Parent Company for the management consultancy and financial services provided by the Parent Company.
- e. Cash advances extended from entities under common control for working capital requirements.
- f. There is no key management compensation since the key management roles are functionally domiciled under CosCo.

Amounts owed by and owed to related parties are to be settled in cash.

13. Equity

Capital Stock

The movements and balances of this account as at December 31, 2017 and 2016 are follows:

	2017		20	016
	Number of Shares	Amount	Number of Shares	Amount
Authorized P100 par value	7,500,000	P750,000,000	3,500,000	P350,000,000
Issued and outstanding Balance at beginning of year Stock issuances	3,500,000 4,000,000	P350,000,000 400,000,000	2,100,000	P350,000,000
Balance at end of year	7,500,000	P750,000,000	2,100,000	P350,000,000

Ordinary shares carry one vote per share and a right to dividends.

On December 8, 2016, the Company's BOD approved the increase in its authorized capital stock from P350,000,000 divided into 3,500,000 shares of common stock to P750,000,000 divided into 7,500,000 shares of common stock, both at P100 par value to accommodate the stock dividends declared as discussed below.

On July 5, 2017, the SEC approved the Company's increase in authorized capital stock. Upon approval of the increase in authorized capital stock, the stock dividends amounting to P540,000,000 were applied against the increase in authorized capital stock and the related shares were issued.

Declaration of Dividends

Cash Dividends

On November 28, 2017, the Company's BOD approved the declaration of cash dividends of P6.67 per share or an aggregate amount of P50,000,000, payable to stockholders of record as of the same date.

Stock Dividends

On December 8, 2016, the Company's BOD approved the declaration of stock dividends P190.48 per share or an aggregate amount of P400,000,000, distributable to stockholders of record as of the same date. Accordingly, the stock dividends declared have been presented as stock dividends distributable in the equity section of the 2016 statement of financial position and statement of changes in equity.

14. Cost of Goods Sold

This account consists of:

	Note	2017	2016
Inventory at beginning of year		P763,042,860	P1,074,356,336
Add: Net purchases		485,139,420	417,376,064
Total goods available for sale		1,248,182,280	1,491,732,400
Less: Inventory at end of year	7	624,566,976	763,042,860
		P623,615,304	P728,689,540

15. Operating Lease Agreements

Company as Lessee

- a. The Company entered into a lease agreement with an entity under common control for office space. The term of the lease is for a period of three (3) years from January 1, 2016 to December 31, 2018, renewable by mutual agreements of both parties. The lease has an annual escalation rate of 5%.
- b. The Company entered into a lease agreement with an entity under common control for a warehouse. The term of the lease is for a period of five (5) years from January 1, 2016 to December 31, 2020. The lease has an annual escalation rate of 5%.
- c. The Company entered into a lease agreement with a third party for a warehouse with a lease term of three (3) years commencing on July 1, 2015 to June 30, 2017. The lease agreement was renewed for another three (3) years from July 1, 2017 to June 30, 2020.

The lease agreements provides for, among others, security deposits amounting to P687,852 and P653,950 as at December 31, 2017 and 2016, respectively, which are shown under "Refundable deposits" in the statements of financial position (see Note 9).

Total rent expense on the above-mentioned lease agreements recognized in profit or loss amounted to P5,532,900 and P921,436 in 2017 and 2016, respectively.

Future minimum lease payments under non-cancellable operating leases as at December 31 are as follows:

	2017	2016
Within one year	P3,317,307	P3,218,843
One year but not more than five years	6,984,953	7,789,238
	P10,302,260	P11,008,081

16. Retirement Benefits

The Company has an unfunded, non-contributory, defined benefits retirement plan covering all of its regular, full-time employees. Costs are determined in accordance with the actuarial studies made for the plan. Under the plan, the employees are entitled to retirement benefits equivalent to an amount computed based on Republic Act No. 7641, *Retirement Pay Law*, equivalent to one-half month's salary for every year of service, with six months or more of service considered as one year.

Costs are determined in accordance with the actuarial studies made for the plan. Annual cost is determined using the projected unit credit method. The Company's latest actuarial valuation date is December 31, 2016.

The succeeding tables summarize the components of retirement benefits cost under a defined benefits retirement plan recognized in profit or loss and the amount of retirement benefits liability recognized in the statements of financial position.

2017	2016
P1,158,421	P -
62,323	48,230
270,697	270,697
	986,301
333,020	1,305,228
	(106,915)
	(39,892)
	(146,807)
P1,491,441	P1,158,421
	P1,158,421 62,323 270,697 - 3333,020

The retirement benefits costs is recognized as part of "Salaries and other employee benefits" under Operating Expenses in the statements of comprehensive income.

The plan exposes the Company to actuarial risks such as interest rate risk, longevity risk and salary risk as follows:

Interest Risk

The present value of the defined benefits obligation is calculated using a discount rate determined by reference to market yields to government bonds. Generally, a decrease in the interest rate of a reference government bonds will increase the plan obligation.

Longevity and Salary Risks

The present value of the defined obligation is calculated by reference to the best estimate of the mortality of the plan participants both during and after their employment and to their future salaries. Consequently, increases in the life expectancy and salary of the plan participants will result in an increase in the plan obligation.

The principal actuarial assumptions used to determine retirement benefits in 2017 and 2016 are as follows:

Discount rate	5.38%
	3.00%
Future salary increases	3.00%

Assumptions for mortality and disability rates are based on published statistics and mortality and disability tables.

The weighted average duration of defined benefits obligation is 18 years as at December 31, 2017 and 2016.

As at December 31, the reasonably possible changes to one of the relevant actuarial assumptions, while holding all other assumptions constant, would have affected the defined benefits liability by the amounts below:

	2017 Defined Benefit Liability		2016 Defined Benefit Liability	
	1 Percent	1 Percent	1 Percent	1 Percent
	Increase	Decrease	Increase	Decrease
Discount rate	(P95,154)	P65,325	(P185,263)	P231,575
Salary increase rate	59,658	(29,829)	221,618	(181,251)

Although the analysis does not take into account the full distribution of cash flows expected under the plan, it does provide an approximation of the sensitivity of the assumption shown.

It should be noted that in the event a benefit claim arises under that plan, the benefit shall be due and payable from the Company.

Funding Arrangements

The plan is unfunded and non-contributory. Benefit claims under the defined benefits retirement obligation are paid directly by the Company when they become due.

Asset-Liability Matching (ALM)

The Company does not perform any ALM study. The Company has no plan assets to match against liabilities under the retirement obligation.

Maturity analysis of the benefit payments is as follows:

	December 31, 2016				
	Carrying Amount	Contractual Cash Flows	Within 1 Year	Within 1-5 Years	More than 5 Years
Retirement benefits liability	P1,158,421	P879,217	Р-	Р-	P879,217

17. Income Taxes

The components of provision for income tax are shown below:

	2017	2016
Current	P18,636,618	P39,428,024
Deferred	(288,407)	(50,364)
	P18,348,211	P39,377,660

The reconciliation of the provision for income tax computed at the statutory income tax rate and the provision for income tax shown in profit or loss for the years ended December 31 is as follows:

	2017	2016
Income before income tax	P58,101,980	P130,436,258
Provision for income tax at the statutory income tax rate of 30% Additions to (reductions from) income taxes resulting to the tax effects of:	P17,430,594	P39,130,877
Non-deductible expenses Interest income subjected to final tax	1,164,213 (246,596)	289,927 (43,144)
Provision for income tax	P18,348,211	P39,377,660

The components of the Company's net deferred income tax assets are as follows:

	2017	2016
Allowance for impairment losses on trade		
receivables	P451,177	P451,177
Retirement benefits liability	447,432	347,526
Accrued rent expense	108,379	· -
Unrealized foreign exchange gain - net	(8,205)	(88,327)
	P998,783	P710,376

The movements of net deferred income tax assets are accounted for as follows:

2017	2016
P288,407	(P50,364)
-	44,042
P288,407	(P6,322)
	P288,407 -

18. Financial Risk and Capital Management, Objectives and Policies

Objectives and Policies

The BOD has overall responsibility for the establishment and oversight of the Company's risk management framework. The BOD has delegated to the management the responsibility of developing and monitoring the Company's risk management policies.

The Company's risk management policies are established to identify and analyze the risks faced by the Company, to set appropriate risk limits and controls, and to monitor risks and adherence to limits. Risk management policies and systems are reviewed regularly to reflect changes in market conditions and the Company's activities. The Company, through its training and management standards and procedures, aims to develop a disciplined and constructive control environment, in which all employees understand their roles and obligations.

The BOD oversees how management monitors compliance with the Company's risk management policies and procedures and reviews the adequacy of the risk management framework in relation to the risks faced by the Company.

The Company has exposure to the following risks from its use of financial instruments:

- Credit Risk
- Liquidity Risk
- Market Risk

This note presents information about the Company's exposure to each of the above risks, the Company's objectives, policies and processes for measuring and managing risks, and the Company's management of capital.

Risk Management Framework

The Company's overall risk management program seeks to minimize potential adverse effects on the financial performance of the Company. The policies for managing specific risks are summarized below:

Credit Risk

Credit risk represents the risk of loss the Company would incur if credit customers and counterparties fail to perform their contractual obligations. The Company's credit risk arises from the Company's use of its financial assets. Credit risk management involves entering into financial transactions only with counterparties with acceptable credit rating.

The carrying amount of financial assets represents the maximum credit exposure. The maximum exposure to credit risk as at December 31 is as follows:

	Note	2017	2016
Cash in banks and cash equivalents	4	P74,440,298	P90,411,380
Trade and other receivables - net	5	336,739,024	291,131,830
Refundable deposits	9	842,310	1,430,887
		P412,021,632	P382,974,097

As at December 31, 2017 and 2016, the aging per class of financial assets is as follows:

	December 31, 2017					
	Neither Past	Past	Due			
	Due nor Impaired	1 to 30 Days	31 to 120 Days	Past Due and Impaired	Total	
Cash in banks and cash equivalents	P74,440,298	Р-	Р-	Р.	P74,440,298	
Trade and other receivables Refundable deposits	205,627,540 842,310	79,683,036	49,924,526	1,503,922	336,739,024 842,310	
	P280,910,148	P79,683,036	P49,924,526	P1,503,922	P412,021,632	

	December 31, 2016					
	Neither Past	Past	Due			
	Due nor Impaired	1 to 30 Days	31 to 120 Days	Past Due and Impaired	Total	
Cash in banks	P90,411,380	Р ~	P -	P -	P90,411,380	
Trade and other receivables	277,849,439	2,961,103	8,817,366	1,503,922	291,131,830	
Refundable deposits	1,430,887				1,430,887	
	P369,691,706	P2,961.103	P8.817,366	P1,503,922	P382,974,097	

Based on the historical default rates, the Company believes that no impairment allowance is necessary in respect of trade receivables past due but not impaired because such accounts relate to customers that have good payment records with the Company. On the other hand, the Company believes that no impairment loss is necessary in respect of other receivables since they are neither past due nor impaired.

The Company's policy is to enter into transactions with a diversity of credit worthy parties to mitigate any significant concentration of credit risk. There is no significant concentration of credit risk within the Company.

As at December 31, 2017 and 2016, the Company does not expect any counterparty, other than trade customers, to fail to meet its obligations, thus, related risk is deemed to be insignificant.

Credit Risk Concentration. The Company's exposure to credit risk arises from default of counterparty. Generally, the maximum credit risk exposure of receivables is its carrying amount without considering collaterals or credit enhancements, if any. The Company has no significant concentration of credit risk since the Company deals with a large number of customers. The Company does not execute any credit guarantee in favor of any counterparty.

Credit Quality. In monitoring and controlling credit extended to counterparty, the Company adopts a comprehensive credit rating system based on financial and non-financial assessments of its customers. Financial factors being considered comprised of the financial standing of the customer while the nonfinancial aspects include but are not limited to the assessment of the customer's nature of business, management profile, industry background, payment habit and both present and potential business dealings with the Company.

The credit quality of the Company's financial assets as at December 31, 2017 and 2016 are as follows:

	December 31, 2017					
		Standard Substandard		Standard Substandard		
	High Grade	Grade	Grade	Total		
Cash in banks and cash equivalents	P74,440,298	Р.	Р.	P74,440,298		
Trade and other receivables - net		205,627,539	131,111,485	336,739,024		
Refundable deposits	842,310	•		842,310		
Total	P75,282,608	P205,627,539	P131,111,485	P412,021,632		

	December 31, 2016				
		Standard	Substandard		
	High Grade	Grade	Grade	Total	
Cash in banks Trade and other	P90,411,380	Р -	Р-	P90,411,380	
receivables - net		277,849,439	13,282,391	291,131,830	
Refundable deposits	1,430,887	•		1,430,887	
Total	P91,842,267	P277,849,439	P13,282,391	P382,927,097	
NATIONAL DESIGNATION OF THE PARTY RESIDENCE PROPERTY RES		Manager 1	THE RESERVE THE PARTY OF THE PA		

High grade receivables pertain to those receivables from clients or customers that consistently pay before the maturity date. Standard grade receivable includes those that are collected on their due dates event without an effort from the Company to follow them up while receivables which are collected on their due dates provided that the Company made a persistent effort to collect them are included under Substandard grade receivables. Past due receivables and advances include those that are either past due but still collectible or determined not to be individually impaired.

- a. Cash in banks and cash equivalents the credit risk of this financial instrument is considered negligible since the counterparties are reputable entities with high quality external credit ratings based on the nature of the counterparty and the Company's internal rating system.
- b. Receivables the credit quality is standard grade for these financial instruments with satisfactory financial capability and credit standing but with some elements of risks where certain measure of control is necessary to mitigate the risk of default. The credit quality for receivables with provision is substandard grade since constant reminder follow-ups are performed to collect accounts from customers. Adequate allowance for impairment losses on receivables are made for potential bad debts at each reporting date (Note 5).
- c. Refundable deposits the credit quality is assessed to be as high grade since these security deposits are refundable at the end of the lease term which is expected from a reputable service provider.

Liquidity Risk

Liquidity risk is the risk that the Company will not be able to meet its financial obligations as they fall due. The Company manages liquidity risk by maintaining a balance between continuity of funding and flexibility in operation. Treasury controls and procedures are in place to ensure that sufficient cash is maintained to cover daily operational and working capital requirements, as well as capital expenditures and debt service payments. Management closely monitors the Company's future and contingent obligations and sets up required cash reserves as necessary in accordance with internal requirements.

The following are contractual maturities of financial liabilities:

	As at December 31, 2017				
	Carrying Amount	Contractual Cash Flows	1 Year or Less	More than 1 Year	
Financial Liabilities					
Trade and other payables*	P49,027,668	P49,027,668	P49,027,668	Р-	
Loans payable	100,000,000	100,239,583	100,239,583		
Advances from Parent Company	20,000,000	20,365,000	20,365,000		
Dividends payable	50,000,000	50,000,000	50,000,000	•	
Total	P219,027,3868	P219,632,251	P219,632,251	Р-	

^{*}Excluding statutory obligations and Output VAT.

	As at December 31, 2016			
	Carrying Amount	Contractual Cash Flows	1 Year or Less	More than 1 Year
Financial Liabilities				
Trade and other payables*	P43,425,841	P43,425,841	P43,425,841	Ρ-
Advances from Parent Company	50,000,000	50,912,500	50,912,500	-
Total	P93,425,841	P94,338,341	P94,338,341	Р-

^{*}Excluding statutory obligations and Output VAT.

It is not expected that the cash flows included in the maturity analysis could occur significantly earlier, or at significantly different amounts.

Market Risk

Market risk is the risk that changes in market prices, such as foreign exchange rates, interest rates and other market prices will affect the Company's income or the value of its holdings of financial instruments. The objective of market risk management is to manage and control market risk exposures within acceptable parameters, while optimizing the return. The Company is subject to various risks, including foreign currency risk and interest rate risk.

Interest Rate Risk

The Company's interest rate risk management policy centers on reducing the Company's exposure to changes in interest rates. Exposure to changes in market interest rates relate primarily to the Company's cash in banks, advances from Parent Company and loans payable.

As at December 31, 2017 and 2016, the interest rate profile of the Company's interest-bearing financial instruments is as follows:

	Note	2017	2016
Fixed Rate Financial Instruments Financial asset:			
Cash in banks and cash equivalents	4	P74,440,298	P90,411,380
Financial liabilities:			
Advances from Parent Company	12	(20,000,000)	(50,000,000)
Loans payable	11	(100,000,000)	
		(120,000,000)	(50,000,000)
		P45,559,702	P40,411,380

The Company does not account for any fixed rate financial assets and financial liabilities at FVPL. Therefore, a change in interest rates at the reporting date would not affect profit or loss.

Foreign Currency Risk

Foreign currency risk is the risk that the fair value or future cash flows of a financial instrument will fluctuate because of changes in foreign exchange rates. The Company's exposure to foreign currency risk relates primarily to the Company's foreign currency-denominated monetary assets and liabilities. The currencies in which these transactions are primarily denominated are United States dollar (USD), Singaporean dollar (SGD), British pound (GBP) and Euro (EUR).

The following table shows the Company's foreign currency-denominated monetary assets and liabilities and their Philippine peso (PHP) equivalents as at December 31:

	December 31, 2017				
	USD	SGD	GBP	EUR	PHP Equivalent
Foreign Currency - Denominated Monetary Assets					
Cash in banks	22,896		•	-	1,143,207
Trade receivables		-		5,872	350,048
	22,896			•	1,493,255
Foreign Currency - Denominated Monetary Liabilities					
Trade payables	31,840	244	1,273		1,684,317
Net Foreign Currency- Denominated Monetary Assets					
(Liabilities)	(8,944)	(244)	1,273	5,872	(191,062

	December 31, 2016			
	USD	SGD	EUR	PHP Equivalent
Foreign Currency - Denominated Monetary Assets				
Cash	23,482	-	-	1,169,697
Trade receivables	198,180			9,871,952
	221,662			11,041,649
Foreign Currency - Denominated Monetary Liabilities				
Trade payable		858	217,616	11,310,776
Net Foreign Currency - Denominated Monetary Assets (Liabilities)	221,662	(858)	(217,616)	(269,127

In translating the foreign currency-denominated monetary assets and liabilities into Philippine peso amounts, the significant exchange rates applied are as follows:

	2017	2016
USD	49.93	49.81
SGD	37.32	34.35
GBP	67.12	60.87
EUR	59.61	51.84

The following table demonstrates sensitivity of cash flows due to changes in foreign exchange rates with all variables held constant.

	Decemb	December 31, 2017		
	Percentage Increase in Foreign Exchange Rates	Effect in Income before Income Tax		
USD	5%	P15,630 decrease		
SGD	7%	1,032 decrease		
GBP	10%	5,981 decrease		
EUR	9%	22,053 increase		

	Decem	December 31, 2016	
	Percentage Increase in Foreign Exchange Rates	Effect in Income before Income Tax	
USD	1%	77,292 increase	
SGD	5%	1,032 decrease	
EUR	3%	236,907 decrease	

Changes in foreign exchange rates are based on the average of the banks' forecasted closing exchange rates during the first quarter of the following calendar year. A movement in the opposite direction would increase/decrease income before income tax by the same amount, on the basis that all other variables remains constant.

Capital Risk Management

The Company's objectives, when managing capital, are to increase the value of stockholders' investment and maintain high growth by applying free cash flows to selective investments that would further the Company's worth. The Company sets strategies with the objective of establishing a versatile and resourceful financial management and capital structure.

The Company defines capital as paid-in capital stock and retained earnings.

There were no changes in the Company's approach to capital management during the year.

The Chief Financial Officer has the overall responsibility for monitoring of capital in proportion to risk. Profiles for capital ratios are set in the light of changes in the Company's external environment and the risks underlying the Company's business operations and industry.

The Company is not subject to externally-imposed capital requirements.

19. Fair Values of Financial Instruments

Cash and Cash Equivalents, Trade and Other Receivables, Trade and Other Payables and Dividends Payable

The carrying amounts of the Company's cash and cash equivalents, trade and other receivables, trade and other payables (excluding statutory obligations and Output VAT), dividends payable and loans payable approximate their fair values due to the short-term maturities of these financial instruments.

Refundable Deposits

In the case of security deposits the difference between the carrying amounts and fair values is considered immaterial by management.

Loans and Advances from Parent Company

The estimated fair value of loans and advances from Parent Company is based on the present value of expected future cash flows using the applicable market rates for similar types of loans at reporting date. The difference between the carrying amount and fair value of loans and advances from Parent Company is considered immaterial by management.

20. Reconciliation Between the Opening and Closing Balances for Liabilities Arising from Financing Activities

The reconciliation of movements of liabilities to cash flows arising from financing activities in 2017 are as follow:

	Loans Payable	Accrued Interest	Advances from Parent Company	Dividends Payable	Total
Balance at beginning of year	Р-	Р-	P50,000,000	Р.	P50,000,000
Cash flow from financing activities					
Proceeds from availment of loans	100,000,000	-			100,000,000
Payment of principal	-		(30,000,000)	-	(30,000,000)
Interest expense		706,174	- 1		706,174
Interest paid	-	(629,667)	-		(629,667)
Dividends declared				50,000,000	50,000,000
	100,000,000	76,507	(30,000,000)	50,000,000	120,076,507
Balance at end of year	P100,000,000	P76,507	P20,000,000	P50,000,000	P170,076,507

21. Supplementary Information Required by the Bureau of Internal Revenue (BIR) Based on Revenue Regulations No.15-2010

In addition to the disclosures mandated under PFRS, and such other standards and/or conventions as may be adopted, companies are required by the BIR to provide in the notes to the financial statements, certain supplementary information for the taxable year. The amounts relating to such supplementary information may not necessarily be the same with those amounts disclosed in the financial statements which were prepared in accordance with PFRS. The following are the tax supplementary information required for the taxable year ended December 31, 2017:

A. VAT

Output VAT	P97,093,784		
Basis of the Output VAT:			
Vatable sales	P808,936,295		
Zero-rated sales	33,269,865		
Vatable receipts	178,568		
Input VAT			
Beginning of the year	P -		
Current year's domestic purchases:			
Goods other than capital goods	6,752,125		
 b. Services lodged under other accounts 	7,699,413		
VAT on importations	54,504,904		
Claims for tax credit/refund and other adjustments	(68,956,442		
Balance at the end of the year	P -		
Landed cost of imports			
Landed cost of imports	29,829,632		
Landed cost of imports Customs duties paid or accrued			
Customs duties paid or accrued Excise Taxes Imported excisable items	29,829,632 P484,037,165		
Landed cost of imports Customs duties paid or accrued Excise Taxes Imported excisable items a. Spirits	29,829,632 P484,037,165 P104,664,086		
Landed cost of imports Customs duties paid or accrued Excise Taxes Imported excisable items	29,829,632 P484,037,165		
Landed cost of imports Customs duties paid or accrued Excise Taxes Imported excisable items a. Spirits	29,829,632 P484,037,165 P104,664,086 9,614,791		
Landed cost of imports Customs duties paid or accrued Excise Taxes Imported excisable items a. Spirits b. Wines	29,829,632 P484,037,165 P104,664,086 9,614,791		
Landed cost of imports Customs duties paid or accrued Excise Taxes Imported excisable items a. Spirits	29,829,632 P484,037,165 P104,664,086 9,614,791 P114,278,877		
Landed cost of imports Customs duties paid or accrued Excise Taxes Imported excisable items a. Spirits b. Wines Documentary Stamp Tax	29,829,632 P484,037,165 P104,664,086 9,614,791 P114,278,877		
Landed cost of imports Customs duties paid or accrued Excise Taxes Imported excisable items a. Spirits b. Wines Documentary Stamp Tax On issuance of shares of stocks	29,829,632 P484,037,165 P104,664,086		

E. Withholding Taxes

	P3,094,288
Creditable withholding taxes	1,653,178
Tax on compensation and benefits	P1,441,110

F. All Other Taxes (Local and National)

Other taxes paid during the year recognized under "Taxes and licenses" account under Operating	
Expenses	
License and permit fees	P3,258,366
Others	901,037
	P4,159,403

G. Tax Cases

As at December 31, 2017, the Company is not involved in any tax cases nor has received deficiency tax assessments from the BIR.

Information on tariff fees, paid or accrual, are not applicable since the Company did not enter into transaction which will result to payment or accrual of such taxes.



City of Mandaluyong, Metro Manila

COMPANY REG. NO. A199600988

OW ALL PERSONS BY

copy annexed, adopted on December 19, 2014 by majority vote of the Board of Directors and by the vote of the stock holders owning or representing at least two thirds of the entire local and a stock, and certified lunder bath by the

Corporate Secretary and a majority of the Board of Directors of the corporation was approved by the Commission on this date pursuant to the provision of Section 16 of

1, 1980, and copies thereof are filed with the Commission.

Unless this corporation obtains or already has obtained the appropriate Secondary License from this Commission, this Certificate does not authorize it to undertake business activ

such as, but not limited to acting as broker or dealer in securities, government

close-end or open-end investment company, investment house, transfer agent, commodity/financial futures exchange/broker/merchant, financing company and time shares/club shares/membership certificates issuers or selling agents thereof.

other government agencies require a license or permit.

Commission to be executed to this Certificate at Mandaluyong City, Philippines, this lead to the January Ewenty Fifteen.

FERDINAND B SALES Director

COVER SHEETCOMPANY REGISTRATION AND MONITORING DEPARMENT

Nati	ure of	Applic	catio	n													_	_	SE	SEC Registration Number				_	-		
	A	Al															A	1	9	9	6	0	0	9	8	8	
			_	_	_	-	_	For	mer	Cor	npar	y N	ame	_			-								_	_	_
PREM	1	ER	1	W	1	N	E		A	N	D	6	S	P	1	R	1	Т	S			1	N	C			L
1111		T	T	T			Г							. 3													Γ
111	П	Ť	T	T								2									Г						Γ
111		÷	÷	÷	-	-		-		-		H	H				H							F			F
-[4]-1			_	_	_	_	_	_	_	AM	ENC)FD	TO	_		_	_			_	_	-				_	_
4.4						_			N		om			ne							_	_	_	_	_		_
										1	2.9																L
TI	П	T	T	T	1	Г							1		-	4	-			100							Г
1.1		+	+	-	_	_	_	_	-	1.3	-		_			_	-					_		_			÷
E			L					L		1.									-								L
الما أحال	П	. T	-	Pri	ncip	al Of	fice	(No.	/Str	eet/E	Barar	12	1	TON		1	nce)	12			1	-					Т
GATE		1 ,	1	1	A	В	A	C	A	L	JE	R	A	_	C	0	M	P	0	U	N	D,	L				L
9 0 0	R	ON	IU	A	L	D	E	Z		S	T		1	1	P	A	C	0	,	M	A	N	1	L	A		
Candy H.	Dac	anay	-Da	tuor	_	1		-	ntac	t Per	son's	Add	ress			1		(2)	023	-30	00	1	10)2)	929	-00	0
	_					N	0. 9	900	Ro	mu	alde	z s	t., I	ac	0, 1	Man	ila		_						_		
							То	be a	CCO	mpli	shed	by	CRN	ID P													
Assigned Processo)[D	ate						S	ignat	ure			
	-				-		_	_	_	-	Á.		-								_		_			-	
	-	_		_		_	_	_	_				-	_		_	_		-		_	_	_	-		-	
	-		_	_	_	_	_			_	-		_				_	_			_			_			
ocument I.D.	Γ											1															
												4															
Received by Corpo	orate F	iling ar	nd Re	cords	Divis	sion (CFR	D)																			
orwarded to:																											
Cor	porate	and Pa	artner	ship f	Regis	tratio	n Div	ision					_								_						
Gre	en Lan	e Unit											_								_						
Fina	ancial A	Analysi	s and	Audi	t Divi	sion							_					_	-		_						
100	insing												_		_		_	_			_	_		_	_		
Cor	npliand	e and	Monit	toring	Divis	ion																					

AMENDED

ARTICLES OF INCORPORATION

OF

PREMIER WINE AND SPIRITS, INC.

KNOWN ALL MEN BY THESE PRESENTS:

We, all of legal age, majority of whom are citizens and residents of the Republic of the Philippines, have this day voluntarily associated ourselves together for the purpose of forming a corporation under the laws of the Philippines.

AND WE CERTIFY THAT

FIRST: The name of the said Corporation shall be

PREMIER WINE AND SPIRITS, INC.

SECOND: The purpose for which the Corporation is formed are:

PRIMARY

To engage in, conduct and carry on the business of buying, selling, distributing, marketing at wholesale insofar as may be permitted by law, all kinds of goods, commodities, wares and merchandise of every kind and description; to enter into all kinds of contracts for the export, import, purchase, acquisition, sale at wholesale and other disposition for its own account as principal or in representative capacity as manufacturer's representative, merchandise broker, indetor, commission merchant, factors or agents, upon consignment of all kinds of goods, wares, merchandise or products whether natural or artificial.

SECONDARY

- 1 To purchase, acquire, own, lease, sell and convey real properties such as buildings, factories and warehouses and machineries, equipment and other personal properties as may be necessary or incidental as to the conduct of the corporate business, and to pay in cash, shares of its capital stock, debentures and other evidence of indebtedness, or other securities, as may be deemed expedient, for any business or property acquired by the corporation.
- 2. To borrow money or raise money necessary to meet the financial requirements of its business by the issuance of bonds, promissory notes and other evidences of indebtedness, and to secure the repayment thereof by mortgage, pledge, deed of trust of lieu upon the properties of the corporation or to issue pursuant to law shares of its capital stock, debentures and other evidences of indebtedness in payment for properties acquired by the corporation or for money borrowed in the prosecution of its lawful business;
- 3 To invest and deal with the money and properties of the corporation in such manner as may from time to time be considered wise or expedient for the advancement of its interest and to sell, dispose of or transfer the business, properties and goodwill of the corporation or any part thereof for such consideration and under such terms as its shall see fit to accept.

- 4 To aid in any manner any corporation, association, or trust estate, domestic or foreign, or any firm of individual, any shares of stock in which or any bonds, debentures, notes, securities, evidences of indebtedness, contracts, or obligations of which are held by or for this corporation, directly or indirectly or through other corporations or otherwise.
- 5 To enter into any lawful arrangement for sharing profits, union of interest, unitization or farmout agreement, reciprocal concession or cooperation, with any corporation, association, partnership, syndicate, entity, person or governmental, municipal or public authority, domestic or foreign, in the carrying on of any business or transaction deemed necessary, convenient or incidental to carrying out any of the purpose of this corporation.
- 6 To acquire or obtain from any government or authority, national, provincial, municipal, or otherwise, or any corporation, company or partnership or person, such charter, contracts, franchise, privileges, exemption, licenses and concessions as may be conducive to any of the objects of the corporation;
- 7. To establish and operate one or more branch offices or agencies and to carry on any of all its operations and business without any restrictions as to place or amount including the right to hold, purchase or otherwise acquire, lease, mortgage, pledge and convey or otherwise deal in with real and personal property anywhere in the Philippines.
- 8 To conduct and transact any and all lawful business and to do or cause to be done any one or more of the acts and things herein set forth as its purpose, within or without the Philippines, and in any and all foreign countries, and to do everything necessary, desirable or incidental to the accomplishment of the purposes or the exercise of any one of more of the powers herein enumerated, or which shall at any time appear conducive to or expedient for the protection or benefit of this corporation.

THIRD: That the place where the principal office of the corporation is to be established is at Gate 1. Tabacalera Compound, No. 900 Romualdez St., Paco, Manila.

(As amended on December 19, 2014 by the Board of Directors and Stockholders representing at least 2/3 of the entire issued and outstanding capital stock of the corporation.)

FOURTH: That the term for which said corporation is to exist is fifty (50) years from and after the date of incorporation.

FIFTH: That the names, nationalities and residences of the incorporators of said corporation are as follows:

<u>Name</u>	Nationality	Residences
EDWARD F. McDONNELL	American	
EDWARD FRANCIS McDONNEL, JR.	American	
FLORENTINO M HERRERA III	Filipino	
ROBER T COLOMBO	American	

JOSE ESTEBAN III

Filipino



SIXTH: That the number of directors of said corporation shall be seven (7) and that the names, nationalities and residences of the directors who are to serve until their successors are elected and qualified as provided by the by-laws are as follows:

Name	Nationality	Residences
ENRIQUE TEEHANKEE	Filipino Samo	· • · · · · · · · · · · · · · · · · · ·
ARSENIO CABRERA, JR.	Filipino	,
FLORENTINO M. HERRERA III	Filipino	
ELSIE MARTHA COLOMBO	Filipino	
JOSE ESTEBAN III	Filipino	, , , , , , , , , , , , , , , , , , ,
JP SANTAMARINA	Filipino	

SEVENTH: That the authorized capital stock of said corporation is ONE HUNDRED FIFTY MILLION Pesos (P150,000,000.00), Philippine Currency, and said capital stock is divided into ONE MILLION FIVE HUNDRED THOUSAND shares (1,500,000) with par value of ONE HUNDRED Pesos (P100.00) each. (As amended on November 26, 2012 by the Board and Directors and by the Stockholders of the Corporation.)

EIGHT: That the amount of said capital stock which has been actually subscribed is THIRTEEN MILLION FIVE HUNDRED THOUSAND PESOS (P13,500,000.00), and the following persons have subscribed for the number of shares and the amount of capital stock indicated opposite their respective name:

Name	Citizenship	No. of Shares	Amount Subscribed
ROBERT COLOMBO	American	1	100.00
EDWARD F. McDONNELL	American	1	100.00
EDWARD FRANCIS McDONNEL, JR.	American	1	100.00
FLORENTINO M. HERRERA III	Filipino	1	100.00
MA. LOURDES C. ESTEBANLAR	Filipino	1	100.00
EFM, INC.	Filipino	74,240	7,424,400.00
COLOMBO MERCHANTS PHILS, INC	. Filipino	6,750	675,000.00
JOSE ESTEBAN III	Filipino	1	100.00
JP SANTAMARINA	Filipino	1	100.00
ETC HOLDINGS, INC.	Filipino	53,996	5,399,600.00
Total		135,000	P13 500 000 00

NINTH: That the following persons have paid on the shares of capital stock for which they have subscribed, the amount set out after their respective names:

Name		Amount Paid
ROBERT COLOMBO		100.00
EDWARD F. McDONNELL		100.00
EDWARD FRANCIS McDO	NNEL, JR.	100.00
FLORENTINO M. HERRER	AIII	100.00
MA. LOURDES C. ESTEBA	NLAR	100.00
EFM, INC.		7,424,400.00
COLOMBO MERCHANTS F	PHILS, INC.	675,000.00
JOSE ESTEBAN III		100.00
JP SANTAMARINA		100.00
ETC HOLDINGS, INC.		5,399,600.00
	Total	P13.500.000.00

TENTH: That no issuance or transfer of shares of stock corporation which would reduce the stock ownership of Filipino citizens to less than the percentage of the outstanding capital stock required by law to owned by Filipino citizens, shall be allowed or permitted to be recorded in the books of the corporation. This restrictions shall be printed or indicated in all certificates of stock to be issued by the corporation.

ELEVENTH: That MA. LOURDES ESTEBANLAR has been elected by the subscribers as Treasurer of the corporation to act as such until her successors is duly elected and shall have qualified in accordance with the by-laws; and that as such Treasurer, she has been authorized to receive for the corporation, and to issue in its name receipts for all, subscriptions paid in by the subscribers.

IN WITNESS WHEREOF, we have hereunto set out hands, this 3rd day of June, 1996 at the City of Makati, Philippines.

(Signed)
EDWARD F. McDONNELL

(Signed)
ROBERT COLOMBO

(Signed)
EDWARD FRANCIS McDONNELL, JR.

(Signed) JOSE ESTEBAN III

(Signed)
FLORENTINO M. HERRERA III

Signed in the presences of:

(Signed)

(Signed)

ACKNOWLEDGEMENT

Republic of the Philippines)
City of Makati) S.S.

BEFORE ME, a Notary Public in and for Makati City, Philippines, this 03 Jun 1996 personally appeared:

Name

Res Cert No

Date & Place Issued

EDWARD G. McDONNELL

PP No. 015277047

Oct. 21, 1994 - Washington, D.C. U.S.A.

EDWARD FRANCIS McDONNELL, JR.	120294103	Feb. 13, 1994 – Honofulu, Hawaii
FLORENTINO M. HERRERA III	14258614	March 3, 1996 - Makati
ROBERT COLOMBO	14246055	Feb. 29, 1996 - Makati
JOSE ESTEBAN III	14780797	Jan. 10, 1996 - Angeles City

all known to me and to me known to be the same persons who executed the foregoing Articles of Incorporation and they acknowledged to me that the same is their free and voluntary act and deed.

IN TESTIMONY WHEREOF, I have hereunto set my hand and affixed my notarial seal on the date and at the place first above-written.

(SIGNED)
ANGELITO D. BERNARDINO
NOTARY PUBLIC
UNTIL DECEMBER 31, 1997
PTR NO. 0276227-1-10-36-MAKATI CITY
IBP NO. 407263-1-9-96-RIZAL

Doc. No. 141 Page No. 30; Book No. IV; Series of 1996

"ANNEX D-1"

BY-LAWS

OF

PREMIER WINE AND SPIRITS, INC. Name of Corporation

ARTICLE I

SUBSCRIPTION, ISSUANCE AND TRANSFER OF SHARES

Section 1. Subscriptions — Subscribers to the capital stock of the corporation shall pay to the corporation the subscription value or price of the stock in accordance with the terms and conditions prescribed by the Board of Directors. Unpaid subscriptions shall not earn interest unless determined by the Board of Directors.

Section 2. Certificates — Each stockholder shall be entitled to one or more certificates for such fully paid stock subscription in his name in the books of the corporation. The certificates shall contain the matters required by law and the Articles of Incorporation. They shall be in such form and design as may be determined by the Board of Directors and numbered consecutively. The certificates, which must be issued in consecutive order, shall bear the signature of the President, manually countersigned by the Secretary or Assistant Secretary, and sealed with the corporate seal.

Section 3. Transfer of Shares — Subject to the restrictions, terms and conditions contained in the Articles of Incorporation, shares may be transferred, sold, ceded, assigned or pledged by delivery of the certificates duly indorsed by the stockholder, his attorney-in-fact, or other legally authorized person. The transfer shall be valid and binding on the corporation only upon record thereof in the books of the corporation, cancellation of the

certificate surrendered to the Secretary, and issuance of a new certificate to the transferee.

No shares of stock against which the corporation holds unpaid claim shall be transferable in the books of the corporation.

All certificates surrendered for transfer shall be stamped "Cancelled" on the face thereof, together with the date of cancellation, and attached to the corresponding stub with the certificate book.

Section 4. Lost Certificates — In case any certificate for the capital stock of the corporation is lost, stolen, or destroyed, a new certificate may be issued in lieu thereof in accordance with the procedure prescribed under Section 73 of the Corporation Code.

ARTICLE II

MEETINGS OF STOCKHOLDERS

Section 1. Regular Meetings — The regular meetings of stockholders, for the purpose of electing directors and for the transaction of such business as may properly come before the meeting, shall be held at the principal office on 2nd Tuesday of May

(Date of meeting)

of each year, if a legal holiday, then on the day following.

Section 2. Special Meeting — The special meetings of stock-holders, for any purpose or purposes, may at any time be called by any of the following: (a) Board of Directors, at its own instance, or at the written request of stockholders representing a majority of the outstanding capital stock. b) President.

Section 3. Place of Meeting _ Stockholders' meetings, whether regular or special, shall be held in the principal office of the corporation or at any place designated by the Board of Directors in the city or municipality where the principal office of the corporation is located.

Section 4. Notice of Meeting _ Notices for regular or special meetings of stockholders may be sent by the Secretary by personal delivery or by mail at least two (2) weeks prior to the date of the meeting to each stockholder of record at his last known post office address or by publication in a newspaper of general circulation. The notice shall state the place, date and hour of the meeting, and the

purpose or purposes for which the meeting is called. In case of special meetings, only matters stated in the notice can be the subject of motions or deliberations at

such meeting.

When the meeting of stockholders is adjourned to another time or place, it shall not be necessary to give any notice of the adjourned meeting if the time and place to which the meeting is adjourned are announced at the meeting at which the adjournment is taken. At the reconvened meeting, any business may be transacted that might have been transacted on the original date of the meeting.

Section 5. Quorum _ Unless otherwise provided by law, in all regular or special meeting of stockholders, a majority of the outstanding capital stock must be present or represented in order to constitute a quorum. If no quorum is constituted, the meeting shall be adjourned until the requisite amount of stock shall be present.

Section 6. Conduct of Meeting _ Meeting of the Stockholders shall be presided over by the Chairman of by the Board, or in his absence, the President, or if none of the foregoing is in office and present and acting, by a chairman to be chosen by the stocholders. The Secretary, shall act as Secretary of every meetings, but if not present, the chairman of the meeting shall appoint a secretary of the meeting. The chairman of the meeting may adjourn the meeting from time to time, without notice other than announced at the meeting.

Section 7. Manner of Voting - At all mettings of stockholdesr, a stockholders may vote in person or by proxy executed in writing by the stockholders or his duly authorized attorney-in-fact. Unless otherwise provided in the proxy, it shall be valid only for the meeting at which it has been presented to the secretary.

All proxies must be in the hands of the the secretary before the time set for the meeting. Such proxies filed with the Secretary may be revoked by the stockholders either in an instrument in writing duly presented and recorded with the Secretary, prior to a scheduled meeting or by their personal presence at the meeting.

Section 8. Closing of Transfer Books of Fixing of Record Date - For the purpose of determining the stockholdres entitled to notice of, or to vote at, any meeting of stockholders or any adjournment thereof or to receive payment of any

dividend, or of making a determination of stockholdres for any other proper purpose, the Board of Directors may provide that the stock and transfer books be closed for a started period, but not to exceed, in any case, twenty (20) days. If the stock and transfer books be closed for the purpose of determining stockholdres entitled to notice of, or to vote at, a meeting of stockholders, such books shall be closed for at least ten (10) working days immediately preceeding such meeting. In lieu of closing the stock and transfer books, the Board of Directors may fix in advance a date as the record date shall in no case be more than twenty (20) days prior to the date, on which the particular action requiring such determination of stockholders is to be taken, except in instance where applicable rules and regulations provided otherwise.

ARTICLE III

BOARD OF DIRECTORS

Section 1. Powers of the Board — Unless otherwise provided by law, the corporate powers of the corporation shall be exercised, all business conducted and all property of the corporation controlled and held by the Board of Directors to be elected by and from among the stockholders. Without prejudice to such general powers and such other powers as may be granted by law, the Board of Directors shall have the following express powers:

- a) From time to time, to make and change rules and regulations not inconsistent with these by-laws for the management of the corporation's business and affairs;
- b) To purchase, receive, take or otherwise acquire in any lawful manner, for and in the name of the corporation, any and all properties, rights, interest or privileges, including securities and bonds of other corporations, as the transaction of the business of the corporation may reasonably or necessarily require, for such consideration and upon such terms and conditions as the Board may deem proper or convenient.
- c) To invest the funds of the corporation in another corporation or business or for any other purposes other than those for which the corporation was organized, whenever in the judgement of the board of Directors the interests of the corporation would thereby be promoted, subject to such stockholders' approval as may be required by law;

- d) To incur such indebtedness as the Board may deem necessary and, for such purpose, to make and issue evidence of such indebtedness including, without limitation, notes, deeds of trust, instruments, bonds, debentures, or securities, subject to such stockholder approval as may be required by law, and/or pledge, mortgage, or otherwise encumber all or part of the properties and rights of the corporation;
- e) To guarantee, for and in behalf of the corporation obligations of other corporations or entities in which it has lawful interest;
- f) To make provisions of the discharge of the obligations of the corporation as they mature, including payment for any property, or in stocks, bonds, debentures, or other securities of the corporation lawfully issued for the purpose;
- g) To sell, lease, exchange, assign, transfer or otherwise dispose of any property, real or personal, belonging to the corporation whenever in the Board's judgment, the corporation's interest would thereby be promoted;
- h) To establish pension, retirement, bonus, profit-sharing, or other types of incentives or compensation plans for the employees, including officers and directors of the corporation and to determine the persons to participate in any such plans and the amount of their respective participations;
- i) To prosecute, maintain, defend, compromise or abandon any lawsuit in which the corporation or its officers are either plaintiffs or defendants in connection with the business of the corporation, and likewise, to grant installments for the payments or settlement of whatsoever debts are payment to the corporation;
- j) To delegate, from time to time, any of the powers of the Board which may lawfully be delegated in the course of the current business or businesses of the corporation to any standing or special committee or to any officer or agent and to appoint any persons to be agents of the corporation with such powers (including the power to sub-delegate), and upon such terms, as may be deemed fit;
- k) To implement these by-laws and to act on any matter not covered by these by-laws, provided such matter does not require the approval or consent of the stockholders under any existing law, rules or regulation.

Section 2. Election and Term — The Board of Directors shall be elected during each regular meeting of stockholders and shall hold office for one (1) year and until their successors are elected and englified.

Section 3. Vacancies — Any vacancy occurring in the Board of Directors other than by removal by the stockholders or by expiration of term, may be filled by the vote of at least a majority of the remaining directors, if still constituting a quorum; otherwise, the vacancy must be filled by the stockholders at a regular or at any special meeting of stockholders called for the purpose. A director so elected to fill a vacancy shall be elected only for the unexpired term of his predecessor in office.

Any directorship to be filled by reason of an increase in the number of directors shall be filled only by an election at a regular or at a special meeting of stockholders duly called for the purpose, or in the same meeting authorizing the increase of directors if so stated in the notice of the meeting.

The vacancy resulting from the removal of a director by the stockholders in the manner provided by law may be filled by election at the same meeting of stockholders without further notice, or at any regular or at any special meeting of stockholders called for the purpose, after giving notice as prescribed in this by-laws.

Section 4. Meetings — Regular meetings of the Board of Directors shall be held once every quarter of the year on such dates and at such times and places as the Chairman of the Board, or in his absence, the President, or upon the request of a majority of the directors and shall be held at such places as may be designated in the notice.

Section 5. Notice — Notice of the regular or special meeting of the Board, specifying the date, time and place of the meeting, shall be communicated by the Secretary to each director personally, or by telephone, telex, telegram, or by written or oral message. A director may waive this requirement, either expressly or impliedly.

Section 6. Quorum — A majority of the number of directors as fixed in the Articles of Incorporation shall constitute a quorum for the transaction of corporate business, and every decision of at least a majority of the directors present at a meeting at which there is a quorum shall be valid as a corporate act, except for the election of officers which shall require the vote of a majority of all the members of the Board.

Section 7. Conduct of the Meetings _ Meetings of the Board of Directors shall be presided over by the Chairman of the Board, or in his absence, the President or if none of the foregoing is in office and present and acting, by any other director chosen by the Board. The Secretary, shall act as secretary of every meeting, if not present, the Chairman of the meeting, shall appoint a secretary of the meeting.

Section 8. Compensation — By resolution of the Board, each director, shall receive a reasonable per diem allowance for his attendance at each meeting of the Board. As compensation, the Board shall receive and allocate an amount of not more than ten percent (10%) of the net income before income tax of the corporation during the preceding year. Such compensation shall be determined and apportioned among the directors in such manner as the Board may deem proper, subject to the approval of stock holders representing at least a majority of the outstanding capital stock at a regular or special meeting of the stockholders.

ARTICLE IV

OFFICERS

Section 1. Election/Appointment — Immediately after their election, the Board of Directors shall formally organize by electing the Chairman, the President, one or more Vice-President, the Treasurer, and the Secretary, at said meeting.

The Board may, from time to time, appoint such other officers as it may determine to be necessary or proper.

Any two (2) or more positions may be held concurrently by the same person, except that no one shall act as President and Treasurer or Secretary at the same time.

Section 2. Chairman of the Board — The Chairman of the Board of Directors shall preside at the meetings of the directors and the stockholders. He shall also exercise such powers and perform such duties as the Board of Directors may assign to him.

Section 3 President — The President, who shall be a director, shall be the Chief Executive Officer of the corporation and shall also have administration and direction of the day-to-day business affairs of the corporation. He shall exercise the following functions:

- a) To preside at the meetings of the Board of Directors and of the stockholders in the absence of the Chairman of the Board of Directors;
- b) To initiate and develop corporate objectives and policies and formulate long range projects, plans and programs for the approval of the Board of Directors, including those for executive training, development and compensation;
- c) To have general supervision and management of the business affairs and property of the corporation;
- d) To ensure that the administrative and operational policies of the corporation are carried out under his supervision and control;
- e) Subject to guidelines prescribed by law, to appoint remove, suspend or discipline employees of the corporation, prescribe their duties, and determine their salaries;
- f) To oversee the preparation of the budgets and the statements of accounts of the corporation;
- g) To prepare such statements and reports of the corporation as may be required of him by law;
- h) To represent the corporation at all functions and proceedings;
- i) To execute on behalf of the corporation all contracts, agreements and other instruments affecting the interests of the corporation which require the approval of the Board of Directors, except as otherwise directed by the Board of Directors;

- j) To make reports to the Board of Directors and stock-holders;
 - k) To sign certificates of stock;
- 1) To perform such other duties as are incident to his office or are entrusted to him by the Board of Directors.

The President may assign the exercise or performance of any of the foregoing powers, duties and functions to any other officer(s), subject always to his supervision and control.

Section 4. The Vice-President(s) — If one or more Vice-Presidents are appointed, he/they shall have such powers and shall perform such duties as may from time to time be assigned to him/them by the Board of Directors or by the President.

Section 5. The Secretary — The Secretary must be a resident and a citizen of the Philippines. He shall be the custodian of and shall maintain the corporate books and record and shall be the recorder of the corporation's formal actions and transactions. He shall have the following specific powers and duties:

- a) To record or see to the proper recording of the minutes and transactions of all meetings of the directors and the stockholders and to maintain minute books of such meetings in the form and manner required by law;
- b) To keep or cause to be kept record books showing the details required by law with respect to the stock certificates of the corporation, including ledgers and transfer books showing all shares of the corporation subscribed, issued and transferred;
- c) To keep the corporate seal and affix it to all papers and documents requiring a seal, and to attest by his signature all corporate documents requiring the same;
- d) To attend to the giving and serving of all notices of the corporation required by law or these by-laws to be given;
- e) To certify to such corporate acts, countersign corporate documents or certificates, and make reports or statements as may be required of him by law or by government rules and regulations.
- f) To act as the inspector at the election of directors and, as such, to determine the number of shares of stock outstanding and entitled to vote, the shares of stock represented at the meeting, the existence of a quorum, the validity and effect of proxies, and to re-

ceive votes, ballots or consents, hear and determine all challenges and questions arising in connection with the right to vote, count and tabulate all votes, ballots or consents, determine the result, and do such acts as are proper to conduct the election or vote. The Secretary may assign the exercise or performance of any or all of the foregoing duties, powers and functions to any other person or persons, subject always to his supervision and control.

g) To perform such other duties as are incident to his office or as may be assigned to him by the Board of Directors or the President.

Section 6. The Treasurer — The Treasurer of the corporation shall be its chief fiscal officer and the custodian of its funds, securities and property. The Treasurer shall have the following duties:

- a) To keep full and accurate accounts of receipts and disbursements in the books of the corporation.
- b) To have custody of, and be responsible for, all the funds, securities and bonds of the corporation;
- c) To deposit in the name and to the credit of the corporation, in such bank as may be designated from time to time by the Board of Directors, all the moneys, funds, securities, bonds, and similar valuable effects belonging to the corporation which may come under his control;
- d) To render an annual statements showing the financial condition of the corporation and such other financial reports as the Board of Directors, the Chairman, or the President may, from time to time require;
- e) To prepare such financial reports, statements, cerotifications and other documents which may, from time to time, be reduired by government rules and regulations and to submit the same to the proper government agencies;
- f) To exercise such powers and perform such duties and functions as may be assigned to him by the President.

Section 7. Term of Office – The term of office of all officers shall be for a period of one (1) year and until their successors are duly elected and qualified. Such officers may however be sooner removed for cause.

Section 8. Vacancies - If any position of the officers becomes vacant by reason of death, resignation, disqualification or for any other

cause, the Board of Directors, by majority vote may elect a successor who shall hold office for the unexpired term.

Section 9. Compensation — The by-laws officers shall receive such remuneration as the Board of Directors may determine. All other officers shall receive such remuneration as the Board of Directors may determine upon recommendation of the President. A director shall not be precluded from serving the corporation in any other capacity as an officer, agent or otherwise, and receiving compensation therefor.

ARTICLE V

OFFICES

Section 1. The principal office of the corporation shall be located at the place stated in Article III of the Articles of Incorporation. The corporation may have such other branch offices, either within or outside the Philippines as the Board of Directors may designate or as the business of the corporation may, from time to time, require.

ARTICLE VI

AUDIT OF BOOKS, FISCAL YEAR AND DIVIDENDS

Section 1. External Auditors — At the regular stockholders' meeting, the external auditor or auditors of the corporation for the ensuing year shall be appointed. The external auditor or auditors shall examine, verify and report on the earnings and expenses of the corporation and shall certify the remuneration of the external auditor or auditors as determined by the Board of Directors.

Section 2. Fiscal Year – The fiscal year of the corporation shall begin on the first day of January and end on the last day of December of each year.

Section 3. Dividends — Dividends shall be declared and paid out of the unrestricted retained earnings which shall be payable in cash, property, or stock to all stockholders on the basis of outstanding stock held by them, as often and at such times as the Board of Directors may determine and in accordance with law and applicable rules and regulations.

ARTICLE VII

AMENDMENTS

Section 1. This by-laws may be amended or repealed by the affirmative vote of at least a majority of the Board of Directors and the stockholders representing a majority of the outstanding capital stock at any stockholders' meeting called for that purpose. However, the power to amend, modify, repeal or adopt new by-laws may be delegated to the Board of Directors by the affirmative vote of stockholders representing not less than two-thirds of the outstanding capital stock; provided, however, that any such delegation of powers to the Board of Directors to amend, repeal or adopt new by-laws may be revoked only by the vote of the stockholders representing a majority of the outstanding capital stock at a regular or special meeting.

ARTICLE VIII

SEAL

Section 1. Form and Inscriptions — The corporate seal shall be determined by the Board of Directors.

ARTICLE IX

ADOPTION CLAUSE

	The foregoing by-laws was of the corporation on	•	
	the principal office of the corpo	June 3, 1996	at -
	IN WITNESS WHEREOF	we, the undersigned stockhole	ders
	present at said meeting and voti		
	of said by-laws, have hereunto s		
		% at the City of Makati	Juj
	,		
(Note	2: 1. If filed with Articles of Incorporat		
	2. If filed after incorporation, should and should submit director's certif	be signed by majority of the subscr icate for the adaption of the by-law	
	and should should be core	touse for the daup train of the of the	
7	Thorne	Con Ato	2
CDW	ARD F. McDONNELL	DODERT ON OUR	70
EUW	ARD F. MCDONNELL	ROBERT COLOMBO	
+	12 -11 V	Cho.	
EDMA	RD FRANCIS McDONNELL, JR.	JOBE ESTEBAN III	
LUNA	RET PONOTS MEDONINELL, ST.	JOBE ESTEBAN III	
	Dudo		
FLOR	ENTINO M. HERRERA III		
	•		

"ANNEX D-2"

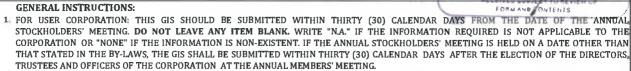
GENERAL INFORMATION SHEET (GIS)

Securities and Alexander Securities of the Secur

FOR THE YEAR 2020

STOCK CORPORATION

GENERAL INSTRUCTIONS:



- 2- IF NO MEETING IS HELD, THE CORPORATION SHALL SUBMIT THE GIS NOT LATER THAN JANUARY 30 OF THE FOLLOWING YEAR. HOWEVER, SHOULD AN ANNUAL STOCKHOLDERS' MEETING BE HELD THEREAFTER, A NEW GIS SHALL BE SUBMITTED/FILED.
- 3. THIS GIS SHALL BE ACCOMPLISHED IN ENGLISH AND CERTIFIED AND SWORN TO BY THE CORPORATE SECRETARY OF THE CORPORATION.
- 4. THE SEC SHOULD BE TIMELY APPRISED OF RELEVANT CHANGES IN THE SUBMITTED INFORMATION AS THEY ARISE. FOR CHANGES RESULTING FROM ACTIONS THAT AROSE BETWEEN THE ANNUAL MEETINGS, THE CORPORATION SHALL SUBMIT AMENDED GIS CONTAINING THE NEW INFORMATION TOGETHER WITH A COVER LETTER SIGNED THE CORPORATE SECRETARY OF THE CORPORATION. THE AMENDED GIS AND COVER LETTER SHALL BE SUBMITTED WITHIN SEVEN (7) DAYS AFTER SUCH CHANGE OCCURED OR BECAME EFFECTIVE.
- 5. SUBMIT FOUR (4) COPIES OF THE GIS TO THE RECEIVING SECTION AT THE SEC MAIN OFFICE, OR TO SEC SATELLITE OFFICES OR EXTENSION OFFICES. ALL COPIES SHALL UNIFORMLY BE ON A4 OR LETTER-SIZED PAPER. THE PAGES OF ALL COPIES SHALL USE ONLY ONE SIDE
- 6. ONLY THE GIS ACCOMPLISHED IN ACCORDANCE WITH THESE INSTRUCTIONS SHALL BE CONSIDERED AS HAVING BEEN FILED.
- THIS GIS MAY BE USED AS EVIDENCE AGAINST THE CORPORATION AND ITS RESPONSIBLE DIRECTORS/OFFICERS FOR ANY VIOLATION OF EXISTING LAWS, RULES AND REGULATIONS

do	PLEASE PRINT LEGIBL	Y ======		0222
CORPORATE NAME: PREMIER WINE	AND SPIRITS, INC.			DATE REGISTERED:
BUSINESS/TRADE NAME:	AND SPIRITS, INC.			FISCAL YEAR END:
SEC REGISTRATION NUMBER:	21.12 01 21.12 0, 21.10			_
1996	600988			December 31st
DATE OF ANNUAL MEETING PER BY-LAWS:				CORPORATE TAX IDENTIFICATION NUMBER (TIN)
2nd Tues	day of May			004-851-242
ACTUAL DATE OF ANNUAL MEETING:				WEBSITE/URL ADDRESS:
Septemb	er 15, 2020			N/A
COMPLETE PRINCIPAL OFFICE ADDRESS:				E-MAIL ADDRESS:
Gate 1, Tabacalera Compound,	900 Romualdez St., Pa	co, Manila		N/A
COMPLETE BUSINESS ADDRESS:				FAX NUMBER:
Gate 1, Tabacalera Compound,	,900 Romualdez St., Pa			(02) 8353-9680
NAME OF EXTERNAL AUDITOR & ITS SIGNING PARTNER:		SEC ACCRE	DITATION NUMBER (if applicab	le): TELEPHONE NUMBER(S):
R.G. Manabat & Company / Gregorio I. Samb	orano, Jr.		1584	(02) 8524-2117 / 8524-2165
PRIMARY PURPOSE/ACTIVITY/INDUSTRY PRESENTLY EN	GAGED IN:	INDUSTR	RY CLASSIFICATION:	GEOGRAPHICAL CODE:
Buying, selling, distributing, marketing on wholesale bas commodities, warehouse and merchan			N/A	N/A
======== INT	ERCOMPANY AFFILIAT	IONS ===		
PARENT COMPANY	SEC REGISTRATIO	N NO.		ADDRESS
Cosco Capital, Inc.	147669		No. 900 Rom	ualdez St., Paco, Manila
SUBSIDIARY/AFFILIATE	SEC REGISTRATIO	N NO.		ADDRESS
N/A	N/A			N/A
			-	
	I transition and a second	un tun ema		
NOTE	: USE ADDITIONAL SHEET	IF NECESSA	ARY	



GENERAL INFORMATION	
STOCK CORPORAT	
======================================	
	/INE AND SPIRITS, INC.
A. Is the Corporation a covered person under the Anti Mon (AMLA), as amended? (Rep. Acts. 9160/9164/10167/103	
Please check the appropriate box:	
1.	
a. Banks	Jewelry dealers in precious metals, who, as a
□ b. Offshore Banking Units	business, trade in precious metals
c. Quasi-Banks	business, trade in precious metais
d. Trust Entities	
e. Non-Stock Savings and Loan Associations	
f. Pawnshops	
g. Foreign Exchage Dealers	5. Jewelry dealers in precious stones, who, as a
h. Money Changers	business, trade in precious stone
i. Remittance Agents	
j. Electronic Money Issuers	
k. Financial Institutions which Under Special Laws are subject to	
Bangko Sentral ng Pilipinas' (BSP) supervision and/or regulation, including their subsidiaries and affiliates.	Company service providers which, as a business,
2.	provide any of the following services to third parties:
a. Insurance Companies	parties.
b. Insurance Agents	a. acting as a formation agent of juridical persons
c. Insurance Brokers	b. acting as (or arranging for another person to act as)
d. Professional Reinsurers	a director or corporate secretary of a company, a
e. Reinsurance Brokers	partner of a partnership, or a similar position in
f. Holding Companies	relation to other juridical persons
g. Holding Company Systems	_
h. Pre-need Companies	🔲 c. providing a registered office, business address or
i. Mutual Benefit Association	accommodation, correspondence or administrative
j. All Other Persons and entities supervised and/or regulated by the	address for a company, a partnership or any other legal person or arrangement
Insurance Commission (IC)	legal person of arrangement
a. Securities Dealers	
b. Securities Brokers	d. acting as (or arranging for another person to act as) a nominee shareholder for another person
c. Securities Salesman	
	7. Persons who provide any of the following services:
d. Investment Houses	a. managing of client money, securities or other assets
 e. Investment Agents and Consultants f. Trading Advisors 	b. management of bank, savings or securities accounts
g. Other entities managing Securities or rendering similar services	D. management of bank, savings of securities accounts
h. Mutual Funds or Open-end Investment Companies	c. organization of contributions for the creation,
i. Close-end Investment Companies	operation or management of companies
j. Common Trust Funds or Issuers and other similar entities	
k. Transfer Companies and other similar entities	d. creation, operation or management of juridical
l. Other entities administering or otherwise dealing in currency,	persons or arrangements, and buying and selling
commodities or financial derivatives based there on	business entities
m. Entities administering of otherwise dealing in valuable objects	8. None of the above
n. Entities administering or otherwise dealing in cash Substitutes and	Describe
other similar monetary instruments or property supervised and/or	nature of Buying, selling, distributing, marketing on
regulated by the Securities and Exchange Commission (SEC)	business: wholesale basis, all kinds of goods,
	commodities, warehouse and merchandise
B. Has the Corporation complied with the requirements on Custor	
(CDD) or Know Your Customer (KYC), record-keeping, and subtuinder the AMLA, as amended, since the last filing of its GIS?	nission of reports C Yes C No
unuel the Avila, as amenueu, since the last ming of its dis?	



STOCK CORPORATION

CORPORATE NA	AME:		P	REMIER WINE	AND SPIRITS, IN	C.		
			CAPITAI	L STRUCTURE				
AUTHORIZED CA	PITAL STOCK							
		TYPE OF SHARES *	NUMBER OF SHARES	PAR/STAT	TED VALUE	AMOUNT (PhP (No. of shares X Par/Sta		
		COMMON	1,500,000	100.00	100.00 150,000,000.0			
		TOTAL	1,500,000		TOTAL P	150,000,000.0	0	
SUBSCRIBED CAP	ITAL							
FILIPINO	NO. OF STOCK- HOLDERS	TYPE OF SHARES *	NUMBER OF SHARES	NUMBER OF SHARES IN THE HANDS OF THE PUBLIC **	PAR/STATED VALUE	AMOUNT (PhP)	% of ownership	
	8	COMMON COMMON	1,500,000	100	0.00	150,000,000.00	100.00%	
		TOTAL	1,500,000	TOTAL	TOTAL P	150,000,000.00	100.00%	
FOREIGN (INDICATE BY NATIONALITY)	NO. OF STOCK- HOLDERS	TYPE OF SHARES *	NUMBER OF SHARES	NUMBER OF SHARES IN THE HANDS OF THE PUBLIC **	PAR/STATED VALUE	AMOUNT (PhP)	% OF OWNERSHIP	
N/A	N/A	N/A	N/A	N,	/A	N/A	N/A	
Percentage of For	reign Equity :	TOTAL	0	TOTAL	TOTAL P SUBSCRIBED P	0.00	0.00%	
PAID-UP CAPIT	AI.			TOTAL	SUBSCRIBED P	150,000,000.00	100.00%	
NO. OF		TYPE OF SHARES *	NUMBER OF SHARES	PAR/STAT	ED VALUE	AMOUNT (PhP)	% of ownership	
	8 COMMON		1,500,000	100	0.00	150,000,000.00	100.00%	
		TOTAL	1,500,000		TOTAL P	150,000,000.00	100.00%	
F O R E I G N (INDICATE BY NATIONALITY)	NO. OF STOCK- HOLDERS	TYPE OF SHARES *	NUMBER OF SHARES	PAR/STAT		AMOUNT (PhP)	% of ownership	
N/A	N/A	N/A	N/A	N,	/A	N/A	N/A	
		TOTAL	0	mom4: new	TOTAL P	0.00	0.00%	
				TOTAL PAID-U	PP	150,000,000.00	100.00%	

NOTE: USE ADDITIONAL SHEET IF NECESSARY



^{*} Common, Preferred or other classification

 $^{^{**}}$ Other than Directors, Officers, Shareholders owning 10% of outstanding shares.

STOCK CORPORATION

PLEASE PRINT LEGIBLY

CORPORATE NAME:	PREMIER WIN	E AND S	SPIRITS,	INC.				
	DI	RECT	ORS /	OFFICI	ERS			
NAME/CURRENT RESIDENTIAL ADDRESS	NATIONALITY	INC'R	BOARD	GENDER	STOCK HOLDER	OFFICER	EXEC. COMM.	TAX IDENTIFICATION NUMBER
1. JOSE PAULINO SANTAMARINA	Filipino	Y	С	F	Y	Chairman and President	N/A	
2. ROBIN DERRICK CO CHUA	Filipino	N	М	М	Y	Managing Director	N/A	
3. SUSAN P. CO	Filipino	N	М	F	Y	Director	N/A	
4. FERDINAND VINCENT P. CO	Filipino	N	М	М	Y	Director	N/A	
5. PAMELA JUSTINE P. CO	Filipino	N	М	F	Y	Director	N/A	
6. CAMILLE CLARISSE P. CO	Filipino	N	М	F	N	Director	N/A	
7. KATRINA MARIE P. CO	Filipino	N	М	F	N	Director	N/A	
8. EVELYN B. BINANITAN	Filipino	N	N	F	N	Treasurer	N/A	
9. MARY S. DEMETILLO	Filipino	N	N	F	N	Chief Finance Officer	N/A	
10. MARICEL B. JOYAG	Filipino	N	N	F	N	Corporate Secretary	N/A	
11. CANDY H. DACANAY-DATUON	Filipino	N	N	F	N	Assistant Corporate Secretary	N/A	
-								
INSTRUCTION								

FOR SEX CDLUMN, PUT "F" FDR FEMALE, "M" FOR MALE.

FOR SEX CDLUMN, PUT "F" FOR FEMALE, "M" FOR MALE.

FOR BDARD COLUMN, PUT "C" FOR CHAIRMAN, "M" FOR MEMBER, "I" FOR INDEPENDENT DIRECTOR.

FOR INC'R COLUMN, PUT "Y" IF AN INCORPORATOR, "N" IF NOT.

FOR STDCKHOLDER COLUMN, PUT "Y" IF A STOCKHOLDER, "N" IF NDT.

FDR OFFICER COLUMN, INDICATE PARTICULAR PDSITION IF AN DFFICER, FROM VP UP INCLUDING THE POSITION OF THE TREASURER,

SECRETARY, COMPLIANCE DFFICER AND/DR ASSOCIATED PERSON.

FOR EXECUTIVE COMMITTEE, INDICATE "C" IF MEMBER OF THE COMPENSATION COMMITTEE; "A" FOR AUDIT COMMITTEE; "N" FOR NOMINATION

GIT STOCK (V. AND ELECTION COMMITTEE. ADDITIONALLY WRITE "C" AFTER SLASH IF CHAIRMAN AND "M" IF MEMBER.



STOCK CORPORATION

=======================================		= PLEASE PRI	NT LEGIBLY ====											
CORPORATE NAME:	PREMIER W	INE AND SPIRIT	ΓS, INC.											
TOTAL NUMBER OF STOCKHOLDERS:	8		NO. OF STOCKHOLDERS WITH 100 OR MORE SHARES I											
FOTAL ASSETS BASED ON LATEST AUDITED FI	NANCIAL STATE	MENTS:	1,756,073,435.00											
	S	TOCKHOLDER'S	INFORMATION											
NAME, NATIONALITY AND CURRENT RESIDENTIAL ADDRESS	ТҮРЕ	NUMBER	AMOUNT (PhP)	% OF OWNER- SHIP	AMOUNT PAID (PhP)	TAX IDENTIFICATION NUMBER								
1 COSCO CAPITAL, INC.	COMMON	1,499,993	149,999,300.00											
FILIPINO	_			100.00%	149,999,300.00									
	TOTAL	1,499,993	149,999,300.00											
2. JOSE PAULINO SANTAMARINA	COMMON	1	100.00											
FILIPINO				0.00%	100.00									
	TOTAL	1	100.00	0.0070	100.00									
a popul priparty co guilla	TOTAL				-									
3. ROBIN DERRICK CO CHUA FILIPINO	COMMON	1	100.00											
Samuel misser memoring				0.00%	100.00									
	TOTAL	1	100.00											
4. SUSAN P. CO	COMMON	1	100.00											
FILIPINO				0.00%	100.00									
	TOTAL	1	100.00											
F PERDINAND WINCENER CO	COMMON	1	100.00											
5. FERDINAND VINCENT P. CO FILIPINO	COMMON	-	100.00											
	B,			0.00%	100.00									
<u> </u>	TOTAL	1	100.00											
6. PAMELA JUSTINE P. CO	COMMON	1	100.00											
FILIPINO				0.00%	100.00									
	TOTAL	1	100.00											
7. CAMILLE CLARISSE P. CO	COMMON	1	100.00											
FILIPINO	COMMON	-	100.00											
Au	8			0.00%	100.00									
	TOTAL	1	100.00											
8. KATRINA MARIE P. CO	COMMON	1	100.00											
FILIPINO				0.00%	100.00									
	TOTAL		100.00											
TOTAL AMOUNT (D CAPITAL		100.00%										
			JNT OF PAID-UP CA		150,0	000,000.00								

INSTRUCTION: SPECIFY THE TOP 20 STOCKHOLDERS AND INDICATE THE REST AS OTHERS

Note: For PDTC Nominee included in the list, please indicate further the beneficial owners owning more than 5% of any class of the company's voting securities. Attach separate sheet, if necessary.

ah of

STOCK CORPORATION

		I DESTRO	E PRINT LEGIBLY	========					
CORPORATE NAME: PREMI	ER WINE AND SP	PIRITS, INC.							
1. INVESTMENT OF CORPORAT			AMOUNT (Ph	ıP)	DATE O	F BOARD RESOLUTION			
FUNDS IN ANOTHER CORPO	RATION								
1.1 STOCKS			N/A			N/A			
1.2 BONDS/COMMERCIAL by Private Corporation			N/A			N/A			
1.3 LOANS/ CREDITS/ ADV			N/A			N/A			
1.4 GOVERNMENT TREASU	RY BILLS		N/A			N/A			
1.5 OTHERS			N/A			N/A			
2. INVESTMENT OF CORPORAT SECONDARY PURPOSES (PLI		I IVITIES UN		DATE OF BO RESOLUTI		DATE OF STOCKHOLDERS RATIFICATION			
	N/A			N/A		N/A			
3. TREASURY SHARES				NO. OF SHA	ARES	% AS TO THE TOTA NO. OF SHARES ISSUI			
4. UNRESTRICTED/UNAPPROF	DIATED DETAIN	ED EARNIN	ICS AS OF FND OF	LAST FISCAL VI	FAR · 774 40	13 259.00			
5. DIVIDENDS DECLARED DUR				111011111111		55,257.00			
TYPE OF DIV				OUNT (PhP)		DATE DECLARED			
5.1 CASH		_	231	5,759,865.00		December 31, 2019			
		_	25.	N/A		N/A			
5.2 STOCK					N/A				
5.3 PROPERTY		TOTAL		N/A P		N/A			
ADDITIONAL CHARECICCUE		TOTAL		Р					
5. ADDITIONAL SHARES ISSUE					AMON	arm			
DATE		SHARES		AMOU					
N/A	N	I/A			N/A				
SECONDARY LICENSE/REGISTR		CAND OTH				IC			
NAME OF AGENCY:	SEC		BS	r	-	I C			
TYPE OF JICENSE/REGN.	N/A		N/	A		N/A			
DATE ISSUED:	N/A		N/	'A		N/A			
DATE STARTED OPERATIONS:	N/A		N/	Α		N/A			
TOTAL ANNUAL COMPEN DIRECTORS DURING THE PRE YEAR (in PhP)		TOTAL	VO. OF OFFICERS	TOTAL NO. O		TOTAL MANPOWER COMPLEMENT			
1			48	52		100			

NOTE: USE ADDITIONAL SHEET IF NECESSARY

Page 6

I, MARICEL B. JOYAG Corporate Secretary of PREMIER WINE AND SPIRITS, INC. declare under penalty of perjury that all matters set forth in this GIS have been made in good faith, duly verified by me and to the best of my knowledge and belief are true and correct.

I hereby attest that all the information in this GIS are being submitted in compliance with the rules and regulations of the Securities and Exchange Commission (SEC) the collection, processing, storage and sharing of said information being necessary to carry out the functions of public authority for the performance of the constitutionally and statutorily mandated functions of the SEC as a regulatory agency.

I further attest that I have been authorized by the Board of Directors/Trustees to file this GIS with the SEC.

I understand that the Commission may place the corporation under delinquent status for failure to submit the reportorial requirements three (3) times, consecutively or intermittently, within a period of five (5) years (Section 177, RA No. 11232).

Done this _____ day of September 2020 in the City of Manila.

MARICEL B. JOYAG Corporate Secretary

Doc. No. 292
Page No. 60
Book No. 24
Series of 2020.

CHERRIE LYAVE TAYR, POREZA Notary Public for the City of Manula Commission No. 7029-079 until Dec 31, 2021 Koll. Ao. 58325

BP Lifetime Member No. 09093 PTR No. 9120218/01-02-2020/Mla. MCLE Compliance No. VI-0022488/04-16-19 No. 900 Romualdez St., Paco, Manila

Page 7

GIS_STOCK(V.2019)

BENEFICIAL OWNERSHIP DECLARATION

SEC REGISTRATION NUMBER: CORPORATE NAME:

Instructions:

- 1. Identify the Beneficial Owner/s of the corporation as described in the Categories of Beneficial Ownership in items A to I below. List down as many as you can identify. You may use an additional sheet if necessary.
- 2. Fill in the required information on the beneficial owner in the fields provided for.
- 3. In the "Category of Beneficial Ownership" column, indicate the letter(s) corresponding thereto. In the event that the person identified as beneficial owner falls under several categories, indicate all the letters corresponding to such categories.
- 4. If the category is under letter "I", indicate the position held (i.e., Director/Trustee, President, Chief Executive Officer, Chief Operating Officer, Chief Financial Officer, etc.).
- 5. Do not leave any item blank. Write "N/A" if the information required is not applicable or "NONE" if non-existent.

"Beneficial Owner" refers to any natural person(s) who ultimately own(s) or control(s) or exercise(s) ultimate effective control over the corporation. This definition covers the natural person(s) who actually own or control the corporation as distinguished from the legal owners. Such beneficial ownership may be determined on the basis of the following:

Category

Description

- A Natural person(s) owning, directly or indirectly or through a chain of ownership, at least twenty-five percent (25%) of the voting rights, voting shares or capital of the reporting corporation.

 Natural person(s) who exercise control over the reporting corporation, alone or together with others, through
- B any contract, understanding, relationship, intermediary or tiered entity.
- Natural person(s) having the ability to elect a majority of the board of directors/trustees, or any similar body, of the corporation.
- Natural person(s) having the ability to exert a dominant influence over the management or policies of the corporation.
- Natural person(s) whose directions, instructions, or wishes in conducting the affairs of the corporation are carried out by majority of the members of the board of directors of such corporation who are accustomed or under an obligation to act in accordance with such person's directions, instructions or wishes.
- F Natural person(s) acting as stewards of the properties of corporations, where such properties are under the care or administration of said natural person(s).
- Natural person(s) who actually own or control the reporting corporation through nominee shareholders or nominee directors acting for or on behalf of such natural persons.
- H Natural person(s) ultimately owning or controlling or exercising ultimate effective control over the corporation through other means not falling under any of the foregoing categories.
- Natural person(s) exercising control through positions held within a corporation (i.e., responsible for strategic decisions that fundamentally affect the business practices or general direction of the corporation such as the members of the board of directors or trustees or similar body within the corporation; or exercising executive control over the daily or regular affairs of the corporation through a senior management position). This category is only applicable in exceptional cases where no natural person is identifiable who ultimately owns or exerts control over the corporation, the reporting corporation having exhausted all reasonable means of identification and provided there are no grounds for suspicion.

COMPLETE NAME (Surname, Given Name, Middle Name, Name Extension (i.e., Jr., Sr., III)	SPECIFIC RESIDENTIAL ADDRESS	NATIONALITY	DATE OF BIRTH	TAX IDENTIFICATION NO.	% OF OWNERSHIP ¹ / % OF VOTING RIGHTS ²	TYPE OF BENEFICIAL OWNER ³ Direct (D) or Indirect (I)	CATEGORY OF BENEFICIAL OWNERSHIP

Note: This page is not for uploading on the SEC IView.

and the

For Stock Corporations.

² For Non-Stock Corporations.

³ For Stock Corporations.

"ANNEX D-3"

COVER SHEET

For

AUDITED FINANCIAL STATEMENTS

																		SEC Registration Number											
																			Α	1	9	9	6	0	0	9	8	8	
1			N'						_						_							_							Г
1	R	E	M	1	E	R		W	1	N	E	-	A	N	D		S	Р	1	R	1	T	S	,		1	N	С	L
	Α		W	h	0	1	ı	У	-	0	W	n	е	d		S	u	b	s	i	d	i	а	r	У		0	f	
	0	s	c	0		С	а	р	1	t	а	1	,		1	n	С)										
PR	INC	CIP	AL	OFI	FIC	E (No.	15	tree	t/E	Bara	nga	y/	City	/ T	owr	/P	rovi	nce)									L
3	а	t	е		1			Т	а	b	а	c	a	1	е	r	а		С	0	m	р	0	u	n	d			
9	0	0		D			R	0	m	u	а	1	d	е	z		S	t	r	е	е	t							
	а	С	0	1		М	а	n	i	1	а																		
					Typ F	_											epo		N	Se	con	dary	Lice	nse	Тур	e, if	Appl	licat) l e
,	С	omj	any	's e	mail	Add	ires	6		(om	pany	/'s T	elep	hon	e Nu	ımbı	or/s					Mol	oile	Num	ber			
	N/A 524 - 2117													_		N	/A												
		N	o, of	Sto	ckh	olde	rs				Anr	านสโ	Mee	ting	(Mc	onth	/ Da	у)			F	laca	ıl Ye	ar (Mon	th / !	Day)		
	8 09/10												December 31																
									C	ON	TA	СТ	PEF	RSC	N I	NF	ORI	ran	rioi	N									
		lam	e of	Con	itac	t Po	The		igna	ted c	onta	_			<i>57</i> b		Offic				orat		er/s		M	obile	e Nu	mbe	er
Mary Demetillo								N/A								524 - 2117 N/A													
-										CO	NT	AC'	T PI	ERS	ON	's /	ADD	RE	SS			144			_				
		_					_		_				_								-			_				-	_

Note 1: In case of death, resignation or cessation of office of the officer designated as contact person, such incident shall be reported to the Commission within thirty (30) calendar days from the occurrence thereof with information and complete contact details of the new contact person designated.

^{2:} All Boxes must be properly and completely filled up. Fallure to do so shall cause the datay in updating the corporation's records with the Commission and/or non-receipt of Notice of Delicioncies. Purther, non-receipt of Notice of Delicioncies shall not excuse the corporation from Inhibity for its deficiencies.



STATEMENT OF MANAGEMENT'S RESPONSIBILITY FOR FINANCIAL STATEMENTS

The management of Premier Wine and Spirits, Inc. (the "Company"), is responsible for the preparation and fair presentation of the financial statements including the schedules attached therein, as at and for the years ended December 31, 2019 and 2018, in accordance with the prescribed financial reporting framework indicated therein, and for such internal control as management determines is necessary to enable the preparation of financial statements that are free form material misstatement, whether due to fraud or error.

In preparing the financial statements, management is responsible for assessing the Company's ability to continue as a going concern, disclosing, as applicable matters related to going concern and using the going concern basis of accounting unless management either intends to liquidate the Company or to cease operations, or has no realistic alternative but to do so.

The Board of Directors is responsible for overseeing the Company's financial reporting process.

The Board of Directors reviews and approves the financial statements including the schedules attached therein, and submits the same to the stockholders.

(a) R.G. Manabat & Co., the independent auditor appointed by the stockholders, has audited the financial statements of the company in accordance with Philippine Standards on Auditing, and in its report to the stockholders, has expressed its opinion on the fairness of presentation upon completion of such audit.

JOSE PAULINO SANTAMARINA Chairman of the Board/President

ROBIN PERRICK CO CHUA

Managing Director

EYELYN B. BINANITAN

Treasurer

Signed this 19th day of November 2020



PREMIER WINE AND SPIRITS, INC.

(A Wholly-owned Subsidiary of Cosco Capital, Inc.)

FINANCIAL STATEMENTS
December 31, 2019 and 2018

With Independent Auditors' Report



R.G. Manabat & Co. The KPMG Center, 9/F 6787 Ayala Avenue, Makati City

Philippines 1226

Telephone

+63 (2) 8885 7000

Fax Internet +63 (2) 8894 1985

www.home.kpmg/ph

Email

ph-inquiry@kpmg.com

REPORT OF INDEPENDENT AUDITORS

The Board of Directors and Stockholders Premier Wine and Spirits, Inc. Gate 1, Tabacalera Compound 900 D. Romualdez Street Paco, Manila

Report on the Audit of the Financial Statements

Opinion

We have audited the financial statements of Premier Wine and Spirits. Inc. (the "Company"), a wholly-owned subsidiary of Cosco Capital, Inc., which comprise the statements of financial position as at December 31, 2019 and 2018, and the statements of comprehensive income, statements of changes in equity and statements of cash flows for the years then ended, and notes, comprising significant accounting policies and other explanatory information.

In our opinion, the accompanying financial statements present fairly, in all material respects, the financial position of the Company as at December 31, 2019 and 2018, and its financial performance and its cash flows for the years then ended in accordance with Philippine Financial Reporting Standards (PFRS).

Basis for Opinion

We conducted our audits in accordance with Philippine Standards on Auditing (PSA). Our responsibilities under those standards are further described in the Auditors' Responsibilities for the Audits of the Financial Statements section of our report. We are independent of the Company in accordance with the Code of Ethics for Professional Accountants in the Philippines (Code of Ethics) together with the ethical requirements that are relevant to our audits of the financial statements in the Philippines, and we have fulfilled our other ethical responsibilities in accordance with these requirements and the Code of Ethics. We believe that the audit evidence we have obtained is sufficient and appropriate to provide a basis for our opinion.

Firm Regulatory Registration & Accreditation. PRC-BCA Registration No. 0003, valid until November 21, 2023 SEC Accreditation No. 0003-SEC, Group A ivalid for five (5) years covering the audit of 2020 to 2024 financial statements (2019 financial statements are covered by SEC Accreditation No. 0004-FR-5) IC Accreditation No. 0003-IC. Group A, valio for five (5) years covering the audit of 2020 to 2024 financial statements (2019 financial statements are covered by IC Circular Letter (CL) No. 2019-39. Transition clause) BSP Accreditation No. 0003-BSP. Group A. valid for five (5) years covering the audit of 2020 to 2024 financial statements (2019 financial statements are inverse by BSP Monetary Board Resolution No. 2161, Transition clause)

KPMG

Responsibilities of Management and the Board of Directors for the Financial Statements

Management is responsible for the preparation and fair presentation of the financial statements in accordance with PFRS, and for such internal control as management determines is necessary to enable the preparation of financial statements that are free from material misstatement, whether due to fraud or error.

In preparing the financial statements, management is responsible for assessing the Company's ability to continue as a going concern, disclosing, as applicable, matters related to going concern and using the going concern basis of accounting unless management either intends to liquidate the Company or to cease operations, or has no realistic alternative but to do so.

The Board of Directors is responsible for overseeing the Company's financial reporting process.

Auditors' Responsibilities for the Audits of the Financial Statements

Our objectives are to obtain reasonable assurance about whether the financial statements as a whole are free from material misstatement, whether due to fraud or error, and to issue an auditors' report that includes our opinion. Reasonable assurance is a high level of assurance, but is not a guarantee that an audit conducted in accordance with PSA will always detect a material misstatement when it exists. Misstatements can arise from fraud or error and are considered material if, individually or in the aggregate, they could reasonably be expected to influence the economic decisions of users taken on the basis of these financial statements.

As part of an audit in accordance with PSA, we exercise professional judgment and maintain professional skepticism throughout the audits. We also:

- Identify and assess the risks of material misstatement of the financial statements, whether due to fraud or error, design and perform audit procedures responsive to those risks, and obtain audit evidence that is sufficient and appropriate to provide a basis for our opinion. The risk of not detecting a material misstatement resulting from fraud is higher than for one resulting from error, as fraud may involve collusion, forgery, intentional omissions, misrepresentations, or the override of internal control.
- Obtain an understanding of internal control relevant to the audits in order to design audit procedures that are appropriate in the circumstances, but not for the purpose of expressing an opinion on the effectiveness of the Company's internal control.
- Evaluate the appropriateness of accounting policies used and the reasonableness of accounting estimates and related disclosures, made by management.
- Conclude on the appropriateness of management's use of the gong concern basis of accounting and, based on the audit evidence obtained, whether a material uncertainty exists related to events or conditions that may cast significant doubt on the Company's ability to continue as a going concern. If we conclude that a material uncertainty exists, we are required to draw attention in our auditors' report to the related disclosures in the financial statements or, if such disclosures are inadequate, to modify our opinion. Our conclusions are based on the audit evidence obtained up to the date of our auditors' report. However, future events or conditions may cause the Company to cease to continue as a going concern.

KPMG

Evaluate the overall presentation, structure and content of the financial statements, including the disclosures, and whether the financial statements represent the underlying transactions and events in a manner that achieves fair presentation.

We communicate with the Board of Directors regarding, among other matters, the planned scope and timing of the audits and significant audit findings, including any significant deficiencies in internal control that we identify during our audits.

Report on the Supplementary Information Required Under Revenue Regulations No. 15-2010 of the Bureau of Internal Revenue

Our audits were conducted for the purpose of forming an opinion on the basic financial statements taken as a whole. The supplementary information in Note 26 to financial statements is presented for purposes of filing with the Bureau of Internal Revenue and is not a required part of the basic financial statements. Such supplementary information is the responsibility of management. The supplementary information has been subjected to the auditing procedures applied in our audits of the basic financial statements. In our opinion, the supplementary information is fairly stated in all material respects in relation to the basic financial statements taken as a whole.

R.G. MANABAT & CO.

GREGORIO I. SAMBRANO, JR.

Partner

CPA License No. 088825

SEC Accreditation No. 1548-AR-1, Group A, valid until December 17, 2021

Tax Identification No. 152-885-329

BIR Accreditation No. 08-001987-36-2018

Issued September 20, 2018; valid until September 19, 2021

PTR No. MKT 8116783

Issued January 2, 2020 at Makati City

December 18, 2020 Makati City, Metro Manila





R.G. Manabat & Co. The KPMG Center, 9/F 6787 Ayala Avenue, Makati City

Philippines 1226

Telephone

+63 (2) 8885 7000

Fax

+63 (2) 8894 1985

Internet Email www.home.kpmg/ph ph-inquiry@kpmg.com

REPORT OF INDEPENDENT AUDITORS
TO ACCOMPANY FINANCIAL STATEMENTS FOR FILING
WITH THE SECURITIES AND EXCHANGE COMMISSION

The Board of Directors and Stockholders Premier Wine and Spirits, Inc. Gate 1, Tabacalera Compound 900 D. Romualdez Street Paco. Manila

We have audited the accompanying financial statements of Premier Wine and Spirits, Inc. (the "Company"), a wholly-owned subsidiary of Cosco Capital, Inc., as at and for the year ended December 31, 2019, on which we have rendered our report dated December 18, 2020.

In compliance with the Revised Securities Regulation Code Rule 68, we are stating that the said Company has one (1) stockholder owning one hundred (100) or more shares.

R.G. MANABAT & CO.

Partner

CPA License No. 088825

SEC Accreditation No. 1548-AR-1, Group A, valid until December 17, 2021

Tax Identification No. 152-885-329

BIR Accreditation No. 08-001987-36-2018

Issued September 20, 2018; valid until September 19, 2021

PTR No. MKT 8116783

Issued January 2, 2020 at Makati City

December 18, 2020 Makati City, Metro Manila

Firm Regulatory Registration & Accreditation:
PRC-BOA Registration No. 0003, valid until November 21, 2023
SEC Accreditation No. 0003-SEC, Group A, valid for five (5) years covering the audit of 2020 to 2024
financial statements (2019 financial statements are covered by SEC Accreditation No. 0004-FR-5)
IC Accreditation No. 0003-IC, Group A, valid for five (5) years covering the audit of 2020 to 2024
financial statements (2019 financial statements are covered by IC Circular Letter (CL) No. 2019-39, Transition clause)
BSP Accreditation No. 0003-BSP, Group A, valid for five (5) years covering the audit of 2020 to 2024
financial statements (2019 financial statements are covered by BSP Monetary Board Resolution No. 2181, Transition clause)

PREMIER WINE AND SPIRITS, INC. (A Wholly-owned Subsidiary of Cosco Capital, Inc.) STATEMENTS OF FINANCIAL POSITION

SIAIEN	IENIS	OF FINANCIAL	L POSITION	
V		Dec	cember 31	January
FE 1 2 9 2021 ((7)			2018	20
			(As restated -	(As restate
111	Note	2019	see Note 24)	see Note
ASSETS				
Current Assets				
Cash	5	P229,950,511	P130,920,946	P73,939,7
Trade and other receivables -	_	,	. ,,,,,,,,,,,,,,,,,,,,,,,,,,,,,,,,,,,,,	. , 5,555,
net	6, 21	498,147,551	796,755,289	761,984,3
Inventories	7, 15	599,727,310	564,920,108	694,796,5
Prepaid expenses and other				
current assets	8	247,347,287	374,741,173	67,150,1
Total Current Assets		1,575,172,659	1,867,337,516	1,597,870,7
Noncurrent Assets				
Property and equipment - net	9	6,540,902	7,772,298	3,478,9
Right-of-use assets - net	19	4,851,092	14,626,093	16,973,9
Deferred income tax assets - net	20	3,705,373	3,920,025	6,207,5
Investment in an associate	10	118,193,553		
Refundable deposits	19, 21	3,203,153	2,807,854	2,322,1
Total Noncurrent Assets		136,494,073	29,126,270	28,982,6
		P1,711,666,732	P1,896,463,786	P1,626,853,3
Trade and other payables Due to related parties Loan payable	11, 12 12, 23 13, 23	P148,974,105 192,851,618 313,000,000	P217,298,198 297,700,000 357,000,000	P284,379,6 297,700,0 50,000,0
Dividends payable Lease liabilities - current portion	14 19, 23	100,000,000 5,424,764	100,000,000	100,000,0 8,520,8
Income tax payable	19, 23	212,594	5,626,712	24,366,4
Total Current Liabilities		760,463,081	988,457,928	764,966,9
Noncurrent Liabilities		700,400,001	300,407,320	704,000,0
Lease liabilities - net of current portion	19, 23	1,268,352	6,693,116	11,547,8
Retirement benefits liability	18, 23	9,203,625	6,562,556	14,233,9
Total Noncurrent Liabilities	- 10	10,471,977	13,255,672	25,781,8
Total Liabilities		770,935,058	1,001,713,600	790,748,8
Equity		1	1	
Capital stock- P100 par value:		1,00	4	
Authorized, issued and		450 000 000	450,000,000	450 000 0
outstanding - 1,500,000 shares	5 14	150,000,000	150,000,000	150,000,0
Additional paid-in capital	4.4	1,500,000	1,500,000	1,500,0
Retained earnings	14	784,310,918	737,271,779	684,939,4
A communicated reseases and a section			5,978,407	(334,8
		/ 020 7EC		
on retirement benefits	-	4,920,756		
Accumulated remeasurements on retirement benefits Total Equity		4,920,756 940,731,674 P1,711,666,732	894,750,186 P1,896,463,786	836,104,59 P1,626,853,39

PREMIER WINE AND SPIRITS, INC. (A Wholly-owned Subsidiary of Cosco Capital, Inc.) STATEMENTS OF COMPREHENSIVE INCOME

		Years End	ed December 31
	Note	2019	2018 (As restated - see Note 24)
NET SALES	12	P1,603,043,627	P2,368,580,890
COST OF GOODS SOLD	15	1,348,453,996	2,011,404,563
GROSS PROFIT		254,589,631	357,176,327
OPERATING EXPENSES	16	158,406,307	269,225,046
INCOME FROM OPERATIONS		96,183,324	87,951,281
SHARE IN NET LOSS ON INVESTMENT IN AN ASSOCIATE	10	(8,762,851)	4
OTHER CHARGES - Net	17	(20,573,757)	(21,425,662)
INCOME BEFORE INCOME TAX		66,846,716	66,525,619
PROVISION FOR INCOME TAX	20	19,807,577	14,193,293
NET INCOME		47,039,139	52,332,326
OTHER COMPREHENSIVE INCOME			
Item that will never be reclassified to profit or loss in subsequent periods Remeasurement gain (loss) on retirement			
benefits	18	(1,510,929)	9,018,955
Deferred income tax benefit (expense)	20	453,278	(2,705,687)
		(1,057,651)	6,313,268
TOTAL COMPREHENSIVE INCOME		P45,981,488	P58,645,594

See Notes to Financial Statements.



PREMIER WINE AND SPIRITS, INC. (A Wholly-owned Subsidiary of Cosco Capital, Inc.) STATEMENTS OF CHANGES IN EQUITY FOR THE YEARS ENDED DECEMBER 31, 2019 AND 2018

	Note	Capital Stock	Additional Paid-in Capital	Accumulated Remeasurements on Retirement Benefits	Retained Earnings (Note 14)	Total
Balances at January 1, 2018, as previously reported Restatements	24	P150,000,000	P1,500,000 -	(P334,861) -	P685,472,457 _(533,004)	P836,637,596 (533,004)
Balances at January 1, 2018, as restated		150,000,000	1,500,000	(334,861)	684,939,453	836,104,592
Net income for the year, as restated Other comprehensive income for the year		- 2	-	6,313,268	52,332,326 -	52,332,326 6,313,268
Total comprehensive income for the year, as restated			-	6,313,268	52,332,326	58,645,594
Balances at December 31, 2018, as restated		150,000,000	1,500,000	5,978,407	737,271,779	894,750,186
Net income for the year Other comprehensive loss for the year		-		- (1,057,651)	47,039,139 -	47,039,139 (1,057,651)
Total comprehensive income (loss) for the year			~	(1,057,651)	47,039,139	45,981,488
Balances at December 31, 2019		P150,000,000	P1,500,000	P4,920,756	P784,310,918	P940,731,674

See Notes to Financial Statements.

PREMIER WINE AND SPIRITS, INC. (A Wholly-owned Subsidiary of Cosco Capital, Inc.) STATEMENTS OF CASH FLOWS

			0040
			2018 - As restated)
	Note	2019	Note 24
CASH FLOWS FROM OPERATING			
ACTIVITIES			
Income before income tax		P66,846,716	P66,525,619
Adjustments for:			
· ·	3, 17, 19	24,951,433	20,337,987
·	9, 16, 19	12,820,052	12,434,257
Share in net loss on investment in an			
associate	10	8,762,851	
Unrealized foreign exchange loss (gain)	17, 21	(1,315,329)	983,228
Interest incomé	5, 17	(1,398,227)	(354,578
Retirement benefits costs	18	1,130,140	1,347,526
Provision for probable losses	11, 16		8,153,093
Operating income before working capital chan-		111,797,636	109,427,132
Decrease (increase) in:			
Trade and other receivables - net		298,607,738	(34,770,964
Inventories		(34,807,202)	129,876,452
Prepaid expenses and other current assets		127,393,886	(307,590,998
Refundable deposits		(395,299)	(485,734
Increase in trade and other payables		(63,693,165)	(79,533,412
Cash generated from (used in) operations		438,903,594	(183,077,524
Interest paid		(28,267,032)	(17,022,388
Income taxes paid		(24,553,765)	(33,351,153
Interest received	5, 17	1,398,227	354,578
Net cash from (used in) operating activities		387,481,024	(233,096,487
CASH FLOWS FROM INVESTING			
ACTIVITIES			
Acquisition of shares of stock of an associate	10	(126,956,404)	
Additions to property and equipment	9	(1,813,655)	(7,274,121
Cash used in investing activities		(128,770,059)	(7,274,121
CASH FLOWS FROM FINANCING			
ACTIVITIES			
Payments of:			
Loan payable	13, 23	(170,000,000)	(130,000,000
Advances from related parties	12, 23	(104,848,382)	_
Lease liabilities	19, 23	(10,833,018)	(9,648,177
Proceeds from availment of loan payable	13, 23	126,000,000	437,000,000
Net cash from (used in) financing activities		(159,681,400)	297,351,823
NET INCREASE IN CASH		99,029,565	56,981,215
CASH AT BEGINNING OF YEAR		130,920,946	73,939,731
CASH AT END OF YEAR	5	P229,950,511	P130,920,946

PREMIER WINE AND SPIRITS, INC. (A Wholly-owned Subsidiary of Cosco Capital, Inc.)

NOTES TO FINANCIAL STATEMENTS

1. Reporting Entity

Premier Wine and Spirits, Inc. (the "Company") was incorporated and registered with the Philippine Securities and Exchange Commission (SEC) on June 19, 1996. The Company's primary purpose is to engage in the business of buying, selling, distribution and marketing on a wholesale basis, any and all kinds of beverages, spirits and liquors and to deal in any materials, articles or things required in connection with or incidental to the importation, exportation, manufacturing, marketing or distribution of such products.

The Company is a wholly-owned subsidiary of Cosco Capital, Inc. ("CosCo" or "Parent Company"), a company incorporated in the Philippines. CosCo's shares of stock are listed for trading at the Philippine Stock Exchange (PSE).

The Company's registered office address is at Gate 1, Tabacalera Compound, 900 D. Romualdez Street, Paco, Manila.

2. Basis of Preparation

Statement of Compliance

The financial statements have been prepared in accordance with Philippine Financial Reporting Standards (PFRS). PFRS are based on International Financial Reporting Standards (IFRS) issued by the International Accounting Standards Board (IASB). PFRS which are issued by the Philippine Financial Reporting Standards Council (FRSC), consist of PFRS, Philippine Accounting Standards (PAS), and Philippine Interpretations based on the International Financial Reporting Interpretations Committee (IFRIC) interpretations.

Basis of Measurement

The financial statements have been prepared on the historical cost basis of accounting except for retirement benefits liability which is measured at the present value of the defined benefits obligation.

Functional and Presentation Currency

The financial statements are measured using the currency of the primary economic environment in which the Company operates. The financial statements are presented in Philippine Peso, which is also the Company's functional currency. All amounts are rounded to the nearest Peso, except when otherwise indicated.

Authorization for Issuance of the Financial Statements

The accompanying financial statements of the Company as at and for the years ended December 31, 2019 and 2018 were approved and authorized for issue by the Board of Directors (BOD) on November 9, 2020.

3. Summary of Significant Accounting Policies

The accounting policies set out below have been applied consistently to all years presented in these financial statements, except for the changes in accounting policies as explained below.

Adoption of New Standards and Amendments to Standards

The Company has adopted the following new standards and amendments to standards starting January 1, 2019 and accordingly, changed its accounting policies. Except as otherwise indicated, the adoption of these standards did not have any significant impact on the Company's financial statements. These are as follows:

PFRS 16, Leases, supersedes PAS 17, Leases, and the related Philippine Interpretations. The new standard introduces a single lease accounting model for lessees under which all major leases are recognized on-balance sheet, removing the lease classification test. Lease accounting for lessors essentially remains unchanged except for a number of details including the application of the new lease definition, new sale-and-leaseback guidance, new sub-lease guidance and new disclosure requirements.

Practical expedients and targeted reliefs were introduced including an optional lessee exemption for short-term leases (leases with a term of 12 months or less) and low-value items, as well as the permission of portfolio-level accounting instead of applying the requirements to individual leases. New estimates and judgmental thresholds that affect the identification, classification and measurement of lease transactions, as well as requirements to reassess certain key estimates and judgments at each reporting date were introduced.

The Company applied PFRS 16 using the retrospective approach, under which the cumulative effect of initial application is recognized in retained earnings as at January 1, 2018. Accordingly, the comparative information presented, as at and for the year ended December 31, 2018, is restated.

Impact on Financial Statements

In transition to PFRS 16 on January 1, 2019 using the retrospective approach, the Company recognized right-of-use assets and lease liabilities on the commencement date of the lease agreement. Consequently, the cumulative effect of the transition was recognized on January 1, 2018. The impact on transition as at January 1, 2018 is presented in notes for prior period restatement (see Note 24).

As at January 1, 2018, the Company recognized right-of-use assets and lease liabilities amounting to P16,973,987 and P20,068,702, respectively. As at December 31, 2019 and 2018, the carrying amounts of the right-of-use assets and lease liabilities are as follows:

X	Note	2019	2018
Right-of-use assets	19	P4,851,092	P14,626,093
Lease liabilities	19	6,693,116	17,526,134

When measuring lease liabilities, the Company discounted lease payments using its incremental borrowing rate as of date of lease commencement date. The weighted average rate applied is 4.74%.

The Company has also adopted the following amendments to standards and interpretations which did not have any significant impact on the Company's financial statements.

- Philippine Interpretation IFRIC-23, Uncertainty over Income Tax Treatments
- PFRS 9, Financial Instruments Prepayment Features with Negative Compensation (Amendments)
- PAS 19, Employee Benefits Plan Amendment, Curtailment or Settlement (Amendments)
- Annual Improvements to PFRS Standards 2015-2017 Cycle various standards

Financial Instruments

Date of Recognition

The Company recognizes a financial asset or a financial liability in the statement of financial position when it becomes a party to the contractual provisions of the instrument. Purchases and sales of financial assets that require delivery of assets within the time frame established by regulation or convention in the marketplace are recognized on the settlement date.

Initial Recognition of Financial Instruments

Financial instruments are recognized initially at fair value. The initial measurement of financial instruments, except for those financial assets and financial liabilities at FVTPL, includes transaction costs. A trade receivable without a significant financing component is initially measured at the transaction price.

Classification and Measurement of Financial Instruments

On initial recognition, the Company classifies its financial assets in the following categories: measured at amortized cost, financial assets at FVTPL and financial assets at FVOCI. The classification depends on the business model for managing the financial assets and the contractual terms of its cash flows.

The Company classifies its financial liabilities as either financial liabilities at amortized cost or financial liabilities at FVTPL. The Company classifies all financial liabilities at amortized cost, except for: (a) financial liabilities designated by the Company at initial recognition as at FVTPL, when doing so results in more relevant information; (b) financial liabilities that arise when the transfer of a financial asset does not qualify for derecognition or when the continuing involvement approach applies; (c) contingent consideration recognized by the Company in a business combination which shall subsequently be measured at fair value with changes recognized in profit or loss; and (d) financial guarantee contracts and commitments to provide a loan at a below market interest rate which are initially measured at fair value and subsequently at higher of amortized amount and amount of loss allowance.

Business Model Assessment

The Company makes an assessment of the objective of the business model in which a financial asset is held at a portfolio level because this best reflects the way the business is managed and information is provided to management. The information considered includes: (a) the stated policies and objectives for the portfolio and the operation of those policies in practice. These include whether the management's strategy focuses on earning contractual interest income, maintaining a particular interest rate profile, matching the duration of the financial assets to the duration of any related liabilities or expected cash outflows or realizing cash flows through the sale of the assets; (b) how the performance of the portfolio is evaluated and reported to the Company's management; (c) the risks that affect the performance of the business model (and the financial assets held within that business model) and how those risks are managed; (d) how managers of the business are compensated e.g., whether compensation is based on the fair value of the assets managed or the contractual cash flows collected; and (e) the frequency, volume and timing of sales of financial assets in prior periods, the reasons for such sales and expectations about future sales activity.

Solely Payments of Principal and Interest Assessment

Principal is defined as the fair value of the financial asset on initial recognition. Interest' is defined as consideration for the time value of money and for the credit risk associated with the principal amount outstanding during a particular period of time and for other basic lending risks and costs (e.g. liquidity risk and administrative costs), as well as a profit margin. In assessing whether the contractual cash flows are solely payments of principal and interest, the Company considers the contractual terms of the instrument. This includes assessing whether the financial asset contains a contractual term that could change the timing or amount of contractual cash flows such that it would not meet this condition. In making this assessment, the Company considers contingent events that would change the amount or timing of cash flows, terms that may adjust the contractual coupon rate, including variable-rate features, prepayment and extension features, and terms that limit the Company's claim to cash flows from specified assets (e.g. non-recourse features).

The Company has no financial assets classified as financial assets at FVTPL and FVOCI as at December 31, 2019 and 2018.

Financial assets are not reclassified subsequent to their initial recognition unless the Company changes its business model for managing financial assets, in which case all affected financial assets are reclassified on the first day of the first reporting period following the change in the business model.

Financial Assets at Amortized Cost

A financial asset is measured at amortized cost if it is held within a business model whose objective is to hold assets to collect contractual cash flows, its contractual terms give rise on specified dates to cash flows that are solely payments of principal and interest on the principal amount outstanding, and it is not designated as at FVTPL.

Interest income, foreign exchange gains and losses and impairment are recognized in profit or loss. Any gain or loss on derecognition is recognized in profit or loss.

Included in this category are the Company's cash in banks, trade and other receivables and refundable deposits.

Financial Liabilities at Amortized Cost

This category pertains to financial liabilities that are not held for trading or designated as at FVTPL upon inception of the liability. These include liabilities arising from operations or borrowings. The financial liabilities are recognized initially at fair value and subsequently carried at amortized cost, taking into account the impact of applying the effective interest rate method of amortization for any related premium, discount and any directly attributable transaction costs. These financial liabilities are included in current liabilities if maturity is within twelve months from reporting date. Otherwise, these are classified as noncurrent liabilities.

This category includes the Company's trade and other payables (excluding provision and payables to government agencies), due to related parties, dividends payable, loan payable and lease liabilities.

Impairment of Financial Assets.

The Company measures loss allowances at an amount equal to lifetime expected credit losses (ECLs), except for debt securities that are determined to have low credit risk at the reporting date and other debt securities and bank balances for which credit risk has not increased significantly since initial recognition, which are measured at 12-month ECLs.

Loss allowances for trade and other receivables is always measured at an amount equal to lifetime ECLs.

When determining whether the credit risk of a financial asset has increased significantly since initial recognition and when estimating ECLs, the Company considers reasonable and supportable information that is relevant and available without undue cost or effort. This includes both quantitative and qualitative information and analysis, based on the Company's historical experience and informed credit assessment and including forward-looking information.

The Company assumes that the credit risk on a financial asset has increased significantly if it is more than 360 days past due. The Company considers a financial asset to be in default when the customer is unlikely to pay its credit obligations to the Company in full, without recourse by the Company to actions such as realizing security (if any is held) or the financial asset is more than 360 days past due on any material credit obligation to the Company.

When determining if there has been a significant increase in credit risk, the Company considers reasonable and supportable information that is available without undue cost or effort and that is relevant for the particular financial instrument being assessed such as, but not limited to, the following factors:

- actual or expected external and internal credit rating downgrade;
- existing or forecasted adverse changes in business, financial or economic conditions; and
- actual or expected significant adverse changes in the operating results of the borrower.

The Company has assessed that the ECL on other financial assets at amortized cost is not material because the transactions with respect to these financial assets were entered into by the Company only with reputable banks and companies with good credit standing and relatively low risk of defaults. Accordingly, no additional provision for ECL on other financial assets at amortized cost was recognized in 2019 and 2018.

Lifetime ECLs are the ECLs that result from all possible default events over the expected life of a financial instrument. The 12-month ECLs are a portion of lifetime ECLs that represents the ECLs resulting from default events on the financial instrument that are possible within 12 months after the reporting date or a shorter period if the expected life of the instrument is less than 12 months.

The maximum period considered when estimating ECLs is the maximum contractual period over which the Company is exposed to credit risk.

ECLs are probability weighted-estimate of credit losses. Credit losses are measured as the present value of all cash shortfalls (i.e. the difference between the cash flows due to the entity in accordance with the contract and the cash flows that the Company expects to receive). ECLs are discounted at the effective interest rate of the financial asset.

At each reporting date, the Company assesses whether financial assets carried at amortized cost are credit-impaired. A financial asset is credit-impaired when one or more events that have a detrimental impact on the estimated future cash flows of the financial asset have occurred.

Evidence that a financial asset is credit-impaired includes significant financial difficulty of the borrower or issuer, a breach of contract such as default, the restructuring of a loan or advance by the Company on terms that the Company would not consider otherwise, when it is probable that the borrower will enter bankruptcy or other financial reorganization, or the disappearance of an active market for a security because of financial difficulties.

Loss allowances for financial assets measured at amortized cost are deducted from the gross carrying amount of the assets.

Financial assets are written off when there is no reasonable expectation of recovery. The Company categorizes financial assets recorded at amortized cost for write off when a debtor fails to make payments or when it is probable that the receivable will not be collected. Where amortized cost financial assets have been written off, the Company continues to engage in enforcement activity to attempt to recover the receivable due. Where recoveries are made, these are recognized in profit or loss.

Derecognition of Financial Assets and Financial Liabilities Financial Assets

A financial asset (or, where applicable, a part of a financial asset or a part of a group of similar financial assets) is derecognized when:

- the rights to receive cash flows from the asset have expired;
- the Company retains the rights to receive cash flows from the asset, but has assumed an obligation to pay them in full without material delay to a third party under a "pass-through" arrangement; or
- the Company has transferred its rights to receive cash flows from the asset and either: (a) has transferred substantially all the risks and rewards of the asset, or (b) has neither transferred nor retained substantially all the risks and rewards of the asset, but has transferred control of the asset.

When the Company has transferred its rights to receive cash flows from an asset or has entered into a "pass-through" arrangement and has neither transferred nor retained substantially all the risks and rewards of the asset nor transferred control of the asset, the asset is recognized to the extent of the Company's continuing involvement in the asset. Continuing involvement that takes the form of a guarantee over the transferred asset is measured at the lower of the original carrying amount of the asset and the maximum amount of consideration that the Company could be required to pay.

Financial Liabilities

A financial liability is derecognized when the obligation under the liability is discharged, cancelled, or has expired.

When an existing financial liability is replaced by another from the same lender on substantially different terms, or the terms of an existing liability are substantially modified, such an exchange or modification is treated as a derecognition of the original liability and the recognition of a new liability, and the difference in the respective carrying amounts is recognized in profit or loss.

Offsetting-Financial Instruments

Financial assets and liabilities are offset and the net amount is reported in the statement of financial position if, and only if, there is a currently enforceable legal right to offset the recognized amounts and there is an intention to settle on a net basis, or to realize the asset and settle the liability simultaneously. This is not generally the case with master netting agreements, and the related assets and liabilities are presented at gross in the statement of financial position.

Fair Value Measurement

Fair value is the price that would be received to sell an asset or paid to transfer a liability in an orderly transaction between market participants at the measurement date. The fair value measurement is based on the presumption that the transaction to sell the asset or transfer the liability takes place either in the principal market for the asset or liability, or in the absence of a principal market, in the most advantageous market for the asset or liability. The principal or the most advantageous market must be accessible to the Company.

The fair value of an asset or a liability is measured using the assumptions that the market participants would use when pricing the asset or liability, assuming that the market participants act in their economic best interest.

The Company uses valuation techniques that are appropriate in the circumstances and for which sufficient data are available to measure fair value, maximizing the use of relevant observable inputs and minimizing the use of unobservable inputs.

All assets and liabilities for which fair value is measured or disclosed in the financial statement are categorized within the fair value hierarchy, described as follows, based on the lowest level input that is significant to the fair value measurement as a whole:

- Level 1 Quoted (unadjusted) market prices in active markets for identical assets or liabilities.
- Level 2 Valuation techniques for which the lowest level input that is significant to the fair value measurement is directly or indirectly observable.
- Level 3 Valuation techniques for which the lowest level input that is significant to the fair value measurement is unobservable.

For assets and liabilities that are recognized in the financial statement on a recurring basis, the Company determines whether transfers have occurred between Levels in the hierarchy by reassessing categorization (based on the lowest level input that is significant to the fair value measurement as a whole) at the end of each reporting period.

For the purpose of fair value disclosures, the Company has determined classes of assets and liabilities on the basis of the nature, characteristics and risks of the asset or liability and the level of the fair value hierarchy as explained above.

As at December 31, 2019 and 2018, no financial asset or financial liability was recognized at fair value. The Company has no other assets or liabilities with recurring and non-recurring fair value measurements.

Inventories

Inventories, which consist of spirits, wines and specialty beverages, are valued at the lower of cost and net realizable value (NRV). Cost is comprised of purchase price, expenditure incurred in acquiring the inventories and other costs incurred in bringing them to their present location and condition. Cost is determined using the first-in, first-out method.

NRV represents the estimated selling price in the ordinary course of business less costs to be incurred in marketing, selling and distribution. In determining the NRV, the Company considers any adjustment necessary to write-down inventories to NRV for slow-moving and near expiry products based on physical inspection and management evaluation.

Investment in an Associate

An Associate is an entity over which the Company has significant influence but not control, generally accompanying a shareholding of between 20% and 50% of the voting rights. Significant influence is defined as the power to participate in the financial and operating policy decisions of the entity but not control or joint control over those policies. An Associate is accounted for using the equity method. Investment in an associate is initially recognized at cost, which includes transaction costs. Subsequent to initial recognition, the financial statements include the Company's share of the profit or loss and OCI of associate, until the date on which significant influence ceases. Unrealized gains arising from transactions with associate are eliminated to the extent of the Company's interest in the associate. Unrealized losses are eliminated in the same way as unrealized gains, but only to the extent that there is no evidence of impairment.

Prepaid Expenses and Other Current Assets

Prepaid Expenses and Advances to Suppliers

Prepaid expenses represent expenses not yet incurred but already paid in cash. Prepaid expenses are initially recorded as assets and measured at the amount of cash paid. Subsequently, these are charged to profit or loss as these are consumed in operations or expire with the passage of time.

Prepaid expenses are classified in the statement of financial position as current asset when the cost of goods or services related to the prepayment are expected to be incurred within one (1) year from the reporting date. Otherwise, prepayments are classified as noncurrent assets.

Advances to suppliers are measured at the amount of initial down payment for purchases of inventories and are applied against future progress billings. These are classified as current assets in the statement of financial position.

Value-added Tax (VAT)

Revenues, expenses and assets are recognized net of the amount of VAT, except:

- where the VAT incurred on a purchase of assets or services is not recoverable from the taxation authority, in which case the VAT is recognized as part of the cost of acquisition of the asset or as part of the expense item as applicable; and
- receivables and payables that are stated with the amount of VAT included.

The net amount of tax recoverable from, or payable to, the taxation authority is included as part of "Prepaid expenses and other current assets" or "Trade and other payables" in the statement of financial position, respectively.

Property and Equipment

Property and equipment is stated at cost less accumulated depreciation and amortization, and any impairment in value. The initial cost of property and equipment consists of its purchase price, including any directly attributable costs of bringing the asset to its working condition and location for its intended use. Expenditures incurred after the property and equipment have been put into operation, such as repairs and maintenance and overhaul costs, are normally charged to profit or loss in the period the costs are incurred. In situations where it can be clearly demonstrated that the expenditures have resulted in an increase in the future economic benefits expected to be obtained from the use of an item of property and equipment beyond its originally assessed standard of performance, the expenditures are capitalized as an additional cost of the item of property and equipment.

Depreciation and amortization are computed on a straight-line basis over the estimated useful lives of the assets as follows:

	Number of Years
Transportation and equipment	3
Furniture and fixtures	3
Leasehold improvements	3 or lease term, whichever is shorter
Machinery and equipment	3
Office equipment	3

Depreciation or amortization of an item of property and equipment begins when it becomes available for use, i.e., when it is in the location and condition necessary for it to be capable of operating in the manner intended by management. Depreciation or amortization ceases at the earlier of the date that the item is classified as held for sale (or included in a disposal group that is classified as held for sale) in accordance with PFRS 5, Noncurrent Assets Held for Sale and Discontinued Operations, and the date the asset is derecognized.

The estimated useful lives and depreciation and amortization method are reviewed periodically to ensure that the periods and method of depreciation and amortization are consistent with the expected pattern of economic benefits from items of property and equipment.

Fully depreciated assets are retained in the accounts until they are no longer in use and no further depreciation is recognized in profit or loss. When assets are retired or otherwise disposed of, the cost and the related accumulated depreciation and amortization and any impairment in value are removed from the accounts and any resulting gain or loss is recognized in profit or loss.

Borrowing Costs

Borrowing costs are capitalized if they are directly attributable to the acquisition, construction or production of a qualifying asset. The capitalization of borrowing costs:
(i) commences when the activities to prepare the asset are in progress and expenditures and borrowing costs are being incurred; (ii) is suspended during the extended periods in which active development, improvement and construction of the assets are interrupted; and (iii) ceases when substantially all the activities necessary to prepare the assets are completed. If the resulting carrying amount of the asset exceeds its recoverable amount, an impairment loss is recorded. Borrowing costs include interest charges and other costs incurred in connection with the borrowing of funds

Other borrowing costs are recognized as expense in the period in which they are incurred.

Impairment of Noncurrent Nonfinancial Assets

The Company assesses at end of each reporting period whether there is an indication that its noncurrent nonfinancial assets which consists of investment in an associate, right-of-use assets and property and equipment may be impaired. If any such indication exists and where the carrying value exceeds the estimated recoverable amount, the assets or the cash generating unit (CGU) are written down to their recoverable amounts. The recoverable amount of the noncurrent nonfinancial assets is the greater of fair value less cost to sell and value-in-use. The fair value less cost to sell is the price that would be received to sell an asset in an orderly transaction between market participants less cost to sell. In assessing value-in-use, the estimated future cash flows are discounted to their present value using a pre-tax discount rate that reflects current market assessments of the time value of money and the risks specific to the asset. For an asset that does not generate largely independent cash inflows, the recoverable amount is determined for the CGU to which the asset belongs. Impairment losses, if any, are recognized in profit or loss in those expense categories consistent with the function of the impaired asset.

A previously recognized impairment loss is reversed only if there has been a change in the estimates used to determine the asset's recoverable amount since the last impairment loss was recognized. If that is the case, the carrying amount of the asset is increased to its recoverable amount. The increase amount cannot exceed the carrying amount that would have been determined, net of depreciation and amortization, had no impairment loss been recognized for the asset in prior years. Such reversal is recognized unless the asset is carried at revalued amount, in which case the reversal is treated as a revaluation increase. After such a reversal, the depreciation and amortization charge is adjusted in future periods to allocate the asset's revised carrying amount on a systemic basis over its remaining useful life.

Capital Stock

Ordinary or common shares are classified as equity. The proceeds from the issuance of ordinary or common shares are presented in equity as capital stock to the extent of the par value of the issued and outstanding shares and any excess of the proceeds over the par value of the shares issued, less any incremental costs directly attributable to the issuance, net of tax, is presented in equity as additional paid-in capital.

Retained Earnings

Retained earnings represent the cumulative balance of periodic net income or loss, dividend contributions, correction of prior year errors, effect of changes in accounting policy and other capital adjustments.

Revenue Recognition

Revenue from contracts with customers is recognized upon transfer of goods to the customer at an amount that reflects the consideration to which the Company expects to be entitled in exchange for those goods.

The following specific recognition criteria must also be met before revenue is recognized:

Sale of Goods

Revenue is recognized at the point in time when control of the asset is transferred to the customer, generally upon delivery. Revenue is recognized net of variable considerations, i.e. discounts, rebates, listing and slotting fees/display allowances and certain payments to customers after the initial sale of goods as reduction to revenue, unless it is highly probable that a significant reversal in the amount of cumulative revenue recognized will not occur when the uncertainty associated with the variable consideration is subsequently resolved.

Interest Income

Interest income is recognized in profit or loss as it accrues, taking into account the effective yield on the asset.

Cost and Expense Recognition

Cost of Goods Sold

Cost of goods sold is recognized when goods are delivered to the buyer. Expenses are recognized upon utilization of services or at the date they are incurred.

Operating Expenses

Operating expenses are costs incurred to sell or distribute the goods and to administer the business. It includes documentation processing and delivery, among others. Operating expenses are expensed as incurred.

Other Comprehensive Income (Loss)

Other comprehensive income (loss) comprises items of income and expense (including items previously presented under the statement of changes in equity) that are not recognized in profit or loss for the year in accordance with PFRS.

Employee Benefits

Short-term Employee Benefits

Short-term employee benefits are expensed as the related service is provided. A liability is recognized for the amount expected to be paid if the Company has a present legal or constructive obligation to pay this amount as a result of the past service provided by the employee and the obligation can be estimated reliably.

Retirement Benefits Liability and Costs

The Company has an unfunded, non-contributory defined benefits retirement plan covering substantially all permanent, regular and full-time employees. The Company's obligation in respect of the defined benefits is calculated by estimating the amount of the future benefits that employees have earned in the current and prior periods and discounting that amount.

The calculation of defined benefits obligations is performed on a periodic basis by a qualified actuary using the projected unit credit method.

Remeasurements of the retirement benefits liability, which comprise of actuarial gains and losses, are recognized immediately in other comprehensive income. Such remeasurement are also immediately recognized in equity under "Accumulated remeasurements on retirement benefits". The Company determines the interest expense on the retirement benefits liability for the period by applying the discount rate used to measure the defined benefits obligation at the beginning of the annual period to the then retirement benefits liability, taking into account any changes in the retirement benefits liability during the period as a result of benefit payments, if any. Interest expense and other expenses related to defined benefits plans are recognized in profit or loss.

When the benefits of the plan are changed or when the plan is curtailed, the resulting change in benefit that relates to past service or gain or loss on curtailment is recognized immediately in profit or loss. The Company recognizes gains or losses on the settlement of defined benefits plans when the settlement occurs.

Leases

At inception of a contract, the Company assesses whether a contract is, or contains, a lease. A contract is, or contains, a lease if the contract conveys the right to control the use of an identified asset for a period of time in exchange for consideration. To assess whether a contract conveys the right to control the use of an identified asset, the Company assesses whether:

- the contract involves the use of an identified asset this may be specified explicitly or implicitly and should be physically distinct or represent substantially all of the capacity of a physically distinct asset. If the supplier has a substantive substitution right, then the asset is not identified;
- the Company has the right to obtain substantially all of the economic benefits from use of the asset throughout the period of use; and,
- the Company has the right to direct the use of the asset. The Company has this right when it has the decision-making rights that are most relevant to changing how and for what purpose the asset is used. In rare cases where the decision about how and for what purpose the asset is used is predetermined, the Company has the right to direct the use of the asset if either:
 - the Company has the right to operate the asset; or
 - the Company designed the asset in a way that predetermines how and for what purpose it will be used.

On transition to PFRS 16, the Company elected to apply the practical expedient to grandfather the assessment of which transactions are leases. This policy is applied to contracts entered into, or changed, on or after January 1, 2019.

At inception or on reassessment of a contract that contains a lease component, the Company allocates the consideration in the contract to each lease component on the basis of their relative stand-alone prices.

Company as a Lessee

The Company recognizes a right-of-use asset and a lease liability at the lease commencement date. The right-of-use asset is initially measured at cost, which comprises the initial amount of the lease liability adjusted for any lease payments made at or before the commencement date, plus any initial direct costs incurred and an estimate of costs to dismantle and remove the underlying asset or to restore the underlying asset or the site on which it is located, less any lease incentives received.

The right-of-use asset is subsequently amortized using the straight-line method from the commencement date to the end of the lease term unless the lease transfers ownership the underlying asset to the Company by the end of the lease term or the cost of the right-of-use asset reflects that the Company will exercise a purchase option. In that case, the right-of-use asset will be depreciated over the useful life of the underlying asset, which is determined on the same basis as those of property and equipment. In addition, the right-of-use asset is periodically reduced by impairment loss, if any, and adjusted for certain remeasurements of the lease liability.

The lease liability is initially measured at the present value of the lease payments that are not paid at the commencement date, discounted using the interest rate implicit in the lease or, if that rate cannot be readily determined, the Company's incremental borrowing rate. Generally, the Company uses its incremental borrowing rate as the discount rate. The Company determines its incremental borrowing rate by obtaining interest rates from various external financing sources and makes certain adjustments to reflect the terms of the lease and type of the asset leased.

Lease payments included in the measurement of the lease liability comprise the following: (a) fixed payments, including in-substance payments; (b) variable lease payments that depend on an index or a rate, initially measured using the index or rate as at the commencement date; (c) amounts expected to be payable under a residual value guarantee; and, (d) the exercise price under a purchase option the Company is reasonably certain to exercise, lease payments in an optional renewal period if the Company is reasonably certain to exercise and extension option, and penalties for early termination of a lease unless the Company is reasonably certain not to terminate early.

The lease liability is measured at amortized cost using the effective interest method. It is remeasured when there is a change in future lease payments arising from a change in an index or rate, if there is a change in the Company's estimate of the amount expected to be payable under a residual value guarantee, or if the Company changes its assessment of whether it will exercise a purchase, extension, or termination option.

When the lease liability is remeasured in this way, a corresponding adjustment is made to the carrying amount of the right-of-use asset, or is recorded in profit or loss if the carrying amount of the right-of-use asset has been reduced to zero.

The Company has presented interest expense on the lease liability separately from the amortization charge for the right-of-use asset. The interest expense on lease liability is presented under "Other charges - net" in profit or loss.

Income Taxes

Provision for income tax is composed of current income tax and deferred income tax. Provision for income tax is recognized in profit or loss except to the extent that it relates to items recognized directly in equity or in other comprehensive income, in which case, it is recognized directly in equity or in other comprehensive income.

Current Income Tax

Current income tax assets and liabilities for the current and prior periods are measured at the amount expected to be recovered from or paid to the taxation authorities. The tax rates and tax laws used as basis to compute the amount are those that have been enacted or substantively enacted at the reporting date.

Deferred Income Tax

Deferred income tax is provided, using the balance sheet liability method, on all temporary differences at the reporting date between the tax bases of assets and liabilities and their carrying amounts for financial reporting purposes.

Deferred income tax liabilities are recognized for all taxable temporary differences. Deferred income tax assets are recognized for all deductible temporary differences, to the extent that it is probable that sufficient future taxable profits will be available against which the deductible temporary differences can be utilized.

The carrying amount of deferred income tax assets is reviewed at each reporting date and reduced to the extent that it is no longer probable that sufficient future taxable profits will be available to allow all or part of the deferred income tax assets to be utilized. Unrecognized deferred income tax assets are reassessed at each reporting date and are recognized to the extent that it has become probable that sufficient future taxable profits will allow the deferred income tax asset to be recovered.

Deferred income tax assets and deferred income tax liabilities are measured at the tax rates that are expected to apply to the year when the asset is realized or the liability is settled, based on tax rates and tax laws that have been enacted or substantively enacted at the reporting date.

Deferred income tax assets and deferred income tax liabilities are offset, if a legally enforceable right exists to offset current income tax assets against current income tax liabilities and the deferred income taxes relate to the same taxable entity and the same taxation authority.

Related Party Transactions and Relationships

Related party relationships exist when the party has the ability to control, directly or indirectly, through one or more intermediaries, or exercise significant influence over the other party in making financial and operating decisions. Such relationships also exist between and/or among entities which are under common control with the reporting entity and its key management personnel, directors or stockholders. In considering each possible related party relationship, attention is directed to the substance of the relationship, and not merely to the legal form.

Foreign Currency-denominated Transactions and Translations

Transactions in foreign currencies are recorded using the functional currency exchange rate at the date of the transaction. Outstanding monetary assets and monetary liabilities denominated in foreign currencies are translated using the closing exchange rate at the reporting date. All differences are taken to profit or loss. Non-monetary items that are measured in terms of historical cost in a foreign currency are translated using the exchange rates as at the dates of the initial transactions.

Provisions

Provisions are recognized when the Company has a present obligation (legal or constructive) as a result of a past event, it is probable (i.e., more likely than not) that an outflow of resources embodying economic benefits will be required to settle the obligation and a reliable estimate can be made of the amount of the obligation. Where the Company expects some or all of the provision to be reimbursed, the reimbursement is recognized as a separate asset, but only when the reimbursement is virtually certain. The expense relating to any provision is presented in profit or loss, net of reimbursement. If the effect of the time value of money is material, provisions are discounted using the current pre-tax rate that reflects, where appropriate, the risks specific to the liability. Where discounting is used, the increase in the provision due to the passage of time is recognized as interest expense. Provisions are reviewed at each reporting date and adjusted to reflect the current best estimate.

Contingencies

Contingent liabilities are not recognized in the financial statements but are disclosed in the notes to financial statements unless the outflow of resources embodying economic benefits is remote. Contingent assets are not recognized in the financial statements but are disclosed in the notes to financial statements when an inflow of economic benefits is probable.

Events After the Reporting Date

Events after the reporting date that provide additional information about the Company's position at the reporting date (adjusting events) are reflected in the financial statements. Events after the reporting date that are not adjusting events are disclosed in the notes to financial statements when material.

Standards Issued but Not Yet Adopted

A number of amendments to standards are effective for annual periods beginning after January 1, 2019. However, the Company has not applied the following relevant and applicable new or amended standards and interpretations in preparing these financial statements. Unless otherwise stated, none of these are expected to have a significant effect on the Company's financial statements.

The Company plans to adopt the following amended standards on the respective effective dates, as applicable.

Effective January 1, 2020

Amendments to References to Conceptual Framework in PFRS Standards sets out amendments to PFRS Standards, their accompanying documents and PFRS practice statements to reflect the issuance of the revised Conceptual Framework for Financial Reporting in 2018 (2018 Conceptual Framework). The 2018 Conceptual Framework includes a new chapter on measurement, guidance on reporting financial performance, improved definitions of an asset and a liability and guidance supporting these definitions, and clarifications in important areas, such as the roles of stewardship, prudence and measurement uncertainty in financial reporting.

Some Standards, their accompanying documents and PFRS practice statements contain references to, or quotations from, the International Accounting Standards Committee (IASC)'s Framework for the Preparation and Presentation of Financial Statements adopted by the International Accounting Standards Board (IASB) in 2001 or the Conceptual Framework for Financial Reporting issued in 2010. The amendments update some of those references and quotations so that they refer to the 2018 Conceptual Framework, and makes other amendments to clarify which version of the Conceptual Framework is referred to in particular documents.

- PAS 1, Presentation of Financial Statements and PAS 8, Accounting Policies, Changes in Accounting Estimates and Errors Definition of Material (Amendments) refine the definition of material. The amended definition of material states that information is material if omitting, misstating or obscuring it could reasonably be expected to influence the decisions that the primary users of general purpose financial statements make on the basis of those financial statements, which provide financial information about a specific reporting entity. The amendments clarify the definition of material and its application by:
 - (a) raising the threshold at which information becomes material by replacing the term "could influence" with "could reasonably be expected to influence";
 - (b) including the concept of "obscuring information" alongside the concept of "omitting" and "misstating" information in the definition;
 - (c) clarifying that the users to which the definition refers are the primary users of general purpose financial statements referred to in the Conceptual Framework;
 - (d) clarifying the explanatory paragraphs accompanying the definition; and
 - (e) aligning the wording of the definition of material across PFRS Standards and other publications.

The amendments are expected to help entities make better materiality judgments without substantively changing existing requirements.

The amendments apply prospectively. Earlier application is permitted.

4. Management's Use of Judgments, Accounting Estimates and Assumptions

The preparation of the financial statements in accordance with PFRS requires management to exercise judgments, make accounting estimates and use assumptions that affect reported amounts of assets, liabilities, income and expenses and related disclosures. Future events may occur which will cause the assumptions used in arriving at the accounting estimates to change. The effects of any change in accounting estimates are reflected in the financial statements as they become reasonably determinable.

Accounting judgments, estimates and assumptions are continually evaluated and are based on historical experience and other factors including expectations of future events that are believed to be reasonable under the circumstances. Revisions are recognized in the period in which the judgments and estimates are revised and in any future period affected.

Judgments

In the process of applying the Company's accounting policies, management has made the following judgments, apart from those involving estimation, which has the most significant effect on the amounts recognized in the financial statements.

Determination of the Company's Functional Currency

The Company considers factors, including but not limited to, the currency that mainly influences sales prices of its goods and costs of its products. Based on the economic substance of the underlying circumstances relevant to the Company, the functional currency has been determined to be the Philippine Peso. It is the currency that mainly influences the Company's operations.

Identifying a Lease

The Company uses its judgment in assessing that a contract is, or contains, a lease when the contract conveys the right to control the use of an identified asset for a period of time in exchange for consideration. The Company has the right to control the asset if it has the right to obtain substantially all of the economic benefits from use of the identified asset and the right to direct the use of the identified asset. The Company reassesses whether a contract is, or contains, a lease only if the terms and conditions of the contract are changed.

As a Lessee. The Company has entered into various contracts for the lease of warehouse space. The Company has determined that it has the right to control the use of the identified assets over their respective lease terms (see Note 19).

Determining Term and Discount Rate of Lease Arrangements

Where the Company is the lessee, management is required to make judgments about the lease term and the appropriate discount rate to calculate the present value of the lease payments.

The lease payments are discounted using the interest rate implicit in the lease. If that rate cannot be readily determined, which is generally the case for leases entered into by the Company as lessee, management uses the incremental borrowing rate, being the rate that the Company would have to pay to borrow the funds necessary to obtain an asset of similar value to the right-of-use asset in a similar economic environment with similar terms, security and conditions.

To determine the incremental borrowing rate, the Company uses an approach that starts with a risk-free interest rate adjusted for credit risk for leases held by the Company and makes adjustments specific to the lease.

In determining the lease term, management considers all facts and circumstances that create an economic incentive to exercise an extension option, or not exercise a termination option. Extension options (or periods after termination options) are only included in the lease term if it is reasonably certain that the lease will be extended (or not terminated) and, as such, included within lease liabilities.

For leases of office space and warehouse, the following factors are usually the most relevant:

- If any leasehold improvements are expected to have a significant remaining value, the Company is typically reasonably certain to extend (or not terminate).
- If there are significant penalties to terminate (or not extend), the Company is typically reasonably certain to extend (or not terminate).
- Otherwise, the Company considers other factors, including historical lease durations, the costs and business disruption required to replace the leased asset, enforceability of the option, and business and other developments.

The lease term is reassessed if an option is actually exercised (or not exercised) or the Company becomes obliged to exercise (or not exercise) it. The assessment of reasonable certainty is only revised if a significant event or a significant change in circumstances occurs, which affects this assessment, and is within the lessee's control, for example, when significant investment in the store is made which has a useful life beyond the current lease term.

Recognition of Revenue

The Company uses its judgment in determining the timing of the transfer of control on the goods that it delivered. The Company determined that the control is transferred for sale of goods when the Company has transferred physical possession of the goods and obtained the right to payment for the goods which is upon the customer's acceptance of the goods at the customer's warehouse.

Accounting Estimates and Assumptions

The key estimates and assumptions concerning the future and other key sources of estimation uncertainty at the reporting date that have a significant risk of causing a material adjustment to the carrying amounts of assets and liabilities within the next financial year are described below:

Allowance for Impairment Losses on Trade Receivables

The Company uses the ECL model in estimating the level of allowance which includes forecasts of future events and conditions. A credit loss is measured as the present value of all cash shortfalls (the difference between the cash flows due to the Company in accordance with the contract and the cash flows that the Company expects to receive). The model represents a probability-weighted estimate of the difference over the remaining life of the receivables. The maturity of the Company's receivables is less than one year so the lifetime ECLs and the 12-month ECLs are similar. In addition, management assessed that the credit risk for its trade and other receivables and refundable deposits as at the reporting date are low, therefore the Company did not have to assess whether a significant increase in credit risk has occurred. An increase in the allowance for expected credit losses would increase the recorded operating expenses and decrease current assets.

ECLs of refundable deposits has been measured on a 12-month expected credit loss basis. In determining the ECL of refundable deposits, the Company considers the counterparties' financial condition and their capacity to return the amounts due. The Company assessed that the credit risk for the outstanding refundable deposits is low as majority of these are transacted with a counterparty that has a good credit-standing.

The carrying values of trade and other receivables amounted to P498,147,551 and P796,755,289 as at December 31, 2019 and 2018, respectively. As at December 31, 2019 and 2018, the Company's allowance for impairment losses on trade receivables amounted P2,620,922 (see Note 6).

Determination of NRV of Inventories

The Company's estimates of the NRV of inventories are based on the most reliable evidence available at the time the estimates are made, of the amount that the inventories are expected to be realized. These estimates consider the inventory obsolescence, physical deterioration, fluctuations of price or cost directly relating to events occurring after the end of the period to the extent that such events confirm conditions existing at the end of the period. A new assessment is made at NRV in each subsequent period. When the circumstances that previously caused inventories to be written down below cost no longer exist or when there is a clear evidence of an increase in NRV because of changes in economic circumstances, the amount of the write-down is reversed so that the new carrying amount is the lower of the cost and the revised NRV.

Management assessed that no allowance to write-down inventories to NRV was necessary as at December 31, 2019 and 2018. The cost of inventories amounted to P599,727,310 and P564,920,108 as at December 31, 2019 and 2018, respectively (see Note 7).

Estimation of Useful Lives of Property and Equipment

The Company estimates the useful lives of property and equipment based on the period over which the asset is expected to be available for use. The estimated useful lives of property and equipment are reviewed periodically and are updated if expectations differ from previous estimates due asset utilization, internal technical evaluation, technological changes, environmental and anticipated use of the assets tempered by related industry benchmark information. It is possible that future financial performance could be materially affected by changes in these estimates brought about by changes in the factors mentioned. Any reduction in the estimated useful lives of the property and equipment would increase depreciation and amortization expense and decrease noncurrent assets.

The estimated useful lives of property and equipment are discussed in Note 3 to financial statements. There is no change in the Company's estimate of useful lives of property and equipment in 2019 and 2018.

The carrying values of property and equipment amounted to P6,540,902 and P7,772,298 as at December 31, 2019 and 2018, respectively. Depreciation and amortization recognized in profit or loss amounted to P3,045,051 and P2,980,754 for the years ended December 31, 2019 and 2018, respectively (see Note 9).

Impairment of Noncurrent Nonfinancial Assets

The Company assesses at the end of each reporting period whether there is any indication that its noncurrent nonfinancial assets which pertain to investment in an associate, right-of-use assets and property and equipment are impaired. If any such indication exists, the Company estimates the recoverable amount of these assets. Determining the fair value of these noncurrent nonfinancial assets which requires the determination of the future cash flows expected to be generated from the continued use and ultimate disposition of such assets, requires the Company to make estimates and assumptions that can materially affect the financial statements. Future events could cause management to conclude that these assets are impaired. Any resulting impairment loss could have a material adverse impact on the Company's financial position and financial performance. The preparation of the estimated future cash flows involves significant judgment and estimations. While management believes that the assumptions made are appropriate and reasonable, significant changes in management assumptions may materially affect the assessment of recoverable values and may lead to future additional impairment charges under PFRS.

In 2019 and 2018, no impairment loss was recognized on the Company's property and equipment, right-of-use assets and investment in an associate.

The carrying values of property and equipment amounted to P6,540,902 and P7,772,298 as at December 31, 2019 and 2018, respectively (see Note 9).

The carrying values of investment in an associate amounted to P118,193,553 and nil as at December 31, 2019 and 2018, respectively (see Note 10).

The carrying values of right-of-use assets amounted to P4,851,092 and P14,626,093 as at December 31, 2019 and 2018, respectively (see Note 19).

Estimation of Retirement Benefits Liability and Costs

The cost of defined benefits retirement plans, as well as the present value of the defined benefits obligation, is determined using actuarial valuations. The actuarial valuations involve making various assumptions. These include the determination of the discount rates, future salary increases, mortality rates and future pension increases. Due to the complexity of the valuation, the underlying assumptions and its long-term nature, defined benefits obligations are highly sensitive to changes in these assumptions. All assumptions are reviewed at each reporting period. The Company has retirement benefits liability amounting to P9,203,625 and P6,562,556 as at December 31, 2019 and 2018, respectively (see Note 18).

Recognition of Deferred Income Tax Assets

The Company reviews its deferred income tax assets at each reporting date and reduces the carrying amount to the extent that it is no longer probable that sufficient future taxable profits will be available to allow all or part of the deferred income tax assets to be utilized. The Company also reviews the expected timing and tax rates upon reversal of temporary differences and adjusts the impact on deferred income tax accordingly. The Company's assessment on the recognition of deferred income tax assets is based on the forecasted taxable income of the subsequent reporting periods. This forecast is based on the Company's past results and future expectations on revenues and expenses. While the Company believes that its assumptions are appropriate and reasonable, significant changes in these assumptions may materially affect the Company's assessment of the realizability of deferred income tax assets and may lead to future addition to the provision for deferred income tax.

The Company has recognized net deferred income tax assets amounting to P3,705,373 and P3,920,025 as at December 31, 2019 and 2018, respectively (see Note 20).

Provisions and Contingencies

The Company, in the ordinary course of business, sets up appropriate provisions for certain contractual and regulatory obligations, if any, in accordance with its policies on provisions and contingencies. In recognizing and measuring provisions, management takes risk and uncertainties into account.

The Company has recognized a provision for probable losses amounting to P13,901,018 as at December 31, 2019 and 2018 (see Note 11). Provision for probable losses amounting to nil and P8,153,093 was set up by the Company in 2019 and 2018, respectively (see Notes 11 and 16).

5. Cash

This account consists of:

	Note	2019	2018
Cash on hand		P800,096	P265,065
Cash in banks	21	229,150,415	130,655,881
		P229,950,511	P130,920,946

Cash in banks earns interest at the respective bank deposit rates.

Interest income recognized in profit or loss from bank deposits amounted to P1,398,227 and P354,578 in 2019 and 2018, respectively (see Note 17).

6. Trade and Other Receivables - net

This account consists of:

	Note	2019	2018
Trade:			
Third parties		P291,249,156	P602,432,352
Related parties	12	172,737,750	195,187,171
Less allowance for expected credit			
losses on trade receivables		(2,620,922)	(2,620,922)
		461,365,984	794,998,601
Nontrade		34,655,267	1,383,336
Others		2,126,300	373,352
	21	P498,147,551	P796,755,289

Trade receivables are unsecured, non-interest-bearing and generally have a 30 to 60 days credit terms.

Nontrade receivables pertain to receivables from suppliers for the reimbursements of expenses made by the Company for brand promotions. These are non-interest-bearing and are generally have a 60 to 90 days credit terms.

7. Inventories

This account consists of:

	Note	2019	2018
Spirits - at cost		P457,894,694	P408,967,051
Wines - at cost		92,171,926	88,056,215
Specialty beverages - at cost		49,660,690	67,896,842
	15	P599,727,310	P564,920,108

In 2019 and 2018, the inventories amounting to P1,348,453,996 and P2,011,404,563, respectively, were recognized as an expense during the year and included in "Cost of goods sold" (see Note 15).

8. Prepaid Expenses and Other Current Assets

This account consists of:

2019	2018
P241,546,226	P360,778,648
4,520,193	13,062,393
1,280,868	900,132
P247,347,287	P374,741,173
	P241,546,226 4,520,193 1,280,868

Advances to suppliers pertain to initial down payments made by the Company for purchases of inventories and will be applied against future billings.

9. Property and Equipment

The movements and balances in this account are as follows:

	Transportation and Equipment	Furniture and Fixtures	Leasehold Improvements	Machinery and Equipment	Office Equipment	Total
Cost December 31, 2017 Additions	P17,467,991 721,429	P3,917.061 29,821	P8,845,801 5,355,440	P2,092,952 680,050	P8,771,095 487,381	P41,094,900 7,274,121
December 31, 2018 Additions Disposal	18,189,420 570,000 (813,000)	3,946,882	14,201,241 649,531	2,773,002 131,062	9,258,476 463,062	48,369,021 1,813,655 (813,000
December 31, 2019	17,946,420	3,946,882	14,850,772	2,904,064	9,721,538	49,369,676
Accumulated Depreciation and Amortization December 31, 2017 Depreciation and amortization for the year	17,451,220 74,494	3,901,686 13,037	7,055,792 1,485,550	1,345,107 573,551	7,862,164 834,122	37.615.969 2,980.754
December 31, 2018 Depreciation and amortization for the year Disposals	17,525,714 290,372 (813,000)	3,914,723 21,321	8,541,342 1,681,587	1,918,658 520,412	8,696,286 531,359	40,596,723 3,045,051 (813,000
December 31, 2019	17,003,086	3,936,044	10,222,929	2,439,070	9,227,645	42,828,774
Carrying Amounts December 31, 2018	P66 3,706	P32,159	P5,659,899	P854,344	P562,190	P 7 ,772,298
December 31, 2019	P943,334	P10,838	P4,627,843	P464,994	P493,893	P6,540,902

Depreciation and amortization expense for the years ended December 31, 2019 and 2018 were charged as part of "Operating expenses" in profit or loss.

10. Investment in an Associate

The Company engaged in a Shareholders' Agreement and a Share Purchase Agreement with Pernod Ricard Asia S.A.S and Allied Netherlands B.V. for the purchase of the shares of stocks of Pernod Ricards Philippines, Inc. (Pernod) for EURO 2.10 million (P126.96 million) in February 2019.

Pernod wholesales and distributes distilled spirits. The Company offers neutral spirits and ethyl alcohol used in blended wines and distilled liquors. Pernod serves customers throughout the world. Its principal address is at 4-C Palm Coast Avenue One E-com Center Building, Pasay City, 1300. As at December 31, 2019 the Company owns 30% of Pernod shares.

The movements and balances of the Company's investment in an associate are as follows:

	2019
Acquisition costs	P126,956,404
Share in net loss during the period	(8,762,851)
Net carrying amount	P118,193,553

The following table summarizes the financial information of Pernod and shows the reconciliation of the Company's share in net assets of such investee to the carrying amounts of its investment as of December 31, 2019:

	2019
Percentage ownership interest	30%
Current assets	P823,322,979
Noncurrent assets	193,217,651
Current liabilities	627,083,858
Noncurrent liabilities	40,381,518
Net assets	349,075,254
Company's share of net assets	P104,722,576
Goodwill	13,470,977
Carrying amount of investment in an associate	P118,193,553
Revenue	P1,339,369,395
Net loss/total comprehensive loss	(29,209,504)
Company's share in net loss (30%)	(P8,762,851)

11. Trade and Other Payables

This account consists of:

	Note	2019	2018 (As restated - Note 24)
Trade payables to third parties		P103,214,594	P152,268,905
Nontrade:			
Related parties	12	948,310	12,509,003
Third parties		7,423,349	17,110,571
Accrued expenses		22,197,936	19,212,625
Provision		13,901,018	13,901,018
Payables to government agencies		1,288,898	2,296,076
	21	P148,974,105	P217,298,198

Trade payables are non-interest-bearing and generally have a 30 to 60 days credit terms.

Nontrade payables are amounts owed to nontrade suppliers such as manpower agencies, freight companies and other nontrade transactions. These are non-interest-bearing and generally have a 30 to 60 days credit terms. These also include interest on advances from Parent Company.

Accrued expenses consist mainly of accruals for warehousing, salaries and wages, utilities, importation charges and other operating expenses.

The Company sets-up a provision for any probable liabilities that may arise as a result of conducting its business. The disclosures of additional details beyond the present disclosures may prejudice the Company's position with respect to these matters. Thus, as allowed by PAS 37, *Provisions, Contingent Liabilities and Contingent Assets*, only a general description is provided.

The movements and balances of provisions as at and for the years ended December 31 are as follows:

	Note	2019	2018
Balances at beginning of year		P13,901,018	P5,747,925
Provision during the year	16		8,153,093
Balances at end of year		P13,901,018	P13,901,018

12. Related Party Transactions

Transactions and account balances with related parties as at and for the years ended December 31 are as follows:

				Outstand	ling Balance		
Category	Year	Note	Transactions During the Year	Trade Receivables	Amounts Owed to Related Parties	Terms	Conditions
Parent Company							
Advances	2019 2018		Ρ.	P -	P - 105,000,000	Payable on demand	Unsecured
 Interest expense 	2019 2018	a, 11, 17	1,062,292 3,315,599		787,500 4,103,099	Payable on demand	Unsecured
Management fee	2019 2018	ь	-	:	106,700,000 106,700,000	Due and demandable non-interest-bearing	Unsecured
Entitles under Common Control							
 Advances 	2019 2018	c	151,618		86,151,618 86,000,000	Payable on damand; non-interest-bearing	Unsecured
Sales of goods	2019 2018	d, 6	519,081,156 533,787,615	172,737,750 195,187_17*		30 to 60-day credit term; non- interest-bearing	Unsecured; no impairment
 Lease liability 	2019 2018	e, 19	2,284,448 2,234,447		3,693,860 5,978,308	Payable on a monthly basis	Unsecured
 Reimbursement of expenses 	2019	f, 11	160,810	2	160,810	Payable on demand;	Unsecured
	2018		8,405,904		8 405 904	non-interest-bearing	
TOTAL	2019			P172,737,750	P197,493,788		
TOTAL	2018			P195,187,171	P316,187,311		

- a. Cash advances extended from its Parent Company in the form of promissory note. These advances earn annual interest rate of 4.5% and 3.25% for 2019 and 2018, respectively with maturities of two (2) years. Full payment was made in 2019.
- b. This pertains to amount due to the Parent Company for corporate services rendered in 2017 and 2016.
- c. These are cash advances from an entity under common control for additional working capital requirements.
- d. In the normal course of business, the Company distributes wines and liquors to entities under common control (see Note 6).

- e. The Company entered into lease agreements with an entity under common control for its office space and warehouse. Lease expenses include amortization expense on right-of-use assets and interest expense on lease liabilities (see Note 19).
- f. This represents advances from officers and related parties in the form of reimbursement of expenses and working capital advances.
- g. The compensation of the **key** management personnel of the Company, by benefit type, follows:

	2019	2018
Short-term employee benefits	P4,215,415	P3,716,838
Retirement benefits cost	111,204	110,009
	P4,326,619	P3,826,847

As at December 31, 2019 and 2018, amounts owed to related parties are presented as follows:

	Note	2019	2018
Trade and other payables	11	P948,310	P12,509,003
Lease liabilities	19	3,693,860	5,978,308
Due to related parties		192,851,618	297,700,000
		P197,493,788	P316,187,311

13. Loan Payable

This account pertains to unsecured, peso-denominated loans obtained from a local bank with maturity of 90 days with annual interest rate of 5.875% and 3.00% in 2019 and 2018. This loan is intended to finance the inventory build-up and additional working capital requirements of the Company.

This loan is not subject to compliance with any loan covenant.

Interest expenses recognized in profit or loss relating to loan payable amounted to P23,302,000 and P16,224,251 for the years ended December 31, 2019 and 2018, respectively (see Notes 17 and 23).

14. Equity

Retained Earnings

On December 11, 2015, the Company's BOD approved the declaration of cash dividends amounting to P100 million, payable to stockholders of record as at the same date. The management is planning to settle in 2021 the dividends payable as at December 31, 2019.

Stock corporations are prohibited from retaining surplus profits in excess of one hundred (100%) percent of their paid-in capital stock, except:

 a. when justified by definite corporate expansion projects or programs approved by the BODs; or

- b. when the corporation is prohibited under any loan agreement with any financial institutions or creditors, whether local or foreign, from declaring dividends without their consent, and such consent has not yet been secured; or
- c. when it can be clearly shown that such retention is necessary under special circumstances of the corporation, such as when there is a need for special reserve for probable contingencies.

As at December 31, 2019, the Company has retained earnings in excess of its paid-up capital. The Company is planning to apply for an increase in the authorized capital stock of the Company with the SEC in 2020 or 2021 to address the excess retained earnings.

15. Cost of Goods Sold

This account consists of:

	Note	2019	2018
Inventory at beginning of year		P564,920,108	P694,796,560
Net purchases during the year		1,383,261,198	1,881,528,111
Cost of goods available for sale		1,948,181,306	2,576,324,671
nventory at end of year 7	7	(599,727,310)	(564,920,108)
		P1,348,453,996	P2,011,404,563

16. Operating Expenses

This account consists of:

	Note	2019	2018 (As restated - Note 24)
Advertising		P61,591,647	P140,094,281
Salaries, wages and other employee)		
benefits	18	43,970,386	42,742,510
Warehousing and delivery		26,075,964	47,935,715
Depreciation and amortization	9, 19	12,820,052	12,434,257
Taxes and licenses		5,442,298	3,985,973
Utilities		2,239,733	3,521,377
Insurance		1,787,795	2,123,012
Transportation and travel		1,120,676	1,715,796
Janitorial services		742,622	1,337,530
Representation		728,252	1,403,849
Office supplies		668,445	939,138
Repair and maintenance		226,192	739,313
Professional fees		202,520	530,246
Provision for probable loss	11	-	8,153,093
Miscellaneous		789,725	1,568,956
		P158,406,307	P269,225,046

17. Other Charges - net

This account consists of:

	Note	2019	2018 (As restated - Note 24)
Interest expense	12, 13, 19, 23	(P24,951,433)	(P20,337,987)
Foreign exchange gain (loss) - net	21	3,683,336	(1.044,792)
Interest income	5	1,398,227	354,578
Bank charges		(864,601)	(397,461)
Others - net		160,714	-
		(P20,573,757)	(P21,425,662)

18. Retirement Benefits Liability

The Company has an unfunded, non-contributory, defined benefits retirement plan covering rall of its regular and full-time employees. Costs are determined in accordance with the actuarial studies made for the plan. Under the plan, the employees are entitled to retirement benefits equivalent to an amount computed based on Republic Act No. 7641, *Retirement Pay Law*, equivalent to one-half month's salary for every year of service, with six (6) months or more of service considered as one year.

The succeeding table summarizes the components of retirement benefits cost under a defined benefits retirement plan recognized in profit or loss and the amount of retirement benefits liability recognized in the statements of financial position. Annual cost is determined using the projected unit credit method. The Company's latest actuarial valuation date is December 31, 2019.

The table below shows the present value of the defined benefits retirement obligation/ retirement benefits liability and its components as at December 31:

	2019	2018
Balance at beginning of year	P6,562,556	P14,233,985
Recognized in Profit or Loss		
Current service cost	637,948	581,737
Interest expense	492,192	765,789
	1,130,140	1,347,526
Included in Other Comprehensive Income		
Actuarial loss (gain) arising from:		
Financial assumptions	1,539,531	(3,614,998)
Experience adjustments	(28,602)	830,744
Demographic assumptions		(6,234,701)
	1,510,929	(9,018,955)
Balance at end of year	P9,203,625	P6,562,556

The retirement benefits costs is recognized as part of "Salaries, wages, and other employee benefits" under "Operating expenses" in profit or loss (see Note 16).

The plan exposes the Company to actuarial risks such as interest rate risk, longevity risk and salary risk as follows:

Interest Risk

The present value of the defined benefits obligation is calculated using a discount rate determined by reference to market yields to government bonds. Generally, a decrease in the interest rate of a reference government bonds will increase the plan obligation.

Longevity and Salary Risks

The present value of the defined benefits obligation is calculated by reference to the best estimate of the mortality of the plan participants both during and after their employment and to their future salaries. Consequently, increases in the life expectancy and salary of the plan participants will result in an increase in the plan obligation.

The principal actuarial assumptions (in percentages) as at December 31 used to determine retirement benefits liability are as follows:

	2019	2018
Discount rate	5.18%	7.50%
Salary increase rate	8.00%	8.00%

Assumptions for mortality and disability rates are based on published statistics and mortality and disability tables.

The weighted average duration of the benefit payments is approximately 8.4 years and 7.7 years as at December 31, 2019 and 2018, respectively.

Sensitivity Analysis

Reasonably possible changes at the reporting date to one of the relevant actuarial assumptions, holding other assumptions constant, would have affected the defined benefits obligation by the amounts shown below:

	20	19	20	18
	Defined Benefits	Obligation	Defined Benefits	S Obligation
	1 Percent	1 Percent 1 Percent		1 Percent
	Increase	Decrease	Increase	Decrease
Discount rate	(P720,182)	P823,851	(P476,084)	P535,575
Future salary growth	793,010	(708,698)	527,757	(478, 187)

Although the analysis does not take into account the full distribution of cash flows expected under the plan, it does provide an approximation of the sensitivity of the assumption shown.

It should be noted that in the event a benefit claim arises under that plan, the benefits shall be due and payable from the Company.

Funding Arrangements

The plan is unfunded and non-contributory. Benefit claims under the defined benefits retirement obligation are paid directly by the Company when they become due.

Asset-liability Matching

The Company does not perform any ALM study. The Company has no plan assets to match against liabilities under the retirement plan.

Maturity analysis of the benefit payments as at December 31 follow:

Defined Benefits Obligation	Carrying Amount	Contractual Cash Flows	Within 1 Year	Within 1-5 Years	More than 5 Years
2019	P9,203,625	P10,698,659	P -	P4,383,215	P6,315,444
2018	P6,562,556	P10,040,406	Р-	P708,262	P9,332,144

19. Lease Agreements

The significant lease agreements entered into by the Company are as follows:

- a. The Company leases from an entity under common control its office space with total area of 408.5 square meters for a term of three (3) years until July 15, 2018, renewable under terms and condition agreed upon by both parties. This lease agreement was subsequently renewed for three (3) years from July 16, 2018 to July 16, 2021 (see Note 12).
- b. On February 20, 2015, the Company entered into a lease agreement with a third party for a covered warehouse and office building located at 3270 Gasanco Compound, Merville Annex Road, Pasay City for a term of five (5) years from April 1, 2015 to March 31, 2020, renewable upon agreement by both parties. Escalation rate is 5% starting second year and 10% starting fourth year.

The lease agreements provide for, among others, security deposits amounting to P3,203,153 and P2,807,854 as at December 31, 2019 and 2018, respectively, which are shown as "Refundable deposits" in the statements of financial position.

On transition to PFRS 16, the Company recognized right-of-use assets in relation to the lease agreements (a) and (b). As at January 1, 2018, the right-of-use assets and lease liabilities recognized amounted to P16,973,987 and P20,068,702, respectively.

The movement of the right-of-use assets and lease liabilities for the years ended December 31, 2019 and 2018 are as follows:

i. Right-of-Use Assets

			2018 (As restated -
	Note	2019	see Note 24)
Balance at beginning of year		P14,626,093	P16,973,987 7,105,609
Additions Amortization charge for the year	16	(9,775,001)	(9,453,503)
Balance at end of year		P4,851,092	P14,626,093

ii. Lease Liabilities

	Note	2019	2018 (As restated - see Note 24)
Balance at beginning of year		P17,526,134	P20,068,702
Additions		•	7,105,609
Interest charge for the year Payments made:	17	587,141	798,137
Principal portion of lease liabilities	23	(10,833,018)	(9,648,177)
Interest expense	23	(587,141)	(798,137)
Balance at end of year		P6,693,116	P17,526,134

Maturity analyses of the undiscounted lease liabilities as at December 31, 2019 and 2018 are as follows:

	Undiscounted Lease Payments	Interest	Present Value of Lease Liabilities
Not later than one year Later than one year but not later	P5,596,124	P171,360	P5,424,764
than five years	1,290,665	22,313	1,268,352
Balance at December 31, 2019	P6,886,789	P193,673	P6,693,116
•	Undiscounted Lease Payments	Interest	Present Value of Lease Liabilities
Not later than one year Later than one year but not later	P11,449,597	P616,579	P10,833,018
than five years	6,886,789	193,673	6,693,116
Balance at December 31, 2018	P18,336,386	P810,252	P17,526,134

The Company's lease liabilities classified in the statements of financial position are as follows:

		2018	2017
		(As restated -	(As restated -
	2019	see Note 24)	see Note 24)
Current	P5,424,764	P10,833,018	P8,520,876
Noncurrent	1,268,352	6,693,116	11,547,826
	P6,693,116	P17,526,134	P20,068,702

iii. Amounts Recognized in Profit or Loss

	Note	2019	2018 (As restated - see Note 24)
Amortization expense	16	P9,775,001	P9,453,503
Interest on lease liabilities	17	587,141	798,137
		P10,362,142	P10,251,640

iv. Amounts Recognized in the Statements of Cash Flows

		2018
		(As restated -
	2019	see Note 24)
Total cash outflows for leases	P11,420,159	P10,446,314

20. Income Taxes

The components of provision for income tax are shown below:

	2019	2018
Current	P19,139,647	P14,611,436
Deferred	667,930	(418,143)
*	P19,807,577	P14,193,293

Current provision for income tax represents regular corporate income tax in 2019 and 2018.

The reconciliation of the provision for income tax computed at the statutory income tax rate and the provision for income tax shown in profit or loss for the years ended December 31 is as follows:

	2019	2018
Income before income tax	P66,846,716	P66,525,619
Provision for income tax computed at statutory income tax rate of 30% Additions to (reductions in) income taxes resulting from the tax effects of:	P20,054,015	P19,957,686
Interest income subjected to final tax Other adjustments	(419,468) 173,030	(106,373) (5,658,020)
Provision for income tax	P19,807,577	P14,193,293

The components of the Company's net deferred income tax assets are as follows:

	2019	2018
Retirement benefits liability	P2,761,087	P1,968,767
Effect of PFRS 16	552,608	870,013
Allowance for expected credit losses on trade		
receivables	786,277	786,277
Unrealized foreign exchange loss (gain)	(394,599)	294,968
	P3,705,373	P3,920,025

The movements of net deferred income tax assets are accounted for as follows:

	2019	2018
Amount charged to profit or loss Amount charged to OCI relating to	(P667,930)	P418,143
remeasurement on retirement benefits	453,278	(2,705,687)
Net decrease in deferred income tax assets	(P214,652)	(P2,287,544)

21. Financial Risk and Capital Management Objectives and Policies

Objectives and Policies

The Company's BOD has overall responsibility for the establishment and oversight of the Company's risk management framework.

The Company's financial instruments comprise of cash in banks, trade and other receivables, refundable deposits, trade and other payables, due to related parties, loan payable and dividend payable.

The Company's financial instruments comprise of cash in banks, trade and other receivables, refundable deposits, trade and other payables, due to related parties, loan payable and dividend payable.

The main objectives of the Company's financial risk management are as follows:

- to identify and monitor such risks on an ongoing basis;
- to minimize and mitigate such risks; and
- to provide a degree of certainty about costs.

The Company's finance and treasury functions operate as a centralized service for managing financial risks and activities as well as providing optimum investment yield and cost-efficient funding for the Company.

The Company has exposure to the following risks from its use of financial instruments:

- Credit Risk
- Liquidity Risk
- Market Risk

This note presents information about the Company's exposure to each of the above risks, the Company's objectives, policies and processes for measuring and managing risks, and the Company's management of capital.

There were no changes in the exposures to each of the above risks and to the Company's objectives, policies and processes for measuring and managing the risk from the previous period. The policies for managing specific risks are summarized below:

Credit Risk

Credit risk represents the risk of loss the Company would incur if credit customers and counterparties fail to perform their contractual obligations. The Company's credit risk arises from the Company's use of its financial assets. Credit risk management involves entering into financial transactions only with counterparties with acceptable credit rating.

The carrying amount of financial assets represents the maximum credit exposure to credit risk as at December 31 as follows:

	Note	2019	2018
Cash in banks	5	P229,150,415	P130,655,881
Trade and other receivables - net	6	498,147,551	796,755,289
Refundable deposits	19	3,203,153	2,807,854
		P730,501,119	P930,219,024

As at December 31, 2019 and 2018, the aging per class of financial assets is as follows:

	Neither	Past	Due but not Im	paired		
	Past Due nor Impaired	1 to 30 Days	31 to 60 Days	More than 60 Days	Impaired	Total
Cash in banks	P229,150,415	P -	P -	P -	Р.	P229,150,415
Trade and other						
receivables	294,771,165	118,622,452	35,351,475	49,402,459	2,620,922	500,768,473
Refundable deposits	3,203,153					3,203,153
	P527,124,733	P118,622,452	P35,351,475	P49,402,459	P2,620,922	P733,122,041
		+				
	Neither	Past	Due but not imp	aired		
	Past Due nor	1 to 30	31 to 60	More than		
	Impaired	Days	Days	60 Days	Impaired	Tota
Cash in banks	P130.655.881	Р-	Р.	Р.	P -	P130.655.881
	,,,		·			
Trade and other						
receivables	504,681,127	121,565,128	47,812,232	122,696,802	2,620,922	799,376,211
	504,681,127 2,807,854	121,565,128	47,812,232	122,696,802	2,620,922	799,376,211 2,807,854

Based on the historical default rates, the Company believes that other than the specifically impaired trade and other receivables, no additional allowance for expected credit losses is necessary in respect of trade and other receivables that are past due but not impaired because such accounts relate to customers that have good payment records with the Company. On the other hand, the Company believes that no expected credit loss is necessary in respect of other financial assets since they are neither past due nor impaired.

The Company's policy is to enter into transactions with a diversity of credit worthy parties to mitigate any significant concentration of credit risk. There is no significant concentration of credit risk within the Company.

As at December 31, 2019 and 2018, the Company does not expect any counterparty, other than trade customers, to fail in meeting its obligations, thus, related risk is deemed to be insignificant.

Credit Quality

In monitoring and controlling credit extended to counterparty, the Company adopts a comprehensive credit rating system based on financial and non-financial assessments of its customers. Financial factors being considered comprised of the financial standing of the customer while the nonfinancial aspects include but are not limited to the assessment of the customer's nature of business, management profile, industry background, payment habit and both present and potential business dealings with the Company.

The credit quality of the Company's financial assets that are neither past due nor impaired as at December 31, 2019 and 2018 are as follows:

	December 31, 2019			
	High Grade	Standard Grade	Substandard Grade	Total
Cash in banks	P229,150,415	Р-	P -	P229,150,415
Trade and other receivables		294,771,165	•	294,771,165
Refundable deposits		3,203,153		3,203,153
	P229,150,415	P297,974,318	P -	P527,124,733

	December 31, 2018			
	High Grade	Standard Grade	Substandard Grade	Total
Cash in banks	P130,655,881	Р-	Ρ-	P130,655,881
Trade and other receivables		504,681,127	-	504,681,127
Refundable deposits		2,807,854	-	2,807,854
	P130,655,881	P507,488,981	P -	P638,144,862

The Company assessed the credit quality of the financial assets that are neither past due nor impaired as follows:

- a. Cash in banks were assessed as high grade since these are deposited in reputable banks with a good credit standing, which have a low probability of insolvency and can be withdrawn anytime. The credit quality of these financial assets is considered to be high grade.
- b. High grade trade and other receivables pertain to those receivables from customers who consistently pay before the maturity date. Standard grade trade and other receivables include those that are collected on their due dates even without an effort from the Company to follow them up while receivables which are collected on their due dates provided that Company made a persistent effort to collect them are included under substandard grade receivables.
- c. Standard grade for refundable deposits pertains to unsecured rental deposit related to the Company's lease commitment.

ECL Assessment

The Company allocates each exposure to a credit risk on data that are determined to be predictive of the risk of loss (including but not limited to external ratings, audited financial assets, management accounts and cash flow projections and available press information about customers) and applying expected credit judgment. Credit risk grades are defined using qualitative and quantitative factors that are indicative of the risk of default.

In measuring the expected credit losses, trade and other receivables have been assessed on a collective basis as they pose shared credit risk characteristics. They have been grouped based on the days past due.

The following table provides information about the exposure to credit risk for trade and other receivables as at December 31, 2019 and 2018:

	December 31, 2019		
	Gross Carrying Amount	Expected Credit Loss Allowance	Credit- impaired
Current (not past due)	P294,771,165	Р-	No
1-30 days past due	118,622,452		No
31-60 days past due	35,351,475	-	No
61-90 days past due	13,818,532	-	No
91-180 days past due	11,747,312	-	No
181-360 days past due	22,991,644	-	No
More than 360 days past due	3,465,893	2,620,922	Yes
	P500,768,473	P2,620,922	

	December 31, 2018			
	Expected			
	Gross Carrying Amount	Credit Loss Allowance	Credit- impaired	
Current (not past due)	P504,681,127	P -	No	
1-30 days past due	121,565,128	-	No	
31-60 days past due	47,812,232	-	No	
61-90 days past due	34,833,626	-	No	
91-180 days past due	29,149,660	-	No	
181-360 days past due	38,807,876	-	No	
More than 360 days past due	22,526,562	2,620,922	Yes	
	P799,376,211	P2,620,922		

The Company applies the simplified approach in providing for expected credit losses prescribed by PFRS 9, which permits the use of the lifetime expected loss provision and applies a provision matrix.

The maturity of the Company's receivables is less than one year so the lifetime expected credit losses and the 12-month expected credit losses are similar.

Exposures within each credit risk grade are assessed based on delinquency and actual credit loss experience. The Company considered both historical loss rate and forward-looking assumptions. The Company assessed that the impact of forward-looking assumptions is immaterial.

Liquidity Risk

The following are the contractual maturities of financial assets and financial liabilities, including estimated interest payments and excluding the impact of netting agreements:

As at December 31, 2019			
Carrying	Contractual	Within	
Amount	Cash Flows	1 Year	1 to 5 Years
P229,150,415	P229,150,415	P229,150,415	Р-
498,147,551	498,147,551	498,147,551	-
3,203,153	3,203,153		3,203,153
P730,501,119	P730,501,119	P727,297,966	P3,203,153
	Amount P229,150,415 498,147,551 3,203,153	Carrying Amount Contractual Cash Flows P229,150,415 P229,150,415 498,147,551 498,147,551 3,203,153 3,203,153	Carrying Amount Contractual Cash Flows Within 1 Year P229,150,415 P229,150,415 P229,150,415 498,147,551 498,147,551 498,147,551 3,203,153 3,203,153 -

	As at December 31, 2019				
	Carrying Amount	Contractual Cash Flows	Within 1 Year	1 to 5 Years	
Financial Liabilities					
Trade and other					
payables*	P133,784,189	P133,784,189	P133,784,189	P -	
Loan payable	313,000,000	314,852,377	314,852,377		
Due to related parties	192,851,618	193,913,910	193,913,910		
Dividend payable	100,000,000	100,000,000	100,000,000	-	
Lease liabilities	6,693,116	6,886,789	5,596,124	1,290,665	
	P746,328,923	P749,437,265	P748,146,600	P1,290,665	

^{*}Excluding payables to government agencies and provision.

	As at December 31, 2018			
	Carrying Amount	Contractual Cash Flows	Within 1 Year	1 to 5 Years
Financial Assets				
Cash in banks	P130,655,881	P130,655,881	P130,655,881	Р-
Trade and other				
receivables - net	796,755,289	796,755,289	796,755,289	-
Refundable deposits	2,807,854	2,807,854		2,807,854
	P930,219,024	P930,219,024	P927,411,170	P2,807,854

	As at December 31, 2018				
	Carrying	Contractual	Within		
	Amount	Cash Flows	1 Year	1 to 5 Years	
Financial Liabilities					
Trade and other					
payables*	P201,101,104	P201,101,104	P201,101,104	Р-	
Loan payable	357,000,000	359,782,767	359,782,767		
Due to related parties	297,700,000	301,015,599	301,015,599		
Dividend payable	100,000,000	100,000,000	100,000,000	-	
Lease liabilities	17,526,134	18,336,386	11,449,597	6,886,789	
	P973,327,238	P980,235,856	P973,349,067	P6,886,789	

^{*}Excluding payables to government agencies and provision.

It is not expected that the cash flows included in the maturity analysis could occur significantly earlier, or at significantly different amounts.

Market Risk

Market risk is the risk that changes in market prices, such as foreign exchange rates, interest rates and other market prices will affect the Company's income or the value of its holdings of financial instruments. The objective of market risk management is to manage and control market risk exposures within acceptable parameters, while optimizing the return. The Company is subject to foreign currency risk.

Foreign Currency Risk

The Company's foreign currency denominated assets and liabilities as at December 31, 2019 and 2018 are as follows:

		As at December 31, 2019						
			Net Foreign					
Currency	Financial Assets	Financial Liabilities	Currency Liabilities	Exchange Rate	PHP Equivalent			
USD	:	1,674,832 439,285	(1,674,832) (439,285)	50.74	(84,980,976) (24,753,710)			
EUR				56.35				
AUD		434,133	(434,133)	35.26	(15,307,530)			
GBP	791		791	65.99	52,198			
					(124,990,018)			

Currency		As at December 31, 2018					
	Financial Assets	Financial Liabilities	Net Foreign Currency Liabilities	Exchange Rate	PHP Equivalent		
USD		437,722	(437,722)	52.72	(23,076,704)		
GBP		8,318	(8,318)	66.73	(555,060)		
					(23,631,764)		

Net foreign exchange gain recognized in profit or loss amounted to P3,683,336 for the year ended December 31, 2019 and net foreign exchange loss recognized in profit or loss amounted to P1,044,792 for the year ended December 31, 2018 (see Note 17).

Sensitivity Analysis

The following table demonstrates sensitivity of cash flows due to changes in foreign exchange rates with all variables held constant.

		December 31, 2019
	Percentage Increase in Foreign Exchange Rates	Effect in Income after Income Tax
USD	3.76%	P2,236,699 decrease
EUR	6.57%	1,138,423 decrease
AUD	4.88%	522,905 decrease
GRB	1.11%	406 decrease
	[December 31, 2018
	Percentage	Effect in
	Increase in Foreign	Income after
	Exchange Rates	Income Tax
USD	6%	P902,640 decrease
GRB	0.58%	2,237 decrease

Changes in foreign exchange rates are based on the average of the banks' forecasted closing exchange rates during the first quarter of the following calendar year. A movement in the opposite direction would increase/decrease income before income tax by the same amount, on the basis that all other variables remains constant.

Capital Management

The Company's objectives, when managing capital, are to increase the value of stockholders' investment and maintain high growth by applying free cash flows to selective investments that would further the Company's worth. The Company sets strategies with the objective of establishing a versatile and resourceful financial management and capital structure.

The Company defines capital as paid-in capital stock, additional paid-in capital and retained earnings. Other components of equity are excluded from capital for purposes of capital management. Profiles for capital ratios are set in the light of changes in the Company's external environment and the risks underlying the Company's business operations and industry.

The Company is not subject to externally-imposed capital requirements.

22. Fair Values of Financial Instruments

Cash, Trade and Other Receivables, Trade and Other Payables and Dividends Payable

The carrying amounts of the Company's cash, trade and other receivables, trade and other payables (excluding provision and payables to government agencies) and dividends payable approximate their fair values due to the short-term maturities of these financial instruments.

Refundable Deposits

The carrying amount of refundable deposit approximates its fair values as the impact of discounting is not significant.

Loan Payable and Due to Related Parties

The estimated fair values of loan payable and due to related parties are based on the present value of expected future cash flows using the applicable market rates for similar types of loans at reporting date. The difference between the carrying amount and fair value of loan payable and due to related parties is considered immaterial by management.

Lease Liabilities

The fair value of lease liabilities is based on the prevailing market rates for similar instruments.

The carrying amounts and estimated fair values of the Company's financial assets and financial liabilities as at December 31, 2019 and 2018 are presented below:

	2019		2018		
*	Carrying Amount	Fair Value	Carrying Amount	Fair Value	
Financial Assets Cash Trade and other	P229,950,511	P229,950,511	P130,920 , 946	P130,920,946	
receivables - net Refundable deposits	498,147,551 3,203,153	498,147,551 3,195,001	796,755,289 2,807,854	796,755,289 2,800,706	
	P731,301,215	P731,293,063	P930,484,089	P930,476,941	

	2019		2018	
	Carrying Amount	Fair Value	Carrying Amount	Fair Value
Other Financial Liabilities				
Trade and other payables	P133,784,189	P133,784,189	P201,101,104	P201,101,104
Due to related parties Loan payable	192,851,618 313,000,000	193,913,910 314,852,377	297,700,000 357.000,000	301,015,599 359,782,767
Dividends payable	100,000,000	100,000,000	100,000,000	100,000,000
Lease liabilities	6,693,116	6,767,071	17,526,134	17,266,698
	P746,328,923	P749,317,547	P973,327,238	P979,166,168

23. Reconciliation Between the Opening and Closing Balances for Liabilities Arising from Financing Activities

The reconciliation of movements of liabilities to cash flows arising from financing activities in 2019 and 2018 are as follow:

December 31, 2019	Loan Payable	Accrued Interest	Lease Liabilities	Due to Related Parties	Total
Balances at beginning of year	P357,000,000	P4,103,099	P17,526,134	P297,700,000	P676,329,233
Cashflows from Financing Activities Payments of:					
Loan payable Advances from related	(170,000,000)				(170,000,000)
parties			•	(104,848,382)	(104,848,382)
Lease liabilities	•		(10,833,018)		(10,833,018)
Interest	(23,302,000)	(4,377,891)	(587,141)		(28,267,032)
Proceeds from availment					
of loan payable	126,000,000	-			126,000,000
Interest expense	23,302,000	1,062,292	587,141	-	24,951,433
,	P313,000,000	P787,500	P6,693,116	P192,851,618 Due to	P513,332,234
December 31, 2018	P313,000,000 Loan Payable	Accrued Interest	P6,693,116 Lease Liabilities		
December 31, 2018 Balances at beginning of year		Accrued	Lease	Due to Related	P513,332,234 Total P368,556,202
Balances at beginning of year Cashflows from Financing Activities	Loan Payable	Accrued Interest	Lease Liabilities	Due to Related Parties	Total
Balances at beginning of year Cashflows from Financing Activities Payments of: Loan payable Advances from related	Loan Payable	Accrued Interest	Lease Liabilities	Due to Related Parties	Total P368,556,202
Balances at beginning of year Cashflows from Financing Activities Payments of: Loan payable Advances from related parties	Loan Payable P50,000,000	Accrued Interest	Lease Liabilities P20,068,702	Due to Related Parties	Total P368,556,202 (130,000,000)
Balances at beginning of year Cashflows from Financing Activities Payments of: Loan payable Advances from related parties Lease liabilities	Loan Payable P50,000,000 (130,000,000)	Accrued Interest	Lease Liabilities P20,068,702	Due to Related Parties	Total P368,556,202 (130,000,000)
Balances at beginning of year Cashflows from Financing Activities Payments of: Loan payable Advances from related parties Lease liabilities Interest	Loan Payable P50,000,000	Accrued Interest	Lease Liabilities P20,068,702	Due to Related Parties	Total P368,556,202 (130,000,000)
Balances at beginning of year Cashflows from Financing Activities Payments of: Loan payable Advances from related parties Lease liabilities Interest Proceeds from availment	Loan Payable P50,000,000 (130,000,000)	Accrued Interest	Lease Liabilities P20,068,702	Due to Related Parties	Total P368,556,202 (130,000,000) (9,648,177) (17,022,388)
Balances at beginning of year Cashflows from Financing Activities Payments of: Loan payable Advances from related parties Lease liabilities Interest Proceeds from availment of loan payable	Loan Payable P50,000,000 (130,000,000) (16,224,251) 437,000,000	Accrued Interest P787,500	Lease Liabilities P20,068,702 (9,648,177) (798,137)	Due to Related Parties	Total P368,556,202 (130,000,000) (9,648,177) (17,022,388) 437,000,000
Balances at beginning of year Cashflows from Financing Activities Payments of: Loan payable Advances from related parties Lease liabilities Interest Proceeds from availment of loan payable Interest expense	Loan Payable P50,000,000 (130,000,000)	Accrued Interest	Lease Liabilities P20,068,702 (9,648,177) (798,137)	Due to Related Parties	Total P368,556,202 (130,000,000) (9,648,177) (17,022,388) 437,000,000 20,337,987
Balances at beginning of year Cashflows from Financing Activities Payments of: Loan payable Advances from related parties Lease liabilities Interest Proceeds from availment of loan payable	Loan Payable P50,000,000 (130,000,000) (16,224,251) 437,000,000	Accrued Interest P787,500	Lease Liabilities P20,068,702 (9,648,177) (798,137)	Due to Related Parties	Total P368,556,202 (130,000,000) (9,648,177) (17,022,388) 437,000,000

24. Prior Period Restatements

The Company restated its statements of financial position as at December 31, 2018 and January 1, 2018 and its statement of comprehensive income for the year ended December 31, 2018 in accordance with PAS 8 to recognize the required asset and obligation under PFRS 16 (see Note 3). These restatements have material impact on the statement of financial position and the statement of comprehensive income as at the beginning of the earliest period presented. The following tables summarize the impacts on the Company's financial statements.

December 31, 2018	As Previously Reported	Adjustments	As Restated
Statement of Financial Position			
Right-of-use assets - net	Р -	P14,626,093	P14,626,093
Deferred income tax assets	3,050,013	870,012	3,920,025
Others	1,877,917,668	**	1 877 917 668
Total Assets	P1,880,967,681	P15,496,105	P1,896,463,786
Lease liabilities - current portion	Р -	P10,833,018	P10,833,018
Lease liabilities - net of current portion		6,693,116	6,693,116
Trade and other payables	218,924,769	(1,626,571)	217,298,198
Others	766,889,268	-	766 889 268
Total Liabilities	P985,814,037	P15,899,563	P1,001,713,600
Retained earnings	P737,675,237	(P403,458)	P737,271,779
Others	157,478,407	•	157,478,407
Total Equity	P895,153,644	(P403,458)	P894,750,186
Statement of Comprehensive Income			
Net sales	(P2,368,580,890)	P -	(P2,368,580,890)
Cost of goods sold	2,011,404,563	-	2,011,404,563
Operating expenses	270,211,131	(986,085)	269,225,046
Other charges - net	20,627,525	798,137	21,425,662
Provision for income tax	14,134,891	58,402	14,193,293
Net Income	(P52,202,780)	(P129,546)	(P52,332,326)
Total Comprehensive Income	(P58,516,048)	(P129,546)	(P58,645,594)

December 31, 2018	As Previously Reported	Adjustments	As Restated
Statement of Cash Flows			
Operating Activities			
Income before income tax	P66,337,671	P187,948	Dec 525 610
	P00,337,071	F 107,540	P66,525,619
Adjustments for:	10 500 050	700 407	00 007 007
Interest expense	19,539,850	798,137	20,337,987
Provision for probable loss	8,153,093		8,153,093
Depreciation and amortization	2,980,754	9,453,503	12,434,257
Retirement benefits costs	1,347,526	-	1,347,526
Unrealized foreign exchange loss	983,228	-	983,228
Interest income -	(354,578)		(354,578
Operating income before working capital			
changes	98,987,544	10,439,588	109,427,132
Decrease (increase) in:			
Trade and other receivables - net	(34,770,964)	1.5	(34,770,964
Inventories	129,876,452		129,876,452
Prepaid expenses and other current	123,010,402		120,010,402
assets	(307,590,998)		(307,590,998
Refundable deposits			
Increase (decrease) in:	(485,734)	-	(485,734
Trade and other payables	(79,540,138)	6,726	(79,533,412
Cash used in operations	(193,523,838)	10,446,314	(183,077,524
Income taxes paid	(33,351,153)		(33,351,153
Interest paid	(16,224,251)	(798,137)	(17,022,388
Interest received	354.578	·	354,578
Net cash used in operating activities	(P242,744.664)	P9,648,177	(P233,096,487
Investing Activity			
Additions to property and equipment	(P7,274,121)	Ρ-	(P7,274,121
	(1 7121 T1 121)		(1 · 1 = 1 · 1 · 1 · 1
Financing Activities			
Proceeds from availment of loan payable	P437,000,000	P -	P437,000,000
Payments on loan payable	(130,000,000)		(130,000,000
Payments of lease liabilities	•	(9,648,177)	(9,648,177
Net cash from financing activities	P307,000,000	(P9,648,177)	P297,351,823
THOU CASH HOTH ISTANION & CLIVINGS	1 307,000,000	(1 3,040, 177)	1 201,001,020
	As Previously		
January 1, 2018	Reported	Adjustments	As Restated
	reported	Aujustinents	AS I TESIBLE
Statement of Financial Position			
Right-of-use assets - net	P -	P16,973,987	P16,973,987
Deferred income tax assets	5,279,156	928,413	6,207,569
Others	1,603,671,842	-	1,603,671,842
Total Assets	P1,608,950,998	P17,902,400	P1,626,853,398
Lease liabilities - current portion	P -	P8,520,876	P8.520,876
Lease liabilities - net of current portion		11,547,826	11,547,826
Trade and other payables	286,012,987	(1,633,298)	284,379,689
Others	486,300,415	(1,000,200)	486,300,415
		D10 405 404	
Total Liabilities	P772,313,402	P18,435,404	P790,748,806
Retained earnings	P685,472,457	(P533,004)	P684,939,453
		,	454 465 400
Others	151,165,139	•	151,165,139
Others Total Equity	151,165,139 P836,637,596	(P533,004)	P836,104,592

25. Subsequent Events

On March 8, 2020, under Proclamation 922, the President of the Philippines (the "President") has declared a state of public health emergency due to the spread of the Corona Virus Disease 2019 (COVID-19) in the country. Subsequently on March 16. 2020, under Proclamation 929, the previously declared state of public health emergency was upgraded into a state of calamity. To manage the spread of the COVID-19, the entire Luzon has been placed under an Enhanced Community Quarantine (ECQ), effective from March 17, 2020 until April 12, 2020, which was further extended to May 15, 2020. During the ECQ, a strict home quarantine is implemented in all households, all public transportations were suspended, provision for food and essential health services is regulated and the presence of uniformed military personnel to enforce quarantine procedures is heightened. Liquor bans have also been implemented in several areas under ECQ wherein drinking alcoholic beverages in public areas is prohibited and retail stores are only allowed to sell the same during a limited time in the day. On May 16, 2020 onwards, the Philippine government placed different areas of the country either Modified Enhanced Community Quarantine (MECQ) or General Community Quarantine (GCQ), depending on the assessed risk. Several local government units lifted the liquor bans under MECQ and GCQ, subject to certain restrictions.

Since the Company's primary operation is the importation and distribution of wines and spirits, the Company was only able to operate limitedly amidst the quarantine period. Moreover, the Company continues to have a skeletal workforce to oversee and make sure facilities, vital equipment, sanitation and security are adequately and properly maintained.

The Company has assessed that the ECQ being implemented by the government will have a potential unfavorable impact on the Company's revenues including the collection of its receivables, among others. However, the quantitative impact of this event on the Company's financial performance for the succeeding quarters is not yet determinable at this date. Nonetheless, the expected decline in operations does not pose a material uncertainty on the Company's ability to continue as a going concern.

26. Supplementary Information Required by the Bureau of Internal Revenue (BIR) under Revenue Regulations No. 15-2010

In addition to the disclosures mandated under PFRS, and such other standards and/or conventions as may be adopted, companies are required by the BIR to provide in the notes to financial statements, certain supplementary information for the taxable year. The amounts relating to such information may not necessarily be the same with those amounts disclosed in the financial statements which were prepared in accordance with PFRS. The following are the tax information required for the taxable year ended December 31, 2019:

a. VAT

1. Output VAT	P187,935,581
Account title used:	
Basis of the Output VAT:	
Vatable sales	P1,566,129,838
Zero rated sales	36,176,785
Exempt sales	737,004
	P1,603,043,627

2. Input VAT	
Balance at beginning of year	P13,062,393
Current year's domestic purchases: a. Goods for resale/manufacture or further	
processing	159,669,116
b. Goods other than for resale or manufacture	153,003,170
c. Services lodged under other accounts	13,468,637
VAT payments and other adjustments	6,255,628
VAT credits used	(187,935,581
Balance at end of year	P4,520,193
Customs Duties and Tariff Fees	
Landed cost of imports	P1,143,989,000
Customs duties and tariff fees paid or accrued	71,489,553
	P1,215,478,553
Excise Taxes	
Imported excisable items wines and liquor	P201,223,810
·	P201,223,810
Imported excisable items wines and liquor Documentary Stamp Tax On borrowings	P3,273,168
Imported excisable items wines and liquor Documentary Stamp Tax	P3,273,168
Imported excisable items wines and liquor Documentary Stamp Tax On borrowings	P3,273,168 710,157
Imported excisable items wines and liquor Documentary Stamp Tax On borrowings	P3,273,168 710,157
Imported excisable items wines and liquor Documentary Stamp Tax On borrowings On purchase of stocks Withholding Taxes Tax on compensation and benefits	P3,273,168 710,157 P3,983,325 P5,023,551
Imported excisable items wines and liquor Documentary Stamp Tax On borrowings On purchase of stocks Withholding Taxes	P3,273,168 710,157 P3,983,325 P5,023,551
Imported excisable items wines and liquor Documentary Stamp Tax On borrowings On purchase of stocks Withholding Taxes Tax on compensation and benefits	P3,273,168 710,157 P3,983,325 P5,023,551 4,427,945
Imported excisable items wines and liquor Documentary Stamp Tax On borrowings On purchase of stocks Withholding Taxes Tax on compensation and benefits	P3,273,168 710,157 P3,983,325 P5,023,551 4,427,945
Imported excisable items wines and liquor Documentary Stamp Tax On borrowings On purchase of stocks Withholding Taxes Tax on compensation and benefits Expanded withholding taxes All Other Taxes (Local and National) Other taxes paid during the year recognized under "Taxes and licenses" Account under Operating	P3,273,168 710,157 P3,983,325 P5,023,551 4,427,945
Imported excisable items wines and liquor Documentary Stamp Tax On borrowings On purchase of stocks Withholding Taxes Tax on compensation and benefits Expanded withholding taxes All Other Taxes (Local and National) Other taxes paid during the year recognized under "Taxes and licenses" Account under Operating Expenses	P3,273,168 710,157 P3,983,325 P5,023,551 4,427,945 P9,451,496
Imported excisable items wines and liquor Documentary Stamp Tax On borrowings On purchase of stocks Withholding Taxes Tax on compensation and benefits Expanded withholding taxes All Other Taxes (Local and National) Other taxes paid during the year recognized under "Taxes and licenses" Account under Operating Expenses License and permit fees	P3,273,168 710,157 P3,983,325 P5,023,551 4,427,945 P9,451,496
Imported excisable items wines and liquor Documentary Stamp Tax On borrowings On purchase of stocks Withholding Taxes Tax on compensation and benefits Expanded withholding taxes All Other Taxes (Local and National) Other taxes paid during the year recognized under "Taxes and licenses" Account under Operating Expenses	P3,273,168 710,157 P3,983,325 P5,023,551 4,427,945 P9,451,496 P1,154,391 304,582 P1,458,973

g. Tax Cases and Assessments

On June 19, 2019, the Company received a Preliminary Assessment Notice (PAN) covering Income Tax, Value Added Tax, Withholding Tax on Compensation and Documentary Stamp Tax for the taxable year 2018. The initial deficiency assessment based on preliminary investigation amounted to P4.1 million. The Company paid the deficiency tax in 2019.

Information on tariff fees paid or accrued, are not applicable since the Company did not enter into transactions which will result to payment or accrual of such taxes.

"ANNEX D-4"



STATEMENT OF MANAGEMENT'S RESPONSIBILITY FOR ANNUAL INCOME TAX RETURN

The Management of Premier Wine and Spirits, Inc. ("the Company") is responsible for all information and representations contained in the Annual Income Tax Return for the year ended December 31, 2018. Management is likewise responsible for all information and representations contained in the financial statements accompanying the Annual Income Tax Return covering the same reporting period. Furthermore, the Management is responsible for all information and representations contained in all the other tax returns filed for the reporting period, including, but not limited, to the value added tax returns, withholding tax returns, documentary stamp tax returns, and any and all other tax returns.

In this regard, the Management affirms that the attached audited financial statements for the year ended December 31, 2018 and the accompanying Annual Income Tax Return are in accordance with the books and records of Premier Wine and Spirits, Inc., complete and correct in all material respects. Management likewise affirms that:

- (a) the Annual Income Tax Return has been prepared in accordance with the provisions of the National Internal Revenue Code, as amended, and pertinent tax regulations and other issuances of the Department of Finance and the Bureau of Internal Revenue;
- (b) any disparity of figures in the submitted reports arising from the preparation of financial statements pursuant to financial accounting standards and the preparation of the income tax return pursuant to tax accounting rules has been reported as reconciling items and maintained in the company's books and records in accordance with the requirements of Revenue Regulations No. 8-2007 and other relevant issuances;

(a) Premier Wine and Spirits, Inc. has filed all applicable tax returns, reports and statements required to be filed under Philippine tax laws for the reporting period, and all taxes and other impositions shown thereon to be due and payable have been paid for the reporting period, except those contested in good faith.

JOSE PAULINO SANTAMARINA Chairman of the Board/President

ROBIN DERRICK CO CHUA Managing Director

EVELYN B. BINANITAN

Treasurer

RECEIVED

DEC 2 9 000

ROGELIO G. ANCHEL

CARL CONTROL CONTROL

Signed this 19th day of November 2020



R.G. Manabat & Co. The KPMG Center, 9/F 6787 Ayala Avenue, Makati City

Philippines 1226

Telephone

+63 (2) 8885 7000

Fax

+63 (2) 8894 1985

Internet

www.home.kpmg/ph

Email

ph-inquiry@kpmg.com

REPORT OF INDEPENDENT AUDITORS TO ACCOMPANY FINANCIAL STATEMENTS FOR FILING WITH THE BUREAU OF INTERNAL REVENUE

The Board of Directors and Stockholders

Premier Wine and Spirits, Inc.

Gate 1, Tabacalera Compound

900 D. Romualdez Street

Paco, Manila

We have audited the accompanying financial statements of Premier Wine and Spirits, Inc. (the "Company"), a wholly-owned subsidiary of Cosco Capital, Inc., for the year ended December 31, 2018, on which we have rendered our report dated November 27, 2020.

In compliance with Revenue Regulations V-20, we are stating that no partner of our Firm is related by consanguinity or affinity to the president, manager or principal stockholders of the Company.

R.G. MANABAT & CO.

GREGORIO I. SAMBRANO, JR.

Partne

CPA License No. 088825

SEC Accreditation No. 1548-AR-1, Group A, valid until December 17, 2021

Tax Identification No. 152-885-329

BIR Accreditation No. 08-001987-36-2018

Issued September 20, 2018; valid until September 19, 2021

PTR No. MKT 8116783

Issued January 2, 2020 at Makati City

November 27, 2020 Makati City, Metro Manila

Firm Regulatory Registration & Accreditation:
PRC-BOA Registration No. 0003, valid until November 21, 2023
SEC Accreditation No. 0003-SEC, Group A, valid for five (5) years covering the audit of 2020 to 2024
financial statements (2019 financial statements are covered by SEC Accreditation No. 0004-FR-5)
IC Accreditation No. 0003-IC, Group A, valid for five (5) years covering the audit of 2020 to 2024
financial statements (2019 financial statements are covered by IC Circular Letter (CL) No. 2019-39, Transition clause)
RSP Accreditation No. 0003-BSP, Group A valid for five (5) years covering the audit of 2020 to 2024
trinancial statements (2019 financial statements are covered by 6SP Monetary Board Resolution No. 2161, Transition clause)



R.G. Manabat & Co. The KPMG Center, 9/F 6787 Ayala Avenue, Makati City Philippines 1226

Telephone +63 (2) 8885 7000 Fax +63 (2) 8894 1985 Internet www.home.kpmg/ph Email ph-inquiry@kpmg.com

REPORT OF INDEPENDENT AUDITORS

The Board of Directors and Stockholders

Premier Wine and Spirits, Inc.

Gate 1, Tabacalera Compound

900 D. Romualdez Street

Paco, Manila

Report on the Audit of the Financial Statements

Opinion

We have audited the financial statements of Premier Wine and Spirits, Inc. (the "Company"), a wholly-owned subsidiary of Cosco Capital, Inc., which comprise the statements of financial position as at December 31, 2018 and 2017, and the statements of comprehensive income, statements of changes in equity and statements of cash flows for the years then ended, and notes, comprising significant accounting policies and other explanatory information.

In our opinion, the accompanying financial statements present fairly, in all material respects, the financial position of the Company as at December 31, 2018 and 2017, and its financial performance and its cash flows for the years then ended in accordance with Philippine Financial Reporting Standards (PFRST CERVED)

(D) (EL 5 9 ET)

Basis for Opinion

We conducted our audits in accordance with Philippine Standards on Auditing (PSA). Our responsibilities under those standards are further described in the Auditors' Responsibilities for the Audit of the Financial Statements section of our report. We are independent of the Company in accordance with the Code of Ethics for Professional Accountants in the Philippines (Code of Ethics) together with the ethical requirements that are relevant to our audits of the financial statements in the Philippines, and we have fulfilled our other ethical responsibilities in accordance with these requirements and the Code of Ethics. We believe that the audit evidence we have obtained is sufficient and appropriate to provide a basis for our opinion.

Firm Regulatory Registration & Accreditation:
PRC-BOA Registration No. 6003, valid until November 21, 2023
SEC Accreditation No. 0003-SEC, Group A, valid for five (5) years covering the audit of 2020 to 2024
financial statements (2019 financial statements are covered by SEC Accreditation No. 0004-FR-5)
IC Accreditation No. 0003-IC, Group A, valid for five (5) years covering the audit of 2020 to 2024
financial statements (2019 financial statements are covered by IC Circular Letter (Ct.) No. 2019-39, Transition clause)
BSP Accreditation No. 0003-BSP, Group A, valid for five (5) years covering the audit of 2020 to 2024
financial statements (2019 financial stalements are covered by BSP Monetary Board Resolution No. 2161 Transition clause)



Responsibilities of Management and the Board of Directors for the Financial Statements

Management is responsible for the preparation and fair presentation of the financial statements in accordance with PFRS, and for such internal control as management determines is necessary to enable the preparation of financial statements that are free from material misstatement, whether due to fraud or error.

In preparing the financial statements, management is responsible for assessing the Company's ability to continue as a going concern, disclosing, as applicable, matters related to going concern and using the going concern basis of accounting unless management either intends to liquidate the Company or to cease operations, or has no realistic alternative but to do so.

The Board of Directors is responsible for overseeing the Company's financial reporting process.

Auditors' Responsibilities for the Audit of the Financial Statements

Our objectives are to obtain reasonable assurance about whether the financial statements as a whole are free from material misstatement, whether due to fraud or error, and to issue an auditors' report that includes our opinion. Reasonable assurance is a high level of assurance, but is not a guarantee that an audit conducted in accordance with PSA will always detect a material misstatement when it exists. Misstatements can arise from fraud or error and are considered material if, individually or in the aggregate, they could reasonably be expected to influence the economic decisions of users taken on the basis of these financial statements.

As part of an audit in accordance with PSA, we exercise professional judgment and maintain professional skepticism throughout the audits. We also:

- Identify and assess the risks of material misstatement of the financial statements, whether due to fraud or error, design and perform audit procedures responsive to those risks, and obtain audit evidence that is sufficient and appropriate to provide a basis for our opinion. The risk of not detecting a material misstatement resulting from fraud is higher than for one resulting from error, as fraud may involve collusion, forgery, intentional omissions, misrepresentations, or the override of internal control.
- Obtain an understanding of internal control relevant to the audits in order to design
 audit procedures that are appropriate in the circumstances, but not for the purpose
 of expressing an opinion on the effectiveness of the Company's internal control.
- Evaluate the appropriateness of accounting policies used and the reasonableness of accounting estimates and related disclosures made by manadement.
- Conclude on the appropriateness of management's use of the going concern basis of accounting and, based on the audit evidence obtained, whether a material uncertainty exists related to events or conditions that may cast significant doubt on the Company's ability to continue as a going concern. If we conclude that a material uncertainty exists, we are required to draw attention in our auditors' report to the related disclosures in the financial statements or, if such disclosures are inadequate, to modify our opinion. Our conclusions are based on the audit evidence obtained up to the date of our auditors' report. However, future events or conditions may cause the Company to cease to continue as a going concern.

Evaluate the overall presentation, structure and content of the financial statements, including the disclosures, and whether the financial statements represent the underlying transactions and events in a manner that achieves fair presentation.

We communicate with the Board of Directors and management regarding, among other matters, the planned scope and timing of the audits and significant audit findings, including any significant deficiencies in internal control that we identify during our audits.

Report on the Supplementary Information Required Under Revenue Regulations No. 15-2010 of the Bureau of Internal Revenue

Our audits were conducted for the purpose of forming an opinion on the basic financial statements taken as a whole. The supplementary information in Note 24 to financial statements is presented for purposes of filing with the Bureau of Internal Revenue and is not a required part of the basic financial statements. Such supplementary information is the responsibility of management. The supplementary information has been subjected to the auditing procedures applied in our audits of the basic financial statements. In our opinion, the supplementary information is fairly stated in all material respects in relation to the basic financial statements taken as a whole.

R.G. MANABAT & CO.

Gregorio I. Sambrano, JR.
Partner

CPA License No. 088825

SEC Accreditation No. 1548-AR-1, Group A, valid until December 17, 2021

Tax Identification No. 152-885-329

BIR Accreditation No. 08-001987-36-2018

Issued September 20, 2018; valid until September 19, 2021

PTR No. MKT 8116783

Issued January 2, 2020 at Makati City

November 27, 2020 Makati City, Metro Manila



PREMIER WINE AND SPIRITS, INC. (A Wholly-owned Subsidiary of Cosco Capital, Inc.) STATEMENTS OF FINANCIAL POSITION

		De	ecember 31
	Note	2018	2017
ASSETS			
Current Assets			
Cash	5	P130,920,946	P73,939,731
Trade and other receivables - net	6, 11	796,755,289	761,984,325
Inventories	7, 14	564,920,108	694,796,560
Prepaid expenses and other current assets	8	374,741,173	67,150,175
Total Current Assets	, may	1,867,337,516	1,597,870,791
Noncurrent Assets			
Property and equipment - net	9	7,772,298	3,478,931
Deferred income tax assets	19	3,050,013	5,279,156
Refundable deposits	18	2,807,854	2,322,120
Total Noncurrent Assets		13,630,165	11,080,207
		P1,880,967,681	P1,608,950,998
LIABILITIES AND EQUITY			
Current Liabilities			
Trade and other payables	10, 11	P218,924,769	P286,012,987
Due to related parties	11	297,700,000	297,700,000
Dividends payable	13	100,000,000	100,000,000
Loan payable	12, 22	357,000,000	50,000,000
Income tax payable		5,626,712	24,366,430
Total Current Liabilities		979,251,481	758,079,417
Noncurrent Liability Retirement benefits liability	17	6,562,556	14,233,985
Total Liabilities		985,814,037	772,313,402
Equity			
Capital stock - P100 par value RECEEVED	SAMANO		
Authorized, issued and outstanding -			
1,500,000 shares	13	150,000,000	150,000,000
A state or of the state of the same	0 /	1,500,000	1,500,000
Retained earnings ROSELIO G. ANCHE Rotained earnings	13	737,675,237	685,472,457
Accumulated remeasurements on retirement		,	,
benefits		5,978,407	(334,861
		895,153,644	836,637,596
Total Equity		000,100,077	000,001,000

PREMIER WINE AND SPIRITS, INC. (A Wholly-owned Subsidiary of Cosco Capital, Inc.) STATEMENTS OF COMPREHENSIVE INCOME

		Years Ende	ed December 31
	Note	2018	2017
NET SALES	11	P2,368,580,890	P2,025,391,666
COST OF GOODS SOLD	14	2,011,404,563	1,644,155,615
GROSS PROFIT		357,176,327	381,236,051
OPERATING EXPENSES	15	270,211,131	229,755,167
INCOME FROM OPERATIONS		86,965,196	151,480,884
OTHER CHARGES - Net	16	(20,627,525)	(5,062,689)
INCOME BEFORE INCOME TAX		66,337,671	146,418,195
PROVISION FOR INCOME TAX	19	14,134,891	42,027,731
NET INCOME		52,202,780	104,390,464
OTHER COMPREHENSIVE INCOME			
Item that will never be reclassified to profit or loss in subsequent periods			
Remeasurement gain on retirement benefits	17	9,018,955	-
Deferred income tax expense	19	(2,705,687)	-
		6,313,268	-
TOTAL COMPREHENSIVE INCOME		P58,516,048	P104,390,464



PREMIER WINE AND SPIRITS, INC. (A Wholly-owned Subsidiary of Cosco Capital, Inc.) STATEMENTS OF CHANGES IN EQUITY FOR THE YEARS ENDED DECEMBER 31, 2018 AND 2017

	Capital Stock	Additional Paid-in Capital	Accumulated Remeasurements on Retirement Benefits	Retained Earnings (Note 13)	Total
Balances at December 31, 2016	P150,000,000	P1,500,000	(P334,861)	P581,081,993	P732,247,132
Net income for the year Other comprehensive income	-	-	:	104,390,464 -	104,390,464 -
Total comprehensive income	-			104,390,464	104,390,464
Balances at December 31, 2017	150,000,000	1,500,000	(334,861)	685,472,457	836,637,596
Net income for the year Other comprehensive income	-	-	6,313,268	52,202,780 -	52,202,780 6,313,268
Total comprehensive income	-	-	6,313,268	52,202,780	58,516,048
Balances at December 31, 2018	P150,000,000	P1,500,000	P5,978,407	P737,675,237	P895,153,644

PREMIER WINE AND SPIRITS, INC. (A Wholly-owned Subsidiary of Cosco Capital, Inc.) STATEMENTS OF CASH FLOWS

			d December 31
1 The second sec	Note	2018	2017
CASH FLOWS FROM OPERATING			
ACTIVITIES			
Income before income tax		P66,337,671	P146,418,195
Adjustments for:			
	12, 16, 22	19,539,850	3,719,770
Provision for probable losses	10, 15	8,153,093	5,747,925
Depreciation and amortization	9, 15	2,980,754	2,051,051
Retirement benefits costs	17	1,347,526	2,273,883
Unrealized foreign exchange losses		983,228	742,274
Interest income	5, 1 6	(354,578)	(80,816)
Impairment loss on creditable withholding			
taxes	15		4,426,092
Operating income before working capital			
changes		98,987,544	165,298,374
Decrease (increase) in:			
Trade and other receivables - net		(34,770,964)	(11,671,143)
Inventories		129,876,452	(177,228,488)
Prepaid expenses and other current assets		(307,590,998)	21,318,072
Refundable deposits		(485,734)	(115,000)
Increase (decrease) in:		, , ,	•
Trade and other payables		(79,540,138)	86,413,854
Due to related parties			58,200,000
Cash generated from (used in) operations		(193,523,838)	142,215,669
Income taxes paid		(33,351,153)	(58,117,452)
Interest paid	22	(16,224,251)	(3,719,770
Interest received	5, 16	354,578	80,816
Net cash from (used in) operating activities		(242,744,664)	80,459,263
CASH FLOWS FROM AN INVESTING ACTIVITY			
Additions to property and equipment	9	(7,274,121)	(1,040,292
CASH FLOWS FROM FINANCING ACTIVITIES			
Proceeds from availment of loan payable	22	437.000.000	_
Payments on loan payable	22	(130,000,000)	(20,000,000
Net cash from (used in) financing activities		307,000,000	(20,000,000
NET INCREASE IN CASH		56,981,215	59,418,971
CASH AT BEGINNING OF YEAR		73,939,731	14,520,760
CASH AT END OF YEAR	5	P130,920,946	P73,939,731

PREMIER WINE AND SPIRITS, INC. (A Wholly-owned Subsidiary of Cosco Capital, Inc.) NOTES TO FINANCIAL STATEMENTS

1. Reporting Entity

Premier Wine and Spirits, Inc. (the "Company") was incorporated and registered with the Philippine Securities and Exchange Commission (SEC) on June 19, 1996. The Company's primary purpose is to engage in the business of buying, selling, distribution and marketing on a wholesale basis, any and all kinds of beverages, spirits and liquors and to deal in any materials, articles or things required in connection with or incidental to the importation, exportation, manufacturing, marketing or distribution of such products.

The Company is a wholly-owned subsidiary of Cosco Capital, Inc. ("CosCo" or "Parent Company"), a company incorporated in the Philippines. CosCo's shares of stock are listed for trading at the Philippine Stock Exchange (PSE).

The Company's registered office address is at Gate 1, Tabacalera Compound, 900 D. Romualdez Street, Paco, Manila.

2. Basis of Preparation

Statement of Compliance

The financial statements have been prepared in accordance with Philippine Financial Reporting Standards (PFRS). PFRS are based on International Financial Reporting Standards (IFRS) issued by the International Accounting Standards Board (IASB). PFRS which are issued by the Philippine Financial Reporting Standards Council (FRSC), consist of PFRS, Philippine Accounting Standards (PAS), and Philippine Interpretations based on the International Financial Reporting Interpretations Committee (IFRIC) interpretations.

Basis of Measurement

The financial statements have been prepared on the historical cost basis of accounting, except for retirement benefits liability which is measured at the present value of the defined benefits obligation.

Functional and Presentation Currency

The financial statements are measured using the currency of the primary economic environment in which the Company operates. The financial statements are presented in Philippine Peso, which is also the Company's functional currency. All amounts are rounded to the nearest Peso, except when otherwise indicated.

Authorization for Issuance of the Financial Statements

The accompanying financial statements of the Company as at and for the years ended December 31, 2018 and 2017 were approved and authorized for issue by the Board of Directors (BOD) on November 9, 2020.

3. Summary of Significant Accounting Policies

The accounting policies set out below have been applied consistently to all years presented in these financial statements, except for the changes in accounting policies as explained below.

Adoption of New Standards and Interpretation

The Company has adopted the following new standards and interpretation starting January 1, 2018 and accordingly, changed its accounting policies. Except as otherwise indicated, the adoption of these standards did not have any significant impact on the Company's financial statements. These standards are as follows:

 PFRS 9, Financial Instruments (2014) replaces PAS 39, Financial Instruments: Recognition and Measurement and supersedes the previously published versions of PFRS 9 that introduced new classifications and measurements requirements (in 2009 and 2010) and a new hedge accounting model (in 2013).

PFRS 9 includes revised guidance on the classification and measurement of financial assets that reflects the business model in which assets are managed and their cash flow characteristics, including a new forward-looking expected credit loss (ECL) model for calculating impairment, and guidance on own credit risk on financial liabilities measured at fair value. PFRS 9 incorporates new hedge accounting requirements that represent a major overhaul of hedge accounting and introduces significant improvements by aligning the accounting more closely with risk management.

Classification and Measurement of Financial Assets and Financial Liabilities PFRS 9 contains three principal classification categories for financial assets: (1) measured at amortized cost; (2) measured at fair value through other comprehensive income (FVOCI); and (3) measured at fair value through profit or loss (FVTPL). The classification of financial assets under PFRS 9 is generally based on the business model in which the financial asset is managed and its contractual cash flow characteristics. PFRS 9 eliminates the previous PAS 39 categories of held-to-maturity (HTM) investments, loans and receivables and available-for-sale (AFS) financial assets.

The following table shows the original measurement categories under PAS 39 and the new measurement categories under PFRS 9 for each class of the Company's financial assets as at January 1, 2018.

Financial Assets	Original Classification under PAS 39	New Classification under PFRS 9	Original Carrying Amount under PAS 39	New Carrying Amount under PFRS 9
	Loans and	Financial assets		
Cash in banks	receivables	at amortized cost	P73,614,333	P73,614,333
Trade and other	Loans and	Financial assets		, ,
receivables	receivables	at amortized cost	761,984,325	761,984,325
Refundable	Loans and	Financial assets		
deposits	receivables	at amortized cost	2,322,120	2,322,120
Total Financial A	ssets		P837,920,778	P837,920,778

Financial assets that were previously classified as loans and receivables were all classified at amortized cost as the Company intends to hold these assets to maturity to collect contractual cash flows which consist solely of payments of principal and interest on the principal amount outstanding.

PFRS 9 largely retains the existing requirements in PAS 39 for the classification and measurement of financial liabilities. The adoption of PFRS 9 has not had a significant effect on the Company's accounting policies related to financial liabilities.

There were no financial assets or financial liabilities which the Company has previously designated as at FVTPL under PAS 39 that were subject to reclassification or which the Company has elected to reclassify upon the application of PFRS 9. There were no financial assets or financial liabilities which the Company has elected to designate as at FVTPL at the date of initial application of PFRS 9.

Impairment of Financial Assets

PFRS 9 replaces the "incurred loss" model in PAS 39 with an ECL model in relation to the impairment of financial assets. The new impairment model applies to financial assets measured at amortized cost. Under PFRS 9, credit losses are recognized earlier than under PAS 39. For assets in the scope of PFRS 9 impairment model, impairment losses are generally expected to increase and become more volatile. The Company has assessed that the impact of providing ECL is immaterial. Thus, the Company has determined that the application of PFRS 9's impairment requirements as at January 1, 2018 did not result in an additional allowance for impairment.

General Hedging Accounting

The adoption of PFRS 9 with respect to hedging accounting did not have an impact on the Company's accounting policies since the Company has no hedging transactions.

The Company used an exemption not to restate comparative information. The classification and measurement requirements previously applied in accordance with PAS 39 and disclosure requirements in PFRS 7 are retained for the comparative period. Accordingly, the information presented for the comparative period does not reflect the requirements of PFRS 9 and the consequential amendments to PFRS 7.

PFRS 15, Revenue from Contracts with Customers, replaces PAS 11, Construction Contracts, PAS 18, Revenue, IFRIC-13, Customer Loyalty Programmes, IFRIC-18, Transfer of Assets from Customers, and SIC-31, Revenue - Barter Transactions Involving Advertising Services. The new standard introduces a new revenue recognition model for contracts with customers which specifies that revenue should be recognized when (or as) a company transfers control of goods or services to a customer at the amount to which the company expects to be entitled.

PFRS 15 requires a contract with a customer to be legally enforceable and to meet certain criteria to be within the scope of the standard and for the general model to apply. It introduces detailed guidance on identifying performance obligations which requires entities to determine whether promised goods or services are distinct. It also introduces detailed guidance on determining transaction price, including guidance on variable consideration and consideration payable to customers. The transaction price will then be generally allocated to each performance obligation in proportion to its stand-alone selling price.

Depending on whether certain criteria are met, revenue is recognized over time in a manner that best reflects the Company's performance, or at a point in time, when control of the goods or services is transferred to the customer.

The standard does not apply to insurance contracts, financial instruments or lease contracts, which fall in the scope of other PFRS. It also does not apply if two companies in the same line of business exchange non-monetary assets to facilitate sales to other parties. Furthermore, if a contract with a customer is partly in the scope of other PFRS, then the guidance on separation and measurement contained in other PFRS takes precedence.

Due to the transition method (cumulative effect method) chosen in applying PFRS 15, comparative information has not been restated to reflect the new requirements. Accordingly, the information presented for 2017 has not been restated - i.e. it is presented as previously reported under PAS 18 and related interpretations. Additionally, the disclosure requirements in PFRS 15 have not generally been applied to comparative information.

For the year ended December 31, 2018, the Company carried out a detailed review of the revenue recognition criteria applying the requirements of PFRS 15 to ensure that the same principles were being applied consistently. This review in particular examined the timing of revenue recognition and variable consideration such as discounts, rebates, listing and slotting fees/display allowances for which no distinct goods or services is received.

Timing of Revenue Recognition

The Company concluded that PFRS 15 will not impact the timing of revenue recognition as revenue from sale of goods is currently recognized when the goods are delivered to the customers' warehouse, which is taken to be point in time at which control over the goods is transferred.

Variable Consideration

The revised accounting policy establishes that revenue is recognized to the extent that it is highly probable that a reversal in the amount of revenue recognized will not occur when the uncertainty associated with the variable consideration is subsequently settled. This means that discounts, allowances, listing and slotting fees/display allowances are deducted from revenue unless it is highly probable that they will not be incurred. Based on management's assessment, the application of PFRS 15 did not impact the current classification of these variable consideration, i.e. discounts, rebates, listing and slotting fees/display allowances and certain payments to customers after the initial sale of goods as reduction to revenue. Variable considerations are measured based on the most likely amount based on the agreement with customers.

The new standard did not have a material impact on the financial statements, including the Company's accounting policies with respect to its revenue streams.

Philippine Interpretation IFRIC-22, Foreign Currency Transactions and Advance Consideration clarifies that the transaction date to be used for translation for foreign currency transactions involving an advance payment or receipt is the date on which the entity initially recognizes the prepayment or deferred income arising from the advance consideration. For transactions involving multiple payments or receipts, each payment or receipt gives rise to a separate transaction date. The interpretation applies when an entity pays or receives consideration in a foreign currency and recognizes a non-monetary asset or liability before recognizing the related item.

The Company makes foreign currency purchases. The Company's accounting policy is aligned with the interpretation.

Financial Instruments

Date of Recognition

The Company recognizes a financial asset or a financial liability in the statement of financial position when it becomes a party to the contractual provisions of the instrument. Purchases and sales of financial assets that require delivery of assets within the time frame established by regulation or convention in the marketplace are recognized on the settlement date.

Initial Recognition of Financial Instruments

Financial instruments are recognized initially at fair value. The initial measurement of financial instruments, except for those financial assets and financial liabilities at FVTPL, includes transaction costs.

Classification and Measurement of Financial Instruments - Policy Applicable from January 1, 2018

On initial recognition, the Company classifies its financial assets in the following categories: measured at amortized cost, financial assets at FVTPL and financial assets at FVOCI. The classification depends on the business model for managing the financial assets and the contractual terms of its cash flows.

The Company classifies its financial liabilities as either financial liabilities at amortized cost or financial liabilities at FVTPL. The Company classifies all financial liabilities at amortized cost, except for: (a) financial liabilities designated by the Company at initial recognition as at FVTPL, when doing so results in more relevant information;

(b) financial liabilities that arise when the transfer of a financial asset does not qualify for derecognition or when the continuing involvement approach applies; (c) contingent consideration recognized by the Company in a business combination which shall subsequently be measured at fair value with changes recognized in profit or loss; and (d) financial guarantee contracts and commitments to provide a loan at a below market interest rate which are initially measured at fair value and subsequently at higher of amortized amount and amount of loss allowance.

Business Model Assessment

The Company makes an assessment of the objective of the business model in which a financial asset is held at a portfolio level because this best reflects the way the business is managed and information is provided to management. The information considered includes: (a) the stated policies and objectives for the portfolio and the operation of those policies in practice. These include whether the management's strategy focuses on earning contractual interest income, maintaining a particular interest rate profile, matching the duration of the financial assets to the duration of any related liabilities or expected cash outflows or realizing cash flows through the sale of the assets; (b) how the performance of the portfolio is evaluated and reported to the Company's management; (c) the risks that affect the performance of the business model (and the financial assets held within that business model) and how those risks are managed; (d) how managers of the business are compensated e.g., whether compensation is based on the fair value of the assets managed or the contractual cash flows collected; and (e) the frequency, volume and timing of sales of financial assets in prior periods, the reasons for such sales and expectations about future sales activity.

Solely Payments of Principal and Interest Assessment

Principal is defined as the fair value of the financial asset on initial recognition. 'Interest' is defined as consideration for the time value of money and for the credit risk associated with the principal amount outstanding during a particular period of time and for other basic lending risks and costs (e.g. liquidity risk and administrative costs), as well as a profit margin. In assessing whether the contractual cash flows are solely payments of principal and interest, the Company considers the contractual terms of the instrument. This includes assessing whether the financial asset contains a contractual term that could change the timing or amount of contractual cash flows such that it would not meet this condition. In making this assessment, the Company considers contingent events that would change the amount or timing of cash flows, terms that may adjust the contractual coupon rate, including variable-rate features, prepayment and extension features, and terms that limit the Company's claim to cash flows from specified assets (e.g. non-recourse features).

The Company has no financial assets classified as financial assets at FVTPL and FVOCI as at December 31, 2018.

Financial assets are not reclassified subsequent to their initial recognition unless the Company changes its business model for managing financial assets, in which case all affected financial assets are reclassified on the first day of the first reporting period following the change in the business model.

Financial Assets at Amortized Cost

A financial asset is measured at amortized cost if it is held within a business model whose objective is to hold assets to collect contractual cash flows, its contractual terms give rise on specified dates to cash flows that are solely payments of principal and interest on the principal amount outstanding, and it is not designated as at FVTPL.

Interest income, foreign exchange gains and losses and impairment are recognized in profit or loss. Any gain or loss on derecognition is recognized in profit or loss.

Included in this category are the Company's cash in banks, trade and other receivables, and refundable deposits.

Financial Liabilities at Amortized Cost

This category pertains to financial liabilities that are not held for trading or designated as at FVTPL upon inception of the liability. These include liabilities arising from operations or borrowings. The financial liabilities are recognized initially at fair value and subsequently carried at amortized cost, taking into account the impact of applying the effective interest rate method of amortization for any related premium, discount and any directly attributable transaction costs. These financial liabilities are included in current liabilities if maturity is within twelve months from reporting date. Otherwise, these are classified as noncurrent liabilities.

This category includes the Company's trade and other payables (excluding provision and payables to government agencies), due to related parties, dividends payable and loan payable.

Classification and Measurement of Financial instruments - Policy Applicable before January 1, 2018

On initial recognition, the Company classifies its financial assets in the following categories: financial assets at FVTPL, loans and receivables, HTM investments and AFS financial assets. The classification depends on the purpose for which the investments are acquired and whether they are quoted in an active market. Financial liabilities on the other hand, are classified into the following categories: financial liabilities at FVTPL and other financial liabilities. Management determines the classification of its financial assets and financial liabilities at initial recognition and, where allowed and appropriate, re-evaluates such designation at each reporting date.

Financial instruments are classified as liability or equity in accordance with the substance of the contractual arrangement. Interest, dividends, gains and losses relating to a financial instrument or a component that is a financial liability, are reported as expense or income. Distributions to holders of financial instruments classified as equity are charged directly to equity, net of any related income tax benefits.

As at December 31, 2017, the Company's financial assets and financial liabilities consist of loans and receivables and other financial liabilities, respectively.

Loans and Receivables

Loans and receivables are non-derivative financial assets with fixed or determinable payments that are not quoted in an active market. They arise when the Company provides money, goods or services directly to a debtor with no intention of trading the receivables. After initial measurement, loans and receivables are subsequently carried at cost or amortized cost using the effective interest method less any allowance for impairment. Amortized cost is calculated taking into account any discount or premium on acquisition and includes transaction costs and fees that are an integral part of the effective interest rate and transaction costs. Gains and losses are recognized in profit or loss when the loans and receivables are derecognized or impaired, as well as through the amortization process. Loans and receivables are classified as current assets if maturity is within 12 months from the reporting date or the normal operating cycle, whichever is longer. Otherwise, these are classified as noncurrent assets.

As at December 31, 2017, the Company's loans and receivables include cash in banks, trade and other receivables, and refundable deposits.

Other Financial Liabilities

This category pertains to financial liabilities that are not held for trading or not designated as at FVTPL upon the inception of the liability. These include liabilities arising from operations or borrowings (e.g., payables, accruals). Other financial liabilities are initially recognized at fair value, plus directly attributable transaction costs. After initial recognition, interest-bearing loans and borrowings are subsequently measured at amortized cost using the effective interest method. Gains and losses are recognized in profit or loss when the liabilities are derecognized as well as through the amortization process. Financial liabilities are classified as current, except for maturities greater than twelve months after the reporting date. These are classified as noncurrent liabilities.

As at December 31, 2017, the Company's other financial liabilities include trade and other payables (excluding provision and payables to government agencies), due to related parties, dividends payable and loan payable.

Impairment of Financial Assets.
Policy Applicable from January 1, 2018

PFRS 9 replaces the "incurred loss" model in PAS 39 with an ECL model. The new impairment model applies to financial assets measured at amortized cost. Under PFRS 9, credit losses are recognized earlier than under PAS 39.

The Company measures loss allowances at an amount equal to lifetime ECLs, except for debt securities that are determined to have low credit risk at the reporting date and other debt securities and bank balances for which credit risk has not increased significantly since initial recognition, which are measured at 12-month ECLs.

Loss allowances for trade and other receivables is always measured at an amount equal to lifetime ECLs.

When determining whether the credit risk of a financial asset has increased significantly since initial recognition and when estimating ECLs, the Company considers reasonable and supportable information that is relevant and available without undue cost or effort. This includes both quantitative and qualitative information and analysis, based on the Company's historical experience and informed credit assessment and including forward-looking information.

The Company assumes that the credit risk on a financial asset has increased significantly if it is more than 360 days past due. The Company considers a financial asset to be in default when the customer is unlikely to pay its credit obligations to the Company in full, without recourse by the Company to actions such as realizing security (if any is held) or the financial asset is more than 360 days past due on any material credit obligation to the Company.

Lifetime ECLs are the ECLs that result from all possible default events over the expected life of a financial instrument. The 12-month ECLs are a portion of lifetime ECLs that represents the ECLs resulting from default events on the financial instrument that are possible within 12 months after the reporting date or a shorter period if the expected life of the instrument is less than 12 months.

The maximum period considered when estimating ECLs is the maximum contractual period over which the Company is exposed to credit risk.

ECLs are probability weighted-estimate of credit losses. Credit losses are measured as the present value of all cash shortfalls (i.e. the difference between the cash flows due to the entity in accordance with the contract and the cash flows that the Company expects to receive). ECLs are discounted at the effective interest rate of the financial asset.

At each reporting date, the Company assesses whether financial assets carried at amortized cost are credit-impaired. A financial asset is credit-impaired when one or more events that have a detrimental impact on the estimated future cash flows of the financial asset have occurred.

Evidence that a financial asset is credit-impaired includes significant financial difficulty of the borrower or issuer, a breach of contract such as default, the restructuring of a loan or advance by the Company on terms that the Company would not consider otherwise, when it is probable that the borrower will enter bankruptcy or other financial reorganization, or the disappearance of an active market for a security because of financial difficulties.

Loss allowances for financial assets measured at amortized cost are deducted from the gross carrying amount of the assets.

Financial assets are written off when there is no reasonable expectation of recovery. The Company categorizes financial assets recorded at amortized cost for write off when a debtor fails to make payments or when it is probable that the receivable will not be collected. Where amortized cost financial assets have been written off, the Company continues to engage in enforcement activity to attempt to recover the receivable due. Where recoveries are made, these are recognized in profit or loss.

Policy Applicable before January 1, 2018

The Company assesses at each reporting date whether a financial asset or group of financial assets is impaired. A financial asset or group of financial assets is deemed to be impaired if, and only if, there is objective evidence of impairment as a result of one or more events that have occurred after the initial recognition of the asset (an incurred "loss event") and that loss event (or events) has an impact on the estimated future cash flows of the financial asset or group of financial assets that can be reliably estimated. Evidence of impairment may include indications that the contracted parties or group of contracted parties is experiencing significant financial difficulty, default or delinquency in interest or principal payments, the probability that they will enter bankruptcy or other financial reorganization, and where observable data indicate that there is measurable decrease in the estimated future cash flows, such as changes in arrears or economic conditions that correlate with defaults.

Loans and Receivables

The Company first assesses whether objective evidence of impairment exists individually for financial assets that are individually significant or collectively for financial assets that are not individually significant. If there is objective evidence that an impairment loss on loans and receivables carried at amortized cost has been incurred, the amount of loss is measured as a difference between the asset's carrying amount and the present value of estimated future cash flows (excluding future credit losses that have not been incurred) discounted at the financial asset's original effective interest rate (i.e., the effective interest rate computed at initial recognition). The carrying amount of the asset shall be reduced through the use of an allowance account, and the amount of the loss shall be recognized in profit or loss.

If it is determined that no objective evidence of impairment exists for an individually assessed financial asset, whether significant or not, the asset is included in the group of financial assets with similar credit risk characteristics and that group of financial assets is collectively assessed for impairment. Assets that are individually assessed for impairment and for which an impairment loss is or continues to be recognized are not included in a collective assessment of impairment.

Loans and receivables, together with the related allowance, are written off when there is no realistic prospect of future recovery and all collateral has been realized. If, in subsequent period, the amount of the impairment loss decreases and the decrease can be related objectively to an event occurring after the impairment was recognized, the previously recognized impairment loss is reversed. Any subsequent reversal of an impairment loss is recognized in profit or loss, to the extent that the carrying value of the asset does not exceed its amortized cost at the reversal date.

Derecognition of Financial Assets and Financial Liabilities

Financial Assets

A financial asset (or, where applicable, a part of a financial asset or a part of a group of similar financial assets) is derecognized when:

- the rights to receive cash flows from the asset have expired;
- the Company retains the rights to receive cash flows from the asset, but has assumed an obligation to pay them in full without material delay to a third party under a "pass-through" arrangement; or
- the Company has transferred its rights to receive cash flows from the asset and either: (a) has transferred substantially all the risks and rewards of the asset, or (b) has neither transferred nor retained substantially all the risks and rewards of the asset, but has transferred control of the asset.

When the Company has transferred its rights to receive cash flows from an asset or has entered into a "pass-through" arrangement and has neither transferred nor retained substantially all the risks and rewards of the asset nor transferred control of the asset, the asset is recognized to the extent of the Company's continuing involvement in the asset. Continuing involvement that takes the form of a guarantee over the transferred asset is measured at the lower of the original carrying amount of the asset and the maximum amount of consideration that the Company could be required to pay.

Financial Liabilities

A financial liability is derecognized when the obligation under the liability is discharged or cancelled, or has expired.

When an existing financial liability is replaced by another from the same lender on substantially different terms, or the terms of an existing liability are substantially modified, such an exchange or modification is treated as a derecognition of the original liability and the recognition of a new liability, and the difference in the respective carrying amounts is recognized in profit or loss.

Offsetting Financial Instruments

Financial assets and liabilities are offset and the net amount is reported in the statement of financial position if, and only if, there is a currently enforceable legal right to offset the recognized amounts and there is an intention to settle on a net basis, or to realize the asset and settle the liability simultaneously. This is not generally the case with master netting agreements, and the related assets and liabilities are presented at gross in the statement of financial position.

Fair Value Measurement

Fair value is the price that would be received to sell an asset or paid to transfer a liability in an orderly transaction between market participants at the measurement date. The fair value measurement is based on the presumption that the transaction to sell the asset or transfer the liability takes place either in the principal market for the asset or liability, or in the absence of a principal market, in the most advantageous market for the asset or liability. The principal or the most advantageous market must be accessible to the Company.

The fair value of an asset or a liability is measured using the assumptions that the market participants would use when pricing the asset or liability, assuming that the market participants act in their economic best interest.

The Company uses valuation techniques that are appropriate in the circumstances and for which sufficient data are available to measure fair value, maximizing the use of relevant observable inputs and minimizing the use of unobservable inputs.

All assets and liabilities for which fair value is measured or disclosed in the financial statements are categorized within the fair value hierarchy, described as follows, based on the lowest level input that is significant to the fair value measurement as a whole:

- Level 1 Quoted (unadjusted) market prices in active markets for identical assets or liabilities.
- Level 2 Valuation techniques for which the lowest level input that is significant to the fair value measurement is directly or indirectly observable.
- Level 3 Valuation techniques for which the lowest level input that is significant to the fair value measurement is unobservable.

For assets and liabilities that are recognized in the financial statements on a recurring basis, the Company determines whether transfers have occurred between Levels in the hierarchy by reassessing categorization (based on the lowest level of input that is significant to the fair value measurement as a whole) at the end of each reporting period.

For the purpose of fair value disclosures, the Company has determined classes of assets and liabilities on the basis of the nature, characteristics and risks of the asset or liability and the level of the fair value hierarchy as explained above.

As at December 31, 2018 and 2017, no financial asset or financial liability was recognized at fair value. The Company has no other assets or liabilities with recurring and non-recurring fair value measurements.

Inventories

Inventories, which consist of spirits, wines and specialty beverages, are valued at the lower of cost and net realizable value (NRV). Cost is comprised of purchase price, expenditure incurred in acquiring the inventories and other costs incurred in bringing them to their present location and condition. Cost is determined using the first-in, first-out method.

NRV represents the estimated selling price less costs to be incurred in marketing, selling and distribution. In determining the NRV, the Company considers any adjustment necessary to write-down inventories to NRV for slow-moving and near expiry products based on physical inspection and management evaluation.

Prepaid Expenses and Other Current Assets

Prepaid Expenses and Advances to Suppliers

Prepaid expenses represent expenses not yet incurred but already paid in cash. Prepaid expenses are initially recorded as assets and measured at the amount of cash paid. Subsequently, these are charged to profit or loss as these are consumed in operations or expire with the passage of time.

Prepaid expenses are classified in the statement of financial position as current asset when the cost of goods or services related to the prepayment are expected to be incurred within one (1) year from the reporting date. Otherwise, prepayments are classified as noncurrent assets.

Advances to suppliers are measured at the amount of initial down payment for purchases of inventories and are applied against future progress billings. These are classified as current assets in the statement of financial position.

Value-added Tax (VAT)

Revenues, expenses and assets are recognized net of the amount of VAT, except:

- where the VAT incurred on a purchase of assets or services is not recoverable from the taxation authority, in which case the VAT is recognized as part of the cost of acquisition of the asset or as part of the expense item as applicable; and
- receivables and payables that are stated with the amount of VAT included.

The net amount of tax recoverable from, or payable to, the taxation authority is included as part of "Prepaid expenses and other current assets" or "Trade and other payables" in the statement of financial position.

Refundable Deposits

Refundable deposits are cash paid for the lease agreements covering the office spaces and warehouse which are expected to be refunded upon the termination of the lease. These are carried at net realizable value and classified as current for leases which will expire within 12 months from the reporting period otherwise, these will be classified as noncurrent.

Property and Equipment

Property and equipment is stated at cost less accumulated depreciation and amortization, and any impairment in value.

The initial cost of property and equipment consists of its purchase price, including any directly attributable costs of bringing the asset to its working condition and location for its intended use. Expenditures incurred after the property and equipment have been put into operation, such as repairs and maintenance and overhaul costs, are normally charged to profit or loss in the period the costs are incurred. In situations where it can be clearly demonstrated that the expenditures have resulted in an increase in the future economic benefits expected to be obtained from the use of an item of property and equipment beyond its originally assessed standard of performance, the expenditures are capitalized as an additional cost of the item of property and equipment.

Depreciation and amortization are computed on a straight-line basis over the estimated useful lives of the assets as follows:

	Number of Years
Transportation and equipment	3
Furniture and fixtures	3
Leasehold improvements	3 or lease term,
	whichever is shorter
Machinery and equipment	3
Office equipment	3

Depreciation or amortization of an item of property and equipment begins when it becomes available for use, i.e., when it is in the location and condition necessary for it to be capable of operating in the manner intended by management. Depreciation or amortization ceases at the earlier of the date that the item is classified as held for sale (or included in a disposal group that is classified as held for sale) in accordance with PFRS 5, *Noncurrent Assets Held for Sale and Discontinued Operations*, and the date the asset is derecognized.

The estimated useful lives and depreciation and amortization method are reviewed periodically to ensure that the periods and method of depreciation and amortization are consistent with the expected pattern of economic benefits from items of property and equipment.

Fully depreciated assets are retained in the accounts until they are no longer in use and no further depreciation is recognized in profit or loss. When assets are retired or otherwise disposed of, the cost and the related accumulated depreciation and amortization and any impairment in value are removed from the accounts and any resulting gain or loss is recognized in profit or loss.

Borrowing Costs

Borrowing costs are capitalized if they are directly attributable to the acquisition, construction or production of a qualifying asset. The capitalization of borrowing costs: (i) commences when the activities to prepare the asset are in progress and expenditures and borrowing costs are being incurred; (ii) is suspended during the extended periods in which active development, improvement and construction of the assets are interrupted; and (iii) ceases when substantially all the activities necessary to prepare the assets are completed. If the resulting carrying amount of the asset exceeds its recoverable amount, an impairment loss is recorded. Borrowing costs include interest charges and other costs incurred in connection with the borrowing of funds.

Other borrowing costs are recognized as expense in the period in which they are incurred.

Impairment of Noncurrent Nonfinancial Assets

The Company assesses at end of each reporting period whether there is an indication that its noncurrent nonfinancial assets which consists of property and equipment may be impaired. If any such indication exists and where the carrying value exceeds the estimated recoverable amount, the assets or the cash generating unit (CGU) are written down to their recoverable amounts. The recoverable amount of the noncurrent nonfinancial assets is the greater of fair value less cost to sell and value-in-use. The fair value less cost to sell is the price that would be received to sell an asset in an orderly transaction between market participants less cost to sell. In assessing value-in-use, the estimated future cash flows are discounted to their present value using a pre-tax discount rate that reflects current market assessments of the time value of money and the risks specific to the asset. For an asset that does not generate largely independent cash inflows, the recoverable amount is determined for the CGU to which the asset belongs. Impairment losses, if any, are recognized in profit or loss in those expense categories consistent with the function of the impaired asset.

A previously recognized impairment loss is reversed only if there has been a change in the estimates used to determine the asset's recoverable amount since the last impairment loss was recognized. If that is the case, the carrying amount of the asset is increased to its recoverable amount. The increase amount cannot exceed the carrying amount that would have been determined, net of depreciation and amortization, had no impairment loss been recognized for the asset in prior years. Such reversal is recognized unless the asset is carried at revalued amount, in which case the reversal is treated as a revaluation increase. After such a reversal, the depreciation and amortization charge is adjusted in future periods to allocate the asset's revised carrying amount on a systemic basis over its remaining useful life.

Capital Stock

Ordinary or common shares are classified as equity. The proceeds from the issuance of ordinary or common shares are presented in equity as capital stock to the extent of the par value of the issued and outstanding shares and any excess of the proceeds over the par value of the shares issued, less any incremental costs directly attributable to the issuance, net of tax, is presented in equity as additional paid-in capital.

Retained Earnings

Retained earnings represent the cumulative balance of periodic net income or loss, dividend contributions, correction of prior year errors, effect of changes in accounting policy and other capital adjustments.

Dividends on Common Shares

Cash and property dividends on common shares are recognized as liability and deducted from equity when approved by the BOD of the Company. Stock dividend declared but not yet issued is presented as "Capital stock dividend distributable" in the statement of financial position. When the stock dividends are declared, the amount of stock dividends are treated as transfers from retained earnings to common shares.

Dividends for the year that are approved after the reporting date are dealt with as an event after the reporting date.

Revenue Recognition

Prior to January 1, 2018, under PAS 18, *Revenue*, revenue is recognized to the extent that it is probable that the economic benefits will flow to the Company and the amount of revenue can be reliably measured.

Upon adoption of PFRS 15 beginning January 1, 2018, revenue from contracts with customers is recognized upon transfer of goods to the customer at an amount that reflects the consideration to which the Company expects to be entitled in exchange for those goods.

The following specific recognition criteria must also be met before revenue is recognized:

Sale of Goods

Revenue is recognized at the point in time when control of the asset is transferred to the customer, generally upon delivery. If it is probable that discounts will be granted and the amount can be measured reliably, then the discount is recognized as a reduction of revenue as the sales are recognized. Revenue is recognized net of variable considerations, i.e. discounts, rebates, listing and slotting fees/display allowances and certain payments to customers after the initial sale of goods as reduction to revenue.

Interest Income

Interest income is recognized in profit or loss as it accrues, taking into account the effective yield on the asset.

Cost and Expense Recognition

Cost of Goods Sold

Cost of goods sold is recognized when goods are delivered to the buyer. Expenses are recognized upon utilization of services or at the date they are incurred.

Operating Expenses

Operating expenses are costs incurred to sell or distribute the goods and to administer the business. It includes documentation processing and delivery, among others. Operating expenses are expensed as incurred.

Other Comprehensive Income (Loss)

Other comprehensive income (loss) comprises items of income and expense (including items previously presented under the statement of changes in equity) that are not recognized in profit or loss for the year in accordance with PFRS.

Employee Benefits

Short-term Employee Benefits

Short-term employee benefits are expensed as the related service is provided. A liability is recognized for the amount expected to be paid if the Company has a present legal or constructive obligation to pay this amount as a result of the past service provided by the employee and the obligation can be estimated reliably.

Retirement Benefits Liability and Costs

The Company has an unfunded, non-contributory defined benefits retirement plan covering substantially all permanent, regular and full-time employees. The Company's obligation in respect of the defined benefits is calculated by estimating the amount of the future benefits that employees have earned in the current and prior periods and discounting that amount.

The calculation of defined benefits obligations is performed on a periodic basis by a qualified actuary using the projected unit credit method.

Remeasurements of the retirement benefits liability, which comprise of actuarial gains and losses, are recognized immediately in other comprehensive income. Such remeasurements are also immediately recognized in equity under "Accumulated remeasurements on retirement benefits". The Company determines the interest expense on the retirement benefits liability for the period by applying the discount rate used to measure the defined benefits obligation at the beginning of the annual period to the then retirement benefits liability, taking into account any changes in the retirement benefits liability during the period as a result of benefit payments, if any. Interest expense and other expenses related to defined benefits plans are recognized in profit or loss.

When the benefits of the plan are changed or when the plan is curtailed, the resulting change in benefit that relates to past service or gain or loss on curtailment is recognized immediately in profit or loss. The Company recognizes gains or losses on the settlement of defined benefits plans when the settlement occurs.

Leases

The determination of whether an arrangement is, or contains, a lease is based on the substance of the arrangement and requires an assessment of whether the fulfillment of the arrangement is dependent on the use of a specific asset or assets and the arrangement conveys a right to use the asset. A reassessment is made after the inception of the lease only if one of the following applies:

- (a) there is a change in contractual terms, other than a renewal or extension of the arrangement;
- (b) a renewal option is exercised or an extension is granted, unless the term of the renewal or extension was initially included in the lease term;

- (c) there is a change in the determination of whether fulfillment is dependent on a specific asset; or
- (d) there is a substantial change to the asset.

Where a reassessment is made, lease accounting shall commence or cease from the date when the change in circumstances gives rise to the reassessment for scenarios (a), (c) or (d) above, and at the date of renewal or extension period for scenario (b).

Company as Lessee

Leases where the lessors retain substantially all the risks and benefits of ownership of the asset are classified as operating leases. Operating lease payments are recognized as expense in profit or loss on a straight-line basis over the lease term. Associated costs such as maintenance and insurance are expensed as incurred.

Income Taxes

Provision for income tax is composed of current income tax and deferred income tax. Provision for income tax is recognized in profit or loss except to the extent that it relates to items recognized directly in equity or in other comprehensive income, in which case, it is recognized directly in equity or in other comprehensive income.

Current Income Tax

Current income tax assets and liabilities for the current and prior periods are measured at the amount expected to be recovered from or paid to the taxation authorities. The tax rates and tax laws used as basis to compute the amount are those that have been enacted or substantively enacted at the reporting date.

Deferred Income Tax

Deferred income tax is provided, using the balance sheet liability method, on all temporary differences at the reporting date between the tax bases of assets and liabilities and their carrying amounts for financial reporting purposes.

Deferred income tax liabilities are recognized for all taxable temporary differences. Deferred income tax assets are recognized for all deductible temporary differences, to the extent that it is probable that sufficient future taxable profits will be available against which the deductible temporary differences can be utilized.

The carrying amount of deferred income tax assets is reviewed at each reporting date and reduced to the extent that it is no longer probable that sufficient future taxable profits will be available to allow all or part of the deferred income tax assets to be utilized. Unrecognized deferred income tax assets are reassessed at each reporting date and are recognized to the extent that it has become probable that sufficient future taxable profits will allow the deferred income tax asset to be recovered.

Deferred income tax assets and deferred income tax liabilities are measured at the tax rates that are expected to apply to the year when the asset is realized or the liability is settled, based on tax rates and tax laws that have been enacted or substantively enacted at the reporting date.

Deferred income tax assets and deferred income tax liabilities are offset, if a legally enforceable right exists to offset current income tax assets against current income tax liabilities and the deferred income taxes relate to the same taxable entity and the same taxation authority.

Related Party Transactions and Relationships

Related party relationships exist when the party has the ability to control, directly or indirectly, through one or more intermediaries, or exercise significant influence over the other party in making financial and operating decisions. Such relationships also exist between and/or among entities which are under common control with the reporting entity and its key management personnel, directors or stockholders. In considering each possible related party relationship, attention is directed to the substance of the relationship, and not merely to the legal form.

Foreign Currency-denominated Transactions and Translations

Transactions in foreign currencies are recorded using the functional currency exchange rate at the date of the transaction. Outstanding monetary assets and monetary liabilities denominated in foreign currencies are translated using the closing exchange rate at the reporting date. All differences are taken to profit or loss. Non-monetary items that are measured in terms of historical cost in a foreign currency are translated using the exchange rates as at the dates of the initial transactions.

Provisions

Provisions are recognized when the Company has a present obligation (legal or constructive) as a result of a past event, it is probable (i.e., more likely than not) that an outflow of resources embodying economic benefits will be required to settle the obligation and a reliable estimate can be made of the amount of the obligation. Where the Company expects some or all of the provision to be reimbursed, the reimbursement is recognized as a separate asset, but only when the reimbursement is virtually certain. The expense relating to any provision is presented in profit or loss, net of reimbursement. If the effect of the time value of money is material, provisions are discounted using the current pre-tax rate that reflects, where appropriate, the risks specific to the liability. Where discounting is used, the increase in the provision due to the passage of time is recognized as interest expense.

Contingencies

Contingent liabilities are not recognized in the financial statements but are disclosed in the notes to financial statements unless the outflow of resources embodying economic benefits is remote. Contingent assets are not recognized in the financial statements but are disclosed in the notes to financial statements when an inflow of economic benefits is probable.

Events After the Reporting Date

Events after the reporting date that provide additional information about the Company's position at the reporting date (adjusting events) are reflected in the financial statements. Events after the reporting date that are not adjusting events are disclosed in the notes to financial statements when material.

Standards Issued But Not Yet Adopted

A number of new standards, amendments to standards and interpretation are effective for annual periods beginning after January 1, 2018. However, the Company has not applied the following relevant and applicable new standard, amendments to standards and interpretation in preparing these financial statements. Unless otherwise stated, none of these are expected to have a significant effect on the Company's financial statements.

The Company plans to adopt the following new standard, amendments to standards and interpretation on the respective effective dates, as applicable.

Effective January 1, 2019

PFRS 16, Leases supersedes PAS 17, Leases and the related Philippine Interpretations. The new standard introduces a single lease accounting model for lessees under which all major leases are recognized on-balance sheet, removing the lease classification test. Lease accounting for lessors essentially remains unchanged except for a number of details including the application of the new lease definition, new sale-and-leaseback guidance, new sub-lease guidance and new disclosure requirements.

Practical expedients and targeted reliefs were introduced including an optional lessee exemption for short-term leases (leases with a term of 12 months or less) and low-value items, as well as the permission of portfolio-level accounting instead of applying the requirements to individual leases. New estimates and judgmental thresholds that affect the identification, classification and measurement of lease transactions, as well as requirements to reassess certain key estimates and judgments at each reporting date were also introduced.

Early adoption is permitted. The Company has performed its assessment on the potential impact of PFRS 16 on its financial statements. The details of the financial impact in the financial statements upon adoption on January 1, 2019 are as follows:

	Impact of Adopting PFRS 16
Assets	
Right-of-use asset - net	P14,626,093
Liabilities and Equity	
Lease liability	17,526,134
Retained earnings	(401,440)
Operating Expenses	
Depreciation expense	9,453,503
Rent expense	(10,439,588)
Other Income (Expense)	
Interest expense	798,137

Philippine Interpretation IFRIC-23, Uncertainty over Income Tax Treatments clarifies how to apply the recognition and measurement requirements in PAS 12, Income Taxes when there is uncertainty over income tax treatments. Under the interpretation, whether the amounts recorded in the financial statements will differ to that in the tax return, and whether the uncertainty is disclosed or reflected in the measurement, depends on whether it is probable that the tax authority will accept the Company's chosen tax treatment. If it is not probable that the tax authority will accept the Company's chosen tax treatment, the uncertainty is reflected using the measure that provides the better prediction of the resolution of the uncertainty - either the most likely amount or the expected value.

The interpretation also requires the reassessment of judgments and estimates applied if facts and circumstances change - e.g. as a result of examination or action by tax authorities, following changes in tax rules or when a tax authority's right to challenge a treatment expires.

PAS 19, Employee Benefits - Plan Amendment, Curtailment or Settlement (Amendments) clarify that on amendment, curtailment or settlement of a defined benefit plan, an entity now uses updated actuarial assumptions to determine its current service cost and net interest for the period. The effect of the asset ceiling is disregarded when calculating the gain or loss on any settlement of the plan and is dealt with separately in other comprehensive income.

The amendments apply for plan amendments, curtailments or settlements that occur on or after the beginning of the first annual reporting period that begins on or after January 1, 2019. Earlier application is permitted.

Effective January 1, 2020

• Amendments to References to Conceptual Framework in PFRS Standards set out amendments to PFRS Standards, their accompanying documents and PFRS practice statements to reflect the issuance of the revised Conceptual Framework for Financial Reporting in 2018 (2018 Conceptual Framework). The 2018 Conceptual Framework includes a new chapter on measurement, guidance on reporting financial performance, improved definitions of an asset and a liability, and guidance supporting these definitions, and clarifications in important areas, such as the roles of stewardships, prudence and measurement uncertainty in financial reporting.

Some Standards, their accompanying documents and PFRS practice statements contain references to, or quotations from, the International Accounting Standards Committee (IASC)'s Framework for the Preparation and Presentation of Financial Statements adopted by the International Accounting Standards Board (IASB) in 2001 or the Conceptual Framework for Financial Reporting issued in 2010. The amendments update some of those references and quotations so that they refer to the 2018 Conceptual Framework, and makes other amendments to clarify which version of the Conceptual Framework is referred to in particular documents.

- PAS 1, Presentation of Financial Statements and PAS 8, Accounting Policies, Changes in Accounting Estimates and Errors Definition of Material (Amendments) refine the definition of material. The amended definition of material states that information is material if omitting, misstating or obscuring it could reasonably be expected to influence the decisions that the primary users of general purpose financial statements make on the basis of those financial statements, which provide financial information about a specific reporting entity. The amendments clarify the definition of material and its application by:
 - (a) raising the threshold at which information becomes material by replacing the term "could influence" with "could reasonably be expected to influence";
 - (b) including the concept of "obscuring information" alongside the concept of "omitting" and "misstating" information in the definition;
 - (c) clarifying that the users to which the definition refers are the primary users of general purpose financial statements referred to in the Conceptual Framework;
 - (d) clarifying the explanatory paragraphs accompanying the definition; and
 - (e) aligning the wording of the definition of material across PFRS Standards and other publications.

The amendments are expected to help entities make better materiality judgments without substantively changing existing requirements.

The amendments apply prospectively. Earlier application is permitted.

4. Management's Use of Judgments, Accounting Estimates and Assumptions

The preparation of the financial statements in accordance with PFRS requires management to exercise judgments, make accounting estimates and use assumptions that affect reported amounts of assets, liabilities, income and expenses and related disclosures. Future events may occur which will cause the assumptions used in arriving at the accounting estimates to change. The effects of any change in accounting estimates are reflected in the financial statements as they become reasonably determinable.

Accounting judgments, estimates and assumptions are continually evaluated and are based on historical experience and other factors including expectations of future events that are believed to be reasonable under the circumstances.

Judgments

In the process of applying the Company's accounting policies, management has made the following judgments, apart from those involving estimation, which has the most significant effect on the amounts recognized in the financial statements.

Determination of the Company's Functional Currency

The Company considers factors, including but not limited to, the currency that mainly influences sales prices of its goods and costs of its products. Based on the economic substance of the underlying circumstances relevant to the Company, the functional currency has been determined to be the Philippine Peso. It is the currency that mainly influences the Company's operations.

Operating Lease - Company as a Lessee

The Company entered into various lease agreements for its office space and warehouse as a lessee. The Company has determined that the lessors retain all significant risks and rewards of ownership of these properties which are accounted for under operating leases.

Recognition of Revenue

The Company uses its judgment in determining the timing of the transfer of control on the goods that it delivered. The Company determined that the control is transferred for sale of goods when the Company has transferred physical possession of the goods and obtained the right to payment for the goods which is upon the customer's acceptance of the goods at the customer's warehouse.

Accounting Estimates and Assumptions

The key estimates and assumptions concerning the future and other key sources of estimation uncertainty at the reporting date that have a significant risk of causing a material adjustment to the carrying amounts of assets and liabilities within the next financial year are described below:

Allowance for Impairment Losses on Receivables and Refundable Deposits Policy applicable from 2018

The Company uses the ECL model in estimating the level of allowance which includes forecasts of future events and conditions. A credit loss is measured as the present value of all cash shortfalls (the difference between the cash flows due to the Company in accordance with the contract and the cash flows that the Company expects to receive). The model represents a probability-weighted estimate of the difference over the remaining life of the receivables. The maturity of the Company's receivables is less than one year so the lifetime ECLs and the 12-month ECLs are similar. In addition, management assessed that the credit risk for its trade and other receivables and refundable deposits as at the reporting date are low, therefore the Company did not have to assess whether a significant increase in credit risk has occurred. An increase in the allowance for expected credit losses would increase the recorded operating expenses and decrease current assets.

ECLs of refundable deposits has been measured on a 12-month expected credit loss basis. In determining the ECL of refundable deposits, the Company considers the counterparties' financial condition and their capacity to return the amounts due. The Company assessed that the credit risk for the outstanding refundable deposits is low as majority of these are transacted with a counterparty that has a good credit-standing.

Policy applicable before 2018

The Company maintains an allowance for impairment losses at a level considered adequate to provide for potential uncollectible receivables. The Company performs regular review of the age and status of these accounts, designed to identify accounts with objective evidence of impairment and provides these with the appropriate allowance for impairment losses. The review is accomplished using a combination of specific and collective assessment approaches, with the impairment losses being determined for each risk grouping identified by the Company. The amount and timing of recorded expenses for any period would differ if the Company made different judgments or utilized different methodologies. An increase in allowance for impairment losses would increase the recorded general and administrative expenses and decrease current assets.

The carrying values of trade and other receivables and refundable deposits amounted to P799,563,143 and P764,306,445 as at December 31, 2018 and 2017, respectively (see Notes 6 and 18). As at December 31, 2018 and 2017, the Company's allowance for ECLs on trade receivables amounted to P2,620,922 (see Note 6). No allowance for ECL was recognized for refundable deposits as at December 31, 2018 and 2017.

Determination of NRV of Inventories

The Company's estimates of the NRV of inventories are based on the most reliable evidence available at the time the estimates are made, of the amount that the inventories are expected to be realized. These estimates consider the inventory obsolescence, physical deterioration, fluctuations of price or cost directly relating to events occurring after the end of the period to the extent that such events confirm conditions existing at the end of the period. A new assessment is made at NRV in each subsequent period. When the circumstances that previously caused inventories to be written down below cost no longer exist or when there is a clear evidence of an increase in NRV because of changes in economic circumstances, the amount of the write-down is reversed so that the new carrying amount is the lower of the cost and the revised NRV.

Management assessed that no allowance to write-down inventories to NRV was necessary as at December 31, 2018 and 2017. The cost of inventories amounted to P564,920,108 and P694,796,560 as at December 31, 2018 and 2017, respectively (see Note 7).

Estimation of Useful Lives of Property and Equipment

The Company estimates the useful lives of property and equipment based on the period over which the asset is expected to be available for use. The estimated useful lives of property and equipment are reviewed periodically and are updated if expectations differ from previous estimates due asset utilization, internal technical evaluation, technological changes, environmental and anticipated use of the assets tempered by related industry benchmark information. It is possible that future financial performance could be materially affected by changes in these estimates brought about by changes in the factors mentioned. Any reduction in the estimated useful lives of the property and equipment would increase depreciation and amortization expense and decrease noncurrent assets.

The estimated useful lives of property and equipment are discussed in Note 3 to financial statements. There is no change in the Company's estimate of useful lives of property and equipment in 2018 and 2017.

The carrying values of property and equipment amounted to P7,772,298 and P3,478,931 as at December 31, 2018 and 2017, respectively. Depreciation and amortization recognized in profit or loss amounted to P2,980,754 and P2,051,051 for the years ended December 31, 2018 and 2017, respectively (see Notes 9 and 15).

Impairment of Noncurrent Nonfinancial Assets

The Company assesses at the end of each reporting period whether there is any indication that its noncurrent nonfinancial assets which pertains to property and equipment are impaired. If any such indication exists, the Company estimates the recoverable amount of these assets. Determining the fair value of these noncurrent nonfinancial assets which requires the determination of the future cash flows expected to be generated from the continued use and ultimate disposition of such assets, requires the Company to make estimates and assumptions that can materially affect the financial statements. Future events could cause management to conclude that these assets are impaired. Any resulting impairment loss could have a material adverse impact on the Company's financial position and financial performance. The preparation of the estimated future cash flows involves significant judgment and estimations. While management believes that the assumptions made are appropriate and reasonable, significant changes in management assumptions may materially affect the assessment of recoverable values and may lead to future additional impairment charges under PFRS.

The carrying values of property and equipment amounted to P7,772,298 and P3,478,931 as at December 31, 2018 and 2017, respectively. No impairment loss was recognized for the Company's property and equipment in 2018 and 2017 (see Note 9).

Estimation of Retirement Benefits Liability and Costs

The cost of defined benefits retirement plans, as well as the present value of the defined benefits obligation, is determined using actuarial valuations. The actuarial valuations involve making various assumptions. These include the determination of the discount rates, future salary increases, mortality rates and future pension increases. Due to the complexity of the valuation, the underlying assumptions and its long-term nature, defined benefits obligations are highly sensitive to changes in these assumptions. All assumptions are reviewed at each reporting period.

The Company has retirement benefits liability amounting to P6,562,556 and P14,233,985 as at December 31, 2018 and 2017, respectively. Retirement benefits costs recognized in profit or loss amounted to P1,347,526 and P2,273,883 in 2018 and 2017, respectively (see Note 17).

Recognition of Deferred Income Tax Assets

The Company reviews its deferred income tax assets at each reporting date and reduces the carrying amount to the extent that it is no longer probable that sufficient future taxable profits will be available to allow all or part of the deferred income tax assets to be utilized. The Company also reviews the expected timing and tax rates upon reversal of temporary differences and adjusts the impact on deferred income tax accordingly. The Company's assessment on the recognition of deferred income tax assets is based on the forecasted taxable income of the subsequent reporting periods. This forecast is based on the Company's past results and future expectations on revenues and expenses. While the Company believes that its assumptions are appropriate and reasonable, significant changes in these assumptions may materially affect the Company's assessment of the realizability of deferred income tax assets and may lead to future addition to the provision for deferred income tax.

The Company has recognized deferred income tax assets amounting to P3,050,013 and P5,279,156 as at December 31, 2018 and 2017, respectively (see Note 19).

Provisions and Contingencies

The Company, in the ordinary course of business, sets up appropriate provisions for certain contractual and regulatory obligations, if any, in accordance with its policies on provisions and contingencies. In recognizing and measuring provisions, management takes risk and uncertainties into account.

The Company has recognized a provision for probable losses amounting to P13,901,018 and P5,747,925 as at December 31, 2018 and 2017, respectively. Provision for probable losses amounting to P8,153,093 and P5,747,925 was set up by the Company in 2018 and 2017, respectively (see Notes 10 and 15).

5. Cash

This account consists of:

	Note	2018	2017
Cash on hand		P265,065	P325,398
Cash in banks	20	130,655,881	73,614,333
		P130,920,946	P73,939,731

Cash in banks earns interest at the respective bank deposit rates.

Interest income recognized in profit or loss from bank deposits amounted to P354,578 and P80,816 in 2018 and 2017, respectively (see Note 16).

6. Trade and Other Receivables

This account consists of:

	Note	2018	2017
Trade			
Third parties		P602,432,352	P507,965,424
Related parties	11	195,187,171	219,122,389
Less allowance for expected credit			
losses on trade receivables		(2,620,922)	(2,620,922)
		794,998,601	724,466,891
Nontrade		1,383,336	37,189,362
Others		373,352	328,072
	20	P796,755,289	P761,984,325

Trade receivables are unsecured, non-interest-bearing and generally have a 30 to 60 days credit terms.

Nontrade receivables pertain to receivables from suppliers for the reimbursements of expenses made by the Company for brand promotions. These are non-interest-bearing and generally have a 60 to 90 days credit terms.

The movement in allowance for expected credit losses on trade receivables during the year was as follows:

	2018	2017
Balance at beginning of year Write-off	P2,620,922 -	P3,340,548 (719,626)
Balance at end of year	P2,620,922	P2,620,922

7. Inventories

This account consists of:

	Note	2018	2017
Spirits - at cost		P408,967,051	P530,912,055
Wines - at cost		88,056,215	51,121,349
Specialty beverages - at cost	-	67,896,842	112,763,156
	14	P564,920,108	P694,796,560

In 2018 and 2017, inventories amounting to P2,011,404,563 and P1,644,155,615, respectively, were recognized as an expense during the year and included in "Cost of goods sold" (see Note 14).

8. Prepaid Expenses and Other Current Assets

This account consists of:

	2018	2017
Advances to suppliers	P360,778,648	P58,202,844
Input VAT	13,062,393	7,756,548
Prepaid expenses	900,132	1,190,783
	P374,741,173	P67,150,175

Advances to suppliers pertain to initial down payment made by the Company to suppliers and will be applied against future billings.

In 2017, the Company recognized an impairment loss on its unutilized creditable withholding taxes (see Note 15).

9. Property and Equipment

The movements and balances in this account are as follows:

	Transportation and Equipment	Furniture and Fixtures	Leasehold Improvements	Machinery and Equipment	Office Equipment	Total
Cost December 31, 2016 Additions	P17,487,991	P3,882,920 34,141	P8,845,801	P1,883,144 209,808	P7,974,752 796,343	P40,054,608 1,040,292
December 31, 2017 Additions	17,467,991 721,429	3,917,061 29,821	8,845,801 5,355,440	2,092,952 680,050	8,771,095 487,381	41,094,900 7,274,121
December 31, 2018	18,189,420	3,946,882	14,201,241	2,773,002	9,258,476	48,369,021
Accumulated Depreciation and Amortization December 31, 2016 Depreciation and amortization for the year	17,436,845 14,375	3,836,795 64,891	6,462,815 5 92 ,977	901,884 443,223	6,926,579 935,585	35,564,918 2,051,051
December 31, 2017 Depreciation and amortization for the year	17,451,220 74,494	3,901,686 13,037	7,055,792 1,485,550	1,345,107 573,551	7,862,164 834,122	37,615,969 2,980,754
December 31, 2018	17,525,714	3,914,723	8,541,342	1,918,658	8,696,286	40,596,723
Carrying Amounts December 31, 2017	P16,771	P15,375	P1,790,009	P747,845	P908,931	P3,478,931
December 31, 2018	P663,706	P32,159	P5,659,899	P854,344	P562,190	P7,772,298

Depreciation and amortization expense for the years ended December 31, 2018 and 2017 were charged as part of "Operating expenses" in profit or loss (see Note 15).

10. Trade and Other Payables

This account consists of:

	Note	2018	2017
Trade payables to third parties	20	P152,268,905	P212,714,270
Nontrade:			
Related parties	11, 20	13,562,353	2,717,707
Third parties	20	17,683,792	39,891, 739
Accrued expenses	20	19,212,625	14,666,018
Provision		13,901,018	5,747,925
Payables to government agencies		2,296,076	10,275,328
		P218,924,769	P286,012,987

Trade payables are non-interest-bearing and generally have a 30 to 60 days credit term.

Nontrade payables are amounts owed to nontrade suppliers such as manpower agencies, freight companies and other nontrade transactions. These are non-interest-bearing and generally have a 30 to 60 days credit term. These also include interest on advances from the Parent Company.

Accrued expenses consist mainly of accruals for warehousing, salaries and wages, utilities, importation charges and other operating expenses.

In 2018 and 2017, the Company set-up a provision for any probable liabilities that may arise as a result of conducting its business. The disclosures of additional details beyond the present disclosures may prejudice the Company's position with respect to these matters. Thus, as allowed by PAS 37, *Provisions, Contingent Liabilities and Contingent Assets*, only a general description is provided.

The Company has recognized provision for probable losses as part of "Operating expenses" in profit or loss amounting to P8,153,093 and P5,747,925 as at December 31, 2018 and 2017, respectively (see Notes 15).

11. Related Party Transactions

Transactions and account balances with related parties as at and for the years ended December 31 are as follows:

	Year Note			Outstanding Balance			
Category			Transactions During the Year	Trade Receivables	Amounts Owed to Related Parties	Terms	Conditions
Parent Company							
■ Advances	2018 2017	ð	P -	P -	P105,000,000 105,000,000	Payable on demand	Unsecured
 Interest expense 	2018 2017	н, 10	3,315,599 1,890,000	:	4,103,099 787,500	Payable on demand	Unsecured
 Management fee 	2018 2017	b, 15	60,000,000		105,700,000 106,700,000	Due and demandable non-interest-bearing	Unsecured
Entitles under Common Control							
Advances	2018 2017	C			8 6,000,000 86,000,000	Payable on demand; non-interest-bearing	Unsecured
Sales of goods	201B 2017	d, 6	533,787,615 448,927,615	195,187,171 219,122,389	-	30 to 60-day credit term; non- interest-bearing	Unsecured; no impairment
 Rent expense 	2018 2017	e, 10, 18	2,224,290 2,412,425	:	1,053,350 1,633,296	Payable on demand; non-interest bearing	Unsocured
 Reimbursement of expenses 	2018 2017	f, 10	8,405,904 296,911		8,405,904 296,911	Payable on demand; non-interest bearing	Unsecured
TOTAL	2018			P195,187,171	P311,262,353		
TOTAL	2017			P219,122,389	P300,417,707		

- a. Cash advances extended by its Parent Company in the form of promissory note. These advances earn annual interest rate of 3.0% and 1.8% for 2018 and 2017, respectively with maturities of two (2) years.
- b. The Parent Company provides corporate services to the Company.
- c. These are cash advances from an entity under common control for additional working capital requirements.
- d. In the normal course of business, the Company distributes wines and liquors to entities under common control.
- e. The Company entered into a lease agreement with an entity under common control for its office space (see Note 18).
- f. This represents advances from officers and related parties in the form of reimbursement of expenses and working capital advances.
- g. The compensation of the key management personnel of the Company, by benefit type, follows:

	2018	2017
Short-term employee benefits	P3,716,838	P2,799,844
Retirement benefits cost	110,009	499,841
	P3,826,847	P3,299,685

As at December 31, 2018 and 2017, amounts owed to related parties are presented as follows:

	Note	2018	2017
Trade and other payables	10	P13,562,353	P2,717,707
Due to related parties		297,700,000	297,700,000
		P311,262,353	P300,417,707

Amounts owed by and owed to related parties are to be settled in cash.

12. Loan Payable

This account pertains to unsecured, peso-denominated loans obtained from a local bank with maturity of 90 days with annual interest rate of 3.00% and 2.875% in 2017 and 2018, respectively. This loan is intended to finance the inventory build up and additional working capital requirements of the Company.

This loan is not subject to compliance with any loan covenant.

Interest expense recognized in profit or loss relating to the loan payable amounted to P16,224,251 and P1,829,770 for the year ended December 31, 2018 and 2017, respectively (see Note 16 and 22).

13. Equity

Retained Earnings

On December 11, 2015, the Company's BOD approved the declaration of cash dividends amounting to P100 million, payable to stockholders of record as at the same date.

Stock corporations are prohibited from retaining surplus profits in excess of one hundred (100%) percent of their paid-in capital stock, except:

- a. when justified by definite corporate expansion projects or programs approved by the Board of Directors; or
- when the corporation is prohibited under any loan agreement with any financial institutions or creditors, whether local or foreign, from declaring dividends without their consent, and such consent has not yet been secured; or
- c. when it can be clearly shown that such retention is necessary under special circumstances of the corporation, such as when there is a need for special reserve for probable contingencies.

As at December 31, 2018, the Company has retained earnings in excess of its paid-up capital. The Company is planning to apply for an increase in the authorized capital stock of the Company with the SEC in 2020 or 2021 to address the excess retained earnings.

14. Cost of Goods Sold

This account consists of:

	Note	2018	2017
Inventory at beginning of year Net purchases during the year		P694,796,560 1,881,528,111	P517,568,072 1,821,384,103
Cost of goods available for sale Inventory at end of year	7	2,576,324,671 (564,920,108)	2,338,952,175 (694,796,560)
		P2,011,404,563	P1,644,155,615

15. Operating Expenses

This account consists of:

	Note	2018	2017
Advertising		P140,094,281	P42,509,159
Warehousing and delivery		47,935,715	44,860,685
Salaries, wages and other employee			
benefits	17	42,742,510	38,445,753
Rent	18	10,439,588	9,783,136
Provision for probable losses	10	8,153,093	5,747,925
Taxes and licenses		3,985,973	5,120,236
Utilities		3,521,377	3,533,786
Depreciation and amortization	9	2,980,754	2,051,051
Insurance		2,123,012	1,761,520
Transportation and travel		1,715,796	1,911,756
Representation		1,403,849	4,637,538
Janitorial services		1,337,530	1,067,469
Office supplies		939,138	1,090,762
Repair and maintenance		739,313	587,441
Professional fees		530,246	2,101,384
Management fee	11	-	60,000,000
Impairment loss on creditable			
withholding taxes	8		4,426,092
Miscellaneous		1,568,956	119,474
		P270,211,131	P229,755,167

16. Other Income (Charges) - net

This account consists of:

	Note	2018	2017
Interest expense	11, 12	(P19,539,850)	(P3,719,770)
Foreign exchange losses - net	20	(1,044,792)	(791,464)
Bank charges		(397,461)	(632,271)
Interest income	5	354,578	80,816
		(P20,627,525)	(P5,062,689)

17. Retirement Benefits

The Company has an unfunded, non-contributory, defined benefits retirement plan covering all of its regular and full-time employees. Costs are determined in accordance with the actuarial studies made for the plan. Under the plan, the employees are entitled to retirement benefits equivalent to an amount computed based on Republic Act No. 7641, Retirement Pay Law, equivalent to one-half month's salary for every year of service, with six (6) months or more of service considered as one year.

The succeeding tables summarize the components of retirement benefits cost under a defined benefits retirement plan recognized in profit or loss and the amount of retirement benefits liability recognized in the statements of financial position. Costs are determined in accordance with the actuarial studies made for the plan. Annual cost is determined using the projected unit credit method. The Company's latest actuarial valuation date is December 31, 2018.

The table below shows the present value of defined benefits retirement obligation/retirement benefits liability and its components as at December 31, 2018:

	2018	2017
Balance at beginning of year	P14,233,985	P11,960,102
Recognized in Profit or Loss		
Current service cost	581,737	1,630,430
Interest expense	765,789	643,453
	1,347,526	2,273,883
Included in Other Comprehensive Income		
Actuarial loss (gain) arising from:		
Financial assumptions	(3,614,998)	-
Demographic assumptions	(6,234,701)	-
Experience adjustments	830,744	-
	(9,018,955)	-
Balance at end of year	P6,562,556	P14,233,985

The retirement benefits costs is recognized as part of "Salaries, wages, and other employee benefits" under "Operating expenses" in profit or loss.

The plan exposes the Company to actuarial risks such as interest rate risk, longevity risk and salary risk as follows:

Interest Risk

The present value of the defined benefits obligation is calculated using a discount rate determined by reference to market yields to government bonds. Generally, a decrease in the interest rate of a reference government bonds will increase the plan obligation.

Longevity and Salary Risks

The present value of the defined benefits obligation is calculated by reference to the best estimate of the mortality of the plan participants both during and after their employment and to their future salaries. Consequently, increases in the life expectancy and salary of the plan participants will result in an increase in the plan obligation.

The principal actuarial assumptions (in percentages) as at December 31 used to determine retirement benefits are as follows:

	2018	2017
Discount rate	7.50%	5.38%
Salary increase rate	8.00%	8.00%

Assumptions for mortality and disability rates are based on published statistics and mortality and disability tables.

The weighted average duration of the benefit payments is approximately 7.7 years as at December 31, 2018.

Sensitivity Analysis

Reasonably possible changes at the reporting date to one of the relevant actuarial assumptions, holding other assumptions constant, would have affected the defined benefits obligation by the amounts shown below:

	2018 Defined Benefits Obligation		20	17
			Defined Benefits Obligati	
	1 Percent Increase	1 Percent Decrease	1 Percent Increase	1 Percent Decrease
Discount rate Future salary growth	(P476,084) 527,757	P535,575 (478,187)	(P908,128) 1,281,059	P623,449 (996,379)

Although the analysis does not take into account the full distribution of cash flows expected under the plan, it does provide an approximation of the sensitivity of the assumption shown.

It should be noted that in the event a benefit claim arises under that plan, the benefits shall be due and payable from the Company.

Funding Arrangements

The plan is unfunded and non-contributory. Benefit claims under the defined benefits retirement obligation are paid directly by the Company when they become due.

Asset-liability Matching (ALM)

The Company does not perform any ALM study. The Company has no plan assets to match against liabilities under the retirement plan.

Maturity analysis of the expected future benefit payments is as follows:

			2018		
	Carrying Amount	Contractual Cash Flows	Within 1 Year	Within 1-5 Years	More than 5 Years
Defined benefits obligation	P6,562,556	P10,040,406	P -	P708,262	P9,332,144
			2017		
	Carrying Amount	Contractual Cash Flows	Within 1 Year	Within 1-5 Years	More than 5 Years
Defined benefits obligation	P14,233,985	P14,745,976	р.	P745,385	P14,000,591

18. Operating Lease Agreements

Company as Lessee

a. The Company leases from an entity under common control its office space with total area of 408.5 square meters for a term of three (3) years until July 15, 2018, renewable under terms and condition agreed upon by both parties. This lease agreement was subsequently renewed for three (3) years from July 16, 2018 to July 16, 2021 (see Note 11). b. On February 20, 2015, the Company entered into a lease agreement with a third party for a covered warehouse and office building located at 3270 Gasanco Compound, Merville Annex Road, Pasay City for a term of five (5) years from April 1, 2015 to March 31, 2020, renewable upon agreement by both parties. Escalation rate is 5% starting second year and 10% starting fourth year.

The lease agreements provide for, among others, security deposits amounting to P2,807,854 and P2,322,120 as at December 31, 2018 and 2017, respectively, which are shown as "Refundable deposits" in the statements of financial position.

Total rent expense on the above-mentioned lease agreements recognized in profit or loss amounted to P10,439,588 and P9,783,136 in 2018 and 2017, respectively (see Note 15).

Future minimum lease payments under non-cancellable operating leases as at December 31 are as follows:

	2018	2017
Within one year	P11,420,158	P9,155,648
After one year but not more than five years	6,886,789	11,853,622
	P18,306,947	P21,009,270

19. Income Taxes

The components of provision for income tax are shown below:

	2018	2017
Current	P14,611,435	P41,834,381
Deferred	(476,544)	193,350
	P14,134,891	P42,027,731

Current provision for income tax represents regular corporate income tax in 2018 and 2017.

The reconciliation of the provision for income tax computed at the statutory income tax rate and the provision for income tax shown in profit or loss for the years ended December 31 is as follows:

	2018	2017
Income before income tax	P66,348,503	P146,418,195
Provision for income tax computed at the statutory tax rate of 30% Reductions in income taxes resulting from the tax effects of:	19,901,301	P43,925,458
Interest income subjected to final tax	(106,373)	(24,245)
Other adjustments	(5,660,037)	(1,873,482)
Provision for income tax	P14,134,891	P42,027,731

The components of the Company's deferred income tax assets are as follows:

	2018	2017
Retirement benefits liability	P1,968,768	P4,270,196
Allowance for expected credit losses on trade	, ,	
receivables	786,277	786,277
Unrealized foreign exchange losses	294,968	222,683
	P3,050,013	P5,279,156

The movements of net deferred income tax assets are accounted for as follows:

	2018	2017
Amount charged to profit or loss	P476,544	(P193,350)
Amount charged to OCI relating to		
remeasurement of defined benefits plan	(2,705,687)	-
Net decrease in deferred income tax assets	(P2,229,143)	(P193,350)

20. Financial Risk and Capital Management Objectives and Policies

Objectives and Policies

The Company's BOD has overall responsibility for the establishment and oversight of the Company's risk management framework.

The Company's financial instruments comprise of cash in banks, trade and other receivables, refundable deposits, trade and other payables, due to related parties, loan payable and dividend payable.

The main objectives of the Company's financial risk management are as follows:

- to identify and monitor such risks on an ongoing basis;
- to minimize and mitigate such risks; and
- to provide a degree of certainty about costs.

The Company's finance and treasury functions operate as a centralized service for managing financial risks and activities as well as providing optimum investment yield and cost-efficient funding for the Company.

The Company has exposure to the following risks from its use of financial instruments:

- Credit Risk
- Liquidity Risk
- Market Risk

This note presents information about the Company's exposure to each of the above risks, the Company's objectives, policies and processes for measuring and managing risks, and the Company's management of capital.

There were no changes in the exposures to each of the above risks and to the Company's objectives, policies and processes for measuring and managing the risk from the previous period. The policies for managing specific risks are summarized below:

Credit Risk

Credit risk represents the risk of loss the Company would incur if credit customers and counterparties fail to perform their contractual obligations. The Company's credit risk arises from the Company's use of its financial assets. Credit risk management involves entering into financial transactions only with counterparties with acceptable credit rating.

The carrying amount of financial assets represents the maximum credit exposure to credit risk as at December 31 as follows:

	Note	2018	2017
Cash in banks	5	P130,655,881	P73,614,333
Trade and other receivables - net	6	796,755,289	761,984,325
Refundable deposits	18	2,807,854	2,322,120
		P930,219,024	P837,920,778

As at December 31, 2018 and 2017, the aging per class of financial assets is as follows:

December 31, 2018

	Neither Past Due nor Impaired	Past	Due but not Im	paired		
		1 to 30 Days	31 to 60 Days	More than 60 Days	Impaired	Total
Cash in banks Trade and other	P130,655,881	Р.	р.	Р.	Р-	P130,655,881
receivables	504,681,127	121,565,128	47,812,232	122,696,802	2,620,922	799,376,211
Refundable deposits	2,807,854		-			2,807,854
	P638,144,862	P121,565,128	P47,812,232	P122,696,802	P2,620,922	P932,839,946

December 31, 2017

	Neither	Pas	ast Due but not Impaired			
	Past Due nor impaired	1 to 30 Days	31 to 60 Days	More than 60 Days	Impaired	Total
Cash in banks Trade and other	P73,614,333	Р.	P -	Р -	Р.	P73,614,333
receivables Refundable deposits	384,908,023 2,322,120	101,444,794	31,283,038	244,348,470	2,620,922	764,605,247 2 <u>,</u> 322,120
	P460,844,478	P101,444,794	P31,283,038	P244,348,470	P2,620,922	P840,541,700

Based on the historical default rates, the Company believes other than the specifically impaired trade and other receivables, no additional allowance for expected credit losses is necessary in respect of trade and other receivables that are past due but not impaired because such accounts relate to customers that have good payment records with the Company. On the other hand, the Company believes that no impairment loss is necessary in respect of other financial assets since they are neither past due nor impaired.

The Company's policy is to enter into transactions with a diversity of credit worthy parties to mitigate any significant concentration of credit risk. There is no significant concentration of credit risk within the Company.

As at December 31, 2018 and 2017, the Company does not expect any counterparty, other than trade customers, to fail in meeting its obligations, thus, related risk is deemed to be insignificant.

Credit Quality

In monitoring and controlling credit extended to counterparty, the Company adopts a comprehensive credit rating system based on financial and nonfinancial assessments of its customers. Financial factors being considered comprised of the financial standing of the customer while the nonfinancial aspects include but are not limited to the assessment of the customer's nature of business, management profile, industry background, payment habit and both present and potential business dealings with the Company.

The credit quality of the Company's financial assets that are neither past due nor impaired as at December 31, 2018 and 2017 are as follows:

	December 31, 2018				
	High Grade	Standard Grade	Substandard Grade	Total	
Cash in banks	P130,655,881	Р -	Р -	P130,655,881	
Trade and other receivables		504,681,127		504,681,127	
Refundable deposits		2,807,854	-	2,807,854	
Total	P130,655,881	P507,488,981	Р-	P638,144,862	

	December 31, 2017				
	High Grade	Standard Grade	Substandard Grade	Total	
Cash in banks	P73,614,333	Р-	Р -	P73,614,333	
Trade and other receivables	-	384,908,023	-	384,908,023	
Refundable deposits	-	2,322,120	-	2,322,120	
Total	P73,614,333	P387,230,143	P -	P460,844,476	

The Company assessed the credit quality of the following financial assets that are neither past due nor impaired as follows:

- a. Cash in banks were assessed as high grade since these are deposited in reputable banks with a good credit standing, which have a low probability of insolvency and can be withdrawn anytime. The credit quality of these financial assets is considered to be high grade.
- b. High grade trade and other receivables pertain to those receivables from customers who consistently pay before the maturity date. Standard grade trade and other receivable includes those that are collected on their due dates even without an effort from the Company to follow them up while receivables which are collected on their due dates provided that Company made a persistent effort to collect them are included under substandard grade receivables.
- c. Standard grade for refundable deposits pertains to unsecured rental deposit related to the Company's lease commitment.

ECL Assessment as at December 31, 2018

The Company allocates each exposure to a credit risk on data that are determined to be predictive of the risk of loss (including but not limited to external ratings, audited financial assets, management accounts and cash flow projections and available press information about customers) and applying expected credit judgment. Credit risk grades are defined using qualitative and quantitative factors that are indicative of the risk of default.

In measuring the expected credit losses, the trade and other recelvables have been assessed on the collective basis as they pose shared credit risk characteristics. They have been grouped based on the days past due.

The following table provides information about the exposure to credit risk for trade and other receivables as at December 31, 2018:

	December 31, 2018			
	Gross Expected Carrying Credit Loss Amount Allowance		Credit impaired	
Current (not past due)	P504,681,127	Р-	No	
1-30 days past due	121,565,128		No	
31-60 days past due	47,812,232	-	No	
61-90 days past due	34,833,626	-	No	
91-180 days past due	29,149,660	-	No	
181-360 days past due	38,807,876	-	No	
More than 360 days past due	22,526,562	2,620,922	Yes	
	P799,376,211	P2,620,922		

The Company applies the simplified approach in providing for expected credit losses prescribed by PFRS 9, which permits the use of the lifetime expected loss provision and applies a provision matrix.

The maturity of the Company's receivables is less than one year so the lifetime expected credit losses and the 12-month expected credit losses are similar.

The additional allowance for expected credit losses of trade and other receivables of the Company as a result of the expected credit loss assessment amounted to nil as at December 31, 2018. The application of the expected credit loss rates to the trade and other receivables of the Company did not have a material impact on the financial statements.

Exposures within each credit risk grade are assessed based on delinquency and actual credit loss experience. The Company considered both historical loss rate and forward-looking assumptions. The Company assessed that the impact of forward-looking assumptions is immaterial.

Liquidity Risk

The following are the contractual maturities of financial assets and financial liabilities, including estimated interest payments and excluding the impact of netting agreements:

	As at December 31, 2018				
	Carrying Amount	Contractual Cash Flows	Within 1 Year	1 to 5 Years	
Financial Assets					
Cash in banks	P130,655,881	P130,655,881	P130,655,881	Р-	
Trade and other					
receivables - net	796,755,289	796,755,289	796,755,289	-	
Refundable deposits	2,807,854	2,807,854	-	2,807,854	
Total	P930,219,024	P930,219,024	P927,411,170	P2,807,854	

	As at December 31, 2018				
	Carrying Amount	Contractual Cash Flows	Within 1 Year	1 to 5 Years	
Financial Liabilities					
Trade and other					
payables*	P202,727,675	P202,727,675	P202,727,675	р.	
Due to related parties	297,700,000	301,015,599	301,015,599	-	
Loan payable	357,000,000	359,782,767	359,782,767		
Dividend payable	100,000,000	100,000,000	100,000,000		
Total	P957,427,675	P963,526,041	P963,526,041	Р-	

^{*}Excluding provision and payables to government agencies.

	As at December 31, 2017					
	Carrying Amount	Contractual Cash Flows	Within 1 Year	1 to 5 Years		
Financial Assets						
Cash in banks	P73,614,333	P73,614,333	P73,614,333	Р ~		
Trade and other						
receivables - net	761,984,325	761,984,325	761,984,325	-		
Refundable deposits	2,322,120	2,322,120		2,322,120		
Total	P837,920,778	P837,920,778	P835,598,658	P2,322,120		

	As at December 31, 2017					
	Carrying	Contractual	Within			
	Amount	Cash Flows	1 Year	1 to 5 Years		
Financial Liabilities						
Trade and other						
payables*	P269,989,734	P269,989,734	P269,989,734	Р-		
Due to related parties	297,700,000	299,590,000	299,590,000	-		
Loan payable	50,000,000	50,704,966	50,704,966	-		
Dividend payable	100,000,000	100,000,000	100,000,000	-		
Total	P717,689,734	P720,284,700	P720,284,700	Р.		

^{*}Excluding provision and payables to government agencies.

It is not expected that the cash flows included in the maturity analysis could occur significantly earlier, or at significantly different amounts.

Market Risk

Market risk is the risk that changes in market prices, such as foreign exchange rates, interest rates and other market prices will affect the Company's income or the value of its holdings of financial instruments. The objective of market risk management is to manage and control market risk exposures within acceptable parameters, while optimizing the return. The Company is subject to various risks, including foreign currency risk and interest rate risk.

Foreign Currency Risk

The Company's foreign currency denominated assets and liabilities as at December 31, 2018 and 2017 are as follows:

		As at December 31, 2018					
Currency	Financial Assets	Financial Liabilities	Net Foreign Currency Liabilities	Exchange Rate	PHP Equivalent		
USD		437,722	(437,722)	52.72	(23,076,704)		
GBP		8,318	(8,318)	66.73	(555,060)		
					(23,631,764)		

	_	As at	December 31, 20	017	
			Net Foreign		
Currency	Financial Assets	Financial Liabilities	Currency Liabilities	Exchange Rate	PHP Equivalent
USD	-	319,405	319,405	49.93	(15,947,892)
EUR	- Vote out-William	238,932	238,932	59.61	(14,242,737)
					(30,190,629)

Net foreign exchange losses recognized in profit or loss amounted to P1,044,792 and P791,464 for the years ended December 31, 2018 and 2017, respectively (see Note 16).

Sensitivity Analysis

The following table demonstrates sensitivity of cash flows due to changes in foreign exchange rates with all variables held constant.

	Decem	ber 31, 2018	
	Percentage Increase (Decrease) in Foreign Exchange Rates	Effect in Income after Income Tax	
USD	5.59%	P902,640 decrease	
GBP	- 0.58%	2,237 increase	
	December 31, 2017		
	Percentage	Effect in	
	Increase in Foreign	Income after	
	Exchange Rates	Income Tax	
USD	0.23%	P26,221 decrease	
EUR	15%	1,494,245 decrease	

Changes in foreign exchange rates are based on the average of the banks' forecasted closing exchange rates during the first quarter of the following calendar year. A movement in the opposite direction would increase/decrease income before income tax by the same amount, on the basis that all other variables remains constant.

Capital Management

The Company's objectives, when managing capital, are to increase the value of stockholders' investment and maintain high growth by applying free cash flows to selective investments that would further the Company's worth. The Company sets strategies with the objective of establishing a versatile and resourceful financial management and capital structure.

The Company defines capital as paid-in capital stock, additional paid-in capital and retained earnings. Other components of equity are excluded from capital for purposes of capital management. Profiles for capital ratios are set in the light of changes in the Company's external environment and the risks underlying the Company's business operations and industry.

The Company is not subject to externally-imposed capital requirements.

21. Fair Values of Financial Instruments

Cash, Trade and Other Receivables, Trade and Other Payables and Dividends Payable

The carrying amounts of the Company's cash, trade and other receivables, trade and other payables (excluding provision and payables to government agencies) and dividends payable approximate their fair values due to the short-term maturities of these financial instruments.

Refundable Deposits

The carrying amount of refundable deposit approximates its fair values as the impact of discounting is not significant.

Loan Payable and Due to Related Parties

The estimated fair values of loan payable and due to related parties are based on the present value of expected future cash flows using the applicable market rates for similar types of loans at reporting date. The difference between the carrying amount and fair value of loan payable and due to related parties is considered immaterial by management.

The carrying amounts and estimated fair values of the Company's financial assets and financial liabilities as at December 31, 2018 and 2017 are presented below:

	2018		2	017
	Carrying Amount	Fair Value	Carrying Amount	Fair Value
Financial Assets				
Cash	P130,920,946	P130,920,946	P73,939,731	P73,939,731
Trade and other	• •			
receivables - net	796,755,289	796,755,289	761,984,325	761,984,325
Refundable deposits	2,807,854	2,800,706	2,322,120	2,316,206
	P930,484,089	P930,476,941	P838,246,176	P838,240,262
	2018			2017
	Carrying Amount	Fair Value	Carrying Amount	Fair Value

	2018			2017
	Carrying Amount	Fair Value	Carrying Amount	Fair Value
Financial Liabilities				
Trade and other				
payables	P202,727,675	P202,727,675	P269,989,734	P269,989,734
Due to related parties	297,700,000	301,015,599	297,700,000	299,590,000
Loan payable	357,000,000	359,782,767	50,000,000	50,704,966
Dividends payable	100,000,000	100,000,000	100,000,000	100,000,000
	P957,427,675	P963,526,041	P717,689,734	P720,284,700
THE RESERVE AND ADDRESS OF THE PERSON NAMED IN COLUMN 2 IS NOT THE				

22. Reconciliation Between the Opening and Closing Balances for Liabilities Arising from Financing Activities

The reconciliation of movements of liabilities to cash flows arising from financing activities are as follow:

December 31, 2018			
Loan Payable	Accrued Interest	Total	
P50,000,000	P787,500	P50,787,500	
437,000,000	14	437,000,000	
(130,000,000)	4	(130,000,000)	
16,224,251	3,315,599	19,539,850	
(16,224,251)		(16,224,251)	
P357,000,000	P4,103,099	P361,103,099	
	Loan Payable P50,000,000 437,000,000 (130,000,000) 16,224,251 (16,224,251)	Accrued interest P50,000,000 P787,500 437,000,000 - (130,000,000) - 16,224,251 3,315,599 (16,224,251) -	

	December 31, 2017		
	Loan Payable	Accrued Interest	Total
Balances at beginning of year	P70,000,000	P787,500	P70,787,500
Cashflows from financing activities			
Payments of loan payable	(20,000,000)	-	(20,000,000)
Interest expense	-	3,719,770	3,719,770
Interest paid	_	(3,719,770)	(3,719,770)
	P50,000,000	P787,500	P50,787,500

23. Subsequent Events

Effects of Corona Virus Disease 2019 (COVID-19)

On March 8, 2020, under Proclamation 922, the President of the Philippines (the "President") has declared a state of public health emergency due to the spread of the Corona Virus Disease 2019 (COVID-19) in the country. Subsequently on March 16, 2020, under Proclamation 929, the previously declared state of public health emergency was upgraded into a state of calamity. To manage the spread of the COVID-19, the entire Luzon has been placed under an Enhanced Community Quarantine (ECQ), effective from March 17, 2020 until April 12, 2020, which was further extended to May 15, 2020. During the ECQ, a strict home quarantine is implemented in all households, all public transportation are suspended, provision for food and essential health services is regulated and the presence of uniformed military personnel to enforce quarantine procedures is heightened. Liquor bans have also been implemented in several areas under ECQ wherein drinking alcoholic beverages in public areas is prohibited and retail stores are only allowed to sell the same during a limited time in the day. On May 16, 2020 onwards, the Philippine government placed different areas of the country either Modified Enhanced Community Quarantine (MECQ) or General Community Quarantine (GCQ), depending on the assessed risk. Several local government units lifted the liquor bans under MECQ and GCQ, subject to certain restrictions. Since the Company's primary operation is the importation and distribution of wines and spirits, the Company was only able to operate limitedly amidst the guarantine period. Moreover, the Company continues to have a skeletal workforce to oversee and make sure facilities, vital equipment, sanitation and security are adequately and properly maintained.

The Company has assessed that the ECQ being implemented by the government will have a potential unfavorable impact on the Company's revenues including the collection of its receivables, among others. However, the quantitative impact of this event on the Company's financial performance for the succeeding quarters is not yet determinable at this date. Nonetheless, the expected decline in operations does not pose a material uncertainty on the Company's ability to continue as a going concern.

Purchase of Pernod Shares

In February 2019, the Company engaged in a Shareholders' Agreement and a Share Purchase Agreement with Pernod Ricard Asia S.A.S and Allied Netherlands B.V. for the purchase of 30% shares of Pernod Ricards Philippines, Inc. (Pernod).

24. Supplementary Information Required by the Bureau of Internal Revenue (BIR) under Revenue Regulations No. 15-2010

In addition to the disclosures mandated under PFRS, and such other standards and/or conventions as may be adopted, companies are required by the BIR to provide in the notes to financial statements, certain supplementary information for the taxable year. The amounts relating to such information may not necessarily be the same with those amounts disclosed in the financial statements which were prepared in accordance with PFRS. The following are the tax information required for the taxable year ended December 31, 2018:

a. VAT

1.	Output VAT	P278,163,377
	Account title used:	
	Basis of the Output VAT:	
	Vatable sales	P2,318,028,144
	Zero rated sales	50,552,746
	Total sales	P2,368,580,890
2.	Input VAT	
	Beginning of year	P7,756 ,54 8
	Current year's domestic purchases:	
	 a. Goods for resale/manufacture or further 	
	processing	248,831,639
	 b. Goods other than for resale or manufacture 	•
	 c. Services lodged under other accounts 	14,237,140
	VAT payments and other adjustments	20,400,443
	VAT credits used	(278,163,377)
	Balance at end of year	P13,062,393
u	stoms Duties and Tariff Fees Landed cost of imports	D1 400 004 750
		D1 186 034 /68
	·	P1,186,034,758
	Customs duties and tariff fees paid or accrued	88,004,034
_	·	
Ex(·	88,004,034

d. Documentary Stamp Tax

On borrowings	P2,394,175
Withholding Taxes	
Tax on compensation and benefits	P4,449,592
Expanded withholding taxes	5,260,685
	P9,710,277
All Other Taxes (Local and National)	
Other taxes paid during the year recognized under	
"Taxes and licenses" Account under Operating	
Expenses	
License and permit fees	P1,170,301
Others	421,497
	P1,591,798

g. Tax Cases and Assessments

On June 14, 2018, the Company received a Preliminary Assessment Notice (PAN) covering Income Tax, Value Added Tax, Withholding Tax on Compensation and Documentary Stamp Tax for the taxable year 2017. The initial deficiency assessment based on preliminary investigation amounted to P7 million. The Company paid the deficiency tax in 2018.

Information on tariff fees paid or accrued, are not applicable since the Company did not enter into transactions which will result to payment of accrual of such taxes.



STATEMENT OF MANAGEMENT'S RESPONSIBILITY FOR ANNUAL INCOME TAX RETURN

The Management of Premier Wine and Spirits, Inc. ("the Company") is responsible for all information and representations contained in the Annual Income Tax Return for the year ended December 31, 2017. Management is likewise responsible for all information and representations contained in the financial statements accompanying the Annual Income Tax Return covering the same reporting period. Furthermore, the Management is responsible for all information and representations contained in all the other tax returns filed for the reporting period, including, but not limited, to the value added tax returns, withholding tax returns, documentary stamp tax returns, and any and all other tax returns.

In this regard, the Management affirms that the attached audited financial statements for the year ended December 31, 2017 and the accompanying Annual Income Tax Return are in accordance with the books and records of Premier Wine and Spirits, Inc., complete and correct in all material respects. Management likewise affirms that:

- (a) the Annual Income Tax Return has been prepared in accordance with the provisions of the National Internal Revenue Code, as amended, and pertinent tax regulations and other issuances of the Department of Finance and the Bureau of Internal Revenue;
- (b) any disparity of figures in the submitted reports arising from the preparation of financial statements pursuant to financial accounting standards and the preparation of the income tax return pursuant to tax accounting rules has been reported as reconciling items and maintained in the company's books and records in accordance with the requirements of Revenue Regulations No. 8-2007 and other relevant issuances;
- (c) Premier Wine and Spirits, Inc. has filed all applicable tax returns, reports and statements required to be filed under Philippine tax laws for the reporting period, and all taxes and other impositions shown thereon to be due and payable have been paid for the reporting period, except those contested in good faith.

JOSE PAULINO SANTAMARINA Chairman of the Board/President

ROBIN DERRICK CO CHUA Managing Director

EYELYN B. BINANITAN

Treasurer

Signed this 19th day of November 2020

Premier Wine & Spirits, Inc.
Gate 2 900 N. Romualdez St. Paco Marila Tel. No. 524-2117/524-2165 Fax. No. 521-6628



R.G. Manabat & Co. The KPMG Center, 9/F 6787 Ayala Avenue, Makati City Philippines 1226

Telephone

+63 (2) 8885 7000

Fax

+63 (2) 8894 1985

Internet

www.home.kpmg/ph

Email

ph-inquiry@kpmg.com

REPORT OF INDEPENDENT AUDITORS TO ACCOMPANY FINANCIAL STATEMENTS FOR FILING WITH THE BUREAU OF INTERNAL REVENUE

The Board of Directors and Stockholders Premier Wine and Spirits, Inc. Gate 1, Tabacalera Compound 900 D. Romualdez Street Paco, Manila

We have audited the accompanying financial statements of Premier Wine and Spirits, Inc. (the "Company"), a wholly-owned subsidiary of Cosco Capital, Inc., for the year ended December 31, 2017, on which we have rendered our report dated November 27, 2020.

In compliance with Revenue Regulations V-20, we are stating that no partner of our Firm is related by consanguinity or affinity to the president, manager or principal stockholders of the Company.

R.G. MANABAT & CO.

CPA License No. 088825

SEC Accreditation No. 1548-AR-1, Group A, valid until December 17, 2021

Tax Identification No. 152-885-329

BIR Accreditation No. 08-001987-36-2018

Issued September 20, 2018; valid until September 19, 2021

PTR No. MKT 8116783

Issued January 2, 2020 at Makati City

November 27, 2020 Makati City, Metro Manila

Firm Regulatory Registration & Accreditation: PRC-BOA Registration No. 0003 valid until November 21, 2023 SEC Accreditation No. 0003-SEC, Group A, valid for five (5) years covering the audit of 2020 to 2024 financial statements (2019 financial statements are covered by SEC Accreditation No. 0004-FR-5) IC Accreditation No. 0003-IC Group A, valid for five (5) years covering the audit of 2020 to 2024 financial statements (2019 financial statements are covered by IC Circular Letter (CL) No. 2019-39, Transition clause) BSP Accreditation No. 0003-BSP, Group A, valid for five (5) years covering the audit of 2020 to 2024 financial statements (2019 financial statements are covered by BSP Monetary Board Resolution No. 2161, Transition clause)



R.G. Manabat & Co. The KPMG Center, 9/F 6787 Ayala Avenue, Makati City Philippines 1226

Telephone +63 (2) 8885 7000 Fax +63 (2) 8894 1985 Internet www.home.kpmg/ph

Internet Email

ph-inquiry@kpmg.com

REPORT OF INDEPENDENT AUDITORS

The Board of Directors and Stockholders Premier Wine and Spirits, Inc. Gate 1, Tabacalera Compound 900 D. Romualdez Street Paco, Manila

Report on the Audit of the Financial Statements

Opinion

We have audited the financial statements of Premier Wine and Spirits, Inc. (the "Company"), a wholly-owned subsidiary of Cosco Capital, Inc., which comprise the statements of financial position as at December 31, 2017 and 2016, and the statements of comprehensive income, statements of changes in equity and statements of cash flows for the years then ended, and notes, comprising significant accounting policies and other explanatory information.

In our opinion, the accompanying financial statements present fairly, in all material respects, the financial position of the Company as at December 31, 2017 and 2016, and its financial performance and its cash flows for the years then ended in accordance with Philippine Financial Reporting Standards (PFRS).

Basis for Opinion

We conducted our audits in accordance with Philippine Sandards are further described in the Auditors' Responsibilities for the Audits of the Financial Statements section of our report. We are independent of the Company in accordance with the Code of Ethics for Professional Accountants in the Philippines (Code of Ethics) together with the ethical requirements that are relevant to our audits of the financial statements in the Philippines, and we have fulfilled our other ethical responsibilities in accordance with these requirements and the Code of Ethics. We believe that the audit evidence we have obtained is sufficient and appropriate to provide a basis for our opinion.

Firm Regulatory Registration & Accreditation.

PRC-BOA Registration No. 0003, valid until November 21, 2023

SEC Accreditation No. 0003 SEC, Group A, valid for five (5) years covering the audit of 2020 to 2024

financial statements (2019 financial statements are covered by SEC Accreditation No. 0004-FR-5)

IC Accreditation No. 0003-IC, Group A, valid for five (5) years covering the audit of 2020 to 2024

financial statements (2019 financial statements are covered by IC Circular Letter (CL) No. 2019-39, Transition clause)

BSP Accreditation No. 0003-BSP, Group A, valid for five (5) years covering the audit of 2020 to 2024

financial statements (2019 financial statements are covered by BSP Monetary Board Resolution No. 2161, Transition clause)



Responsibilities of Management and the Board of Directors for the Financial Statements

Management is responsible for the preparation and fair presentation of the financial statements in accordance with PFRS, and for such internal control as management determines is necessary to enable the preparation of financial statements that are free from material misstatement, whether due to fraud or error.

In preparing the financial statements, management is responsible for assessing the Company's ability to continue as a going concern, disclosing, as applicable, matters related to going concern and using the going concern basis of accounting unless management either intends to liquidate the Company or to cease operations, or has no realistic alternative but to do so.

The Board of Directors is responsible for overseeing the Company's financial reporting process.

Auditors' Responsibilities for the Audits of the Financial Statements

Our objectives are to obtain reasonable assurance about whether the financial statements as a whole are free from material misstatement, whether due to fraud or error, and to issue an auditors' report that includes our opinion. Reasonable assurance is a high level of assurance, but is not a guarantee that an audit conducted in accordance with PSA will always detect a material misstatement when it exists. Misstatements can arise from fraud or error and are considered material if, individually or in the aggregate, they could reasonably be expected to influence the economic decisions of users taken on the basis of these financial statements.

As part of an audit in accordance with PSA, we exercise professional judgment and maintain professional skepticism throughout the audits. We also:

- Identify and assess the risks of material misstatement of the financial statements, whether due to fraud or error, design and perform audit procedures responsive to those risks, and obtain audit evidence that is sufficient and appropriate to provide a basis for our opinion. The risk of not detecting a material misstatement resulting from fraud is higher than for one resulting from error, as fraud may involve collusion, forgery, intentional omissions, misrepresentations, or the override of internal control.
- Obtain an understanding of internal control relevant to the audits in order to design audit procedures that are appropriate in the circumstances, but not for the purpose of expressing an opinion on the effectiveness of the Company's internal control.
- Evaluate the appropriateness of accounting policies used and the reasonableness of accounting estimates and related disclosures made by management.
- Conclude on the appropriateness of management's use of the soing concern basis of accounting and, based on the audit evidence obtained whether a material uncertainty exists related to events or conditions that may cast significant doubt on the Company's ability to continue as a going concern. If we conclude that a material uncertainty exists, we are required to draw attention in our auditors' report to the related disclosures in the financial statements or, if such disclosures are inadequate, to modify our opinion. Our conclusions are based on the audit evidence obtained up to the date of our auditors' report. However, future events or conditions may cause the Company to cease to continue as a going concern.



 Evaluate the overall presentation, structure and content of the financial statements, including the disclosures, and whether the financial statements represent the underlying transactions and events in a manner that achieves fair presentation.

We communicate with the Board of Directors and management regarding, among other matters, the planned scope and timing of the audits and significant audit findings, including any significant deficiencies in internal control that we identify during our audits.

Report on the Supplementary Information Required Under Revenue Regulations No. 15-2010 of the Bureau of Internal Revenue

Our audits were conducted for the purpose of forming an opinion on the basic financial statements taken as a whole. The supplementary information in Note 24 to financial statements is presented for purposes of filing with the Bureau of Internal Revenue and is not a required part of the basic financial statements. Such supplementary information is the responsibility of management. The supplementary information has been subjected to the auditing procedures applied in our audits of the basic financial statements. In our opinion, the supplementary information is fairly stated in all material respects in relation to the basic financial statements taken as a whole.

R.G. MANABAT & CO.

GREGORIO I. SAMBRANO, JR.

Partner

CPA License No. 088825

SEC Accreditation No. 1548-AR-1, Group A, valid until December 17, 2021

Tax Identification No. 152-885-329

BIR Accreditation No. 08-001987-36-2018

Issued September 20, 2018; valid until September 19, 2021

PTR No. MKT 8116783

Issued January 2, 2020 at Makati City

November 27, 2020 Makati City, Metro Manila



PREMIER WINE AND SPIRITS, INC. (A Wholly-owned Subsidiary of Cosco Capital, Inc.) STATEMENTS OF FINANCIAL POSITION

		D	ecember 31
	Note	2017	2016
ASSETS			
Current Assets			
Cash	5	P73,939,731	P14,520,760
Trade and other receivables - net	6, 11	761,984,325	750,313,182
Inventories	7, 14	694,796,560	517,568,072
Prepaid expenses and other current assets	8	67,150,175	92,894,339
Total Current Assets		1,597,870,791	1,375,296,353
Noncurrent Assets			
Property and equipment - net	9	3,478,931	4,489,690
Deferred income tax assets	19	5,279,156	5,472,506
Refundable deposits	18	2,322,120	2,207,120
Total Noncurrent Assets		11,080,207	12,169,316
		P1,608,950,998	P1,387,465,669
Trade and other payables Due to related parties Dividends payable Loan payable Income tax payable	10, 11 11 13 12	P286,012,987 297,700,000 100,000,000 50,000,000 24,366,430	P193,108,934 239,500,000 100,000,000 70,000,000 40,649,50
Total Current Liabilities		758,079,417	643,258,435
Noncurrent Liability	4 **	44,000,000	11 000 100
Retirement benefits liability	17	14,233,985	11,960,102
Total Liabilities		772,313,402	655,218,537
Authorized, issued and outstanding -	EIVED TO		
1,500,000 shares	· · · · ·	150,000,000	150,000,000
Additional paid-in Capital	G ANCHURT	1,500,000	1,500,000
	G. ANCHE TO	685,472,457	581,081,993
Accumulated remeasurements on retirement benefits		/224 QE41	1224 954
Total Equity		(334,861) 836,637,596	(334,86° 732,247,13°
i otal Equity			
		P1,608,950,998	P1,387,465,669

PREMIER WINE AND SPIRITS, INC. (A Wholly-owned Subsidiary of Cosco Capital, Inc.) STATEMENTS OF COMPREHENSIVE INCOME

		Years Ende	ed December 31
	Note	2017	2016
NET SALES	11	P2,025,391,666	P1,800,926,922
COST OF GOODS SOLD	14	1,644,155,615	1,455,222,626
GROSS PROFIT		381,236,051	345,704,296
OPERATING EXPENSES	15	229,755,167	158,579,734
INCOME FROM OPERATIONS		151,480,884	187,124,562
OTHER INCOME (CHARGES) - Net	16	(5,062,689)	3,368,825
INCOME BEFORE INCOME TAX		146,418,195	190,493,387
PROVISION FOR INCOME TAX	19	42,027,731	57,135,036
NET INCOME		104,390,464	133,358,351
OTHER COMPREHENSIVE INCOME			
Item that will never be reclassified to profit or loss in subsequent periods			
Remeasurement gain on retirement benefits	17	-	580,577
Deferred income tax expense	19	-	(174,173)
		•	406,404
TOTAL COMPREHENSIVE INCOME		P104,390,464	P133,764,755



PREMIER WINE AND SPIRITS, INC. (A Wholly-owned Subsidiary of Cosco Capital, Inc.) STATEMENTS OF CHANGES IN EQUITY FOR THE YEARS ENDED DECEMBER 31, 2017 AND 2016

	Capital Stock	Additional Paid-in Capital	Accumulated Remeasurements on Retirement Benefits	Retained Earnings (Note 13)	Total
Balances at December 31, 2015	P150,000,000	P1,500,000	(P741,265)	P447,723,642	P598,482,377
Net income for the year Other comprehensive income			- 406, 4 04	133,358,351 -	133,358,351 406,404
Total comprehensive income		-	406,404	133,358,351	133,764,755
Balances at December 31, 2016	150,000,000	1,500,000	(334,861)	581,081,993	732,247,132
Net income for the year Other comprehensive income	:		•	104,390, 4 64 -	104,390,464
Total comprehensive income	•	-	-	104,390,464	104,390,464
Balances at December 31, 2017	P150,000,000	P1,500,000	(P334,861)	P685,472,457	P836,637,596

PREMIER WINE AND SPIRITS, INC. (A Wholly-owned Subsidiary of Cosco Capital, Inc.) STATEMENTS OF CASH FLOWS

		Years Ended December 31		
	Note	2017	2016	
CASH FLOWS FROM OPERATING				
ACTIVITIES				
Income before income tax		P146,418,195	P190,493,387	
Adjustments for:				
Provision for probable losses	<i>10</i> , 15	5,747,925	-	
Impairment losses on creditable withholding				
taxes	15	4,426,092	-	
	2, 16, 22	3,719,770	3,489,167	
Retirement benefits costs	17	2,273,883	517,860	
Depreciation and amortization	9	2,051,051	1,641,539	
Unrealized foreign exchange losses - net		742,274	2,941,033	
Interest income	5, 16	(80,816)	(73,654)	
Operating income before working capital				
changes		165,298,374	199,009,332	
Decrease (increase) in:				
Trade and other receivables		(11,671,143)	(220,870,558)	
Inventories		(177,228,488)	57,526,196	
Prepaid expenses and other current assets		21,318,072	(55,487,108)	
Refundable deposits		(115,000)	(70,323)	
Increase in:				
Trade and other payables		86,413,854	54,395,585	
Due to related parties		58,200,000	48,342,500	
Cash generated from operations		142,215,669	82,845,624	
Income taxes paid		(58,117,452)	(65,213,750)	
Interest paid	22	(3,719,770)	(3,331,667)	
Interest received	5, 16	80,816	73,654	
Net cash from operating activities		80,459,263	14,373,861	
CASH FLOWS FROM AN INVESTING				
ACTIVITY				
Additions to property and equipment	9	(1,040,292)	(2,270,175)	
CASH FLOWS FROM A FINANCING ACTIVITY				
Payments of loan payable	22	(20,000,000)	(30,000,000)	
NET INCREASE (DECREASE) IN CASH		59,418,971	(17,896,314)	
CASH AT BEGINNING OF YEAR		14,520,760	32,417,074	
CASH AT END OF YEAR	5	P73,939,731	P14,520,760	

PREMIER WINE AND SPIRITS, INC. (A Wholly-owned Subsidiary of Cosco Capital, Inc.) NOTES TO FINANCIAL STATEMENTS

1. Reporting Entity

Premier Wine and Spirits, Inc. (the "Company") was incorporated and registered with the Philippine Securities and Exchange Commission (SEC) on June 19, 1996. The Company's primary purpose is to engage in the business of buying, selling, distribution and marketing on a wholesale basis, any and all kinds of beverages, spirits and liquors and to deal in any materials, articles or things required in connection with or incidental to the importation, exportation, manufacturing, marketing or distribution of such products.

The Company is a wholly-owned subsidiary of Cosco Capital, Inc. ("CosCo" or "Parent Company"), a company incorporated in the Philippines. CosCo's shares of stock are listed for trading at the Philippine Stock Exchange (PSE).

The Company's registered office address is at Gate 1, Tabacalera Compound, 900 D. Romualdez Street, Paco, Manila.

2. Basis of Preparation

Statement of Compliance

The financial statements have been prepared in accordance with Philippine Financial Reporting Standards (PFRS), PFRS are based on International Financial Reporting Standards (IFRS) issued by the International Accounting Standards Board (IASB). PFRS which are issued by the Philippine Financial Reporting Standards Council (FRSC), consist of PFRS, Philippine Accounting Standards (PAS), and Philippine Interpretations based on the International Financial Reporting Interpretations Committee (IFRIC) interpretations.

Basis of Measurement

The financial statements have been prepared on the historical cost basis of accounting, except for retirement benefits liability which is measured at the present value of the defined benefits obligation.

Functional and Presentation Currency

The financial statements are measured using the currency of the primary economic environment in which the Company operates. The financial statements are presented in Philippine Peso, which is also the Company's functional currency. All amounts are rounded to the nearest Peso, except when otherwise indicated.

Authorization for Issuance of the Financial Statements

The accompanying financial statements of the Company as at and for the years ended December 31, 2017 and 2016 were approved and authorized for issue by the Board of Directors (BOD) on November 9, 2020.

3. Summary of Significant Accounting Policies

The accounting policies set out below have been applied consistently to all years presented in these financial statements, except for the changes in accounting policies as explained below.

Adoption of New or Revised Standards, Amendments to Standards and Interpretations

The Company has adopted the following relevant and applicable amendments to standards starting January 1, 2017 and accordingly, changed its accounting policies.

PAS 7, Statement of Cash Flows - Disclosure Initiative (Amendments). The amendments address financial statements users' requests for improved disclosures about an entity's net debt relevant to understanding an entity's cash flows. The amendments require entities to provide disclosures that enable users of financial statements to evaluate changes in liabilities arising from financing activities, including both changes arising from cash flows and non-cash changes - e.g. by providing a reconciliation between the opening and closing balances in the statement of financial position for liabilities arising from financing activities.

The Company provided a reconciliation between the opening and closing balances for liabilities arising from financing activities (see Note 22).

PAS 12, Income Taxes - Recognition of Deferred Tax Assets for Unrealized Losses (Amendments). The amendments clarify that: (a) the existence of a deductible temporary difference depends solely on a comparison of the carrying amount of an asset and its tax base at the end of the reporting period, and is not affected by possible future changes in the carrying amount or expected manner of recovery of the asset; (b) the calculation of future taxable profit in evaluating whether sufficient taxable profit will be available in future periods excludes tax deductions resulting from the reversal of the deductible temporary differences; (c) the estimate of probable future taxable profit may include the recovery of some of an entity's assets for more than their carrying amount if there is sufficient evidence that it is probable that the entity will achieve this; and (d) an entity assesses a deductible temporary difference related to unrealized losses in combination with all of its other deductible temporary differences, unless a tax law restricts the utilization of losses to deduction against income of a specific type.

The following interpretations and amendments to standards are not expected to have an impact on the Company's financial statements:

 Annual Improvements to PFRSs 2014 - 2016 Cycle - Clarification of the scope of the standard (Amendments to PFRS 12, Disclosure of Interests in Other Entities).

Financial Instruments

Date of Recognition

The Company recognizes a financial asset or a financial liability in the statement of financial position when it becomes a party to the contractual provisions of the instrument. Purchases and sales of financial assets that require delivery of assets within the time frame established by regulation or convention in the marketplace are recognized on the settlement date.

Initial Recognition and Classification of Financial Instruments

Financial instruments are recognized initially at fair value. The initial measurement of financial instruments, except those designated at fair value through profit or loss (FVTPL), includes transaction cost.

On initial recognition, the Company classifies its financial assets in the following categories: financial assets at FVTPL, loans and receivables, held-to-maturity investments and available-for-sale financial assets. The classification depends on the purpose for which the investments are acquired and whether they are quoted in an active market. Financial liabilities on the other hand, are classified into the following categories: financial liabilities at FVTPL and other financial liabilities. Management determines the classification of its financial assets and financial liabilities at initial recognition and, where allowed and appropriate, re-evaluates such designation at each reporting date.

Financial instruments are classified as liability or equity in accordance with the substance of the contractual arrangement. Interest, dividends, gains and losses relating to a financial instrument or a component that is a financial liability, are reported as expense or income. Distributions to holders of financial instruments classified as equity are charged directly to equity, net of any related income tax benefits.

As at December 31, 2017 and 2016, the Company's financial assets and financial liabilities consist of loans and receivables and other financial liabilities, respectively.

Loans and Receivables

Loans and receivables are non-derivative financial assets with fixed or determinable payments that are not quoted in an active market. They arise when the Company provides money, goods or services directly to a debtor with no intention of trading the receivables. After initial measurement, loans and receivables are subsequently carried at cost or amortized cost using the effective interest method less any allowance for impairment. Amortized cost is calculated taking into account any discount or premium on acquisition and includes transaction costs and fees that are an integral part of the effective interest rate and transaction costs. Gains and losses are recognized in profit or loss when the loans and receivables are derecognized or impaired, as well as through the amortization process. Loans and receivables are classified as current assets if maturity is within 12 months from the reporting date or the normal operating cycle, whichever is longer. Otherwise, these are classified as noncurrent assets.

As at December 31, 2017 and 2016, the Company's loans and receivables include cash in banks, trade and other receivables and refundable deposits.

Other Financial Liabilities

This category pertains to financial liabilities that are not held for trading or not designated as at FVTPL upon the inception of the liability. These include liabilities arising from operations or borrowings (e.g., payables, accruals). Other financial liabilities are initially recognized at fair value, plus directly attributable transaction costs. After initial recognition, interest-bearing loans and borrowings are subsequently measured at amortized cost using the effective interest method. Gains and losses are recognized in profit or loss when the liabilities are derecognized as well as through the amortization process. Financial liabilities are classified as current, except for maturities greater than twelve months after the reporting date. These are classified as noncurrent liabilities.

As at December 31, 2017 and 2016, the Company's other financial liabilities include trade and other payables (excluding provision, payables to government agencies and output VAT - net), due to related parties, dividends payable and loan payable.

Impairment of Financial Assets

The Company assesses at each reporting date whether a financial asset or group of financial assets is impaired. A financial asset or group of financial assets is deemed to be impaired if, and only if, there is objective evidence of impairment as a result of one or more events that have occurred after the initial recognition of the asset (an incurred "loss event") and that loss event (or events) has an impact on the estimated future cash flows of the financial asset or group of financial assets that can be reliably estimated. Evidence of impairment may include indications that the contracted parties or group of contracted parties is experiencing significant financial difficulty, default or delinquency in interest or principal payments, the probability that they will enter bankruptcy or other financial reorganization, and where observable data indicate that there is measurable decrease in the estimated future cash flows, such as changes in arrears or economic conditions that correlate with defaults.

Loans and Receivables

The Company first assesses whether an objective evidence of impairment exists individually for financial assets that are individually significant, and individually or collectively for financial assets that are not individually significant. If there is objective evidence that an impairment loss on loans and receivables carried at amortized cost has been incurred, the amount of the loss is measured as a difference between the asset's carrying amount and the present value of estimated future cash flows (excluding future credit losses that have not been incurred) discounted at the financial asset's original EIR (i.e., the EIR computed at initial recognition). The carrying amount of the asset shall be reduced through the use of an allowance account, and the amount of the loss shall be recognized in profit or loss.

If it is determined that no objective evidence of impairment exists for an individually assessed financial asset, whether significant or not, the asset is included in the group of financial assets with similar credit risk characteristics and that group of financial assets is collectively assessed for impairment. Assets that are individually assessed for impairment and for which an impairment loss is or continues to be recognized are not included in a collective assessment of impairment.

Loans and receivables, together with the related allowance, are written off when there is no realistic prospect of future recovery and all collateral has been realized. If, in subsequent period, the amount of the impairment loss decreases and the decrease can be related objectively to an event occurring after the impairment was recognized, the previously recognized impairment loss is reversed. Any subsequent reversal of an impairment loss is recognized in profit or loss, to the extent that the carrying value of the asset does not exceed its amortized cost at the reversal date.

Derecognition of Financial Assets and Financial Liabilities Financial Assets

A financial asset (or, where applicable, a part of a financial asset or a part of a group of similar financial assets) is derecognized when:

- the rights to receive cash flows from the asset have expired;
- the Company retains the rights to receive cash flows from the asset, but has assumed an obligation to pay them in full without material delay to a third party under a "pass-through" arrangement; or

the Company has transferred its rights to receive cash flows from the asset and either: (a) has transferred substantially all the risks and rewards of the asset, or (b) has neither transferred nor retained substantially all the risks and rewards of the asset, but has transferred control of the asset.

When the Company has transferred its rights to receive cash flows from an asset or has entered into a "pass-through" arrangement and has neither transferred nor retained substantially all the risks and rewards of the asset nor transferred control of the asset, the asset is recognized to the extent of the Company's continuing involvement in the asset. Continuing involvement that takes the form of a guarantee over the transferred asset is measured at the lower of the original carrying amount of the asset and the maximum amount of consideration that the Company could be required to pay.

Where the continuing involvement takes the form of a written and/or purchased option (including a cash-settled option or similar provision) on the transferred asset, the extent of the Company's continuing involvement is the amount of the transferred asset that the Company may repurchase, except that in the case of a written put option (including a cash-settled option or similar provision) on asset measured at fair value, the extent of the Company's continuing involvement is limited to the lower of the fair value of the transferred asset and the option exercise price.

Financial Liabilities

A financial liability is derecognized when the obligation under the liability is discharged or cancelled, or has expired.

When an existing financial liability is replaced by another from the same lender on substantially different terms, or the terms of an existing liability are substantially modified, such an exchange or modification is treated as a derecognition of the original liability and the recognition of a new liability, and the difference in the respective carrying amounts is recognized in profit or loss.

Offsetting Financial Instruments

Financial assets and financial liabilities are offset and the net amount is reported in the statement of financial position if, and only if, there is a currently enforceable legal right to offset the recognized amounts and there is an intention to settle on a net basis, or to realize the asset and settle the liability simultaneously. This is not generally the case with master netting agreements, and the related assets and liabilities are presented at gross in the statement of financial position.

Fair Value Measurement

Fair value is the price that would be received to sell an asset or paid to transfer a liability in an orderly transaction between market participants at the measurement date. The fair value measurement is based on the presumption that the transaction to sell the asset of transfer the liability takes place either in the principal market for the asset or liability, or in the absence of a principal market, in the most advantageous market for the asset or liability. The principal or the most advantageous market must be accessible to the Company.

The fair value of an asset or a liability is measured using the assumptions that the market participants would use when pricing the asset or liability, assuming that the market participants act in their economic best interest.

All assets and liabilities for which fair value is measured or disclosed in the financial statements are categorized within the fair value hierarchy, described as follows, based on the lowest level input that is significant to the fair value measurement as a whole:

- Level 1 Quoted (unadjusted) market prices in active markets for identical assets or liabilities.
- Level 2 Valuation techniques for which the lowest level input that is significant to the fair value measurement is directly or indirectly observable.
- Level 3 Valuation techniques for which the lowest level input that is significant to the fair value measurement is unobservable.

For assets and liabilities that are recognized in the financial statements on a recurring basis, the Company determines whether transfers have occurred between Levels in the hierarchy by reassessing categorization (based on the lowest level input that is significant to the fair value measurement as a whole) at the end of each reporting period.

For the purpose of fair value disclosures, the Company has determined classes of assets and liabilities on the basis of the nature, characteristics and risks of the asset or liability and the level of the fair value hierarchy as explained above.

As at December 31, 2017 and 2016, no financial asset was recognized at fair value. The Company has no other assets or liabilities with recurring and non-recurring fair value measurements.

Inventories

Inventories, which consist of spirits, wines and specialty beverages, are valued at the lower of cost and net realizable value (NRV). Cost is comprised of purchase price, expenditure incurred in acquiring the inventories and other costs incurred in bringing them to their present location and condition. Cost is determined using the first-in, first-out method.

NRV represents the estimated selling price less costs to be incurred in marketing, selling and distribution. In determining the NRV, the Company considers any adjustment necessary to write-down inventories to NRV for slow-moving and near expiry products based on physical inspection and management evaluation.

Prepaid Expenses and Other Current Assets

Prepaid Expenses and Advances

Prepaid expenses and advances represent expenses not yet incurred but already paid in cash. Prepaid expenses and advances are initially recorded as assets and measured at the amount of cash paid. Subsequently, these are charged to profit or loss as these are consumed in operations or expire with the passage of time.

Prepaid expenses and advances are classified in the statement of financial position as current asset when the cost of goods or services related to the prepayment are expected to be incurred within one (1) year from the reporting date. Otherwise, prepayments are classified as noncurrent assets.

Value-added Tax (VAT)

Revenues, expenses and assets are recognized net of the amount of VAT, except:

- where the VAT incurred on a purchase of assets or services is not recoverable from the taxation authority, in which case the VAT is recognized as part of the cost of acquisition of the asset or as part of the expense item as applicable; and
- receivables and payables that are stated with the amount of VAT included.

The net amount of tax recoverable from, or payable to, the taxation authority is included as part of "Prepaid expenses and other current assets" or "Trade and other payables" in the statement of financial position.

Refundable Deposits

Refundable deposits are cash paid for the lease agreements covering the office spaces and warehouse which are expected to be refunded upon the termination of the lease. These are carried at net realizable value and classified as current for leases which will expire within 12 months from the reporting period otherwise, these will be classified as noncurrent.

Property and Equipment

Property and equipment is stated at cost less accumulated depreciation and amortization, and any impairment in value.

The initial cost of property and equipment consists of its purchase price, including any directly attributable costs of bringing the asset to its working condition and location for its intended use. Expenditures incurred after the property and equipment have been put into operation, such as repairs and maintenance and overhaul costs, are normally charged to profit or loss in the period the costs are incurred. In situations where it can be clearly demonstrated that the expenditures have resulted in an increase in the future economic benefits expected to be obtained from the use of an item of property and equipment beyond its originally assessed standard of performance, the expenditures are capitalized as an additional cost of the item of property and equipment.

Depreciation and amortization are computed on a straight-line basis over the estimated useful lives of the assets as follows:

	Number of Years
Transportation and equipment	3
Furniture and fixtures	3
Leasehold improvements	3 or lease term, whichever is shorter
Machinery and equipment	3
Office equipment	3

Depreciation or amortization of an item of property and equipment begins when it becomes available for use, i.e., when it is in the location and condition necessary for it to be capable of operating in the manner intended by management. Depreciation or amortization ceases at the earlier of the date that the item is classified as held for sale (or included in a disposal group that is classified as held for sale) in accordance with PFRS 5, *Noncurrent Assets Held for Sale and Discontinued Operations*, and the date the asset is derecognized.

The estimated useful lives and depreciation and amortization method are reviewed periodically to ensure that the periods and method of depreciation and amortization are consistent with the expected pattern of economic benefits from items of property and equipment.

Fully depreciated assets are retained in the accounts until they are no longer in use and no further depreciation is recognized in profit or loss. When assets are retired or otherwise disposed of, the cost and the related accumulated depreciation and amortization and any impairment in value are removed from the accounts and any resulting gain or loss is recognized in the profit or loss.

Borrowing Costs

Borrowing costs are capitalized if they are directly attributable to the acquisition, construction or production of a qualifying asset. The capitalization of borrowing costs: (i) commences when the activities to prepare the asset are in progress and expenditures and borrowing costs are being incurred; (ii) is suspended during the extended periods in which active development, improvement and construction of the assets are interrupted; and (iii) ceases when substantially all the activities necessary to prepare the assets are completed. If the resulting carrying amount of the asset exceeds its recoverable amount, an impairment loss is recorded. Borrowing costs include interest charges and other costs incurred in connection with the borrowing of funds.

Other borrowing costs are recognized as expense in the period in which they are incurred.

Impairment of Noncurrent Nonfinancial Assets

The Company assesses at end of each reporting period whether there is an indication that its noncurrent nonfinancial assets which consists of property and equipment may be impaired. If any such indication exists and where the carrying value exceeds the estimated recoverable amount, the assets or the cash generating unit (CGU) are written down to their recoverable amounts. The recoverable amount of the noncurrent nonfinancial assets is the greater of fair value less cost to sell and value-in-use. The fair value less cost to sell is the price that would be received to sell an asset in an orderly transaction between market participants less cost to sell. In assessing value-in-use, the estimated future cash flows are discounted to their present value using a pre-tax discount rate that reflects current market assessments of the time value of money and the risks specific to the asset. For an asset that does not generate largely independent cash inflows, the recoverable amount is determined for the CGU to which the asset belongs. Impairment losses, if any, are recognized in profit or loss in those expense categories consistent with the function of the impaired asset.

A previously recognized impairment loss is reversed only if there has been a change in the estimates used to determine the asset's recoverable amount since the last impairment loss was recognized. If that is the case, the carrying amount of the asset is increased to its recoverable amount. The increased amount cannot exceed the carrying amount that would have been determined, net of depreciation and amortization, had no impairment loss been recognized for the asset in prior years. Such reversal is recognized unless the asset is carried at revalued amount, in which case the reversal is treated as a revaluation increase. After such a reversal, the depreciation and amortization charge is adjusted in future periods to allocate the asset's revised carrying amount on a systemic basis over its remaining useful life.

Capital Stock

Ordinary or common shares are classified as equity. The proceeds from the issuance of ordinary or common shares are presented in equity as capital stock to the extent of the par value of the issued and outstanding shares and any excess of the proceeds over the par value of the shares issued, less any incremental costs directly attributable to the issuance, net of tax, is presented in equity as additional paid-in capital.

Retained Earnings

Retained earnings represent the cumulative balance of periodic net income or loss, dividend contributions, correction of prior year errors, effect of changes in accounting policy and other capital adjustments.

Dividends on Common Shares

Cash and property dividends on common shares are recognized as liability and deducted from equity when approved by the BOD of the Company. Stock dividend declared but not yet issued is presented as "Capital stock dividend distributable" in the statement of financial position. When the stock dividends are declared, the amount of stock dividends are treated as transfers from retained earnings to common shares.

Dividends for the year that are approved after the reporting date are dealt with as an event after the reporting date.

Revenue Recognition

Revenue is recognized to the extent that it is probable that the economic benefits will flow to the Company and the amount of revenue can be reliably measured.

The following specific recognition criteria must also be met before revenue is recognized:

Sale of Goods

Revenue from the sale of goods is measured at the fair value of the consideration received or receivable, net of value-added tax (VAT), returns, discounts, and rebates. Revenue is recognized when the significant risks and rewards of ownership have been transferred to the buyer, recovery of the consideration is probable, the associated costs and possible return of goods can be estimated reliably, and there is no continuing involvement with the goods. Transfer of risks and rewards of ownership coincide with the delivery of the products to the customers, under normal credit terms.

Commission Income

Commission income is recognized as income at the same time as the costs are incurred which generally coincides upon performance of service.

Interest Income

Interest income is recognized in profit or loss as it accrues, taking into account the effective yield on the asset.

Cost and Expense Recognition

Cost of Goods Sold

Cost of goods sold is recognized when goods are delivered to the buyer. Expenses are recognized upon utilization of services or at the date they are incurred.

Operating Expenses

Operating expenses are costs incurred to sell or distribute the goods and administering the business. It includes documentation processing and delivery, among others. Operating expenses are expensed as incurred.

Other Comprehensive Income (Loss)

Other comprehensive income (loss) comprises items of income and expense (including items previously presented under the statement of changes in equity) that are not recognized in profit or loss for the year in accordance with PFRS.

Employee Benefits

Short-term Employee Benefits

Short-term employee benefits are expensed as the related service is provided. A liability is recognized for the amount expected to be paid if the Company has a present legal or constructive obligation to pay this amount as a result of the past service provided by the employee and the obligation can be estimated reliably.

Retirement Benefits Liability and Costs

The Company has an unfunded, non-contributory defined benefits retirement plan covering substantially all permanent, regular, full-time employees. The Company's obligation in respect of the defined benefits is calculated by estimating the amount of the future benefits that employees have earned in the current and prior periods and discounting that amount.

The calculation of defined benefits obligations is performed on a periodic basis by a qualified actuary using the projected unit credit method.

Remeasurements of the retirement benefits liability, which comprise of actuarial gains and losses, are recognized immediately in other comprehensive income. Such remeasurement are also immediately recognized in equity under "Accumulated remeasurements on retirement benefits". The Company determines the interest expense on the retirement benefits liability for the period by applying the discount rate used to measure the defined benefits obligation at the beginning of the annual period to the then retirement benefits liability, taking into account any changes in the retirement benefits liability during the period as a result of benefit payments, if any. Interest expense and other expenses related to defined benefits plans are recognized in profit or loss.

When the benefits of the plan are changed or when the plan is curtailed, the resulting change in benefit that relates to past service or gain or loss on curtailment is recognized immediately in profit or loss. The Company recognizes gains or losses on the settlement of defined benefits plans when the settlement occurs.

Leases

The determination of whether an arrangement is, or contains, a lease is based on the substance of the arrangement and requires an assessment of whether the fulfillment of the arrangement is dependent on the use of a specific asset or assets and the arrangement conveys a right to use the asset. A reassessment is made after the inception of the lease only if one of the following applies:

- (a) there is a change in contractual terms, other than a renewal or extension of the arrangement;
- (b) a renewal option is exercised or an extension is granted, unless the term of the renewal or extension was initially included in the lease term;

(d) there is a substantial change to the asset.

Where a reassessment is made, lease accounting shall commence or cease from the date when the change in circumstances gives rise to the reassessment for scenarios (a), (c) or (d) above, and at the date of renewal or extension period for scenario (b).

Company as Lessee

Leases where the lessors retain substantially all the risks and benefits of ownership of the asset are classified as operating leases. Operating lease payments are recognized as expense in profit or loss on a straight-line basis over the lease term. Associated costs such as maintenance and insurance are expensed as incurred.

Income Taxes

Provision for income tax is composed of current income tax and deferred income tax. Provision for income tax is recognized in profit or loss except to the extent that it relates to items recognized directly in equity or in other comprehensive income, in which case, it is recognized directly in equity or in other comprehensive income.

Current Income Tax

Current income tax assets and liabilities for the current and prior periods are measured at the amount expected to be recovered from or paid to the taxation authorities. The tax rates and tax laws used as basis to compute the amount are those that have been enacted or substantively enacted at the reporting date.

Deferred Income Tax

Deferred income tax is provided, using the balance sheet liability method, on all temporary differences at the reporting date between the tax bases of assets and liabilities and their carrying amounts for financial reporting purposes.

Deferred income tax liabilities are recognized for all taxable temporary differences. Deferred income tax assets are recognized for all deductible temporary differences, to the extent that it is probable that sufficient future taxable profits will be available against which the deductible temporary differences can be utilized.

The carrying amount of deferred income tax assets is reviewed at each reporting date and reduced to the extent that it is no longer probable that sufficient future taxable profits will be available to allow all or part of the deferred income tax assets to be utilized. Unrecognized deferred income tax assets are reassessed at each reporting date and are recognized to the extent that it has become probable that sufficient future taxable profits will allow the deferred income tax asset to be recovered.

Deferred income tax assets and deferred income tax liabilities are measured at the tax rates that are expected to apply to the year when the asset is realized or the liability is settled, based on tax rates and tax laws that have been enacted or substantively enacted at the reporting date.

Deferred income tax assets and deferred income tax liabilities are offset, if a legally enforceable right exists to offset current income tax assets against current income tax liabilities and the deferred income taxes relate to the same taxable entity and the same taxation authority.

Related Party Transactions and Relationships

Related party relationships exist when the party has the ability to control, directly or indirectly, through one or more intermediaries, or exercise significant influence over the other party in making financial and operating decisions. Such relationships also exist between and/or among entities which are under common control with the reporting entity and its key management personnel, directors or stockholders. In considering each possible related party relationship, attention is directed to the substance of the relationship, and not merely to the legal form. Related parties may be individual or corporate entities.

Foreign Currency-denominated Transactions and Translations

Transactions in foreign currencies are recorded using the functional currency exchange rate at the date of transaction. Outstanding monetary assets and monetary liabilities denominated in foreign currencies are translated using the closing exchange rate at the reporting date. All differences are taken to profit or loss. Non-monetary items that are measured in terms of historical cost in a foreign currency are translated using the exchange rates as at the dates of the initial transactions.

Provisions

Provisions are recognized when the Company has a present obligation (legal or constructive) as a result of a past event, it is probable (i.e., more likely than not) that an outflow of resources embodying economic benefits will be required to settle the obligation, and a reliable estimate can be made of the amount of the obligation. Where the Company expects some or all of the provision to be reimbursed, the reimbursement is recognized as a separate asset, but only when the reimbursement is virtually certain. The expense relating to any provision is presented in profit or loss, net of reimbursement. If the effect of the time value of money is material, provisions are discounted using the current pre-tax rate that reflects, where appropriate, the risks specific to the liability. Where discounting is used, the increase in the provision due to the passage of time is recognized as interest expense. Provisions are reviewed at each reporting date and adjusted to reflect the current best estimate.

Contingencies

Contingent liabilities are not recognized in the financial statements but are disclosed in the notes to financial statements unless the outflow of resources embodying economic benefits is remote. Contingent assets are not recognized in the financial statements but are disclosed in the notes to financial statements when an inflow of economic benefits is probable.

Events After the Reporting Date

Events after the reporting date that provide additional information about the Company's position at the reporting date (adjusting events) are reflected in the financial statements. Events after the reporting date that are not adjusting events are disclosed in the notes to financial statements when material.

Standards Issued But Not Yet Adopted

A number of new standards and amendments to standards are effective for annual periods beginning after January 1, 2017. However, the Company has not applied the following relevant and applicable new or amended standards in preparing these financial statements. Unless otherwise stated, none of these are expected to have a significant impact on the Company's financial statements.

Effective January 1, 2018

PFRS 9, Financial Instruments (2014), replaces PAS 39, Financial Instruments: Recognition and Measurement, and supersedes the previously published versions of PFRS 9 that introduced new classifications and measurement requirements (in 2009 and 2010) and a new hedge accounting model (in 2013). PFRS 9 includes revised guidance on the classification and measurement of financial assets, including a new expected credit loss model for calculating impairment, guidance on own credit risk on financial liabilities measured at fair value and supplements the new general hedge accounting requirements published in 2013. PFRS 9 incorporates new hedge accounting requirements that represent a major overhaul of hedge accounting and introduces significant improvements by aligning the accounting more closely with risk management.

The adoption of PFRS 9 will have no significant impact on the classification and measurement of the Company's financial assets and financial liabilities at January 1, 2018. Further, future adoption of the new hedge accounting requirements will have no effect on the Company's financial statements since the Company has no transactions eligible for hedge accounting. The Company also assessed that the adoption of this new standard will have no significant impact on the amount of impairment of the Company's financial assets.

PFRS 15, Revenue from Contracts with Customers, replaces PAS 11, Construction Contracts, PAS 18, Revenue, IFRIC 13, Customer Loyalty Programmes, IFRIC 18, Transfer of Assets from Customers, and SIC-31, Revenue - Barter Transactions Involving Advertising Services. The new standard introduces a new revenue recognition model for contracts with customers which specifies that revenue should be recognized when (or as) a company transfers control of goods or services to a customer at the amount to which the company expects to be entitled. Depending on whether certain criteria are met, revenue is recognized over time, in a manner that best reflects the company's performance, or at a point in time, when control of the goods or services is transferred to the customer. The standard does not apply to insurance contracts, financial instruments or lease contracts, which fall in the scope of other PFRS. It also does not apply if two companies in the same line of business exchange non-monetary assets to facilitate sales to other parties. Furthermore, if a contract with a customer is partly in the scope of another PFRS, then the guidance on separation and measurement contained in the other PFRS takes precedence.

The Company assessed that the adoption of PFRS 15 will have no significant impact on the Company's financial statements.

Philippine Interpretation IFRIC-22, Foreign Currency Transactions and Advance Consideration clarifies that the transaction date to be used for translation for foreign currency transactions involving an advance payment or receipt is the date on which the entity initially recognizes the prepayment or deferred income arising from the advance consideration. For transactions involving multiple payments or receipts, each payment or receipt gives rise to a separate transaction date. The interpretation applies when an entity pays or receives consideration in a foreign currency and recognizes a non-monetary asset or liability before recognizing the related item.

The Company assessed that the new standard will not have a significant impact in terms of the amounts reported in the financial statements. However, upon adoption, the Company will update its disclosure in accordance with the guidance on translation for foreign currency transactions involving advance consideration.

Effective January 1, 2019

PFRS 16, Leases supersedes PAS 17, Leases and the related Philippine Interpretations. The new standard introduces a single lease accounting model for lessees under which all major leases are recognized on-balance sheet, removing the lease classification test. Lease accounting for lessors essentially remains unchanged except for a number of details including the application of the new lease definition, new sale-and-leaseback guidance, new sub-lease guidance and new disclosure requirements.

Practical expedients and targeted reliefs were introduced including an optional lessee exemption for short-term leases (leases with a term of 12 months or less) and low-value items, as well as the permission of portfolio-level accounting instead of applying the requirements to individual leases. New estimates and judgmental thresholds that affect the identification, classification and measurement of lease transactions, as well as requirements to reassess certain key estimates and judgments at each reporting date were also introduced.

Early adoption is permitted. The Company has completed an initial assessment of the potential impact on its financial statements. The actual impact of applying PFRS 16 on the financial statements in the period of initial application will depend on future economic conditions and the Company's latest assessment of whether it will exercise any lease renewal options.

So far, the most significant impact identified is that the Company will recognize new assets and liabilities for the operating lease of its office space and warehouse.

In addition, the nature of expenses related to this lease will now change as PFRS 16 replaces the straight-line operating lease expense with a depreciation charge for right-of-use of assets and interest expense on lease liabilities.

Philippine Interpretation IFRIC-23, Uncertainty over Income Tax Treatments clarifies how to apply the recognition and measurement requirements in PAS 12, Income Taxes when there is uncertainty over income tax treatments. Under the interpretation, whether the amounts recorded in the financial statements will differ to that in the tax return, and whether the uncertainty is disclosed or reflected in the measurement, depends on whether it is probable that the tax authority will accept the Company's chosen tax treatment. If it is not probable that the tax authority will accept the Company's chosen tax treatment, the uncertainty is reflected using the measure that provides the better prediction of the resolution of the uncertainty - either the most likely amount or the expected value.

The interpretation also requires the reassessment of judgments and estimates applied if facts and circumstances change - e.g. as a result of examination or action by tax authorities. Following changes in tax rules or when a tax authority's right to challenge a treatment expires.

Earlier application is permitted. The interpretation can be initially applied retrospectively applying PAS 8, Accounting Policies, Changes in Accounting Estimates and Errors if possible without the use of hindsight, or retrospectively with the cumulative effect recognized at the date of initial application without restating comparative information.

PAS 19, Employee Benefits - Plan Amendment, Curtailment or Settlement (Amendments) clarify that on amendment, curtailment or settlement of a defined benefit plan, an entity now uses updated actuarial assumptions to determine its current service cost and net interest for the period. The effect of the asset ceiling is disregarded when calculating the gain or loss on any settlement of the plan and is dealt with separately in other comprehensive income.

The amendments apply for plan amendments, curtailments or settlements that occur on or after the beginning of the first annual reporting period that begins on or after January 1, 2019. Earlier application is permitted.

Effective January 1, 2020

• Amendments to References to Conceptual Framework in PFRS Standards sets out amendments to PFRS Standards, their accompanying documents and PFRS practice statements to reflect the issuance of the revised Conceptual Framework for Financial Reporting in 2018 (2018 Conceptual Framework). The 2018 Conceptual Framework includes a new chapter on measurement, guidance on reporting financial performance, improved definitions of an asset and a liability, and guidance supporting these definitions, and clarifications in important areas, such as the roles of stewardships, prudence and measurement uncertainty in financial reporting.

Some Standards, their accompanying documents and PFRS practice statements contain references to, or quotations from, the International Accounting Standards Committee (IASC)'s Framework for the Preparation and Presentation of Financial Statements adopted by the International Accounting Standards Board (IASB) in 2001 or the Conceptual Framework for Financial Reporting issued in 2010. The amendments update some of those references and quotations so that they refer to the 2018 Conceptual Framework, and makes other amendments to clarify which version of the Conceptual Framework is referred to in particular documents.

- PAS 1, Presentation of Financial Statements and PAS 8, Accounting Policies, Changes in Accounting Estimates and Errors Definition of Material (Amendments) refine the definition of material. The amended definition of material states that information is material if omitting, misstating or obscuring it could reasonably be expected to influence the decisions that the primary users of general purpose financial statements make on the basis of those financial statements, which provide financial information about a specific reporting entity. The amendments clarify the definition of material and its application by:
 - (a) raising the threshold at which information becomes material by replacing the term "could influence" with "could reasonably be expected to influence";
 - (b) including the concept of "obscuring information" alongside the concept of "omitting" and "misstating" information in the definition;
 - (c) clarifying that the users to which the definition refers are the primary users of general purpose financial statements referred to in the Conceptual Framework;
 - (d) clarifying the explanatory paragraphs accompany the definition; and
 - (e) aligning the wording of the definition of material across PFRS Standards and other publications.

The amendments are expected to help entities make better materiality judgments without substantively changing existing requirements.

The amendments apply prospectively. Earlier application is permitted.

4. Management's Use of Judgments, Accounting Estimates and Assumptions

The preparation of the financial statements in accordance with PFRS requires management to exercise judgments, make accounting estimates and use assumptions that affect reported amounts of assets, liabilities, income and expenses and related disclosures. Future events may occur which will cause the assumptions used in arriving at the accounting estimates to change. The effects of any change in accounting estimates are reflected in the financial statements as they become reasonably determinable.

Accounting judgments, estimates and assumptions are continually evaluated and are based on historical experience and other factors including expectations of future events that are believed to be reasonable under the circumstances.

Judgments

In the process of applying the Company's accounting policies, management has made the following judgments, apart from those involving estimation, which has the most significant effect on the amounts recognized in the financial statements.

Determination of the Company's Functional Currency

The Company considers factors, including but not limited to, the currency that mainly influences sales prices of its goods and the currency in which receipts from operating activities are usually retained. Based on the economic substance of the underlying circumstances relevant to the Company, the functional currency has been determined to be the Philippine peso. It is the currency that mainly influences the Company's operations.

Operating Lease -Company as a Lessee

The Company entered into various lease agreements for its office space and warehouse as a lessee. The Company has determined that the lessors retain all significant risks and rewards of ownership of these properties which are accounted for under operating leases.

Accounting Estimates and Assumptions

The key estimates and assumptions concerning the future and other key sources of estimation uncertainty at the reporting date that have a significant risk of causing a material adjustment to the carrying amounts of assets and liabilities within the next financial year are described below:

Allowance for Impairment Losses on Receivables

The Company maintains an allowance for impairment losses at a level considered adequate to provide for potential uncollectible receivables. The Company performs regular review of the age and status of these accounts, designed to identify accounts with objective evidence of impairment and provides these with the appropriate allowance for impairment losses. The review is accomplished using a combination of specific and collective assessment approaches, with the impairment losses being determined for each risk grouping identified by the Company. The amount and timing of recorded expenses for any period would differ if the Company made different judgments or utilized different methodologies. An increase in allowance for impairment losses would increase the recorded general and administrative expenses and decrease current assets.

The carrying values of trade and other receivables amounted to P761,984,325 and P750,313,182 as at December 31, 2017 and 2016, respectively. As at December 31, 2017 and 2016, the Company's allowance for impairment losses on trade receivables amounted P2,620,922 and P3,340,548, respectively (see Note 6).

Determination of Net Realizable Value (NRV) of Inventories

The Company's estimates of the NRV of inventories are based on the most reliable evidence available at the time the estimates are made, of the amount that the inventories are expected to be realized. These estimates consider the inventory obsolescence, physical deterioration, fluctuations of price or cost directly relating to events occurring after the end of the period to the extent that such events confirm conditions existing at the end of the period. A new assessment is made at NRV in each subsequent period. When the circumstances that previously caused inventories to be written down below cost no longer exist or when there is a clear evidence of an increase in NRV because of changes in economic circumstances, the amount of the write-down is reversed so that the new carrying amount is the lower of the cost and the revised NRV.

Management assessed that no allowance to write-down inventories to NRV was necessary as at December 31, 2017 and 2016. The cost of inventories amounted to P694,796,560 and P517,568,072 as at December 31, 2017 and 2016, respectively (see Note 7).

Estimation of Useful Lives of Property and Equipment

The Company estimates the useful lives of property and equipment based on the period over which the asset is expected to be available for use. The estimated useful lives of property and equipment are reviewed periodically and are updated if expectations differ from previous estimates due asset utilization, internal technical evaluation, technological changes, environmental and anticipated use of the assets tempered by related industry benchmark information. It is possible that future financial performance could be materially affected by changes in these estimates brought about by changes in the factors mentioned. Any reduction in the estimated useful lives of the property and equipment would increase depreciation and amortization expense and decrease noncurrent assets.

The estimated useful lives of property and equipment are discussed in Note 3 to financial statements. There is no change in the Company's estimate of useful lives of property and equipment in 2017 and 2016.

The carrying amounts of property and equipment amounted to P3,478,931 and P4,489,690 as at December 31, 2017 and 2016, respectively. Depreciation and amortization recognized in profit or loss amounted to P2,051,051 and P1,641,539 in 2017 and 2016, respectively (see Notes 9 and 15).

Impairment of Noncurrent Nonfinancial Assets

The Company assesses at the end of each reporting period whether there is any indication that its noncurrent nonfinancial assets which pertains to property and equipment are impaired. If any such indication exists, the Company estimates the recoverable amount of these assets. Determining the fair value of these noncurrent nonfinancial asset which requires the determination of the future cash flows expected to be generated from the continued use and ultimate disposition of such assets, requires the Company to make estimates and assumptions that can materially affect the financial statements. Future events could cause management to conclude that these assets are impaired. Any resulting impairment loss could have a material adverse impact on the Company's financial position and financial performance. The preparation of the estimated future cash flows involves significant judgment and estimations. While management believes that the assumptions made are appropriate and reasonable, significant changes in management assumptions may materially affect the assessment of recoverable values and may lead to future additional impairment charges under PFRS.

The carrying amounts of property and equipment amounted to P3,478,931 and P4,489,690 as at December 31, 2017 and 2016, respectively. No impairment loss was recognized for the Company's property and equipment in 2017 and 2016 (see Note 9).

Estimation of Retirement Benefits Liability and Costs

The cost of defined benefits retirement plans, as well as the present value of the defined benefits obligation, is determined using actuarial valuations. The actuarial valuations involve making various assumptions. These include the determination of the discount rates, future salary increases, mortality rates and future pension increases. Due to the complexity of the valuation, the underlying assumptions and its long-term nature, defined benefits obligations are highly sensitive to changes in these assumptions. All assumptions are reviewed at each reporting period.

The Company has retirement benefits liability amounting to P14,233,985 and P11,960,102 as at December 31, 2017 and 2016, respectively. (see Note 17).

Recognition of Deferred Income Tax Assets

The Company reviews its deferred income tax assets at each reporting date and reduces the carrying amount to the extent that is no longer probable that sufficient future taxable profits will be available to allow all or part of the deferred income tax assets to be utilized. The Company also reviews the expected timing and tax rates upon reversal of temporary differences and adjusts the impact on deferred income tax accordingly. The Company's assessment on the recognition of deferred income tax assets is based on the forecasted taxable income of the subsequent reporting periods. This forecast is based on the Company's past results and future expectations on revenues and expenses. While the Company believes that its assumptions are appropriate and reasonable, significant changes in these assumptions may materially affect the Company's assessment of the realizability of deferred income tax assets and may lead to future addition to the provision for deferred income tax.

The Company has recognized deferred income tax assets amounting to P5,279,156 and P5,472,506 as at December 31, 2017 and 2016, respectively (see Note 19).

Provisions and Contingencies

The Company, in the ordinary course of business, sets up appropriate provisions for certain contractual and regulatory obligations, if any, in accordance with its policies on provisions and contingencies. In recognizing and measuring provisions, management takes risk and uncertainties into account.

The Company has recognized a provision for probable losses amounting to P5,747,925 and nil as at December 31, 2017 and 2016, respectively (see Notes 10 and 15).

5. Cash

This account consists of:

Note	2017	2016
	P325,398	P449,598
20	73,614,333	14,071,162
	P73,939,731	P14,520,760
		P325,398 20 73,614,333

Cash in banks earns interest at the respective bank deposit rates.

Interest income recognized in profit or loss from bank deposits amounted to P80,816 and P73,654 in 2017 and 2016, respectively (see Note 16).

6. Trade and Other Receivables

This account consists of:

	Note	2017	2016
Trade:			
Third parties		P507,965,424	P471,478,157
Related parties	11	219,122,389	137,743,807
Less allowance for impairment losses on			
trade receivables		(2,620,922)	(3,340,548)
		724,466,891	605,881,416
Nontrade		37,189,362	140,849,339
Others		328,072	3,582,427
	20	P761,984,325	P750,313,182

Trade receivables are unsecured, non-interest-bearing and generally have a 30 to 60 days credit term.

Nontrade receivables pertain to unreimbursed portion of expenses paid in advance by the Company on behalf of its suppliers for brand promotions. These are non-interest-bearing and generally have a 60 to 90 days credit term.

The movement in allowance for impairment losses on trade receivables during the year was as follows:

	2017	2016
Balance at beginning of year Write-off	P3,340,548 (719,626)	P3,340,548
Balance at end of year	P2,620,922	P3,340,548

7. Inventories

This account consists of:

	Note	2017	2016
Spirits - at cost		P530,912,055	P381,391,424
Wines - at cost		51,121,349	73,264,237
Specialty beverages - at cost		112,763,156	62,912,411
	14	P694,796,560	P517,568,072

In 2017 and 2016, the inventories amounting to P1,644,155,615 and P1,455,222,626, respectively, were recognized as an expense during the year and included in "Cost of goods sold".

8. Prepaid Expenses and Other Current Assets

This account consists of:

	2017	2016
Advances to suppliers	P58,202,844	P92,454,056
Prepaid expenses	1,190,783	440,283
Input VAT on imports	7,756,548	
	P67,150,175	P92,894,339

Advances to suppliers pertain to initial down payment for purchases of inventories and will be applied against future progress billings.

In 2017, the Company recognized an impairment loss on its unutilized creditable withholding taxes (see Note 15).

9. Property and Equipment

The movements and balances in this account are as follows:

Transportation and Equipment	Furniture and Fixtures	Leasehold Improvements	Machinery and Equipment	Office Equipment	Total
P17,424,866 43,125	P3,882,920	P7,881,631 964,170	P1,825,001 57,143	P6,769,015 1.205,737	P37,784,433 2,270,175
17,467,991	3,882,920 34,141	8,845,801	1,883,144 209,808	7,974,752 796,343	40,054,608 1,040,292
17,467,991	3,917,061	8,845,801	2,092,952	8,771,095	41,094,900
17,424,866 11,979	3,683,981 152,814	5,980,953 481,862	507,717 394,167	6,325,862 600,717	33,923,379 1,641,539
17,436,845	3,836,795 64,891	6,462,815 592,977	901,884	6,926,579 935,585	35,564,918 2,051,051
17,451,220	3,901,686	7,055,792	1,345,107	7,862,164	37,615,969
P31,146	P46,125	P2,382,986	P981,260	P1,048,173	P4,489,690
P16,771	P15,375	P1,790,009	P747,845	P908,931	P3,478,931
	and Equipment P17,424,866 43,125 17,467,991 17,467,991 17,424,866 11,979 17,436,845 14,375 17,451,220 P31,146	### Furniture and Furniture and Fixtures #### P17,424,866	and Equipment Furniture and Fixtures Leasehold Improvements P17,424,866 43,125 P3,882,920 964,170 P7,881,631 964,170 17,467,991 3,882,920 34,141 8,845,801 94,141 8,845,801 17,467,991 3,917,061 8,845,801 17,424,866 3,683,981 5,980,953 5,980,953 11,979 152,814 481,862 17,436,845 3,836,795 6,462,815 64,691 592,977 17,451,220 3,901,686 7,055,792 P2,382,986	and Equipment Furniture and Fixtures Leasehold Improvements Equipment P17,424,866 43,125 - 964,170 43,125 - 964,170 57,143 P1,825,001 57,143 17,467,991 3,882,920 34,141 - 34,141 - 209,808 8,845,801 2,092,952 17,467,991 3,917,061 8,845,801 2,092,952 17,424,866 3,683,981 5,980,953 507,717 11,979 152,814 481,862 394,167 17,436,845 3,836,795 6,462,815 901,884 14,375 64,891 592,977 443,223 17,451,220 3,901,686 7,055,792 1,345,107 P31,146 P46,126 P2,382,986 P981,260	and Equipment Furniture and Fixtures Leasehold Improvements and Equipment Office Equipment P17,424,866 43,125 P3,882,920 P7,881,631 P1,825,001 P6,769,015 F3,143 P1,825,737 P6,769,015 P6,769,015 P6,769,015 P7,143 P1,205,737 17,467,991 P1,467,991 P1,467

Depreciation and amortization expense in 2017 and 2016 were charged as part of "Operating expenses" in profit or loss.

10. Trade and Other Payables

This account consists of:

	Note	2017	2016
Trade payables to third parties	20	P212,714,270	P119,653,681
Nontrade:			
Related parties	11, 20	2,717,707	13,489,119
Third parties	20	39,891,739	47,762,585
Accrued expenses	20	14,666,018	2,426,029
Payables to government agencies		10,275,328	8,349,874
Provision	15	5,747,925	
Output VAT - net			1,427,646
		P286,012,987	P193,108,934

Trade payables are non-interest-bearing and generally have a 30 to 60 days credit term.

Nontrade payables are amounts owed to nontrade suppliers such as manpower agencies, freight companies and other nontrade transactions. These are non-interest-bearing and generally have a 30 to 60 days credit term. These also include interest on advances from the Parent Company.

Accrued expenses consist mainly of accruals for warehousing, salaries and wages, utilities, importation charges and other operating expenses.

In 2017, the Company set-up a provision for any probable liabilities that may arise as a result of conducting its business. The disclosures of additional details beyond the present disclosures may prejudice the Company's position with respect to these matters. Thus, as allowed by PAS 37, *Provisions, Contingent Liabilities and Contingent Assets*, only a general description is provided.

11. Related Party Transactions

Transactions and account balances with related parties as at and for the years ended December 31 are as follows:

				Outstand	ling Balance		
Category	Year	Note	Transactions During the Year	Trade Receivables	Amounts Owed to Related Parties	Terms	Conditions
Parent Company							
- Advances	2017	a	Р.	Р.	P105,000,000	Payable on demand on the second year from the date at receipt;	Unsecured
	2016		-	4	105,000,000	annual interest rate	
 Interest expense 	2017	a, 10	1,890,000	-	787,500	of fixed 1.8% on the	
•	2018		1,890,000		787,500	outstanding balance	
 Management fee 	2017	b, 15	60,000,000	-	106,700,000	Due and demandable	Unsecured
_	2016		50,000,000	-	48,500,000	non-interest-bearing	
Entitles under Common Control							
 Advances 	2017	c			86,000,000	Payable on demand;	Unsecured
	2016		-		86,000,000	non-interest-boaring	
 Sales of goods 	2017	d, 6	448,927,815	219,122,389		30 to 60-day	Unsecured;
•	2016		429,940,063	137,743,807	•	credit term; non- interest-beering	no impairmen
 Rent expense 	2017	e, 10, 18	2.412.425		1,633,296	Demandable,	Unsecured
•	2016		2,081,293		1,053,350	non-interest bearing	
· Reimbursement of expenses	2017	f, 10	296,911	-	296,911	Payable on demand;	Unsecured
	2016		722,433	-	11 548 269	non-interest bearing	
TOTAL	2017			P219,122,389	P300,417,707		
TOTAL	2016			P137,743,807	P252,989,119		

- a. Cash advances extended from its Parent Company in a form of promissory note. These advances earn annual interest rate of 1.8% with maturities of two (2) years.
- b. The Parent Company provides corporate services to the Company.
- c. These are cash advances from an entity under common control for additional working capital requirements.
- d. In the normal course of business, the Company distributes wines and liquors to entities under common control.
- e. The Company leases its office space from an entity under common control (see Note 18).
- f. This represents advances from officers and related parties in the form of reimbursement of expenses and working capital advances.
- g. The compensation of the key management personnel of the Company, by benefit type, follows:

	2017	2016
Short-term employee benefits	P2,799,844	P6,680,581
Retirement benefits cost	499,841	499,841
	P3,299,685	P7,180,422

As at December 31, 2017 and 2016, amounts owed to related parties are presented as follows:

	Note	2017	2016
Trade and other payables	10	P2,717,707	P13,489,119
Due to related parties		297,700,000	239,500,000
		P300,417,707	P252,989,119

12. Loan Payable

This account pertains to unsecured, peso-denominated loans obtained from a local bank with maturity of 90 days with annual interest rate of 2.875% and 2.375% in 2017 and 2016, respectively. This loan is intended to finance the inventory build up and additional working capital requirements of the Company.

This loan is not subject to compliance with any loan covenant.

Interest expenses recognized in profit or loss relating to loan payable amounted to P1,829,770 and P1,599,167 in 2017 and 2016, respectively (see Note 16).

13. Equity

Retained Earnings

On December 11, 2015, the Company's BOD approved the declaration of cash dividends amounting to P100 million, payable to stockholders of record as of the same date.

Stock corporations are prohibited from retaining surplus profits in excess of one hundred (100%) percent of their paid-in capital stock, except:

- a. when justified by definite corporate expansion projects or programs approved by the Board of Directors; or
- b. when the corporation is prohibited under any loan agreement with any financial institutions or creditors, whether local or foreign, from declaring dividends without their consent, and such consent has not yet been secured; or
- c. when it can be clearly shown that such retention is necessary under special circumstances of the corporation, such as when there is a need for special reserve for probable contingencies.

As at December 31, 2017, the Company has retained earnings in excess of its paid-up capital. The Company's management plans to apply for an increase in the authorized capital stock of the Company with the SEC in 2020 or 2021 to address the excess retained earnings.

14. Cost of Goods Sold

This account consists of:

	Note	2017	2016
Inventory at beginning of year		P517,568,072	P575,094,268
Net purchases during the year		1,821,384,103	1,397,696,430
Cost of goods available for sale	7	2,338,952,175	1,972,790,698
Inventory at end of year		(694,796,560)	(517,568,072)
		P1,644,155,615	P1,455,222,626

15. Operating Expenses

This account consists of:

	Note	2017	2016
Management fee	11	P60,000,000	P50,000,000
Warehousing and delivery		44,860,685	26,232,125
Advertising and samples		42,509,159	16,990,789
Salaries, wages and other employee			
benefits	17	38,445,753	29,925,766
Rent	18	9,783,136	10,149,729
Provision for probable losses	10	5,747,925	_
Taxes and licenses		5,120,236	5,030,805
Representation		4,637,538	4,754,743
Impairment losses on creditable			
withholding taxes	8	4,426,092	
Utilities		3,533,786	3,915,334
Professional fees		2,101,384	1,984,520
Depreciation and amortization	9	2,051,051	1,641,539
Transportation and travel		1,911,756	1,885,972
Insurance		1,761,520	2,141,168
Office supplies		1,090,762	1,420,556
Janitorial services		1,067,469	931,979
Repair and maintenance		587,441	796,963
Miscellaneous		119,474	777,746
		P229,755,167	P158,579,734

16. Other Income (Charges) - net

This account consists of:

Note	2017	2016
11, 12	(P3,719,770)	(P3,489,167)
20	(791,464)	(2,941,033)
	(632,271)	(403,077)
5	80,816	73,654
ages	•	8,281,584
	-	1,615,944
		230,920
	(P5,062,689)	P3,368,825
	11, 12 20 5	11, 12 (P3,719,770) 20 (791,464) (632,271) 5 80,816 ages -

Reimbursements of salaries and wages pertain to recovery of expense charged by the Company for promoting the products of its major suppliers.

Commission income is derived from intermediating between other local distributors of wines and liquors and foreign suppliers.

17. Retirement Benefits Liability

The Company has an unfunded, non-contributory, defined benefits retirement plan covering all of its regular, full-time employees. Costs are determined in accordance with the actuarial studies made for the plan. Under the plan, the employees are entitled to retirement benefits equivalent to an amount computed based on Republic Act No. 7641, Retirement Pay Law, equivalent to one-half month's salary for every year of service, with six (6) months or more of service considered as one year.

The succeeding table summarizes the components of retirement benefits cost under a defined benefits retirement plan recognized in profit or loss and the amount of retirement benefits liability recognized in the statements of financial position. Costs are determined in accordance with the actuarial studies made for the plan. Annual cost is determined using the projected unit credit method. The Company's latest actuarial valuation date is December 31, 2016.

The table below shows the present value of defined benefits retirement obligation/retirement benefits liability and its components as at December 31, 2017:

	2017	2016
Balance at beginning of year	P11,960,102	P12,022,819
Recognized in Profit or Loss		
Current service cost	1,630,430	1,630,430
Interest expense	643,453	508,639
Past service cost	•	(1,621,209)
	2,273,883	517,860
Included in Other Comprehensive Income	A CANADA PAR SAN	
Actuarial gain arising from:		
Financial assumptions		(847,445)
Experience adjustments		266,868
		(580,577)
Balance at end of year	P14,233,985	P11,960,102

The retirement benefits costs is recognized as part of "Salaries, wages, and other employee benefits" under "Operating expenses" in profit or loss.

The plan exposes the Company to actuarial risks such as interest rate risk, longevity risk and salary risk as follows:

Interest Risk

The present value of the defined benefits obligation is calculated using a discount rate determined by reference to market yields to government bonds. Generally, a decrease in the interest rate of a reference government bonds will increase the plan obligation.

Longevity and Salary Risks

The present value of the defined benefits obligation is calculated by reference to the best estimate of the mortality of the plan participants both during and after their employment and to their future salaries. Consequently, increases in the life expectancy and salary of the plan participants will result in an increase in the plan obligation.

The principal actuarial assumptions (in percentages) used to determine retirement benefits in 2016 are as follows:

Discount rate	5.38%
Salary increase rate	8.00%

Assumptions for mortality and disability rates are based on published statistics and mortality and disability tables.

The weighted average duration of the benefit payments is approximately 13.9 years as at December 31, 2016.

Sensitivity Analysis

Reasonably possible changes at the reporting date to one of the relevant actuarial assumptions, holding other assumptions constant, would have affected the defined benefits obligation by the amounts shown below:

	2017 Defined Benefits Obligation		2016 Defined Benefits Obligation	
	1 Percent	1 Percent	1 Percent	1 Percent
	Increase	Decrease	Increase	Decrease
Discount rate	(P908,128)	P623,449	(P1,494,068)	P1,824,401
Future salary growth	1,281,059	(996,379)	1,631,740	(1,375,534)

Although the analysis does not take into account the full distribution of cash flows expected under the plan, it does provide an approximation of the sensitivity of the assumption shown.

It should be noted that in the event a benefit claim arises under that plan, the benefits shall be due and payable from the Company.

Funding Arrangements

The plan is unfunded and non-contributory. Benefit claims under the defined benefits retirement obligation are paid directly by the Company when they become due.

Asset-liability Matching

The Company does not perform any ALM study. The Company has no plan assets to match against liabilities under the retirement plan.

Maturity analysis of the benefit payments as at December 31, 2016 follow:

	2016				
	Carrying Amount	Contractual Cash Flows	Within 1 Year	Within 1 - 5 Years	More than 5 Years
Defined benefits obligation	P11,960,102	P14,745,976	Р.	P745,385	P14,000,591

18. Operating Lease Agreements

Company as Lessee

a. The Company leases from an entity under common control its office space with total area of 408.5 square meters for a term of three (3) years until July 15, 2018, renewable under terms and condition agreed upon by both parties (see Note 11).

b. On February 20, 2015, the Company entered into a lease agreement with a third party for a covered warehouse and office building located at 3270 Gasanco Compound, Merville Annex Road, Pasay City for a term of five (5) years from April 1, 2015 to March 31, 2020, renewable upon agreement by both parties. Escalation rate is 5% starting second year and 10% starting fourth year.

The lease agreements provides for, among others, security deposits amounting to P2,322,120 and P2,207,120 as at December 31, 2017 and 2016, respectively, which are shown as "Refundable deposits" in the statements of financial position.

Total rent expense on the above-mentioned lease agreements recognized in profit or loss amounted to P9,783,136 and P10,149,729 in 2017 and 2016, respectively (see Note 15).

Future minimum lease payments under non-cancellable operating leases as at December 31 are as follows:

	2017	2016
Within one year	P9,155,648	P9,626,411
After one year but not more than five years	11,853,622	20,373,175
	P21,009,270	P29,999,586

19. Income Taxes

The components of provision for income tax are shown below:

	2017	2016
Current	P41,834,381	P58,074,309
Deferred	193,350	(939,273)
	P42,027,731	P57,135,036

Current income tax represents regular corporate income tax in 2017 and 2016.

The reconciliation of the provision for income tax computed at statutory income tax rate and the provision for income tax shown in profit or loss for the years ended December 31 is as follows:

2017	2016
P146,418,195	P190,493,388
P43,925,458	P57,148,016
(1,873,482)	9,116
	(22,096) P57,135,036
	P146,418,195 P43,925,458

The components of the Company's deferred income tax assets are as follows:

	2017	2016
Retirement benefits liability	P4,270,196	P3,588,031
Allowance for impairment losses on trade	, ,	
receivables	786,277	1,002,165
Unrealized foreign exchange losses	222,683	882,310
	P5,279,156	P5,472,506

The movements of net deferred income tax asset are accounted for as follows:

	2017	2016
Amount charged to profit or loss Amount charged to OCI relating to	(P193,350)	P939,273
remeasurement on defined benefits plan		(174,173)
Increase (decrease) in deferred income tax assets	(P193,350)	P765,100

20. Financial Risk and Capital Management Objectives and Policies

Financial Risk Management Objectives and Policies

The BOD has overall responsibility for the establishment and oversight of the Company's risk management framework.

The Company's financial instruments comprise of cash in banks, trade and other receivables, refundable deposits, security deposits, trade and other payables, due to related parties, loan payable and dividend payable.

The main objectives of the Company's financial risk management are as follows:

- to identify and monitor such risks on an ongoing basis;
- to minimize and mitigate such risks; and
- to provide a degree of certainty about costs.

The Company's finance and treasury functions operate as a centralized service for managing financial risks and activities as well as providing optimum investment yield and cost-efficient funding for the Company.

The Company has exposure to the following risks from its use of financial instruments:

- Credit Risk
- Market Risk
- Liquidity Risk

Credit Risk

The investment of the Company's cash resources is managed so as to minimize risk while seeking to enhance yield. The Company's holding of cash in banks, trade and other receivables, and refundable deposits expose the Company to credit risk if the counterparty is unwilling or unable to fulfill its obligations, and the Company consequently suffers financial loss. Credit risk management involves entering into financial instruments only with counterparties with acceptable credit standing. The treasury policy sets aggregate limits of any one counterparty and annually reviews the exposure limits and credit ratings of the counterparties.

The Company has credit management policies in place to ensure that rental contracts are entered into with lessees who have sufficient financial capacity and good credit history. The Company and certain related parties' respective credit management units conduct a comprehensive credit investigation and evaluation of each buyer to establish paying capacity and creditworthiness.

The carrying amount of financial assets represents the maximum credit exposure to credit risk as at December 31 as follows:

	Note	2017	2016
Cash in banks	5	P73,614,333	P14,071,162
Trade and other receivables - net	6	761,984,325	750,313,182
Refundable deposits	18	2,322,120	2,207,120
		P837,920,778	P766,591,464

As at December 31, 2017 and 2016, the aging per class of financial assets is as follows:

December 31, 2017

	Neither	Past	Due but not im	paired		Total
	Past Due nor Impaired	1 to 30 Days	31 to 60 Days	More than 60 Days	Impaired	
Cash in banks	P73,614,333	Р.	P -	р.	Р.	P73,614,333
Trade and other receivables Refundable deposits	384,908, 023 2,322,120	101,444,794	31,283,038	244,348,470	2,620,922	764,605,247 2,322,120
	P460,844,476	P101,444,794	P31,283,038	P244,348,470	P2,620,922	P840,541,700

December 31, 2016

	Neither	Past	Due but not lime	aired		
	Past Due nor Impaired	1 to 30 Days	31 to 60 Days	More than 60 Days	Impaired	Total
Cash in banks Trade and other	P14,071,162	Ρ.	р.	Р.	P -	P14,071,162
receivables Refundable deposits	465,763,235 2,207,120	89,252,841	58,379,619	136,917,487	3,340,548	753,653,730 2,207,120
	P482,041,517	P89,252,841	P58,379,619	P136,917,487	P3,340,548	P769,932,012

The Company's policy is to enter into transactions with a diversity of credit worthy parties to mitigate any significant concentration of credit risk. There is no significant concentration of credit risk within the Company.

As at December 31, 2017 and 2016, the Company does not expect any counterparty, other than trade customers, to fail to meet their obligations, thus, related risk is deemed to be insignificant.

Credit Risk Concentration. The Company's exposure to credit risk arises from default of counterparty. Generally, the maximum credit risk exposure of trade and other receivables is its carrying amount without considering collaterals or credit enhancements, if any. The Company has no significant concentration of credit risk since the Company deals with a large number of customers. The Company does not execute any credit guarantee in favor of any counterparty.

Credit Quality. In monitoring and controlling credit extended to counterparty, the Company adopts a comprehensive credit rating system based on financial and nonfinancial assessments of its customers. Financial factors being considered comprised of the financial standing of the customer while the nonfinancial aspects include but are not limited to the assessment of the customer's nature of business, management profile, industry background, payment habit and both present and potential business dealings with the Company.

The credit quality of the Company's financial assets that are neither past due nor impaired as at December 31, 2017 and 2016 are as follows:

	December 31, 2017			
	High Grade	Standard Grade	Substandard Grade	Total
Cash in banks	P73,614,333	Р-	Р.	P73,614,333
Trade and other receivables		384,908,023	-	384,908,023
Refundable deposits		2,322,120	-	2,322,120
	P73,614,333	P387,230,143	Р-	P460,844,476

	December 31, 2016			
	High Grade	Standard Grade	Substandard Grade	Total
Cash in banks	P14,071,162	Р-	ρ.	P14,071,162
Trade and other receivables	-	465,763,235	+	465,763,235
Refundable deposits	-	2,207,120		2,207,120
	P14,071,162	P467,970,355	Р -	P482,041,517

The Company assessed the credit quality of the financial assets that are neither past due nor impaired as follows:

- a. Cash in banks were assessed as high grade since these are deposited in reputable banks with a good credit standing, which have a low profitability of insolvency and can be withdrawn anytime. The credit quality of these financial assets is considered to be high grade.
- b. High grade trade and other receivables pertain to those receivables from customers who consistently pay before the maturity date. Standard grade trade and other receivable includes those that are collected on their due dates event without an effort from the Company to follow them up while receivables which are collected on their due dates provided that Company made a persistent effort tocollect them are included under substandard grade receivables.
- c. Standard grade for refundable deposits pertains to unsecured rental deposit related to the Company's lease commitment.

Liquidity Risk

The following are the contractual maturities of financial assets and liabilities, including estimated interest payments and excluding the impact of netting agreements:

	As at December 31, 2017				
	Carrying	Contractual	WithIn	1 to 5	
	Amount	Cash Flows	1 Year	Years	
Financial Assets					
Cash in banks Trade and other	P73,614,333	P73,614,333	P73,614,333	Р-	
receivables - net	761,984,325	761,984,325	761,984,325	_	
Refundable deposits	2,322,120	2,322,120		2,322,120	
	P837,920,778	P837,920,778	P835,598,658	P2,322,120	
		As at Decemi	hor 31 2017		
	Carrying	Contractual	Within	1 to 5	
	Amount	Cash Flows	1 Year	Years	
Financial Liabilities Trade and other	OUT PIICE TO				
payables*	P269,989,734	P269,989,734	P269,989,734	Р-	
Due to related parties	297, 70 0,000	299,590,000	299,590,000	-	
Loan payable	50, 000, 000	50,704,966	50,704,966		
Dividend payable	100,000,000	100,000,000	100,000,000	-	
Siviacità pajable					
Excluding provision and pay	P717,689,734	P720,284,700 agencies.	P720,284,700	P -	
	P717,689,734	-			
	P717,689,734	agencies.			
	P717,689,734 ables to government	agencies. As at Decemb	ber 31, 2016		
	P717,689,734 ables to government Carrying	As at December Contractual	ber 31, 2016 Within	1 to 5	
Excluding provision and pay	P717,689,734 ables to government Carrying	As at December Contractual	ber 31, 2016 Within	1 to 5	
Excluding provision and pay Financial Assets Cash in banks	P717,689,734 ables to government Carrying Amount	As at Deceml Contractual Cash Flows	ber 31, 2016 Within 1 Year	1 to 5 Years	
Excluding provision and pay Financial Assets Cash in banks Trade and other	P717,689,734 ables to government Carrying Amount P14,071,162	As at Decemi Contractual Cash Flows P14,071,162	ber 31, 2016 Within 1 Year P14,071,162	1 to 5 Years P -	
Excluding provision and pay Financial Assets Cash in banks Trade and other receivables - net	P717,689,734 ables to government Carrying	As at Decemi Contractual Cash Flows P14,071,162 750,313,182	ber 31, 2016 Within 1 Year P14,071,162	1 to 5 Years P - - 2,207,120	
Excluding provision and pay Financial Assets Cash in banks Trade and other receivables - net	P717,689,734 ables to government Carrying	As at December Contractual Cash Flows P14,071,162 750,313,182 2,207,120 P766,591,464	P14,071,162 750,313,182 P764,384,344	1 to 5 Years P - - 2,207,120	
Excluding provision and pay Financial Assets Cash in banks Trade and other receivables - net	P717,689,734 ables to government Carrying	As at Decemi Contractual Cash Flows P14,071,162 750,313,182 2,207,120 P766,591,464 As at Decem	P14,071,162 750,313,182 P764,384,344 ber 31, 2016	1 to 5 Years	
Excluding provision and pay Financial Assets Cash in banks Trade and other receivables - net	P717,689,734 ables to government Carrying	As at December Contractual Cash Flows P14,071,162 750,313,182 2,207,120 P766,591,464	P14,071,162 750,313,182 P764,384,344	1 to 5 Years P - 2,207,120 P2,207,120	
Excluding provision and pay Financial Assets Cash in banks Trade and other receivables - net Refundable deposits	P717,689,734 ables to government Carrying	As at Decemi Contractual Cash Flows P14,071,162 750,313,182 2,207,120 P766,591,464 As at Decemi	P14,071,162 750,313,182 P764,384,344 ber 31, 2016 Within	1 to 5 Years P - 2,207,120 P2,207,120	
Excluding provision and pay Financial Assets Cash in banks Trade and other receivables - net Refundable deposits	P717,689,734 ables to government Carrying	As at Decemi Contractual Cash Flows P14,071,162 750,313,182 2,207,120 P766,591,464 As at Decemi Contractual Cash Flows	P14,071,162 750,313,182 P764,384,344 ber 31, 2016 Within	1 to 5 Years P - 2,207,120 P2,207,120	
Financial Assets Cash in banks Trade and other receivables - net Refundable deposits Trade and other	P717,689,734 ables to government Carrying	As at Decemi Contractual Cash Flows P14,071,162 750,313,182 2,207,120 P766,591,464 As at Decemi Contractual Cash Flows	P14,071,162 750,313,182 P764,384,344 ber 31, 2016 Within 1 Year P183,331,414	1 to 5 Years P - 2,207,120 P2,207,120 1 to 5 Years	
Financial Assets Cash in banks Trade and other receivables - net Refundable deposits Trade and other payables* Due to related parties	P717,689,734 ables to government Carrying	As at Decemi Contractual Cash Flows P14,071,162 750,313,182 2,207,120 P766,591,464 As at Decemi Contractual Cash Flows P183,331,414 240,287,500	P183,331,414 240,287,500 Within 1 Year P14,071,162 750,313,182 P764,384,344 Within 1 Year	1 to 5 Years P - 2,207,120 P2,207,120 1 to 5 Years	
Financial Assets Cash in banks Trade and other receivables - net Refundable deposits Trade and other	P717,689,734 ables to government Carrying	As at Decemi Contractual Cash Flows P14,071,162 750,313,182 2,207,120 P766,591,464 As at Decemi Contractual Cash Flows	P14,071,162 750,313,182 P764,384,344 ber 31, 2016 Within 1 Year P183,331,414	1 to 5 Years P - 2,207,120 P2,207,120 1 to 5 Years	

^{*}Excluding payables to government agencies and output VAT - net.

It is not expected that the cash flows included in the maturity analysis could occur significantly earlier, or at significantly different amounts.

Market Risk

Market risk is the risk that changes in market prices, such as foreign exchange rates, interest rates and other market prices will affect the Company's income or the value of its holdings of financial instruments. The objective of market risk management is to manage and control market risk exposures within acceptable parameters, while optimizing the return. The Company is subject to foreign currency risk.

Foreign Currency Risk

The Company's foreign currency denominated assets and liabilities as at December 31, 2017 and 2016 are as follows:

		As at	December 31, 2	2017	
Currency	Financial Assets	Net Foreign Financial Currency Liabilities Liabilities		Exchange Rate	PHP Equivalent
USD		319,405	319,405	49.93	15,947,892
EUR		238,932	238,932	59.61	14,242,737
					30,190,629

		As at I	December 31, 20 Net Foreign	016	
Currency	Financial Assets	Financial Liabilities	Currency Liabilities	Exchange Rate	PHP Equivalent
USD		194,923	194,923	49.81	9,709,699
EUR	÷	257,743	257,743	51.84	13,361,500
AUD		242,155	242,155	35.78	8,663,265
					31,734,464

Net foreign exchange losses recognized in profit or loss amounted to P791,464 and P2,941,033 for the years ended December 31, 2017 and 2016, respectively (see Note 16).

Sensitivity Analysis

The following table demonstrates sensitivity of cash flows due to changes in foreign exchange rates with all variables held constant.

	Decen	nber 31, 2017
	Percentage Increase in Foreign Exchange Rates	Effect in Income after Income Tax
USD	0.23%	P26,221 decrease
EUR	15%	1,494,245 decrease

	Decem	December 31, 2016		
	Percentage Increase in Foreign Exchange Rates	Effect in Income after Income Tax		
USD	6%	P382,355 decrease		
EUR	3%	233,068 decrease		
AUD	5%	304,840 decrease		

Changes in foreign exchange rates are based on the average of the banks' forecasted closing exchange rates during the first quarter of the following calendar year. A movement in the opposite direction would increase/decrease income before income tax by the same amount, on the basis that all other variables remains constant.

Capital Management

The Company's objectives, when managing capital, are to increase the value of stockholders' investment and maintain high growth by applying free cash flows to selective investments that would further the Company's worth. The Company sets strategies with the objective of establishing a versatile and resourceful financial management and capital structure.

The Company defines capital as paid-in capital stock, additional paid-in capital and retained earnings. Other components of equity are excluded from capital for purposes of capital management. Profiles for capital ratios are set in the light of changes in the Company's external environment and the risks underlying the Company's business operations and industry.

The Company is not subject to externally-imposed capital requirements.

21. Fair Values of Financial Instruments

Cash, Trade and Other Receivables, Trade and Other Payables and Dividends Payable

The carrying amounts of the Company's cash, trade and other receivables, trade and other payables (excluding provision and payables to government agencies) and dividends payable approximate their fair values due to the short-term maturities of these financial instruments.

Refundable Deposits

The carrying amount of refundable deposit approximates its fair values as the impact of discounting is not significant.

Loan Payable and Due to Related Parties

The estimated fair values of loan payable and due to related parties are based on the present value of expected future cash flows using the applicable market rates for similar types of loans at reporting date. The difference between the carrying amount and fair value of loan payable and due to related parties is considered immaterial by management.

The carrying amounts and estimated fair values of the Company's financial assets and liabilities as at December 31, 2017 and 2016 are presented below:

	2017			2016
	Carrying Amount	Fair Value	Carrying Amount	Fair Value
Loans and Receivables				
Cash	P73,939,731	P73,939,731	P14,520,760	P14,520,760
Trade and other				
receivables - net	761,984,325	761,984,325	750,313,182	750,313,182
Refundable deposits	2,322,120	2,316,206	2,207,120	2,201,498
	P838,246,176	P838,240,262	P767,041,062	P767,035,440

	2017		2016	
	Carrying Amount	Fair Value	Carrying Amount	Fair Value
Other Financial Liabilities				
Trade and other payables	P269,989,734	P269,989,734	P183,331,414	P183,331,414
Dividends payable	100,000,000	100,000,000	100,000,000	100,000,000
Loan payable	50,000,000	50,704,966	70,000,000	70,815,308
Due to related parties	297,700,000	299,590,000	239,500,000	240,287,500
	P717,689,734	P720,284,700	P592,831,414	P594,434,222

22. Reconciliation between the Opening and Closing Balances for Liabilities Arising from Financing Activities

The reconciliation of movements of liabilities to cash flows arising from financing activities in 2017 are as follow:

	Loan Payable	Accrued Interest	Total
Balances at beginning of year	P70,000,000	P787,500	P70,787,500
Cashflows from Financing Activities			
Payments of loan payable	(20,000,000)	-	(20,000,000)
Interest expense	-	3,719,770	3,719,770
Interest paid		(3,719,770)	(3,719,770)
	P50,000,000	P787,500	P50,787,500

23. Subsequent Events

Effects of Corona Virus Disease 2019 (COVID-19)

On March 8, 2020, under Proclamation 922, the President of the Philippines (the "President") has declared a state of public health emergency due to the spread of the Corona Virus Disease 2019 (COVID-19) in the country. Subsequently on March 16, 2020, under Proclamation 929, the previously declared state of public health emergency was upgraded into a state of calamity. To manage the spread of the COVID-19, the entire Luzon has been placed under an Enhanced Community Quarantine (ECQ), effective from March 17, 2020 until April 12, 2020, which was further extended to May 15, 2020. During the ECQ, a strict home quarantine is implemented in all households, all public transportation are suspended, provision for food and essential health services is regulated and the presence of uniformed military personnel to enforce quarantine procedures is heightened. Liquor bans have also been implemented in several areas under ECQ wherein drinking alcoholic beverages in public areas is prohibited and retail stores are only allowed to sell the same during a limited time in the day. On May 16, 2020 onwards, the Philippine government placed different areas of the country either Modified Enhanced Community Quarantine (MECQ) or General Community Quarantine (GCQ), depending on the assessed risk. Several local government units lifted the liquor bans under MECQ and GCQ, subject to certain restrictions. Since the Company's primary operation is the importation and distribution of wines and spirits, the Company was only able to operate limitedly amidst the quarantine period. Moreover, the Company continues to have a skeletal workforce to oversee and make sure facilities, vital equipment, sanitation and security are adequately and properly maintained. The Company has assessed that the ECQ being implemented by the government will have a potential unfavorable impact on the Company's revenues including the collection of its receivables, among others. However, the quantitative impact of this event on the Company's financial performance for the succeeding quarters is not yet determinable at this date. Nonetheless, the expected decline in operations does not pose a material uncertainty on the Company's ability to continue as a going concern.

Purchase of Pernod Shares

In February 2019, the Company engaged in a Shareholders' Agreement and a Share Purchase Agreement with Pernod Ricard Asia S.A.S and Allied Netherlands B.V. for the purchase of 30% shares of Pernod Ricards Philippines, Inc. (Pernod).

24. Supplementary Information Required by the Bureau of Internal Revenue (BIR) under Revenue Regulations No. 15-2010

In addition to the disclosures mandated under PFRS, and such other standards and/or conventions as may be adopted, companies are required by the BIR to provide in the notes to financial statements, certain supplementary information for the taxable year. The amounts relating to such information may not necessarily be the same with those amounts disclosed in the financial statements which were prepared in accordance with PFRS. The following are the tax information required for the taxable year ended December 31, 2017:

a. VAT

1.	Output VAT	P227,409,995
	Account title used:	
	Basis of the Output VAT:	
	Vatable sales	P1,895,083,293
-	Zero rated sales	130,308,373
	Total sales	P2,025,391,666
2.		
	Beginning of the year	р -
	Current year's domestic purchases:	
	 a. Goods for resale/manufacture or further 	
	processing	205,950,759
	 b. Goods other than for resale or manufacture 	•
	 Services lodged under other accounts 	19,71 3,061
	VAT payments and other adjustments	9,502,723
	VAT credits used	(227,409,995)
		P7,756,548
Cus	stoms Duties and Tariff Fees Landed cost of imports	P819,361,802
Cus	stoms Duties and Tariff Fees	P819,361,802 59,146,382
Cus	stoms Duties and Tariff Fees Landed cost of imports	P819,361,802
	stoms Duties and Tariff Fees Landed cost of imports	P819,361,802 59,146,382
	Landed cost of imports Customs duties and tariff fees paid or accrued	P819,361,802 59,146,382
Exc	Landed cost of imports Customs duties and tariff fees paid or accrued	P819,361,802 59,146,382 P878,508,184
Exc	Landed cost of imports Customs duties and tariff fees paid or accrued cise Taxes Imported excisable items wines and liquor	P819,361,802 59,146,382 P878,508,184
Exc	Landed cost of imports Customs duties and tariff fees paid or accrued cise Taxes Imported excisable items wines and liquor cumentary Stamp Tax	P819,361,802 59,146,382 P878,508,184 P146,554,698
Exc	Landed cost of imports Customs duties and tariff fees paid or accrued cise Taxes Imported excisable items wines and liquor cumentary Stamp Tax On borrowings thholding Taxes Tax on compensation and benefits	P819,361,802 59,146,382 P878,508,184 P146,554,698 P440,345
Exc	Landed cost of imports Customs duties and tariff fees paid or accrued cise Taxes Imported excisable items wines and liquor cumentary Stamp Tax On borrowings	P819,361,802 59,146,382 P878,508,184 P146,554,698 P440,345

f. All Other Taxes (Local and National)

Other taxes paid during the year recognized under "Taxes and licenses" Account under Operating Expenses

License and permit fees

P4,679,891

g. Tax Cases and Assessments

As at December 31, 2017, the Company has no pending tax cases nor has received tax assessment notices from the BIR.

Information on tariff fees paid or accrued, are not applicable since the Company did not enter into transactions which will result to payment of accrual of such taxes.

"ANNEX E"



REPUBLIC OF THE PHILIPPINES SECURITIES AND EXCHANGE COMMISSION

SEC Building, EDSA, Greenhills City of Mandaluyong, Metro Manila

COMPANY REG. NO. CS201001042 COMPANY TIN 007-584-121

CERTIFICATE OF INCORPORATION

KNOW ALL PERSONS BY THESE PRESENTS:

This is to certify that the Articles of Incorporation and By-Laws of

INVESCAP INCORPORATED

were duly approved by the Commission on this date upon the issuance of this Certificate of Incorporation in accordance with the Corporation Code of the Philippines (Batas Pambansa Blg.68), and copies of said Articles and By-Laws are hereto attached.

This Certificate grants juridical personality to the corporation but does not authorize it to undertake business activities requiring a Secondary License from this Commission such as, but not limited to acting as: broker or dealer in securities, government securities eligible dealer (GSED), investment adviser of an investment company, close-end or open-end investment company, investment house, transfer agent, commodity/financial futures exchange/broker/merchant, financing company, pre-need plan issuer, general agent in pre-need plans and time shares/club shares/membership certificates issuers or selling agents thereof. Neither does this Certificate constitute as permit to undertake activities for which other government agencies require a license or permit.

As a registered corporation, it shall submit annually to this Commission the reports indicated at the back of this certificate.

IN WITNESS WHEREOF, I have hereunto set my hand and caused the seal of this Commission to be affixed at Mandaluyong City, Metro Manila, Philippines, this _____ day of January, Twenty Ten.

BENITO A. CATARAN Director

Company Registration and Monitoring Department




COVER SHEET

1	N	V	E	S	C	A	P		I	N	C	O	R	P	O	R	A	T	E	D								Г		
			П		T										3															
7																			П											
_				_			_				_		(C	omp	any's	Full	Nair	e)				_								
1	3	4	3		M	E	R	C	E	D		S	T	R	E	E	T	,		P	A	C	o	,	M	A	N	I	L	A
1															1	- 10														
																									T			15	30°	
										(E	Busin	ess A	ddre	:\$S: N	lo. Si	lreet	City	Tow	n/Pro	ovino	:e)						3		-	
_		N	AAl	RIC	CE	LE	BUI	EN	0														. ((02) 40	000	-55	5	-	
				(Co	ntact	Pers	son)															((Com	pany	Tele	pho	ne Ni	umbe	r)	
1	2		3	1									A	I	1	B	L				1	0	T	H		D	A	Y		O
10	n/h		Da	y										(Fo	rm Ty	ype)					J	U	N	E						
														1	N.A		_							(.	Annu	iai M	ectir	(g)		
											(Se	cond	iny I	.icen	se Ty	pe, l	f Ap	plica	ble)											
]																											
		l	Эерт.	Requ	បរការ	g this	s Do	C.														An	nend	ed A	rticle	s Nu	mbe	r/Sec	tion	
-		5																			-	_	Tou	al Ar	nouni	t of I	orre	wing		
ota	1710	-	Stockl	rold	ers														-	_	D	omes	tic		1			F	orei	gn
ota	i No	5								7	l o be	e acce	mpl	ished	l by S	SEC I	Perso	nnel	cone	cerne	-		Tota					wing		
٦											_																			
			Fi	le N	umb	er									LCU	J														
													_			_		*******												
				cun	ient l	ID .								(Cashi	er														
										,																				
io s					-				1																					

Remarks: Piease sure $BL \hbar CK$ ink for scanning purposes.

(STOCK)











KNOWN ALL MEN BY THESE PRESENTS:

That we, all of legal age, citizens and residents of the Republic of the Philippines, this day voluntarily associated ourselves together for the purpose of forming a corporation under the laws of the Philippines.

THAT WE HEREBY CERTIFY:

FIRST: That the name of the said corporation shall be:

INVESCAP INCORPORATED

SECOND: A. That the purpose for which said corporation is formed is:

To manage, develop, acquire, sell or operate business related to real estate or any similar property holdings, except deaker and broker of securities.

B. That the corporation shall have all the express powers of a corporation as provided for under section 36 of the Corporation Code of the Philippines.

THIRD: That the place where the principal office of the corporation is to be established is at:

No./Street _	1343	Merced Street	(If applicable)	
City/Town _	Paco	Manila	_ Province	

FOURTH: That the term of for which the corporation is to exist is fifty (50) years from and after the date of issuance of the certificate of incorporation.

FIFTH: That the names, nationalities, and residences of the incorporators are as follows;

Name	Nationality	Residence (Complete Address)
Jocelyn Rodulfa	Filipino	# 18 18 Morood Street Page Man
Maridel Behagan	Filipino	## # # # # # # # # # # # # # # # # # #
Elaine Mariz Mendoza	Filipino	
Maricel Bueno	Filipino	
Shermagne Joy Danca	Filipino	
0.5.2) - 6 - 6 - 1 - 1 - 1 - 1 - 1 - 1 - 1 - 1	
-		
-	100 00 00 00 00 00	
SC-97-01	2	Conformed Cop

SIXTH: That the number of directors of said corporation shall be <u>Five</u> (5) and that the names, nationalities and residences of the first directors who are to serve until their successors are elected and qualified as provided by the by-laws are as follows:

Name	Nationality	Residence (Complete Address)
Jocelyn Rodulfa	Filipino	
Maridel Behagan	Filipino	
Elaine Mariz Mendoza	Filipino	
Maricel Bueno	Filipino	
Shermagne Joy Danca	Filipino	
	-	
-		A
" SEVENTH: Tha	t the authorized capita	l stock of the corporati

TEN MILLION PESOS ONLY (P 10,000,000.00)

pesos in lawful money of the Philippines, divided into ONE HUNDRED THOUSAND (100,000)

shares with the par value of ONE HUNDRED PESOS (P 100.00)

pesos per share.

EIGHTH: That at least 25% of the authorized capital stock has been subscribed and at least 25% of the total subscription has been paid as follows:

SC-97-01

3

Conformed Copy

	Name	Nationality	No. of Shares Subscribed	Amount Subscribed	Amount Paid
The same	Joceyn Rodulfa	Filipino	5,000	500,000.00	125,000.00
De	Maridel Behagan	Filipino	5,000	500,000.00	125,000.00
12	Elaine Mariz Mendoza	Filipino	5,000	500,000.00	125,000.00
0	Maricel Bueno	Filipino	5,000	500,000.00	125,000.00
3	Shermagne Joy Danca	Filipino	5,000	500,000.00	125,000.00
7					
84	CONTRACTOR OF THE MANAGEMENT AND ADDRESS OF THE PARTY OF				
				-	
1			-		
W			-		
3	-		1		
Inde	Total		25,000	2,500,000.00	625,000.00
2	MINITER. M. T.			high would so	turn also stee

NINTH: No Transfer of stock or interest which would reduce the stock ownership of Filipino citizens to less than the required percentage of the capital stock as provided by existing laws shall be allowed or permitted to be recorded in the proper books of corporation and this restriction shall be indicated in the stocks certificates issued by the corporation.

TENTH: That MARIDEL BEHAGAN has been elected by the subscribers as treasurer of the corporation to act as such until his/her successor is duly elected and qualified in accordance with the by-laws; and that as such Treasurer, he/she has been authorized to receive for and in the name and for the benefit of the corporation, all subscriptions paid by the subscribers.

lentr

ELEVENTH: That the incorporators undertake to change the name of the corporation immediately upon receipt of notice or directive from the Securities and Exchange Commission that another corporation, partnership or person has acquired a prior right to the use of the name or that the name or that the name has been declared as misleading, deceptive, confusingly similar to a registered name, or contrary to public morals, good customs or public policy.

JOCELYN F		MARIDEL BEHAGAN
IN THE	TIN	TIN A
ELAINE MAI	NIZ MENDOZA	MARICEL BUENO
IN Z	TIN	TIN SOLUTIONS
1 17	TD 7	
IN -	TIN	
	TIN	TIN
		TIN
IN		TIN
TIN - WITNES	TIN	

ACKNOWLEDGEMENT

Republic of the Philippines) City of Manila

BEFORE ME, a Notary Public in and for city of Manila Philippines 20 2000 August of 2009 personally appeared: day of August of 2009 personally appeared:

Community Tax Certificate	Date & place Issued
02692607	Jan. 19,2010 / Manila
02692646	Jan. 19,2010 / Manila
02692606	Jan. 19,2010/ Manila
02692605	Jan. 19,2010 / Manila
04285820	Jan 18,2010 / Manila
	02692607 02692646 02692606 02692605

all known to me and to me known to be the same persons who executed the foregoing Articles of Incorporation and they acknowledged to me that the same is their free and voluntary act and deed.

IN TESTIMONY WHEREOF, I have hereunto set my hand and affixed my notarial seal on the date and at the place first above written.

Doc. No. Page No. Book No; Series of 2010

O. Clus ATTY. RONALD SEGUNDING C. CHING NOTARY PUBLIC - CITY OF MANILA ADMIN. NO. 2009-195-UNTIL DEC. 31, 2010 RALL 110. 54899

NO. 945 BEHAVIDEZ ST. BNDO. MANILA

" NO. 794711/5004-2010 Amil TE NO. NLA. 8237440/01-04-2010/MANIL:

SC-97-01

6

Conformed Copy

BY-LAWS

OF INVESCAP INCORPORATED

(Name of Corporation)

ARTICLE I

SUBSCRIPTION, ISSUANCE AND TRANSFER OF SHARES

Section 1. Subscriptions – Subscribers to the capital stock of the corporation shall pay the value of the stock in accordance with the terms and conditions prescribed by the Board of Directors. Unpaid subscriptions shall not earn interest unless determined by the Board of Directors.

Section 2. Certificate – The stockholders shall be entitled to one or more certificates for fully paid stock subscription in his name in the books of the corporation. The certificates contain the matters required by law and the Articles of Incorporation. They shall be in such form and design as may be determined by the Board of Directors and numbered consecutively. The certificate shall be singed by the President, countersigned by the Secretary or Assistant Secretary, and sealed with the corporate seal.

Section 3. Transfer of Share - Subject to the restrictions, terms and conditions contained in the Articles of Incorporation, shares may be transferred, sold, assigned or pledged by delivery of the certificates duly indorsed by the stockholder, his attorney-in-fact, or other legally authorized person. The transfer shall be valid and binding on the corporation only upon record thereof in the books of the corporation. The Secretary shall cancel the stock certificates and issue new certificates to the transferee.

No share of stock against which the corporation holds unpaid claim shall be transferable in the books of the corporations.

All certificates surrendered for transfer shall be stamped "Cancelled" on the face thereof, together with the date of cancellation, and attached to the corresponding stub with the certificate book.

Section 4. Lost Certificates – In case any stock certificate is lost, stolen, or destroyed, a new certificate may be issued in lieu thereof in accordance with the procedure prescribed under Section 73 of the Corporation Code.

alender

ARTICLE II

MEETINGS OF STOCKHOLDERS

Sesction 1. Annual / Regular Meetings – The annual / regular meeting of stockholders shall be held at the principal office on <u>June 10th</u> of each year, if legal holiday then on the day following.

Section 2. Special Meeting – The special meetings of stockholders, for any purpose or purposes, may at anytime be called by any of the following: (a) Board of Directors, at its own instance, or at the written request of stockholders representing a majority of the outstanding capital stock, (b) President.

Section 3. Place of Meeting – Stockholders meetings, whether regular or special, shall be held in the principal office of the corporation or at any place designated by the Board of Directors in the city or municipality where the principal office of the corporation is located.

Section 4. Notice of Meeting – Notices for regular or special meetings of stockholders may be sent by the Secretary by personal delivery or by mail at least two (2) weeks prior to the date of the meeting to each stockholder of record at his last known address. The notice shall state the place, date and hour of the meeting, and the purpose or purposes for which the meeting is called.

When meeting of stockholders is adjourned to another or place, it shall not be necessary to give any notice of the adjourned meeting if the time and place to which the meeting is adjourned are announced at the meeting at which the adjournment is taken. At the reconvened meeting, any business may be transacted that might have been transacted on the original date of the meeting.

Section 5. Quorum – Unless otherwise provided by law, in all regular or special meeting if stockholders, a majority of the outstanding capital stock must be present or represented in order to constitute a quorum. If no quorum is constituted, the meeting shall be adjourned until the requisite amount of stock shall be present.

Section 6. Conduct of Meeting – Meeting of the stockholders shall be presided over by the President, or in his absence, by a chairman to be chosen by the stockholders. The Secretary, shall act as Secretary of every meetings, but if not present, the chairman of the meeting shall appoint a secretary of the meeting.

Section 7. Manner of Voting – At all meetings of stockholder, a stockholder may vote in person or by proxy. Unless otherwise provided in the proxy, it shall be valid only for the meeting at which it has been presented to the Secretary. All proxies must be in the hands of the Secretary before the time set for the meeting. Proxies filed with the Secretary may be revoked by the stockholders either in an instrument in writing duly presented and recorded with the Secretary, prior to a scheduled meeting or by their personal presence at the meeting.

hour

aush

Section 8. Closing of Transfer Books or Fixing of Record Date – For the purpose of determining the stockholders entitled to notice of to vote at, any meeting of stockholders or any adjournment thereof or to receive payment of any dividend, the Board of Directors may provide that the stock and transfer books be closed for ten (10) working days immediately preceding such meeting.

ARTICLE III

BOARD OF DIRECTORS

Section 1. Powers of Board – Unless otherwise provided by law, the corporate powers of the corporation shall be exercised, all business conducted and all property of the corporation controlled and held by the Board of Directors to be elected by and from among the stockholders. Without prejudice to such powers as may be granted by law, the Board of Directors shall also have the following powers:

- a) From time to time, to make and change rules and regulations not inconsistent with these by-laws for the management of the corporation's business and affairs;
- b) To purchase, receive, take or otherwise acquire for and in the name of the corporation, any and all properties, rights, or privileges, including securities and bonds of other corporations, for such consideration and upon such terms and conditions as the Board may deem proper or convenient;
- c) To invest the funds of the corporation in other corporations or for purposes other that those for which the corporation was organized, subject to such stockholders approval as may be required by law;
- d) To incur such indebtedness as the Board may deem necessary, to issue evidence of indebtedness including without limitation, notes, deeds of trust, bonds, debentures, or securities, subject to such stockholders approval as may be required by law, and/or pledge, mortgage, or otherwise encumber all or part of the properties of the corporation;
- e) To establish pension, retirement, bonus, or other types of incentives or compensation plans for the employees, including officers and directors of the corporation;
- f) To prosecute, maintain, defend, compromise or abandon any lawsuit in which the corporation of its officer are either plaintiffs or defendants in connection with the business of the corporation;





- g) To delegate, form time to time, any of the powers of the Board which may lawfully be delegated in the course of the current business of the corporation to any standing or special committee or to any officer or agent and to appoint any person to be agent of the corporation which such powers and upon such terms as may be deemed fit;
- h) To implement these by-laws and to act on any matter not covered by these bylaws provided such matter does not require the approval or consent of the stockholders under Corporation Code.

Section 2. Election and Term – The Board of Directors shall be elected during each regular meeting of stockholders and shall hold office for one (1) year and until their successors are elected and qualified.

Section 3. Vacancies – Any vacancy occurring in the Board of Directors other than by removal by the stockholders or by expiration of term, may be filled by the vote of at least a majority of the remaining directors, if still constituting a quorum; otherwise, the vacancy must be filled by the stockholders at a regular or at any special meeting of stockholders called for the purpose. A director so elected to fill a vacancy shall be elected only for the unexpired term of his predecessor in office.

The vacancy resulting from the removal of a director by the stockholders in the manner provided by law may be filed by election at the same meeting of stockholders without further notice, or at any regular or at any special meeting of the stockholders called for the purpose, after giving notice as prescribed in these by-laws.

Section 4. Meetings – Regular meetings of the Board of Directors shall be held once a month on such dates and at places as may be called by the Chairman of the Board, or upon the request of a majority of the Directors.

Section 5. Notice – Notice of the regular or special meeting of the Board, specifying the date, time and place of the meeting, shall be communicated by the Secretary of each director personally, or by telephone, telegram, or by written message. A director may waive this requirement, either expressly or impliedly.

Section 6. Quorum – A majority of the number of directors as fixed in the Articles of Incorporation shall constitute a quorum for the transaction of corporate business and every decision of at least a majority of the directors present at a meeting at which there is a quorum shall be valid as a corporate act, except for the election of officers which shall require the vote of a majority of all the members of the Board.

Section 7. Conduct of the Meetings – Meetings of the Board of Directors shall be presided over by the Chairman of the Board, or in his absence, by any other director chosen by the Board. The Secretary shall act as secretary of every meeting, if not present, the Chairman of the meeting shall appoint a secretary of the meeting.

Arth

Rodan

Many

Quefor

Section 8. Compensation – By-resolution of the Board, each director shall receive a reasonable per diem allowance for his attendance at each meeting of the Board. As compensation, the Board shall receive and allocate an amount of not more than ten percent (10%) of the net income before income tax of the corporation during the preceding year. Such compensation shall be determined and apportioned among the directors in such manner as the Board may deem proper, subject to the approval of stockholders representing at least a majority if the outstanding capital stock at a regular or special meeting of the stockholders.

ARCTILE IV

OFFICER

Section 1. Election / Appointment – Immediately after their election, the Board of Directors shall formally organize by electing the President, the Vice-President, the Treasurer, and the Secretary at said meeting.

The Board may, from time to time, appoint such other officers as it may determine to be necessary or proper. Any two (2) or more positions may be held concurrently by the same person, except that no one shall act as President and Treasurer or Secretary at the same time.

Section 2. President – The President shall be the Chief Executive Office of the corporation and shall exercise the following functions.

- a) To preside at the meetings of the stockholders;
- b) To initiate and develop corporate objective and policies and formulate long range projects, plans and programs for the approval of the Board of Directors, including those for executive training, development and compensation;
- c) To supervise and manage the business affairs of the corporation upon the direction of the Board of Directors;
- d) To implement the administrative and operational policies of the corporation under this supervision and control;
- c) To appoint, remove, suspend or discipline employees of the corporation, prescribe their duties, and determine their salaries;
- f) To oversee the preparation of the budgets and the statements of accounts of the corporation;
- g) To represent the corporation at all functions and proceedings;









- h) To execute on behalf of the corporation all contracts, agreement and other instruments affecting the interests of the corporation which require the approval of the Board of Directors.
- i) To make reports to the Board of Directors and stockholders;
- j) To sign certificates of stock;
- k) To perform such other duties as are incident to his office or are entrusted to him by the Board of Directors.

Section 3. The Vice-President – He shall, if qualified, act as President in the absence of the latter. He shall have such other powers and duties as may from time to time be assigned to him by the Board of Directors or by the President.

Section 4. The Secretary – The Secretary must be a resident and citizen of the Philippines. He shall have the following specific powers and duties;

- To record the minutes and transactions of all meetings of the directors and the stockholders and to maintain minute books of such meetings in the form and manner required by law;
- b) To keep record books showing the details required by the law with respect to the stock certificates of the corporation, including ledgers and transfer books showing all shares of the corporation subscribed, issued and transferred;
- c) To keep the corporate seal and affix it all papers and documents requiring a seal, and to attest by his signature all corporate documents requiring the same;
- d) To attend to the giving and serving of all notices of the corporation required by law or these by-laws to be given;
- e) To certify to such corporate acts, countersign corporate documents or certificates, and make reports or statements as may be required of him by law or by government rules and regulations.
- f) To act as inspector at the election of directors and, as such, to determine the number of shares of stock outstanding and entitled to vote, the shares of stock represented at the meeting, the existence of a quorum, the validity and effect of proxies, and to receive votes, ballots or consents, hear and determine questions in connection with the right to vote, count and tabulate all votes, determine the result, and do such acts as are proper to conduct the election.
- g) To perform such other duties as are incident to his office or as may be assigned to him by the Board of Directors or the President.

40 Jehren

Jadans

Memory

Almon

Section 5. The Treasurer – The Treasurer of the corporation shall have the following duties;

- a) To keep full and accurate accounts of receipts and disbursement in the books of the corporation;
- b) To have custody of, and be responsible for, all the funds, securities and bonds of the corporation;
- c) To deposit in the name and to the credit of the corporation, in such bank as may be designated from time to time by the Board of Directors, all the money's funds, securities, bonds, and similar valuable effects belonging to the corporations which may come under his control;
- d) To render an annual statements showing the financial condition of the corporation and such other financial reports as the Board of Directors, or the President may, from time to time require;
- e) To prepare such financial reports, statements, certifications and other documents which may, from time to time, be required by government rules and regulations and to submit the same to the proper government agencies;
- f) To exercise such powers and perform such duties and functions as may be assigned to him by the President.

Section 6. Term of Office – The term of office of all officers shall have one (1) year and until their successors are duly elected and qualified.

Section 7. Vacancies – If any position of the officers becomes vacant by reason of death, resignation, disqualification or for any other cause, the Board of Directors, by majority vote may elect a successor who shall hold office for the unexpired term.

Section 8. Compensation – The officers shall receive such remuneration as the Board of Directors may determine. A director shall not be precluded from serving the corporation in any other capacity as an officer, agent or otherwise and receiving compensation thereof.

ARTICLE V

OFFICES

Section 1. The principal office of the corporation shall be located at the place stated in Article III of the Articles of Incorporation. The corporation may have such other branch officers, either within or outside the Philippines as the Board of Directors may designate.





ARTICLE VI

AUDIT OF BOOKS, FISCAL YEAR AND DIVIDENDS

Section 1. External Auditor – At the regular stockholders meeting the external of the corporation for the ensuring year shall be appointed. The external auditor shall examine, verify and report on the earnings and expenses of the corporation.

Section 2. Fiscal Year – The fiscal year of the corporation shall begin of the first day of January and end on the last day December of each year.

Section 3. Dividends – Dividends shall be declared and paid out of the unrestricted retained earnings which shall be payable in cash, property, or stock to all stockholders on the basis of outstanding stock held by them, as often and at such times as the Board of Directors may determine and in accordance with law.

ARTICLE VII

SEAL

Section 1. Form and Inscriptions – The corporate seal shall be determined by the Board of Directors.

ARTICLES VIII

AMENDMENTS

Section 1. These by-laws may be amended or replaced by the affirmative vote of at least a majority if the Board Directors and the stockholders representing a majority of the outstanding capital stock at any stockholders meeting called for that purpose. However, the power of amend, modify, repeal or adopt new by-laws may be delegated to the Board of Directors by the affirmative vote of stockholders representing not less than two-thirds of the outstanding capital stock; provided, however, that any such delegation of powers to the Board of Directors to amend, repeal or adopt new by-laws may be revoked only by the vote of stockholders representing a majority of the outstanding capital stock at a regular or special meeting.







IN WITNESS WHEREOF, we the	e undersigned stockholders have adopted the
foregoing by-laws 2 and 2 beraunto affixe at	d our signatures this day of City of Mani/a
(Note: 1. If filed with Articles of Incorporations;	ation, these by-laws should be signed by all
2. If filed after incorporators, should	be signed by majority of the subscribers and ificate for the adoption of the by-laws)
grape of	4 h
TIN-	MARIDEL BEHAGAN TIN- ************************************
Cumhm	phul
TIN- TIN- TIN- TIN- TIN- TIN- TIN- TIN-	TIN-
SHERMAGNE JOY DANCA	
TIN-	TIN-
D	
TIN-	TIN-
D	
TIN-	TIN-
D	
TIN-	TIN-
*	
D	
TIN-	TIN-

"ANNEX E-2"

GENERAL INFORMATION SHEET (GIS)

FOR THE YEAR 2020 STOCK CORPORATION

Eschange (1)

GENERAL INSTRUCTIONS:

- 1. FOR USER CORPORATION: THIS GIS SHOULD BE SUBMITTED WITHIN THIRTY (30) CALENDAR DAYS FROM THE DATE OF THE ANNUAL STOCKHOLDERS' MEETING. DO NOT LEAVE ANY ITEM BLANK. WRITE "N.A." IF THE INFORMATION REQUIRED IS NOT APPLICABLE TO THE CORPORATION OF NOVE" IF THE INFORMATION IS NON-EXISTENT. IF THE ANNUAL STOCKHOLDERS' MEETING IS HELD ON A DATE OTHER THAN THAT STATED IN THE BY-LAWS, THE GIS SHALL BE SUBMITTED WITHIN THIRTY (30) CALENDAR DAYS AFTER THE ELECTION OF THE DIRECTORS, TRUSTEES AND OFFICERS OF THE CORPORATION AT THE ANNUAL MEMBERS' MEETING.
- 2. IF NO MEETING IS HELD, THE CORPORATION SHALL SUBMIT THE GIS NOT LATER THAN JANUARY 30 OF THE FOLLOWING YEAR. HOWEVER, SHOULD AN ANNUAL STOCKHOLDERS' MEETING BE HELD THEREAFTER, A NEW GIS SHALL BE SUBMITTED/FILED.
- 3. THIS GIS SHALL BE ACCOMPLISHED IN ENGLISH AND CERTIFIED AND SWORN TO BY THE CORPORATE SECRETARY OF THE CORPORATION.
- 4. THE SEC SHOULD BE TIMELY APPRISED OF RELEVANT CHANGES IN THE SUBMITTED INFORMATION AS THEY ARISE. FOR CHANGES RESULTING FROM ACTIONS THAT AROSE BETWEEN THE ANNUAL MEETINGS, THE CORPORATION SHALL SUBMIT AMENDED GIS CONTAINING THE NEW INFORMATION TOGETHER WITH A COVER LETTER SIGNED THE CORPORATE SECRETARY OF THE CORPORATION. THE AMENDED GIS AND COVER LETTER SHALL BE SUBMITTED WITHIN SEVEN (7) DAYS AFTER SLICH CHANGE OCCURED OR RECAME EFFECTIVE
- 5. SUBMIT FOUR (4) COPIES OF THE GIS TO THE RECEIVING SECTION AT THE SEC MAIN OFFICE, OR TO SEC SATELLITE OFFICES OR EXTENSION OFFICES. ALL COPIES SHALL UNIFORMLY BE ON A4 OR LETTER-SIZED PAPER. THE PAGES OF ALL COPIES SHALL USE ONLY ONE SIDE
- 6. ONLY THE GIS ACCOMPLISHED IN ACCORDANCE WITH THESE INSTRUCTIONS SHALL BE CONSIDERED AS HAVING BEEN FILED.
- 7. THIS GIS MAY BE USED AS EVIDENCE AGAINST THE CORPORATION AND ITS RESPONSIBLE DIRECTORS/OFFICERS FOR ANY VIOLATION OF EXISTING LAWS, RULES AND REGULATIONS

RULES AND REGULATIONS			
***************************************	PLEASE PRINT LEGIB	LY ====================================	
CORPORATE NAME:			DATE REGISTERED:
INVESCAD	INCORPORATED		
BUSINESS/TRADE NAME:	INCORFORATED		28-Jan-2010
Section 1 that I want is			FISCAL YEAR END:
INVESCAP	INCORPORATED		TISCHE PERIND.
SEC REGISTRATION NUMBER:			
CCC	01001042		De samb au 24 st
DATE OF ANNUAL MEETING PER BY-LAWS:	01001042		December 31st CORPORATE TAX IDENTIFICATION
DATE OF ANNOAL MEETING PER DI-LAWS:			NUMBER (TIN)
10th	day of June		007-584-121
ACTUAL DATE OF ANNUAL MEETING:			WEBSITE/URL ADDRESS:
7-	Dec-2020		N/A
COMPLETE PRINCIPAL OFFICE ADDRESS:			E-MAIL ADDRESS:
No. 1343 Merce	N/A FAX NUMBER:		
COMPLETE BUSINESS ADDRESS:			PAX NUMBER:
	ed Street, Paco, Manila		(02) 8524-4451
NAME OF EXTERNAL AUDITOR & ITS SIGNING PARTNER:		SEC ACCREDITATION NUMBER (if appli	cable): TELEPHONE NUMBER(S):
GLENN J. MAGCALING		1691-A	4007 500 0004 . 04
R.S. BERNALDO & ASSOCIATES PRIMARY PURPOSE/ACTIVITY/INDUSTRY PRESENTLY EN	GAGED IN:	0153-FR-3	(02) 522-8801 to 04 GEOGRAPHICAL CODE:
To manage, develop, acquire, sell or operate business rela			020 01411 1110/12 0022
similar property holdings except dealer and broker of securiti	es.	N/A	N/A
======================================	NTERCOMPANY AFFILIAT	TIONS ====================================	
PARENT COMPANY	SEC REGISTRATION	N NO.	ADDRESS
N/A	N/A		N/A
SUBSIDIARY/AFFILIATE	SEC REGISTRATION	N NO.	ADDRESS
Da Vinci Capital Holdings, Inc.	24015	No. 900 Ro	mualdez St., Paco, Manlla
NO	TE: USE ADDITIONAL SHEET	I IF NECESSARY	

GENERAL INFORMATION SHEET STOCK CORPORATION ===================================					
Cornorate Name:	P INCORPORATED				
A. Is the Corporation a covered person under the Anti Mone (AMLA), as amended? (Rep. Acts. 9160/9164/10167/103	. 100				
Please check the appropriate box:					
1.					
 □ a. Banks □ b. Offshore Banking Units □ c. Quasi-Banks □ d. Trust Entities 	4□ Jewelry dealers in precious metals, who, as a business, trade in precious metals				
 e. Non-Stock Savings and Loan Associations f. Pawnshops g. Foreign Exchage Dealers h. Money Changers i. Remittance Agents j. Electronic Money Issuers 	Jewelry dealers in precious stones, who, as a business, trade in precious stone				
k. Financial Institutions which Under Special Laws are subject to Bangko Sentral ng Pilipinas' (BSP) supervision and/or regulation, including their subsidiaries and affiliates 2.	Company service providers which, as a business, 6. provide any of the following services to third parties:				
□ a. Insurance Companies □ b. Insurance Agents □ c. Insurance Brokers □ d. Professional Reinsurers □ e. Reinsurance Brokers □ f. Holding Companies □ g. Holding Company Systems □ h. Pre-need Companies	 a. acting as a formation agent of juridical persons b. acting as (or arranging for another person to act as) a director or corporate secretary of a company, a partner of a partnership, or a similar position in relation to other juridical persons c. providing a registered office, business address or 				
i. Mutual Benefit Association j. All Other Persons and entities supervised and/or regulated by the Insurance Commission (IC) 3.	accommodation, correspondence or administrative address for a company, a partnership or any other legal person or arrangement				
□ a. Securities Dealers □ b. Securities Brokers □ c. Securities Salesman	d. acting as (or arranging for another person to act as) a nominee shareholder for another person				
C. Securities Salesman	7. Persons who provide any of the following services:				
 □ d. Investment Houses □ e. Investment Agents and Consultants □ f. Trading Advisors □ g. Other entities managing Securities or rendering similar services □ h. Mutual Funds or Open-end Investment Companies □ i. Close-end Investment Companies □ j. Common Trust Funds or Issuers and other similar entities □ k. Transfer Companies and other similar entities □ l. Other entities administering or otherwise dealing in currency, commodities or financial derivatives based there on □ m. Entities administering or otherwise dealing in valuable objects □ n. Entities administering or otherwise dealing in cash Substitutes and other similar monetary instruments or property supervised 	a. managing of client money, securities or other assets b. management of bank, savings or securities accounts c. organization of contributions for the creation, operation or management of companies d. creation, operation or management of juridical persons or arrangements, and buying and selling business entities None of the above Describe To manage, develop, acquire, sell or operate business related to real estate or any similar				
and/or regulated by the Securities and Exchange Commission	business: property holdings except dealer and broker of				
(SEC) B. Has the Corporation complied with the requirements on Custor (CDD) or Know Your Customer (KYC), record-keeping, and subjunder the AMLA, as amended, since the last filing of its GIS?					

GIS_STOCK(v.2019) Page 2

STOCK CORPORATION

CORPORATE NA	AME:			INVESCAP II	NCORPORATED		
			CAPITA	L STRUCTURE			
AUTHORIZED CA	PITAL STOCK						
		TYPE OF SHARES *	NUMBER OF SHARES	PAR/STAT	TED VALUE	AMOUNT (PhP (No. of shares X Par/Sta	
		соммон	100,000	100	0.00	10,000,000.00	
		TOTAL	100,000		TOTAL P	10,000,000.00	
SUBSCRIBED CAF	PITAL	TOTAL	100,000		TOTAL	10,000,000.00	
FILIPINO	NO. OF STOCK- HOLDERS	TYPE OF SHARES *	NUMBER OF SHARES	NUMBER OF SHARES IN THE HANDS OF THE PUBLIC **	PAR/STATED VALUE	AMOUNT (PhP)	% OF OWNERSHIP
	66	COMMON	25,000		100.00	2,500,000.00	100.00%
		TOTAL	25,000	TOTAL	TOTAL P	2,500,000.00	
FOREIGN (INDICATE BY NATIONALITY)	NO. OF STOCK- HOLDERS	TYPE OF SHARES *	NUMBER OF SHARES	NUMBER OF SHARES IN THE HANDS OF THE PUBLIC **	PAR/STATED VALUE	AMOUNT (PhP)	% OF OWNERSHIP
Percentage of For	reign Equity :	TOTAL		TOTAL	TOTAL P		
				TOTAL	SUBSCRIBED P	2,500,000.00	
PAID-UP CAPIT	NO. OF STOCK- HOLDERS	TYPE OF SHARES *	NUMBER OF SHARES	PAR/STAT	ED VALUE	AMOUNT (PhP)	% OF OWNERSHIP
	6	COMMON	6,250	100	0.00	625,000.00	100.00%
		TOTAL	6,250	7	TOTAL P		
FOREIGN (INDICATE BY NATIONALITY)	NO. OF STOCK- HOLDERS	TYPE OF SHARES *	NUMBER OF SHARES	PAR/STAT	ED VALUE	AMOUNT (PhP)	% OF OWNERSHIP
0.00 %		TOTAL		TOTAL PAID-U	TOTAL P	625,000.00	

NOTE: USE ADDITIONAL SHEET IF NECESSARY

^{*} Common, Preferred or other classification

^{**} Other than Directors, Officers, Shareholders owning 10% of outstanding shares.

STOCK CORPORATION

PLEASE PRINT LEGIBLY ------

CORPORATE NAME:				INVES	CAP INCO	RPORATED		
	DI	RECT	ORS /	OFFICI	ERS			
NAME/CURRENT RESIDENTIAL ADDRESS	NATIONALITY	INC'R	BOARD	GENDER	STOCK HOLDER	OFFICER	EXEC. COMM.	TAX IDENTIFICATION NUMBER
1. LUCIO L. CO	Filipino	N	С	М	Y	Chairman & President	N/A	
2. JOCELYN RODULFA	Filipino	Y	М	F	Y	Director	N/A	
3. MARIDEL S. BEHAGAN	Filipino	Y	М	F	Y	Director	N/A	
4. MARITEZ Q. TACUS	Filipino	N	М	F	Y	Director	N/A	
5. MARICEI B. JOYAG	Filipino	Y	М	F	Y	Director	N/A	
6. MA. EDITHA D. ALCANTARA	Filipino	N	N	F	N	Vice-President & Treasurer	N/A	
7. CANDY H. DACANAY-DATUON	Filipino	N	N	F	N	Corporate Secretary	N/A	
8.								
9.								
10.								
11.								
2.								
3.								
4.								
5.								

INSTRUCTION:

FOR SEX COLUMN, PUT "F" FOR FEMALE, "M" FOR MALE.

FOR BOARD COLUMN, PUT "C" FOR CHAIRMAN, "M" FOR MEMBER, "I" FOR INDEPENDENT DIRECTOR.

FOR INC'R COLUMN, PUT "Y" IF AN INCORPORATOR, "N" IF NOT.

FOR STOCKHOLDER COLUMN, PUT "Y" IF A STOCKHOLDER, "N" IF NOT.

 $FOR\ OFFICER\ COLUMN,\ INDICATE\ PARTICULAR\ POSITION\ IF\ AN\ OFFICER,\ FROM\ VP\ UP\ INCLUDING\ THE\ POSITION\ OF\ THE\ TREASURER.$

SECRETARY, COMPLIANCE OFFICER AND/OR ASSOCIATED PERSON.

FOR EXECUTIVE COMMITTEE, INDICATE "C" IF MEMBER OF THE COMPENSATION COMMITTEE; "A" FOR AUDIT COMMITTEE; "N" FOR NOMINATION AND ELECTION COMMITTEE. ADDITIONALLY WRITE "C" AFTER SLASH IF CHAIRMAN AND "M" IF MEMBER.

STOCK CORPORATION

=======================================		=== PLEASE PR	INT LEGIBLY ====			===					
CORPORATE NAME:			INVESCAP	INCORPORA	ATED						
TOTAL NUMBER OF STOCKHOLDERS:		5 NO	NO. OF STOCKHOLDERS WITH 100 OR MORE SHARES EACH:								
TOTAL ASSETS BASED ON LATEST AUDITED FI	NANCIAL STATE	MENTS: N	/A								
		STOCKHOLDER	'S INFORMATION								
		SHARES S	UBSCRIBED								
NAME, NATIONALITY AND CURRENT RESIDENTIAL ADDRESS	TYPE NUMBER		AMOUNT (PhP)	% OF OWNER- SHIP	AMOUNT PAID (PhP)	TAX IDENTIFICATION NUMBER					
¹ LUCIO L. CO	COMMON	24,995	2,499,500.00								
Filipino											
	TOTAL	24,995	2,499,500.00	99.98%	624,500.00						
2. MA. EDITHA D. ALCANTARA Filipino	COMMON	1	100.00								
St. 100 1 111 Ave Ballin & Calinna	TOTAL	1	100.00	0.00%	100.00						
3. JOSELYN RODULFA Filipino	COMMON	1	100.00	0.0070	100.00						
	TOTAL	4	100.00	0.00%	100.00						
4. MARIDEL S. BEHAGAN	COMMON	1	100.00 100.00	0.00%	100.00						
Filipino		1	100.00								
	TOTAL	1	100.00	0.00%	100.00						
5. MARITEZ Q. TACUS Filipino	COMMON	1	100.00								
Stori Note the second storing to the second	TOTAL	1	100.00	0.00%	100.00						
6. MARICEL B. JOYAG Filipino	COMMON	1	100.00	0.0070	100.00						
	TOTAL	1	100.00	0.00%	100.00						
7.											
TOTAL AMOUNT O)F SUBSCRIBED	CAPITAL	2,500,000.00	100.00%							
		TOTAL AMO	OUNT OF PAID-UP C	APITAL	625	.000.00					

INSTRUCTION: SPECIFY THE TOP 20 STOCKHOLDERS AND INDICATE THE REST AS OTHERS

Note: For PDTC Nominee included in the list, please indicate further the beneficial owners owning more than 5% of any class of the company's voting securities.

Attach separate sheet, if necessary.

STOCK CORPORATION

***************************************	=====	PLEA	SE PRINT LEGIBL	ĹΥ			:::::::::::::::::::::::::::::::::::::::		
CORPORATE NAME:			INVESCAP	INC	ORPORATED				
1. INVESTMENT OF CORPORATE			AMOUNT ((PhP	')	DATE OF BOARD RESOLUTION			
1.1 STOCKS			N/A				N/A		
1.2 BONDS/COMMERCIAL PAPER (Is:	sued		N/A				N/A		
1.3 LOANS/ CREDITS/ ADVANCES			N/A			N/A			
1.4 GOVERNMENT TREASURY BILLS		N/A			N/A				
1.5 OTHERS		N/A				N/A			
2. INVESTMENT OF CORPORATE FUNDS SECONDARY PURPOSES (PLEASE SPEC		VITIES UN	IDER ITS		DATE OF BO RESOLUTIO		DATE OF STOCKHOLDERS 		
N/A					N/A		N/A		
3. TREASURY SHARES: N/A			NO. OF SHARES			% AS TO THE TOTAL N			
					N/A		N/A		
4. UNRESTRICTED/UNAPPROPRIATED R					AST FISCAL YEA	R: (642,4	35)		
5. DIVIDENDS DECLARED DURING THE I	MMEDL	ATELY PR	The second second						
TYPE OF DIVIDEND			A	AMO	OUNT (PhP)		DATE DECLARED		
5.1 CASH					N/A		N/A		
5.2 STOCK			N/A				N/A		
5.3 PROPERTY		TOTAL	P	_	N/A		N/A		
6. ADDITIONAL SHARES ISSUED DURING			P						
		SHARES				AMOU	NT		
						N/A			
N/A	IN.	I/A				N/H			
SECONDARY LICENSE/REGISTRATION WI		AND OTH							
NAME OF AGENCY: SI TYPE OF	EC			BSP		_	1 C		
LICENSE/REGN.	/A			N/A			N/A		
DATE ISSUED: N,	/A		*	N/A			N/A		
DATE STARTED OPERATIONS:	/A			N/A			N/A		
TOTAL ANNUAL COMPENSATION O DIRECTORS DURING THE PRECEDING F YEAR (in PhP)		TOTAL	NO. OF OFFICEI	RS	TOTAL NO. OF		TOTAL MANPOWER COMPLEMENT		
N/A			N/A		N/A	N/A			

NOTE: USE ADDITIONAL SHEET IF NECESSARY

I, CANDY H. DACANAY-DATUON, Corporate Secretary of INVESCAP INCORPORATED declare under penalty of perjury that all matters set forth in this GIS have been made in good faith, duly verified by me and to the best of my knowledge and belief are true and correct.

I hereby attest that all the information in this GIS are being submitted in compliance with the rules and regulations of the Securities and Exchange Commission (SEC) the collection, processing, storage and sharing of said information being necessary to carry out the functions of public authority for the performance of the constitutionally and statutorily mandated functions of the SEC as a regulatory agency.

I further attest that I have been authorized by the Board of Directors/Trustees to file this GIS with the SEC.

I understand that the Commission may place the corporation under delinquent status for failure to submit the reportorial requirements three (3) times, consecutively or intermittently, within a period of five (5) years (Section 177, RA No. 11232).

Done this _____ day on the control of Manila.

SUBSCRIBED AND SWORN TO before me in City of Manila on ____ day DEC 2 3 2020 by affiant who personally appeared before me and exhibited to me his competent evidence of identity consisting of Tax Identification No. 355 200 557 issued by Bureau of Internal Revenue.

DOC. NO.: PAGE NO.:

BOOK NO.:

SERIES OF .: 2020 2020-079 until De

Roll No. 58325 IBP Lifetim/Member No. 09093 PTR No. 9120218/01-02-2020/Mla. MCLE Compliance No. VI-0022488/04-16-19 No. 900 Romualdez St., Paco, Manila

COVER SHEET

for AUDITED SEPARATE FINANCIAL STATEMENTS

																				C Re	9.0			100		
																С	s	2	0	1	0	0	1	0	4	ſ
										Com	mar	ıv N	ame							7	TW.	W				_
INV	/ E	s	С	Α	Р			N	С	0					^	т	E	_								Τ
1 14 4	V E	3	·	A	Ρ.		<u>'</u>	N	·	0	R	Р	0	R	Α	-	_	D	S							
												F														Ī
																										I
											101															
				Р	rinc	ipal	Offi	ce (No./	Stre	et/B	arar	ngay	/Cit	y/To	wn)	Prov	vinc	e)							_
NO.		9	0	0		R	o	М	U	Α	L	D	E	z		S	Т	R	E	E	Т					
PAC	0			м	Α	N		L	Α														V.			Γ
PAC	- 0	,		IVI	A	IV	1	-	A																	
						X												V.								Ī
		T		_		10.1			D						3					1		Toma	16 A-	-1!1	P I	L
	Form								Бер	artmer				роп				3	econd	ary L		Гуре	, іт Ар	piicabi	е	
A	A	F	S							С	R	М	D								N	Α				
								С	OM	PAN	Y IN	IFOF	RMA	TIOI	N											
Com	ipany's E	mail A	adares	55					Com	pany's	Tele		Numb	oer/s						N	lobile	Numb	er			,
Com Invescap.ii			7		m				Com					oer/s				32		N		Numb A	er			
45			7		m				Com			phone		oer/s							N	A				
Invescap.i		rated(@yah		m				Com	(02) 852 nual	phone 4 - 44 Meeti	51 ng	per/s							N Fisca	A I Yea				
Invescap.i	incorpor	rated(@yah		m				Com	(02) 852 nual Monti	phone 4 - 44	51 ng	oer/s							N	A I Yea h/Day				
Invescap.i	incorpor	rated(@yah		m				Com	(02) 852 nual Monti	phone 4 - 44 Meeti h/Day	51 ng	peris							N Fisca Mont	A I Yea h/Day				
Invescap.i	incorpor	rated(@yah			he de			ACT	Ani 10ti	nual Monti	Meeti h/Day	ng ine	RMA			oratio	n			N Fisca Mont	A I Yea h/Day				
Invescap.ii	incorpor	ckhol	@yah	00.00		he de			ACT	And I 10th	nual Monti	Meeti h/Day of Ju	ng ine	RMA		Corp			umber		N Fisca Mont	A I Yea h/Day	11	ile Nu	mber]
Invescap.ii	o. of Sto	ckhol (6)	@yah	00.00	1	The de			ACT	Ann I 10th	nual Monti h day	Meeti Meeti h/Day of Ju	ng ine	RMA		Corp	elepho	one N	umber	[N Fisca Mont	A I Yea h/Day	r / s1	ile Nui]
Invescap.ii No	o. of Sto	ckhol (6)	@yah	00.00		The de			"AC"	Ann I 10th	nual Monti h day RSC n <u>MU</u>	Meeti h/Day of Ju	ng une NFO	RMA officer		Corp	elepho	one N		[N Fisca Mont	A I Yea h/Day	r / s1	10-10-00-00]

Note: 1: In case of death, resignation or cessation of office of the officer designated as contact person, such incident shall be reported to the Commission within thirty (30) calendar days from the occurrence thereof with information and complete contact details of the new contact person designated.

2: All Boxes must be properly and completely filled-up. Failure to do so shall cause the delay in updating the corporation's records with the Commission and/ or non-receipt of Notice of Deficiencies. Further, non-receipt of Notice of Deficiencies shall not excuse the corporation from liability for its deficiencies.



R.S. BERNALDO & ASSOCIATES



INDEPENDENT AUDITORS' REPORT

The Board of Directors and the Stockholders INVESCAP INCORPORATED

No. 900 Romualdez Street

Paco, Manila

Report on the Audit of the Separate Financial Statements

Opinion

We have audited the separate financial statements of INVESCAP INCORPORATED (the "Company"), which comprise the separate statements of financial position as at December 31, 2019 and 2018 and the separate statements of comprehensive income, separate statements of changes in equity and the separate statements of cash flows for the years then ended, and notes to the separate financial statements, including a summary of significant accounting policies.

In our opinion, the accompanying separate financial statements present fairly, in all material respects, the separate financial position of the Company as at December 31, 2019 and 2018 and its separate financial performance and its separate cash flows for the years then ended in accordance with Philippine Financial Reporting Standards (PFRSs).

Basis for Opinion

We conducted our audits in accordance with Philippine Standards on Auditing (PSAs). Our responsibilities under those standards are further described in the *Auditors' Responsibilities for the Audit of the Separate Financial Statements* section of our report. We are independent of the Company in accordance with the Code of Ethics for Professional Accountants in the Philippines (Code of Ethics) together with the ethical requirements that are relevant to our audits of the separate financial statements in Philippines, and we have fulfilled our other ethical responsibilities in accordance with these requirements and the Code of Ethics. We believe that the audit evidence we have obtained is sufficient and appropriate to provide a basis for our opinion.

BOA/PRC No. 0300

SEC Group A Accredited

BSP Group B Accredited

CDA CEA Accredited

IC Accredited



F: +632 813-6539

E: rsbassoc@rsbernaldo.com

W: www.rsbernaldo.com



Responsibilities of Management and Those Charged with Governance for the Separate Financial Statements

Management is responsible for the preparation and fair presentation of the separate financial statements in accordance with PFRSs, and for such internal control as Management determines is necessary to enable the preparation of separate financial statements that are free from material misstatement, whether due to fraud or error.

In preparing the separate financial statements, Management is responsible for assessing the Company's ability to continue as a going concern, disclosing, as applicable, matters related to going concern and using the going concern basis of accounting unless Management either intends to liquidate the Company or to cease operations, or has no realistic alternative but to do so.

Those charged with governance are responsible for overseeing the Company's separate financial reporting process.

Auditors' Responsibilities for the Audit of the Separate Financial Statements

Our objectives are to obtain reasonable assurance about whether the separate financial statements as a whole are free from material misstatement, whether due to fraud or error, and to issue an auditors' report that includes our opinion. Reasonable assurance is a high level of assurance, but is not a guarantee that an audit conducted in accordance with PSAs will always detect a material misstatement when it exists. Misstatements can arise from fraud or error and are considered material if, individually or in the aggregate, they could reasonably be expected to influence the economic decisions of users taken on the basis of these separate financial statements.

As part of an audit in accordance with PSAs, we exercise professional judgment and maintain professional skepticism throughout the audits. We also:

- Identify and assess the risks of material misstatement of the separate financial statements,
 whether due to fraud or error, design and perform audit procedures responsive to those
 risks, and obtain audit evidence that is sufficient and appropriate to provide a basis for our
 opinion. The risk of not detecting a material misstatement resulting from fraud is higher
 than for one resulting from error, as fraud may involve collusion, forgery, intentional
 omissions, misrepresentations, or the override of internal control.
- Obtain an understanding of internal control relevant to the active in order to design audit procedures that are appropriate in the circumstances, but not for the purpose of expressing an opinion on the effectiveness of the Company's internal control 2 9 2021
- Evaluate the appropriateness of accounting policies used ROTHO THE CONTROL OF ACCOUNTING Estimates and related disclosures made by Management.
- Conclude on the appropriateness of Management's use of the going concern basis of accounting and, based on the audit evidence obtained, whether a material uncertainty exists related to events or conditions that may cast significant doubt on the Company's ability to continue as a going concern. If we conclude that a material uncertainty exists, we are required to draw attention in our auditors' report to the related disclosures in the separate financial statements or, if such disclosures are inadequate, to modify our opinion. Our conclusions are based on the audit evidence obtained up to the date of our auditors' report. However, future events or conditions may cause the Company to cease to continue as a going concern.

 Evaluate the overall presentation, structure and content of the separate financial statements, including the disclosures, and whether the separate financial statements represent the underlying transactions and events in a manner that achieves fair presentation.

We communicate with those charged with governance regarding, among other matters, the planned scope and timing of the audits and significant audit findings, including any significant deficiencies in internal control that we identify during our audits.

Report on Other Legal and Regulatory Requirements

Our audits were conducted for the purpose of forming an opinion on the basic separate financial statements taken as a whole. The supplementary information required under Revenue Regulations 15-2010 and 19-2011 in Notes 19 and 20, respectively, to the separate financial statements, is presented for purposes of filing with Bureau of Internal Revenue and is not a required part of the basic separate financial statements. Such information is the responsibility of the Management of INVESCAP INCORPORATED. The information has been subjected to the auditing procedures applied in our audits of the basic separate financial statements. In our opinion, the information is fairly stated in all material respects in relation to the basic separate financial statements taken as a whole.

R.S. BERNALDO & ASSOCIATES

BOA/PRC No. 0300

Valid until October 10, 2021

SEC Group A Accredited

Accreditation No. 0153-FR-3

Valid until September 6, 2020

BSP Group B Accredited

Valid until 2021 audit period

BIR Accreditation No. 08-007679-001-2020

Valid from February 24, 2020 until February 24, 2023

IC Accreditation No. F-2019-004-R

Valid until October 1, 2022

CEZA Accredited

Valid until September 10, 2020

Managing Partner
CPA Certificate No. 86071
SEC Group B Accredited
Accreditation No. 1690-A
Valid until July 11, 2021
BIR Accreditation No. 08-004744-001-2018
Valid from February 12, 2018 until February 11, 2021
Tax Identification No. 109-227-897

IC Accreditation No. SP-2019-004-R Valid until October 1, 2022

PTR No. 8125459

ROMEO A. DE JESUS, JR.

Issued on January 8, 2020 at Makati City

June 10, 2020





R.S. BERNALDO & ASSOCIATES



SUPPLEMENTAL INDEPENDENT AUDITORS' REPORT

The Board of Directors and the Stockholders INVESCAP INCORPORATED

No. 900 Romualdez Street

Paco, Manila

We have audited the separate financial statements of **INVESCAP INCORPORATED** (the "Company") for the years ended December 31, 2019 and 2018 on which we have rendered the attached report dated June 10, 2020.

In compliance with Revenue Regulation V - 20, we are stating that no partner of our Firm is related by consanguinity or affinity to the president, manager or principal stockholders of the Company.

In compliance with Revised Securities Regulation Code Rule 68, we are stating that the above Company has one (1) stockholder owning one hundred (100) or more shares.

R.S. BERNALDO & ASSOCIATES

BOA/PRC No. 0300

Valid until October 10, 2021

SEC Group A Accredited

Accreditation No. 0153-FR-3

Valid until September 6, 2020

BSP Group B Accredited

Valid until 2021 audit period

BIR Accreditation No. 08-007679-001-2020

Valid from February 24, 2020 until February 24, 2023

IC Accreditation No. F-2019-004-R

Valid until October 1, 2022

CEZA Accredited

Valid until September 10, 2020

ROMEO A. DE JESUS, JR.

Managing Partner

CPA Certificate No. 86071

SEC Group B Accredited

Accreditation No. 1690-A

Valid until July 11, 2021

BIR Accreditation No. 08-004744-001-2018

Valid from February 12, 2018 until February 11, 2021

Tax Identification No. 109-227-897

IC Accreditation No. SP-2019-004-R

Valid until October 1, 2022

PTR No. 8125459

Issued on January 8, 2020 at Makati City

June 10, 2020

T: +632 812-1718 to 24

F: +632 813-6539

E: rsbassoc@rsbernaldo.com

W: www.rsbernaldo.com



INVESCAP INCORPORATED

900 Romualdez Street, Paco Manila

STATEMENT OF MANAGEMENT'S RESPONSIBILITY FOR SEPARATE FINANCIAL STATEMENTS

The Management of INVESCAP INCORPORATED is responsible for the preparation and fair presentation of the separate financial statements for the years ended December 31, 2019 and 2018, in accordance with the Philippine Financial Reporting Standards, and for such internal control as Management determines is necessary to enable the preparation of separate financial statements that are free from material misstatement, whether due to fraud or error.

In preparing the separate financial statements, Management is responsible for assessing the Company's ability to continue as going concern, disclosing, as applicable matters related to going concern and using the going concern basis of accounting unless management intends to liquidate the company or to cease operations, or has no realistic alternative but to do so.

The Board of Directors is responsible for overseeing the Company's financial reporting process.

The Board of Directors reviews and approves the separate financial statements and submits the same to the stockholders.

R.S. Bernaldo & Associates, the independent auditor appointed by the stockholders, has audited the separate financial statements of the company in accordance with Philippine Standards on Auditing, and in its report to the stockholders, has expressed its opinion on the fairness of presentation upon completion of such audit.

Chairman of the Board/President

MA. EDITHA D. ALCANTARA

Treasurer



INVESCAP INCORPORATED SEPARATE STATEMENTS OF FINANCIAL POSITION

December 31, 2019 and 2018

(In Philippine Peso)



	NOTES	2019	2018
ASSETS			
Current Assets			
Cash	6	5,000	5,000
Input VAT	7	62,173	58,585
		67,173	63,585
Non-current Asset			
Investment in a subsidiary	8	292,502,600	292,502,600
TOTAL ASSETS		292,569,773	292,566,185
LIABILITIES			
Current Liabilities Accrued professional fee	9	86,388 292 531 220	52,900 292 530 720
Accrued professional fee Due to a related party	9 10	292,531,220	292,530,720
Accrued professional fee Due to a related party TOTAL LIABILITIES	177		292,530,720
Accrued professional fee Due to a related party TOTAL LIABILITIES STOCKHOLDERS' EQUITY	177	292,531,220	
Accrued professional fee Due to a related party TOTAL LIABILITIES S T O C K H O L D E R S ' E Q U I T Y Capital Stock	10	292,531,220 292,617,608	292,530,720 292,583,620 625,000
Accrued professional fee Due to a related party TOTAL LIABILITIES	10	292,531,220 292,617,608 625,000	292,530,720 292,583,620



INVESCAP INCORPORATED SEPARATE STATEMENTS OF COMPREHENSIVE INCOME

For the Years Ended December 31, 2019 and 2018 (In Philippine Peso)

	2019	2018
PRE-OPERATING EXPENSES		
Professional fee	29,900	25,000
Taxes and licenses	500	500
Others		3,750
LOSS	30,400	29,250



INVESCAP INCORPORATED SEPARATE STATEMENTS OF CHANGES IN EQUITY

For the Years Ended December 31, 2019 and 2018 (In Philippine Peso)

	Note	Capital Stock	Deficit	Total
Balance, January 1, 2018	11	625,000	(613,185)	11,815
Loss			(29,250)	(29,250)
Balance, December 31, 2018	11	625,000	(642,435)	(17,435)
Loss			(30,400)	(30,400)
Balance, December 31, 2019	11	625,000	(672,835)	(47,835)

INVESCAP INCORPORATED SEPARATE STATEMENTS OF CASH FLOWS

For the Years Ended December 31, 2019 and 2018 (In Philippine Peso)

A CONTRACT OF THE PARTY OF THE			
	NOTE	2019	2018
CASH FLOWS FROM OPERATING ACTIVITIES			
Loss before tax		(30,400)	(29,250)
Increase in input VAT		(3,588)	(3,450)
Increase in accrued professional fee		33,488	32,200
Net cash used in operating activities		(500)	(500)
CASH FLOW FROM FINANCING ACTIVITY Advances obtained from a related party	10	500	500
NET DECREASE IN CASH			
CASH AT BEGINNING OF YEAR		5,000	5,000
CASH AT END OF YEAR		5,000	5,000

INVESCAP INCORPORATED NOTES TO SEPARATE FINANCIAL STATEMENTS

December 31, 2019 and 2018

1. CORPORATE INFORMATION AND STATUS OF OPERATIONS

Invescap Incorporated (the "Company") was incorporated and registered with the Philippine Securities and Exchange Commission (SEC) per SEC Registration No. CS201001042 on January 28, 2010. The Company was registered with the Bureau of Internal Revenue (BIR) per Tax Identification No. 007-584-121-000. The Company is primarily engaged to manage, develop, acquire, sell or operate business related to real estate or any similar property holdings, except dealer and broker of securities.

The Company is wholly-owned by Filipino individuals.

As of December 31, 2019 and 2018, the Company incurred deficits amounting to P672,835 and P642,435, respectively. Accordingly, the Company has capital deficiency amounting to P47,835 and P17,435, respectively. These conditions indicate the existence of uncertainties, which may affect the Company's ability to continue as a going concern. However, due to the continued support of the stockholders, the Company will eventually start its commercial operations and recover its losses; thus, the separate financial statements have been prepared on the assumption that the Company will continue as a going concern.

As of December 31, 2019, the Company has not yet started its operations.

The Company's registered office address is located at No. 900, Romualdez Street, Paco, Manila.

2. ADOPTION OF NEW AND REVISED ACCOUNTING STANDARDS

The Philippine Financial Reporting Standards Council (FRSC) approved the issuance of new and revised Philippine Financial Reporting Standards (PFRS). The term "PFRS" in general includes all applicable PFRS, Philippine Accounting Standards (PAS), and Interpretations issued by the Philippine Interpretations Committee (PIC), Standing Interpretations Committee (SIC) and International Financial Reporting Interpretations Committee (IFRIC) which have been approved by the FRSC and adopted by SEC.

These new and revised PFRS prescribe new accounting recognition, measurement and disclosure requirements applicable to the Company. When applicable, the adoption of the new standards was made in accordance with their transitional provisions, otherwise the adoption is accounted for as change in accounting policy under PAS 8, Accounting Policies, Changes in Accounting Estimates and Errors.

2.01 New and Revised PFRSs Applied with No Material Effect on the Separate Financial Statements

The following new and revised PFRSs have been adopted in these separate financial statements. The application of these new and revised PFRSs has not had any material impact on the amounts reported for the current and prior years but may affect the accounting for future transactions or arrangements.

PFRS 16, Leases

PFRS 16 replaces PAS 17 Leases, IFRIC 4 Determining whether an Arrangement contains a Lease, SIC 15 Operating Leases – Incentives and SIC 27 Evaluating the Substance of Transactions Involving the Legal Form of a Lease.

Introduces a single lessee accounting model and requires a lessee to recognize assets and liabilities for all leases with a term of more than 12 months, unless the underlying asset is of low value. A lessee is required to recognize a right-of-use asset representing its right to use the underlying leased asset and a lease liability representing its obligation to make lease payments.

On the other hand, it substantially carries forward the lessor accounting requirements in PAS 17. Accordingly, a lessor continues to classify its leases as operating leases or finance leases, and to account for those two types of leases differently.

PFRS 16 is effective for annual periods beginning on or after January 1, 2019.

Amendments to PAS 28, Long-term Interests in Associates and Joint Ventures

The amendment clarifies that the exclusion of PFRS 9 applies only to interests a company accounts using the equity method. A company applies PFRS 9 to other interests in associates and joint venture, including long-term interests to which the equity method is not applied and that, in substance, form part of the net investment in those associates and joint ventures.

The amendments are effective for annual periods beginning on or after January 1, 2019 and shall be applied retrospectively.

· Amendments to PFRS 9, Prepayment Features with Negative Compensation

This amends the existing requirements in PFRS 9 regarding termination rights in order to allow measurement at amortized cost (or, depending on the business model, at fair value through other comprehensive income) even in the case of negative compensation payments.

The sign of prepayment amount is not relevant (i.e. this is depending on the interest rate prevailing at the time of termination), a payment may also be made in favor of the contracting party effecting the early repayment. The calculation of this compensation payment must be the same for both the case of an early repayment penalty and the case of an early repayment gain.

The amendments are effective for annual periods beginning or after January 1, 2019 and shall be applied retrospectively.

Amendments to PAS 19, Plan Amendment, Curtailment or Settlement

The amendments require that if a plan amendment, curtailment or settlement occurs, the current service cost and the net interest for the period after the remeasurement shall be determined using the assumptions used for the remeasurement. It clarifies the effect of a plan amendment, curtailment or settlement on the requirements regarding asset ceiling.

The amendments are effective for annual periods beginning on or after January 1, 2019.

Annual Improvements to PFRSs 2015-2017 Cycle

Amendments to PFRS 3 and PFRS 11 - Previously held interest in a joint operation – The amendments to PFRS 3 clarify that when an entity obtains control of a business that is a joint operation, it remeasures previously held interest in that business. The amendments to PFRS 11 clarify that when an entity obtains joint control of a business that is a joint operation, the entity does not remeasure previously held interest in that business.

Amendments to PAS 12 - Income tax consequences of payments on financial instruments classified as equity – The amendments clarify that the requirements in the former paragraph 52B (to recognize the income tax consequences of dividends where the transactions or events that generated distributable profits are recognized) apply to all income tax consequences of dividends by moving the paragraph away from 52A that deals only with situations where there are different tax rates for distributed and undistributed profits.

Amendments to PAS 23 - Borrowing costs eligible for capitalization — The amendments clarify that if any specific borrowing remains outstanding after the related asset is ready for its intended use or sale, that borrowing becomes part of the funds that an entity borrows generally when calculating the capitalization rate on general borrowings.

The amendments are effective beginning on or after January 1, 2019.

Philippine Interpretation IFRIC-23, Uncertainty over Income Tax Treatments

It clarifies the accounting for uncertainties in income taxes. An entity is required to use judgment to determine whether each tax treatment should be considered independently or whether some tax treatments should be considered together. The decision should be based on which approach provides better predictions of the resolution of the uncertainty.

An entity is to assume that a taxation authority with the right to examine any amounts reported to it will examine those amounts and will have full knowledge of all relevant information when doing so.

An entity has to consider whether it is probable that the relevant authority will accept each tax treatment, or group of tax treatments, that it used or plans to use in its income tax filing.

The amendments are effective for annual reporting periods beginning on or after January 1, 2019.

2.02 New and Revised PFRSs in Issue but Not Yet Effective

The Company will adopt the following standards and interpretations enumerated below when they become effective. Except as otherwise indicated, the Company does not expect the adoption of these new and amended PFRS, to have significant impact on the financial statements.

2.02.01 Standard Adopted by FRSC and Approved by the Board of Accountancy (BOA)

PFRS 17, Insurance Contracts

PFRS 17 sets out the requirements that an entity should apply in reporting information about insurance contracts it issues and reinsurance contracts it holds. It requires an entity that issues insurance contracts to report them on the balance sheet as the total of the fulfilment cash flows and the contractual service margin. It requires an entity to provide information that distinguishes two ways insurers earn profits from insurance contracts: the insurance service result and the financial result. It requires an entity to report as insurance revenue the amount charged for insurance coverage when it is earned, rather than when the entity receives premium. It requires that insurance revenue to exclude the deposits that represent the investment of the policyholder, rather than an amount charged for services. Similarly, it requires the entity to present deposit repayments as settlements of liabilities rather than as insurance expense.

PFRS 17 is effective for annual periods beginning on or after January 1, 2021. Early application is permitted for entities that apply PFRS 9, *Financial Instruments* and PFRS 15, *Revenue from Contracts with Customers* on or before the date of initial application of PFRS 17.

An entity shall apply PFRS 17 retrospectively unless impracticable, except that an entity is not required to present the quantitative information required by paragraph 28(f) of PAS 8, *Accounting Policies, Changes in Accounting Estimates and Errors* and an entity shall not apply the option in paragraph B115 for periods before the date of initial application of PFRS 17. If, and only if, it is impracticable, an entity shall apply either the modified retrospective approach or the fair value approach.

Amendments to PFRS 3, Definition of a Business

The amendments clarify that to be considered a business, an acquired set of activities and assets must include, at a minimum, an input and a substantive process that together significantly contribute to the ability to create outputs. It narrows the definitions of a business and of outputs by focusing on goods and services provided to customers and by removing reference to an ability to reduce costs. It adds guidance and illustrative examples to help entities assess whether a substantive process has been acquired. It removes the assessment of whether market participants are capable of replacing any missing inputs or processes and continuing to produce outputs. It adds an optional concentration test that permits a simplified assessment of whether an acquired set of activities and assets is not a business.

The amendments are effective beginning on or after January 1, 2020. Earlier application is permitted.

Amendments to PAS 1 and PAS 8. Definition of Material

The definition of material has been amended as follows: information is material if omitting, misstating or obscuring it could reasonably be expected to influence decisions that the primary users of general purpose financial statements make on the basis of those financial statements, which provide financial information about a specific reporting entity.

The amendments are effective for annual periods beginning on or after January 1, 2020. Earlier application is permitted.

2.02.02 Deferred

 Amendments to PFRS 10 and PAS 28, Sale or Contribution of Assets between an Investor and its Associate or Joint Venture

The amendments clarify the treatment of the sale or contribution of assets between an investor and its associate and joint venture. This requires an investor in its financial statements to recognize in full the gains and losses arising from the sale or contribution of assets that constitute a business while recognize partial gains and losses if the assets do not constitute a business (i.e. up to the extent only of unrelated investor share).

On January 13, 2016, the FRSC decided to postpone the original effective date of January 1, 2016 of the said amendments until the IASB has completed its broader review of the research project on equity accounting that may result in the simplification of accounting for such transactions and of other aspects of accounting for associates and joint ventures.

3. BASIS FOR THE PREPARATION AND PRESENTATION OF SEPARATE FINANCIAL STATEMENTS

3.01 Statement of Compliance

The separate financial statements have been prepared in conformity with PFRS and are under the historical cost convention, except for certain financial instruments that are carried at amortized cost.

3.02 Functional and Presentation Currency

Items included in the separate financial statements of the Company are measured using Philippine Peso (P), the currency of the primary economic environment in which the Company operates (the "functional currency").

The Company presents its separate financial statements using its functional currency.

3.03 Basis of Preparation

The reporting period of the separate financial statements of the Company and its subsidiary is December 31. These separate financial statements are based from the Company's own transactions, exclusive of transactions of the Company's subsidiary. The Company does not prepare consolidated financial statements since acquisition date of its subsidiary.

3.04 Current and Non-current Presentation

The Company classifies an asset as current when:

- It expects to realize the asset, or intends to sell or consume it, in its normal operating cycle;
- It holds the asset primarily for the purpose of trading;
- It expects to realize the asset within twelve (12) months after the reporting period;
 or
- The asset is cash or cash equivalent unless the asset is restricted from being exchanged or used to settle a liability for at least twelve (12) months after the reporting period.

The Company classifies all other assets as non-current.

The Company classifies a liability as current when:

- · It expects to settle the liability in its normal operating cycle;
- · It holds the liability primarily for the purpose of trading;
- The liability is due to be settled within twelve (12) months after the reporting period; or
- It does not have an unconditional right to defer settlement of the liability for at least twelve (12) months after the reporting period.

The Company classifies all other liabilities as non-current.

Deferred tax assets and liabilities are classified as non-current assets and liabilities, respectively.

4. SIGNIFICANT ACCOUNTING POLICIES

Principal accounting and financial reporting policies applied by the Company in the preparation of its separate financial statements are enumerated below and are consistently applied to all the years presented, unless otherwise stated.

4.01 Fair Value Measurement

Fair value is the price that would be received to sell an asset or paid to transfer a liability in an orderly transaction between market participants at the measurement date.

When measuring fair value the Company takes into consideration the characteristics of the asset or liability if market participants would take those characteristics into account when pricing the asset or liability at the measurement date.

A fair value measurement assumes that the transaction to sell the asset or liability is exchanged in an orderly transaction between market participants to sell the asset or transfer the liability at the measurement date under current market conditions.

In addition, it assumes that the transaction takes place either: (a) in the principal market; or (b) in the absence of a principal market, in the most advantageous market.

The Company considers the fair value of an asset or a liability using the assumptions that market participants would use when pricing the asset or liability, assuming that market participants act in their economic best interest.

The Company uses valuation techniques that are appropriate in the circumstances and for which sufficient date are available to measure fair value, maximizing the use of relevant observable inputs and minimizing the use of unobservable inputs.

The fair value hierarchy gives the highest priority to quoted prices (unadjusted) in active markets for identical assets or liabilities and the lowest priority to unobservable inputs.

- Level 1 inputs are quoted prices (unadjusted) in active markets for identical assets or liabilities that the entity can access at the measurement date.
- Level 2 inputs are inputs other than quoted prices included within Level 1 that
 are observable for the asset or liability, either directly or indirectly.
- Level 3 inputs are unobservable inputs for the asset or liability.

4.02 Input VAT

Input VAT is recognized when the Company purchases vatable goods and services. This is initially recorded as an asset and measured at 12% of the cost of goods purchased or services availed. The policy of the Company is to offset the input VAT against its output VAT at the end of the year.

4.03 Investment in a Subsidiary

A subsidiary is an entity, including an unincorporated entity such as a partnership, that is controlled by another entity known as parent. Control is the exposure or rights, to variable returns from the involvement with an investee and the ability to affect those return through its power over an investee.

Investment in a subsidiary is accounted under the cost method. Under the cost method, the Company recognizes as income the dividends received that are distributed from net accumulated earnings of the investee since the date of acquisition by the investor. Dividends received that are in excess of the earnings subsequent to the date of acquisition are not income and therefore considered as return or reduction of investment.

If the Company losses control of a subsidiary, the Company recognizes any investment retained in the former subsidiary at its fair value at the date when control is lost or recognizes any resulting difference as a gain or loss in profit or loss attributable to the Company.

4.04 Impairment of Assets

At each reporting date, the Company assesses whether there is any indication that any assets may have suffered an impairment loss. If any such indication exists, the recoverable amount of the asset is estimated in order to determine the extent of the impairment loss, if any. Where it is not possible to estimate the recoverable amount of an individual asset, the Company estimates the recoverable amount of the cash-generating unit to which the asset belongs. When a reasonable and consistent basis of allocation can be identified, assets are also allocated to individual cash-generating units, or otherwise they are allocated to the smallest group of cash-generating units for which a reasonable and consistent allocation basis can be identified.

Recoverable amount is the higher of fair value less costs to sell and the value in use. In assessing the value in use, the estimated future cash flows are discounted to their present value using a pre-tax discount rate that reflects current market assessments of the time value of money and the risks specific to the asset for which the estimates of future cash flows have not been adjusted.

If the recoverable amount of an asset or cash-generating unit is estimated to be less than its carrying amount, the carrying amount of the asset or cash-generating unit is reduced to its recoverable amount. An impairment loss is recognized as an expense.

When an impairment loss subsequently reverses, the carrying amount of the asset or cash-generating unit is increased to the revised estimate of its recoverable amount, but the increased carrying amount does not exceed the carrying amount that would have been determined had no impairment loss been recognized for the asset or cash-generating unit in prior years. A reversal of an impairment loss is recognized as an income.

4.05 Financial Liabilities and Equity Instruments

4.05.01 Financial Liabilities

4.05.01.01 Initial Recognition and Measurement

The Company recognizes a financial liability in its separate statements of financial position when, and only when, the Company becomes party to the contractual provisions of the instrument.

At initial recognition, the Company measures a financial liability at its fair value minus, in the case of financial liability not at fair value through profit or loss, transaction costs that are directly attributable to the acquisition or issue of the liability.

4.05.01.02 Classification

The Company classifies all financial liabilities as subsequently measured at amortized cost, except for:

- financial liabilities at fair value through profit or loss;
- financial liabilities that arise when a transfer of a financial asset does not qualify for derecognition or when the continuing involvement approach applies;
- · financial guarantee contracts;
- · commitments to provide a loan at a below-market interest rate; and
- contingent consideration recognized by an acquirer in a business combination.

The Company's financial liabilities measured at amortized cost include accrued professional fee and due to a related party.

4.05.01.03 Derecognition

The Company removes a financial liability (or part of a financial liability) from its separate statements of financial position when, and only when, it is extinguished (i.e. when the obligation in the contract is discharged or cancelled or expires).

The difference between the carrying amount of a financial liability (or part of a financial liability) extinguished or transferred to another party and the consideration paid, including any non-cash assets transferred or liabilities assumed, is recognized in profit or loss.

4.05.02 Equity Instruments

An equity instrument is any contract that evidences a residual interest in the assets of the Company after deducting all of its liabilities. Equity instruments issued by the Company are recognized at the proceeds received, net of direct issue costs.

Ordinary shares are classified as equity.

4.06 Provisions

Provisions are recognized when the Company has a present obligation, whether legal or constructive, as a result of a past event, it is probable that the Company will be required to settle the obligation, and a reliable estimate can be made of the amount of the obligation.

The amount recognized as a provision is the best estimate of the consideration required to settle the present obligation at the end of the reporting period, taking into account the risks and uncertainties surrounding the obligation. Where a provision is measured using the cash flows estimated to settle the present obligation, its carrying amount is the present value of those cash flows.

When some or all of the economic benefits required to settle a provision are expected to be recovered from a third party, a receivable is recognized as an asset if it is virtually certain that reimbursement will be received and the amount of the receivable can be measured reliably.

Provisions are reviewed at each reporting date and adjusted to reflect the current best estimate.

4.07 Employee Benefits

4.07.01 Short-term Benefits

The Company recognizes a liability net of amounts already paid and an expense for services rendered by employees during the accounting period. Said benefits are measured at the undiscounted amount expected to be paid in exchange for services rendered. The Company has no employees in both years. Short-term benefits that maybe given by the Company to its future employees include salaries and wages, social security contributions, short-term compensated absences and non-monetary benefits.

4.08 Expense Recognition

Expense encompasses losses as well as those expenses that arise in the course of the ordinary activities of the Company.

The Company recognizes expenses in the separate statements of comprehensive income when a decrease in future economic benefits related to a decrease in an asset or an increase of a liability has arisen that can be measured reliably.

4.09 Related Parties and Related Party Transactions

A related party is a person or entity that is related to the Company that is preparing its financial statements. A person or a close member of that person's family is related to the Company if that person has control or joint control over the Company, has significant influence over the Company, or is a member of the key management personnel of the Company or of a parent of the Company.

An entity is related to the Company if any of the following conditions applies:

- The entity and the Company are members of the same group (which means that each parent, subsidiary and fellow subsidiary is related to the others).
- One entity is an associate or joint venture of the other entity (or an associate or joint venture of a member of a group of which the other entity is a member).
- · Both entities are joint ventures of the same third party.
- One entity is a joint venture of a third entity and the other entity is an associate of the third entity.
- The entity is a post-employment benefit plan for the benefit of employees of either the Company or an entity related to the Company. If the Company is itself such a plan, the sponsoring employers are also related to the Company.
- The entity is controlled or jointly controlled by a person identified above.
- A person identified above has significant influence over the entity or is a member of the key management personnel of the entity (or of an entity).
- Management entity providing key management personnel services to a reporting entity.

Close members of the family of a person are those family members, who may be expected to influence, or be influenced by, that person in their dealings with the Company and include that person's children and spouse or domestic partner; children of that person's spouse or domestic partner; and dependents of that person or that person's spouse or domestic partner.

A related party transaction is a transfer of resources, services or obligations between related parties, regardless of whether a price is charged.

4.10 Taxation

Income tax expense represents the sum of the current and deferred taxes.

4.10.01 Current Tax

Current tax is based on taxable profit for the year. Taxable profit differs from profit as reported in the separate statements of comprehensive income because of items of income or expense that are taxable or deductible in other years and items that are never taxable or deductible.

The Company's liability for current tax is calculated using tax rates that have been enacted or substantively enacted by the end of the reporting period.

4.10.02 Deferred Tax

Deferred tax is recognized on temporary differences between the carrying amounts of assets and liabilities in the financial statements and the corresponding tax bases used in the computation of taxable profit. Deferred tax liabilities are generally recognized for all taxable temporary differences. Deferred tax assets are generally recognized for all deductible temporary differences, carry forward of unused tax credits from excess Minimum Corporate Income Tax (MCIT) over Regular Corporate Income Tax (RCIT) and unused Net Operating Loss Carryover (NOLCO), to the extent that it is probable that taxable profits will be available against which those deductible temporary differences and carry forward of unused MCIT and unused NOLCO can be utilized. Deferred income tax, however, is not recognized when it arises from the initial recognition of an asset or liability in a transaction that is not a business combination and, at the time of the transaction that affects neither the accounting profit nor taxable profit or loss.

Deferred tax liabilities are recognized for taxable temporary differences. Deferred tax assets arising from deductible temporary differences are only recognized to the extent that it is probable that there will be sufficient taxable profits against which to utilize the benefits of the temporary differences and they are expected to reverse in the foreseeable future.

The carrying amount of deferred tax assets is reviewed at the end of each reporting period and reduced to the extent that it is no longer probable that sufficient taxable profits will be available to allow all or part of the asset to be recovered.

Deferred tax assets and liabilities are measured at the tax rates that are expected to apply in the period in which the liability is settled or the asset realized, based on tax rates and tax laws that have been enacted or substantively enacted by the end of the reporting period. The measurement of deferred tax liabilities and assets reflects the tax consequences that would follow from the manner in which the Company expects, at the end of the reporting period, to recover or settle the carrying amount of its assets and liabilities.

Deferred tax assets and liabilities are offset when there is a legally enforceable right to set off current tax assets against current tax liabilities and when they relate to income taxes levied by the same taxation authority and the Company intends to settle its current tax assets and liabilities on a net basis.

4.10.03 Current and Deferred Tax for the Period

Current and deferred tax are recognized as an expense or an income in profit or loss, except when they relate to items that are recognized outside profit or loss, whether in other comprehensive income or directly in equity, in which case the tax is also recognized outside profit or loss.

4.11 Events after the Reporting Period

The Company identifies subsequent events as events that occurred after the reporting period but before the date when the separate financial statements were authorized for issue. Any subsequent events that provide additional information about the Company's position at the reporting period, adjusting events, are reflected in the separate financial statements, while subsequent events that do not require adjustments, non-adjusting events, are disclosed in the notes to separate financial statements when material.

5. CRITICAL ACCOUNTING JUDGMENTS AND KEY SOURCES OF ESTIMATION UNCERTAINTIES

In the application of the Company's accounting policies, which are disclosed in Note 4, Management is required to make judgments, estimates and assumptions about the carrying amounts of assets and liabilities that are not readily apparent from other sources. The estimates and the associated assumptions are based on historical experience and other factors that are considered to be relevant. Actual results may differ from these estimates.

The estimates and the underlying assumptions are reviewed on an ongoing basis. Revisions to accounting estimates are recognized in the period in which the estimate is revised if the revision affects only that period or in the period of the revision and future periods if the revision affects both current and future periods.

5.01 Critical Judgments in Applying Accounting Policy

The following are the critical judgments, apart from those involving estimations that Management has made in the process of applying the Company's accounting policies and that have the most significant effect on the amounts recognized in separate financial statements.

5.01.01 Assessment of Going Concern

When preparing separate financial statements, Management shall make an assessment of the Company's ability to continue as a going concern. The Company shall prepare separate financial statements on a going concern basis unless Management either intends to liquidate the entity or to cease service, or has no realistic alternative but to do so. When Management is aware in making its assessment of material uncertainties related to events or conditions that may cast significant doubt upon the Company's ability to continue as a going concern, the Company shall disclose those uncertainties. In assessing whether the going concern assumption is appropriate, Management takes into account all available information about the future, which is at least, but is not limited to, twelve (12) months from the end of the reporting period. The degree of consideration depends on the facts in each case. Management may need to consider a wide range of factors relating to current and expected profitability, debt repayment schedules and potential sources of replacement financing before it can satisfy itself that the going concern basis is appropriate.

The Company incurred deficits amounting to P672,835 and P642,435 as of December 31, 2019 and 2018, respectively. Accordingly, the Company has capital deficiency amounting to P47,835 and P17,435, respectively. These conditions indicate the existence of uncertainties, which may affect the Company's ability to continue as a going concern. However, due to the continued support of the stockholders, the Company will eventually start its commercial operations and recover its losses; thus, the separate financial statements have been prepared on the assumption that the Company will continue as a going concern.

5.01.02 Assessment of Control

The Company determines whether an entity qualifies as a subsidiary when it has control over an entity. The Company controls an entity when it has the three (3) elements of control as disclosed in Note 4. In making its judgments, the Company considers all facts and circumstances when assessing control over an investee. A reassessment of control is conducted when there are changes to one or more of the three elements of control. Any changes from at least one of the elements would result to lose or gain of control over an entity.

The Company having eighty-five percent (85%) ownership and voting interest over Da Vinci Capital Holdings, Inc. assessed that it has control over its subsidiary since it has power over the subsidiary, exposure or rights to variable returns from its involvement and ability to use its power to affect the component of its returns. In both years, the carrying amount of investment in a subsidiary amounted to P292,502,600, as disclosed in Note 8.

5.02 Key Sources of Estimation Uncertainties

The following are the key assumptions concerning the future, and other key sources of estimation uncertainties at the end of the reporting period that have a significant risk of causing a material adjustment to the carrying amounts of assets and liabilities within the next financial year.

5.02.01 Impairment of Non-financial Assets

The Company performs an impairment review when certain impairment indicators are present. Determining the fair value of input VAT and investment in a subsidiary, which requires the determination of future cash flows expected to be generated from the continued use and ultimate disposition of such assets, requires the Company to make estimates and assumptions that can materially affect the separate financial statements. Any resulting impairment loss could have a material adverse impact on the financial condition and results of operations.

The preparation of the estimated future cash flows involves significant judgment and estimations. While the Company believes that its assumptions are appropriate and reasonable, significant changes in the assumptions may materially affect the assessment of recoverable values and may lead to future additional impairment charges under PFRS.

In both years, Management believed that there is no indication of impairment in its input VAT and investment in a subsidiary. As of December 31, 2019 and 2018, the aggregate carrying amounts of the aforementioned assets amounted to P292,564,773 and P292,561,185, respectively, as disclosed in Notes 7 and 8.

5.02.02 Non-recognition of Deferred Tax Asset

The Company reviews the carrying amount at each reporting date and reduces deferred tax asset to the extent that it is no longer probable that sufficient taxable profit will be available to allow all or part of its deferred tax asset to be utilized prior to expiration.

As of December 31, 2019 and 2018, Management believed that the Company would not be able to generate future taxable profit that would allow its deferred tax asset to be fully utilized prior to its expiration; thus, the Company did not recognize deferred tax asset amounting to P24,255 and P21,495, respectively, as disclosed in Note 13.

6. CASH

For the purpose of the separate statements of cash flows, cash pertains only to cash on hand amounting to P5,000 in both years.

7. INPUT VAT

The Company's input VAT from professional fee amounted to P62,173 and P58,585 as of December 31, 2019 and 2018, respectively.

8. INVESTMENT IN A SUBSIDIARY

Details of the Company's investment in a subsidiary accounted under cost method are as follows:

	Principal	Place of Incorporation and	Proportion of Ownershi and Voting Interest			
Name of Subsidiary	Activity	Operations	2019	2018		
Da Vinci Capital Holdings, Inc.	Holding Company	Philippines	85%	85%		

In January 2013, the Company's Board of Directors approved the acquisition of 85% ownership interest in Da Vinci Capital Holdings, Inc. for a consideration of P292,502,600.

In both years, the investment in a subsidiary amounted to P292,502,600.

The Company determined that there is no indication that impairment has occurred on its investment in a subsidiary in 2019 and 2018.

9. ACCRUED PROFESSIONAL FEE

As of December 31, 2019 and 2018, accrued professional fee which pertains to audit fee amounted to P86,388 and P52,900, respectively.

10. RELATED PARTY TRANSACTIONS

The nature of the relationship of the Company and its related parties are disclosed below:

Related Parties	Nature of Relationship						
Da Vinci Capital Holdings, Inc.	Subsidiary						
Stockholders	Key management personnel						

Balances and transactions between the Company and its related parties are disclosed below:

10.01 Due to a Related Party

Balances of due to a related party shown in the separate statements of financial position is summarized below:

10.01.01 Key Management Personnel

Transaction with key management personnel is detailed as follows:

		Decem	ber	31, 2019	December 31, 2018							
		Amount/ Volume		Outstanding Balance		Amount/ Volume	Outstanding Balance					
Stockholders Advances	₽	500	Þ	292,531,220	₽	500 P	292,530,720					

Advances pertain to amount owed to stockholders received for the acquisition of investment in a subsidiary of the Company. The amount is unsecured, non-interest bearing, payable on demand and will be settled in cash. No guarantees have been given for these advances.

10.02 Remuneration of Key Management Personnel

There were no remuneration for the directors and other members of key management personnel in both years.

11. CAPITAL STOCK

The movements of the Company's capital stock are shown below:

		2019		2	018
	Shares		Amount	Shares	Amount
Authorized:					
P100 par value per share	100,000	Þ.	10,000,000	100,000	P10,000,000
Issued and outstanding: P100 par value per share					
Subscribed Less: Subscription	25,000		2,500,000	25,000	2,500,000
receivable	18,750		1,875,000	18,750	1,875,000
Balance, December 31	6,250	₽	625,000	6,250	P 625,000

Ordinary shares carry one (1) vote per share and a right to dividends.

12. INCOME TAXES

12.01 Income Tax Recognized in Profit or Loss

A numerical reconciliation between tax benefit and the product of accounting loss multiplied by the tax rate in 2019 and 2018 is as follows:

		2019	2018
Accounting loss	P	30,400 ₽	(29,250)
Tax benefit at 30%		9,120	(8,775)
Tax effect of: Non-recognition of DTA from NOLCO		(9,120)	8,775
	P	- P	-

Details of NOLCO are as follows:

Year Incurred		Amount		Applied Previous Year		Applied Current Year	Expired			Unapplied	Expiry Date	
2016	₽	21,200	P	-	₽	-	₽	21,200	₽	+	2019	
2017		21,200				72		_		21,200	2020	
2018		29,250		-		-		-		29,250	2021	
2019		30,400				-				30,400	2022	
	P	102,050	P	-	Þ		P	21,200	₽	80,850		

In 2019 and 2018, the Company did not recognize NOLCO amounting to P30,400 and P29,250, respectively.

13. DEFERRED TAX ASSET

As of December 31, 2019 and 2018, Management believed that the Company would not be able to generate future taxable profit that would allow its deferred tax asset to be fully utilized prior to its expiration; thus, the Company did not recognize deferred tax asset amounting to P24,255 and P21,495, respectively.

14. FAIR VALUE MEASUREMENTS

14.01 Fair Value of Financial Asset and Liabilities

The carrying amounts and estimated fair values of the Company's financial asset and financial liabilities as of December 31, 2019 and 2018 are presented below:

		20	19		2018					
		Carrying Amount	Fair Value	Carrying Amount		Fair Value				
Financial Asset:										
Cash	₽	5,000	P 5,000	₽ 5,000	₽	5,000				
Financial Liabilities:										
Accrued professional fee		86,388	86,388	52,900		52,900				
Due to a related party		292,531,220	292,531,220	292,530,720	2	292,530,720				
	₽	292,617,608	P 292,617,608	₽ 292,583,620	₽2	92,583,620				

The carrying amounts of cash, accrued professional fee and due to a related party approximate their fair values due to either the demand feature or relatively short-term nature.

15. FINANCIAL RISK MANAGEMENT OBJECTIVES, POLICIES AND PROCEDURES

The Management coordinates access to domestic markets, monitors and manages the financial risk relating to the operations of the Company through internal risk reports which analyze exposures by degree and magnitude of risks. This risk pertains to liquidity risk.

The Company seeks to minimize the effects of this risk through appropriate and dedicated investment planning aimed to reduce risk exposure. These parameters include monitoring cash flows and investigation of counterparty's credit quality. Compliance with policies and exposure limits is reviewed by the Treasury on a continuous basis.

The Treasury reports quarterly and monitors risks and policies implemented to mitigate risk exposures.

15.01 Liquidity Risk Management

Ultimate responsibility for liquidity risk management rests with the Board of Directors, which has established an appropriate liquidity risk management framework for the management of the Company's short, medium and long-term funding and liquidity management requirements. The Company manages liquidity risk by maintaining adequate reserves, by continuously monitoring forecast and actual cash flows, and by matching the maturity profiles of financial assets and liabilities.

The following tables detail the Company's remaining contractual maturity for its non-derivative financial liabilities with agreed repayment periods. The tables have been drawn up based on the undiscounted cash flows of financial liabilities based on the earliest date on which the Company can be required to pay. The tables include both interest and principal cash flows. To the extent that interest flows are floating rate, the undiscounted amount is derived from interest rate curves at the end of the reporting period. The contractual maturity is based on the earliest date on which the Company may be required to pay.

n' s'	Weighted Average Effective Interest Rate	Within 1 Year/ On Demand			
December 31, 2019 Accrued professional fee Due to a related party		₽	86,388 292,531,220		
		P	292,617,608		
December 31, 2018					
Accrued professional fee		₽	52,900		
Due to a related party			292,530,720		
		₽	292,583,620		

16. CAPITAL MANAGEMENT OBJECTIVES, POLICIES AND PROCEDURES

The Company manages its capital to ensure that the Company will be able to continue as going concern while maximizing the return to stakeholders through the optimization of the debt and equity balance. The Company's overall strategy remains unchanged from 2018.

The capital structure of the Company consists of capital stock and deficit

Pursuant to Section 42 of the Revised Corporation Code of the Philippines, stock corporations are prohibited from retaining surplus plus profits in excess of one hundred percent (100%) of their paid-in capital stock, except: 1) when justified by definite corporate expansion projects or programs approved by the board of directors; or 2) when the corporation is prohibited under any loan agreement with any financial institution or creditor, whether local or foreign, from declaring dividends without its/his consent, and such consent has not yet been secured; or 3) when it can be clearly shown that such retention is necessary under special circumstances obtaining in the corporation, such as when there is a need for special reserve for probable contingencies.

The Company is in compliance with the above requirement, since the Company is still in its pre-operating stage.

Management reviews the capital structure of the Company on an annual basis. As part of this review, Management considers the cost of capital and the risks associated with each class of capital.

The capital structure at end of the reporting period was as follows:

		2019	2018
Capital stock	P	625,000 P	625,000
Deficit		(672,835)	(642,435)
	P	(47,835) P	(17,435)

17. RECONCILIATION OF LIABILITIES FROM FINANCING ACTIVITIES

Reconciliation of liabilities from financing activities is as follows:

		2019	2018			
January 1	P	292,530,720	P	292,530,220		
Advances received from a related party		500		500		
December 31	₽	292,531,220	₽	292,530,720		

18. APPROVAL OF SEPARATE FINANCIAL STATEMENTS

These separate financial statements were approved and authorized for issuance by the Board of Directors on June 10, 2020.

19. SUPPLEMENTARY INFORMATION UNDER REVENUE REGULATION NO. 15-2010

The Bureau of Internal Revenue (BIR) released revenue regulation dated November 25, 2010 amending Revenue Regulations No. 21–2002 setting forth additional disclosures on Notes to Separate Financial Statements. Below are the disclosures required by the said Regulation:

19.01 Taxes and Licenses Paid or Accrued

19.01.01 Input VAT

The Company's unclaimed input VAT during the year amounted to P62,173.

19.01.02 Taxes and Licenses

The Company's taxes and licenses pertain to the registration fee amounting to P500 during the year.

20. SUPPLEMENTARY INFORMATION UNDER REVENUE REGULATION NO. 19-2011

Pursuant to Section 244 in relation to Section 6(H) of the National Internal Revenue Code of 1997 (Tax Code), as amended, these Regulations are prescribed to revise BIR Form 1702 setting forth the following schedules. Below is a disclosure required by the said regulation:

20.01 Itemized Deductions

The following is an analysis of the Company's itemized deductions for the taxable year:

Professional fee	P	29,900
Professional fee Faxes and licenses		500
	P	30,400

COVER SHEET

for AUDITED FINANCIAL STATEMENTS

																						31	EC RE	gistra	ation	Numi	Jer		
																			С	S	2	0	1	0	0	1	0	4	2
													Con	npar	ny N	ame													
1	N	v	Ε	s	С	A	Р	Г	1	N	С	0	R	Р	0	R	Α	Т	E	D									
		_	L	L						<u>_</u>				L										느		_	\vdash		L
																													L
								Γ				Γ																	
							F	rinc	ipal	Offi	ce (No.	/Stre	et/E	Barai	ngay	//Cit	y/To	wn)	Pro	vinc	e)							
N	0			9	0	0		R	0	м	U	А	L	D	E	z		S	Т	R	E	Е	Т		Р	Α	С	o	,
м	Α	N	1	L	Α				Г			Г							Γ			Γ				Г			
												\vdash																	
										_														_	느	느	_		
																													L
				Form	Туре							Dep	artme	nt req	uiring	the re	port				S	econd	iary L	icense	. Туре	, If Ap	plicab	le	
			Α	Α	F	s							С	R	м	D								N	Α				
											(COM	DAN	 IV IN	IEOI	DMA	TIO	N											
		c	ompa	ny's E	mail A	ddres	ss								phone			`					M	lobile	Numb	er			
	ln	vesc	ap.inc	orpoi	ated(@yah	00. c c	m					(0	2) 52	4 - 44	51								N	A				
			Al-	of Sto	مادام									امسا	Ma.4:									F :	l Yea				
			NO.	or 5to	CKNO	luers									Meeti h/Day									Mont	h/Day				
				Six	(6)						L		101	h day	of Ju	ıne								ecem	nber 3	11			
										С	ONT	TAC	ΓPE	RSC	N II	NFO	RM/	ATIO	N										
			Mama	of Cor	staat E	00000		T	he de			ontact	perso		<u>ST</u> be				Corp			ımbar	la.			Nob	ile Nu	mhar	
			_	HA D		_		A						N/A							_	umber 445					N/A		
_						· · · ·			-	-	_	_	_	_		_	_			, _			_					_	_
_	_			_	_	_	_								on's /			-		_				_	_			_	_
										N	o. 10)5 1:	ttn P	we.,	East	t Cal	ooca	in Ci	ity										

Note: 1: In case of death, resignation or cessation of office of the officer designated as contact person, such incident shall be reported to the Commission within thirty (30) calendar days from the occurrence thereof with information and complete contact details of the new contact person designated.

^{2:} All Boxes must be properly and completely filled-up. Failure to do so shall cause the delay in updating the corporation's records with the Commission and/ or non-receipt of Notice of Deficiencies. Further, non-receipt of Notice of Deficiencies shall not excuse the corporation from liability for its deficiencies.



INDEPENDENT AUDITORS' REPORT

The Board of Directors and the Stockholders INVESCAP INCORPORATED

No. 900 Romualdez Street

Paco, Manila

Report on the Audit of the Separate Financial Statements

Opinion

We have audited the separate financial statements of INVESCAP INCORPORATED (the "Company"), which comprise the separate statements of financial position as at December 31, 2018 and 2017, and the separate statements of comprehensive income, separate statements of changes in equity and separate statements of cash flows for the years then ended, and notes to the separate financial statements, including a summary of significant accounting policies.

In our opinion, the accompanying separate financial statements present fairly, in all material respects, the separate financial position of the Company as at December 31, 2018 and 2017, and its separate financial performance and its separate cash flows for the years then ended in accordance with Philippine Financial Reporting Standards (PFRSs).

Basis for Opinion

We conducted our audits in accordance with Philippine Standards on Auditing (PSAs). Our responsibilities under those standards are further described in the *Auditor's Responsibilities* for the Audit of the Separate Financial Statements section of our report. We are independent of the Company in accordance with the Code of Ethics for Professional Accountants in the Philippines (Code of Ethics) together with the ethical requirements that are relevant to our audits of the separate financial statements in Philippines, and we have fulfilled our other ethical responsibilities in accordance with these requirements and the Code of Ethics. We believe that the audit evidence we have obtained is sufficient and appropriate to provide a basis for our opinion.

A: 18/F Cityland Condominium 10 Tower 1 156 H.V. dela Costa Street, Ayala North, Makati City, Philippines 1226 **T:** +632 812-1718 to 24

F: +632 813-6539

E: rsbassoc@rsbernaldo.com

W: www.rsbernaldo.com



Responsibilities of Management and Those Charged with Governance for the Separate Financial Statements

Management is responsible for the preparation and fair presentation of the separate financial statements in accordance with PFRS, and for such internal control as Management determines is necessary to enable the preparation of separate financial statements that are free from material misstatement, whether due to fraud or error.

In preparing the separate financial statements, Management is responsible for assessing the Company's ability to continue as a going concern, disclosing, as applicable, matters related to going concern and using the going concern basis of accounting unless Management either intends to liquidate the Company or to cease operations, or has no realistic alternative but to do so.

Those charged with governance are responsible for overseeing the Company's financial reporting process.

Auditors' Responsibilities for the Audits of the Separate Financial Statements

Our objectives are to obtain reasonable assurance about whether the separate financial statements as a whole are free from material misstatement, whether due to fraud or error, and to issue an auditors' report that includes our opinion. Reasonable assurance is a high level of assurance, but is not a guarantee that an audit conducted in accordance with PSAs will always detect a material misstatement when it exists. Misstatements can arise from fraud or error and are considered material if, individually or in the aggregate, they could reasonably be expected to influence the economic decisions of users taken on the basis of these separate financial statements.

As part of an audit in accordance with PSAs, we exercise professional judgment and maintain professional skepticism throughout the audits. We also:

- Identify and assess the risks of material misstatement of the separate financial statements, whether due to fraud or error, design and perform audit procedures responsive to those risks, and obtain audit evidence that is sufficient and appropriate to provide a basis for our opinion. The risk of not detecting a material misstatement resulting from fraud is higher than for one resulting from error, as fraud may involve collusion, forgery, intentional omissions, misrepresentations, or the override of internal control.
- Obtain an understanding of internal control relevant to the audits in order to design audit procedures that are appropriate in the circumstances, but not for the purpose of expressing an opinion on the effectiveness of the Company's internal control.
- Evaluate the appropriateness of accounting policies used and the reasonableness of accounting estimates and related disclosures made by Management.

- Conclude on the appropriateness of Management's use of the going concern basis of accounting and, based on the audit evidence obtained, whether a material uncertainty exists related to events or conditions that may cast significant doubt on the Company's ability to continue as a going concern. If we conclude that a material uncertainty exists, we are required to draw attention in our auditors' report to the related disclosures in the separate financial statements or, if such disclosures are inadequate, to modify our opinion. Our conclusions are based on the audit evidence obtained up to the date of our auditors' report. However, future events or conditions may cause the Company to cease to continue as a going concern.
- Evaluate the overall presentation, structure and content of the financial statements, including the disclosures, and whether the financial statements represent the underlying transactions and events in a manner that achieves fair presentation.

We communicate with those charged with governance regarding, among other matters, the planned scope and timing of the audit and significant audit findings, including any significant deficiencies in internal control that we identify during our audits.

Report on Other Legal and Regulatory Requirements

Our audits were conducted for the purpose of forming an opinion on the basic separate financial statements taken as a whole. The supplementary information required under Revenue Regulations 15-2010 and 19-2011 in Notes 20 and 21, respectively, to the separate financial statements, is presented for purposes of filing with Bureau of Internal Revenue and is not a required part of the basic separate financial statements. Such information is the responsibility of the Management of INVESCAP INCORPORATED. The information has been subjected to the auditing procedures applied in our audits of the basic separate financial statements. In our opinion, the information is fairly stated in all material respects in relation to the basic separate financial statements taken as a whole.

R.S. BERNALDO & ASSOCIATES

BOA/PRC No. 0300 Valid until October 10, 2021 SEC Group A Accredited Accreditation No. 0153-FR-3 Valid until September 6, 2020 **BSP** Group B Accredited Valid until 2018 audit period CDA CEA No. 0013-AF Valid until December 12, 2019 CEZA Accredited

Valid until September 10, 2020

GLENN J. MAGCALING Partner

CPA Certificate No. 98624

SEC Group B Accredited Acceditation No. 1691-A

Valid until July 11, 2021

BIR Accreditation No. 08-007130-001-2018

Valid from February 12, 2018 until February 11, 2021

Tax Identification No. 198-646-943

PTR No. 7341834

Issued on January 8, 2019 at Makati City

September 2, 2019



INVESCAP INCORPORATED

900 Romualdez Street, Paco Manila

STATEMENT OF MANAGEMENT'S RESPONSIBILITY FOR FINANCIAL STATEMENTS

The Management of **INVESCAP INCORPORATED** is responsible for the preparation and fair presentation of the financial statements, for the years ended December 31, 2018 and 2017, in accordance with the Philippine Financial Reporting Standards, and for such internal control as Management determines is necessary to enable the preparation of financial statements that are free from material misstatement, whether due to fraud or error.

In preparing the financial statements, Management is responsible for assessing the Company's ability to continue as going concern, disclosing, as applicable matters related to going concern and using the going concern basis of accounting unless Management intends to liquidate the company or to cease operations, or has no realistic alternative but to do so.

The Board of Directors is responsible for overseeing the Company's financial reporting process.

The Board of Directors reviews and approves the financial statements, and submits the same to the stockholders


R.S. Bernaldo & Associates, the independent auditor appointed by the stockholders, has audited the financial statements of the company in accordance with Philippine Standards on Auditing, and in its report to the stockholders, has expressed its opinion on the fairness of presentation upon completion of such audit.

LUCIO L. CO
Chairman of the Board and President

MA. EDITHA D. ALCANTARA

Treasurer

Signed this 2nd day of September 2019.




INVESCAP INCORPORATED SEPARATE STATEMENTS OF FINANCIAL POSITION

December 31, 2018 and 2017

(In Philippine Peso)



	NOTES	2018	2017
ASSETS			
Current Assets			
Cash	6	5,000	5,000
Input VAT	7	58,585	55,135
		63,585	60,135
Non-current Asset			
Investment in a subsidiary	8	292,502,600	292,502,600
TOTAL ASSETS		292,566,185	292,562, 7 35
Current Liabilities Accrued professional fee Due to a related party	9 10	52,900 292,530,720	20,700 292,530,220
TOTAL LIABILITIES	10	292,583,620	292,530,220
STOCKHOLDERS' EQUITY		,,	
	11	625,000	625,000
Capital Stock			020,000
Capital Stock Deficit		(642,435)	(613,185)
		(642,435) (17,435)	·




INVESCAP INCORPORATED SEPARATE STATEMENTS OF COMPREHENSIVE INCOME

For the Years Ended December 31, 2018 and 2017

(In Philippine Peso)

	NOTE	2018	2017
PRE-OPERATING EXPENSES			
Professional fee		25,000	18,000
Taxes and licenses		500	500
Others		3,750	2,700
LOSS BEFORE TAX		29,250	21,200
INCOME TAX EXPENSE	12	-	25,349
LOSS		29,250	46,549



INVESCAP INCORPORATED SEPARATE STATEMENTS OF CHANGES IN EQUITY

For the Years Ended December 31, 2018 and 2017 (In Philippine Peso)

	Note	Capital Stock	Deficit	Total
Balance, January 1, 2017	11	625,000	(566,636)	58,364
Loss			(46,549)	(46,549)
Balance, December 31, 2017	11	625,000	(613,185)	11,815
Loss			(29,250)	(29, 250)
Balance, December 31, 2018	11	625,000	(642,435)	(17,435)

INVESCAP INCORPORATED SEPARATE STATEMENTS OF CASH FLOWS

For the Years Ended December 31, 2018 and 2017 (In Philippine Peso)

	NOTE	2018	2017
CASH FLOWS FROM OPERATING ACTIVITIES			
Loss before tax		(29,250)	(21,200)
Increase in input VAT		(3,450)	(2,484)
Increase (Decrease) in accrued professional fee		32,200	(52,100)
Net cash used in operating activities		(500)	(75,784)
CASH FLOWS FROM FINANCING ACTIVITIES			
Advances obtained from a related party	10	500	75,284
Repayments made to a related party	10		(619,500)
Net cash from (used in) financing activities		500	(544,216)
NET DECREASE IN CASH			(620,000)
CASH AT BEGINNING OF YEAR		5,000	625,000
CASH AT END OF YEAR		5,000	5,000

INVESCAP INCORPORATED NOTES TO SEPARATE FINANCIAL STATEMENTS

December 31, 2018 and 2017

1. CORPORATE INFORMATION AND STATUS OF OPERATIONS

Invescap Incorporated (the "Company") was incorporated and registered with the Philippine Securities and Exchange Commission (SEC) per SEC Registration No. CS201001042 on January 28, 2010. The Company was registered with the Bureau of Internal Revenue (BIR) per Tax Identification No. 007-584-121-000. The Company is primarily engaged to manage, develop, acquire, sell or operate business related to real estate or any similar property holdings, except dealer and broker of securities.

The Company is owned by Filipino individuals.

As of December 31, 2018, the Company has not yet started its operations.

The Company's registered office address is located at No. 900, Romualdez Street, Paco, Manila.

2. ADOPTION OF NEW AND REVISED ACCOUNTING STANDARDS

The Philippine Financial Reporting Standards Council (FRSC) approved the issuance of new and revised Philippine Financial Reporting Standards (PFRS). The term "PFRS" in general includes all applicable PFRS, Philippine Accounting Standards (PAS), and Interpretations issued by the Philippine Interpretations Committee (PIC), Standing Interpretations Committee (SIC) and International Financial Reporting Interpretations Committee (IFRIC) which have been approved by the FRSC and adopted by SEC.

These new and revised PFRS prescribe new accounting recognition, measurement and disclosure requirements applicable to the Company. When applicable, the adoption of the new standards was made in accordance with their transitional provisions, otherwise the adoption is accounted for as change in accounting policy under PAS 8, Accounting Policies, Changes in Accounting Estimates and Errors.

2.01 New and Revised PFRSs Applied with No Material Effect on the Separate Financial Statements

The following new and revised PFRSs have been adopted in these financial statements. The application of these new and revised PFRSs has not had any material impact on the amounts reported for the current and prior years but may affect the accounting for future transactions or arrangements.

PFRS 9, Financial Instruments (2014)

PFRS 9, amended on July 24, 2014, made limited amendments to the requirements for classification and measurement of financial assets and requirements for impairment.

The amendments introduce a 'fair value through other comprehensive income' measurement category for particular simple debt instruments. Also it introduced impairment requirements relating to the accounting for an entity's expected credit financial assets and commitments to extend losses on These requirements eliminate the threshold that was in PAS 39 for the recognition of credit losses. Under the impairment approach in PFRS 9 it is no longer necessary for a credit event to have occurred before credit losses are recognized. Instead, an entity always accounts for expected credit losses, and changes in those expected credit losses. The amount of expected credit losses is updated at each reporting date to reflect changes in credit risk since initial recognition and, consequently, more timely information is provided about expected credit losses.

PFRS 9 supersedes PFRS 9 (2009), PFRS 9 (2010) and PFRS 9 (2013) and is effective for annual periods beginning on or after January 1, 2018. This is applied retrospectively in accordance with the transition requirements of this standard.

The details of the effect of adoption of PFRS 9 are disclosed in Note 18.

• PFRS 15, Revenue from Contracts with Customers

PFRS 15 issued on May 28, 2016, outlines a single comprehensive model for entities to use in accounting for revenue arising from contracts with customers.

The core principle of the revenue model is that an entity should recognize revenue to depict the transfer of promised goods or services to customers in an amount that reflects the consideration to which the entity expects to be entitled in exchange for those goods or services. To achieve such, an entity should first identify the contract with a customer; secondly, identify the separate performance obligations in the contract; third is to determine the transaction price; then allocate the transaction price to the separate performance obligations in the contract; and lastly, recognize revenue when (or as) the entity satisfies a performance obligation. The proposed standard also includes requirements for accounting for some costs that are related to a contract with customer.

PFRS 15 requires disclosures of the quantitative and qualitative information about contract with customers (e.g. revenue recognized, reconciliation of contract balances, types of goods and services, significant payment terms, timing of satisfying the obligation), performance obligations, assets recognized from the costs to obtain or fulfill a contract with the customers, significant judgments made in applying the requirements, policy decisions made related to time value of money and costs to obtain or fulfill the contract and the information about the methods, inputs and assumptions used to determine the transaction price and allocation of amounts to performance obligations.

PFRS 15 is effective for annual periods beginning on or after January 1, 2018 and is applied retrospectively in accordance with the transition requirements of this standard.

Amendments to PAS 40, Transfers of Investment Property

The amendment states that a property under construction or development that was previously classified as inventory could be transferred to investment property when there was an evident change in use. A change in use occurs when the property meets, or ceases to meet, the definition of investment property.

The amendments are effective for annual periods beginning on or after January 1, 2018. Retrospective application is permitted if that is possible without the use of hindsight.

Amendments to PFRS 15, Clarifications to PFRS 15

The amendments clarify how to identify a performance obligation in a contract, how to determine whether a company is a principal or an agent, and how to determine whether the revenue from granting a license should be recognized at a point in time or over time. In addition to the clarifications, the amendments include two additional reliefs to reduce cost and complexity for a company when it first applies the new Standard.

The amendments are effective for annual periods beginning on or after January 1, 2018.

 Amendments to PFRS 4, Applying PFRS 9, Financial Instruments with PFRS 4, Insurance Contracts

The amendments address concerns about issues arising from implementing PFRS 9, *Financial Instruments*, before the new insurance contracts Standard comes into effect. Two options for entities that issue insurance contracts within the scope of PFRS 4 were provided, an option to reclassify, from profit or loss to other comprehensive income, some of the income or expenses arising from designated financial assets and an optional temporary exemption from applying PFRS 9 for entities whose predominant activity is issuing contracts within the scope of PFRS 4.

An entity would apply the overlay approach retrospectively to qualifying financial assets when it first applies PFRS 9.

An entity would apply the deferral approach for annual periods beginning on or after January 1, 2018. The deferral can only be used for the three years following January 1, 2018.

• Amendments to PFRS 2, Classification and Measurement of Share-based Payment Transactions

The amendments clarify the accounting for the effects of vesting conditions on the measurement of a cash-settled share-based payment transaction; the classification of a share-based payment transaction with net settlement features for withholding tax obligations; and modification to the terms and conditions of share-based payment transactions that will result to change in classification from cash-settled to equity-settled.

The amendments are effective for annual periods beginning on or after January 1, 2018. Retrospective application is permitted if elected for all of the aforementioned amendments and other criteria are met.

Annual Improvements to PFRSs 2014 - 2016 Cycle

Amendment to PFRS 1 - Deletion of short-term exemptions for first-time adopters – Deleted some of the short-term exemptions from PFRSs in Appendix E of PFRS 1 after those short-term exemptions have served their intended purpose.

Amendment to PAS 28 - Measuring an associate or joint venture at fair value - Clarified that an entity has an investment-by-investment choice for measuring investees at fair value in accordance with PAS 28 by a venture capital organization, or a mutual fund, unit trust or similar entities including investment linked insurance funds.

The amendments are effective for annual periods beginning on or after January 1, 2018.

• Philippine Interpretation IFRIC-22, Foreign Currency Transactions and Advance Consideration

This clarifies the accounting for transactions that include the receipt or payment of advance consideration in a foreign currency.

The date of the transaction, for the purpose of determining the exchange rate, is the date of initial recognition of the non-monetary prepayment asset or deferred income liability. If there are multiple payments or receipts in advance, a date of transaction s established for each payment or receipt.

The amendments are effective for annual periods beginning on or after January 1, 2018 and applied retrospectively or prospectively in accordance with the transition requirements of this IFRIC.

2.02 New and Revised PFRSs in Issue but Not Yet Effective

The Company will adopt the following standards and interpretations enumerated below when they become effective. Except as otherwise indicated, the Company does not expect the adoption of these new and amended PFRS, to have significant impact on the financial statements.

2.02.01 Standard Adopted by FRSC and Approved by the Board of Accountancy (BOA)

• PFRS 16, Leases

Introduces a single lessee accounting model and requires a lessee to recognize assets and liabilities for all leases with a term of more than 12 months, unless the underlying asset is of low value. A lessee is required to recognize a right-of-use asset representing its right to use the underlying leased asset and a lease liability representing its obligation to make lease payments.

On the other hand, it substantially carries forward the lessor accounting requirements in PAS 17. Accordingly, a lessor continues to classify its leases as operating leases or finance leases, and to account for those two types of leases differently.

PFRS 16 is effective for annual periods beginning on or after January 1, 2019, however, earlier application is permitted.

Amendments to PAS 28, Long-term Interests in Associates and Joint Ventures

The amendment clarifies that the exclusion of PFRS 9 applies only to interests a company accounts using the equity method. A company applies PFRS 9 to other interests in associates and joint venture, including long-term interests to which the equity method is not applied and that, in substance, form part of the net investment in those associates and joint ventures.

The amendments are effective for annual periods beginning on or after January 1, 2019 and shall be applied retrospectively. Earlier application is permitted.

Amendments to PFRS 9, Prepayment Features with Negative Compensation

This amends the existing requirements in PFRS 9 regarding termination rights in order to allow measurement at amortized cost (or, depending on the business model, at fair value through other comprehensive income) even in the case of negative compensation payments.

The sign of prepayment amount is not relevant (i.e. this is depending on the interest rate prevailing at the time of termination), a payment may also be made in favor of the contracting party effecting the early repayment. The calculation of this compensation payment must be the same for both the case of an early repayment penalty and the case of an early repayment gain.

The amendments are effective for annual periods beginning or after January 1, 2019 and shall be applied retrospectively. Earlier application is permitted.

 Amendments to PFRS 10 and PAS 28, Sale or Contribution of Assets between an Investor and its Associate or Joint Venture

The amendments clarify the treatment of the sale or contribution of assets between an investor and its associate and joint venture. This requires an investor in its financial statements to recognize in full the gains and losses arising from the sale or contribution of assets that constitute a business while recognize partial gains and losses if the assets do not constitute a business (i.e. up to the extent only of unrelated investor share).

On January 13, 2016, the FRSC decided to postpone the original effective date of January 1, 2016 of the said amendments until the IASB has completed its broader review of the research project on equity accounting that may result in the simplification of accounting for such transactions and of other aspects of accounting for associates and joint ventures.

2.02.02 Standard Adopted by FRSC but pending for Approval of the BOA

• PFRS 17, Insurance Contracts

PFRS 17 sets out the requirements that an entity should apply in reporting information about insurance contracts it issues and reinsurance contracts it holds. It requires an entity that issues insurance contracts to report them on the balance sheet as the total of the fulfilment cash flows and the contractual service margin. It requires an entity to provide information that distinguishes two ways insurers earn profits from insurance contracts: the insurance service result and the financial result. It requires an entity to report as insurance revenue the amount charged for insurance coverage when it is earned, rather than when the entity receives premium. It requires that insurance revenue to exclude the deposits that represent the investment of the policyholder, rather than an amount charged for services. Similarly, it requires the entity to present deposit repayments as settlements of liabilities rather than as insurance expense.

PFRS 17 is effective for annual periods beginning on or after January 1, 2021. Early application is permitted for entities that apply PFRS 9 Financial Instruments and PFRS 15 Revenue from Contracts with Customers on or before the date of initial application of PFRS 17.

An entity shall apply PFRS 17 retrospectively unless impracticable, except that an entity is not required to present the quantitative information required by paragraph 28(f) of PAS 8 Accounting Policies, Changes in Accounting Estimates and Errors and an entity shall not apply the option in paragraph B115 for periods before the date of initial application of PFRS 17. If, and only if, it is impracticable, an entity shall apply either the modified retrospective approach or the fair value approach.

Amendments to PFRS 3, Definition of a Business

The amendments clarify that to be considered a business, an acquired set of activities and assets must include, at a minimum, an input and a substantive process that together significantly contribute to the ability to create outputs. It narrows the definitions of a business and of outputs by focusing on goods and services provided to customers and by removing reference to an ability to reduce costs. It adds guidance and illustrative examples to help entities assess whether a substantive process has been acquired. It removes the assessment of whether market participants are capable of replacing any missing inputs or processes and continuing to produce outputs. It adds an optional concentration test that permits a simplified assessment of whether an acquired set of activities and assets is not a business.

The amendments are effective beginning on or after January 1, 2020. Earlier application is permitted.

Amendments to PAS 1 and PAS 8, Definition of Material

The definition of material has been amended as follows: information is material if omitting, misstating or obscuring it could reasonably be expected to influence decisions that the primary users of general purpose financial statements make on the basis of those financial statements, which provide financial information about a specific reporting entity.

The amendments are effective for annual periods beginning on or after January 1, 2020. Earlier application is permitted.

Amendments to PAS 19, Plan Amendment, Curtailment or Settlement

The amendments require that if a plan amendment, curtailment or settlement occurs, the current service cost and the net interest for the period after the remeasurement shall be determined using the assumptions used for the remeasurement. It clarifies the effect of a plan amendment, curtailment or settlement on the requirements regarding asset ceiling.

The amendments are effective for annual periods beginning on or after January 1, 2019. Earlier application is permitted.

Annual Improvements to PFRSs 2015-2017 Cycle

Amendments to PFRS 3 and PFRS 11 - Previously held interest in a joint operation – The amendments to PFRS 3 clarify that when an entity obtains control of a business that is a joint operation, it remeasures previously held interest in that business. The amendments to PFRS 11 clarify that when an entity obtains joint control of a business that is a joint operation, the entity does not remeasure previously held interest in that business.

Amendments to PAS 12 - Income tax consequences of payments on financial instruments classified as equity – The amendments clarify that the requirements in the former paragraph 52B (to recognize the income tax consequences of dividends where the transactions or events that generated distributable profits are recognized) apply to all income tax consequences of dividends by moving the paragraph away from 52A that deals only with situations where there are different tax rates for distributed and undistributed profits.

Amendments to PAS 23 - Borrowing costs eligible for capitalization - The amendments clarify that if any specific borrowing remains outstanding after the related asset is ready for its intended use or sale, that borrowing becomes part of the funds that an entity borrows generally when calculating the capitalization rate on general borrowings.

The amendments are effective beginning on or after January 1, 2019. Earlier application is permitted.

• Philippine Interpretation IFRIC-23, Uncertainty over Income Tax Treatments

It clarifies the accounting for uncertainties in income taxes. An entity is required to use judgment to determine whether each tax treatment should be considered independently or whether some tax treatments should be considered together. The decision should be based on which approach provides better predictions of the resolution of the uncertainty.

An entity is to assume that a taxation authority with the right to examine any amounts reported to it will examine those amounts and will have full knowledge of all relevant information when doing so.

An entity has to consider whether it is probable that the relevant authority will accept each tax treatment, or group of tax treatments, that it used or plans to use in its income tax filing.

The amendments are effective for annual reporting periods beginning on or after January 1, 2019. Earlier application is permitted.

3. BASIS FOR THE PREPARATION AND PRESENTATION OF SEPARATE FINANCIAL STATEMENTS

3.01 Statement of Compliance

The separate financial statements have been prepared in conformity with PFRS and are under the historical cost convention, except for certain financial instruments that are carried at amortized cost.

3.02 Functional and Presentation Currency

Items included in the separate financial statements of the Company are measured using Philippine Peso (P), the currency of the primary economic environment in which the Company operates (the "functional currency").

The Company presents its separate financial statements using its functional currency.

3.03 Basis of Preparation

The reporting period of the separate financial statements of the Company and its subsidiary is December 31. These financial statements are prepared as a separate financial statements only.

3.04 Current and Non-current Presentation

The Company classifies an asset as current when:

- It expects to realize the asset, or intends to sell or consume it, in its normal operating cycle;
- It holds the asset primarily for the purpose of trading;
- It expects to realize the asset within twelve (12) months after the reporting period; or
- The asset is cash or cash equivalent unless the asset is restricted from being exchanged or used to settle a liability for at least twelve (12) months after the reporting period.

The Company classifies all other assets as non-current.

The Company classifies a liability as current when:

- It expects to settle the liability in its normal operating cycle;
- It holds the liability primarily for the purpose of trading;
- The liability is due to be settled within twelve (12) months after the reporting period; or
- It does not have an unconditional right to defer settlement of the liability for at least twelve (12) months after the reporting period.

The Company classifies all other liabilities as non-current.

Deferred tax assets and liabilities are classified as non-current assets and liabilities, respectively.

4. SIGNIFICANT ACCOUNTING POLICIES

Principal accounting and financial reporting policies applied by the Company in the preparation of its separate financial statements are enumerated below and are consistently applied to all the years presented, unless otherwise stated.

4.01 Fair Value Measurement

Fair value is the price that would be received to sell an asset or paid to transfer a liability in an orderly transaction between market participants at the measurement date.

When measuring fair value the Company takes into consideration the characteristics of the asset or liability if market participants would take those characteristics into account when pricing the asset or liability at the measurement date.

A fair value measurement assumes that the transaction to sell the asset or liability is exchanged in an orderly transaction between market participants to sell the asset or transfer the liability at the measurement date under current market conditions. In addition, it assumes that the transaction takes place either: (a) in the principal market; or (b) in the absence of a principal market, in the most advantageous market.

The Company considers the fair value of an asset or a liability using the assumptions that market participants would use when pricing the asset or liability, assuming that market participants act in their economic best interest.

The Company uses valuation techniques that are appropriate in the circumstances and for which sufficient date are available to measure fair value, maximizing the use of relevant observable inputs and minimizing the use of unobservable inputs.

The fair value hierarchy gives the highest priority to quoted prices (unadjusted) in active markets for identical assets or liabilities and the lowest priority to unobservable inputs.

- Level 1 inputs are quoted prices (unadjusted) in active markets for identical assets or liabilities that the entity can access at the measurement date.
- Level 2 inputs are inputs other than quoted prices included within Level 1 that are observable for the asset or liability, either directly or indirectly.
- Level 3 inputs are unobservable inputs for the asset or liability.

4.02 Financial Assets

4.02.01 Initial Recognition and Measurement

The Company recognizes a financial asset in its separate statements of financial position when, and only when, the Company becomes a party to the contractual provisions of the instrument.

Except for trade receivables that do not have a significant financing component, at initial recognition, the Company measures a financial asset at its fair value plus, in the case of financial asset not at fair value through profit or loss, transaction costs that are directly attributable to the acquisition or issue of the financial asset.

At initial recognition, the Company measures trade receivables that do not have a significant financing component at their transaction price.

4.02.02 Classification

Financial Asset at Amortized Cost

A financial asset shall be measured at amortized cost if both of the following conditions are met:

- the financial asset is held within a business model whose objective is to hold financial assets in order to collect contractual cash flows; and
- the contractual terms of the financial asset give rise on specified dates to cash flows that are solely payments of principal and interest on the principal amount outstanding.

The Company's financial assets at amortized cost include cash only.

a) Cash

Cash pertains to cash deposit held at call with bank that is subject to insignificant risk of change in value. This shall be measured at the undiscounted amount of the cash or other consideration expected to be paid or received.

The Company has no financial assets measured either at fair value through profit or loss or other comprehensive income in both years.

4.02.03 Reclassification

When, and only when, the Company changes its business model for managing financial assets it shall reclassify all affected financial assets in accordance with Note 4.02.02. If the Company reclassifies financial assets, it shall apply the reclassification prospectively from the reclassification date. The Company shall not restate any previously recognized gains, losses (including impairment gains or losses) or interest.

4.02.04 Effective Interest Method

Interest revenue is calculated by using the effective interest method. This is calculated by applying the effective interest rate to the gross carrying amount of a financial asset except for: purchased or originated credit-impaired financial assets and financial assets that are not purchased or originated credit-impaired but subsequently have become credit-impaired.

4.02.05 Impairment

The Company measures expected losses of a financial instrument in a way that reflects:

- An unbiased and probability-weighted amount that is determined by evaluating a range of possible outcomes;
- The time value of money; and
- Reasonable and supportable assumption that is available without undue cost or effort at the reporting date about past events, current conditions and forecast of future economic conditions.

The Company adopted the general approach in accounting for impairment.

General Approach

At each reporting date, the Company measures the loss allowance for a financial asset at an amount equal to the lifetime expected credit losses if the credit risk on that financial asset has increased significantly since initial recognition. However, if the credit risk has not increased significantly, the Company measures the loss allowance equal to 12-month expected credit losses.

The Company compares the risk of default occurring as at the reporting date with the risk of default occurring as at the date of initial recognition and consider the macro-economic factors such as GDP, interest, and inflation rates to determine whether there is a significant increase in credit risk or not since initial recognition.

The Company determines that there has been a significant increase in credit risk when there is a significant decline in the factors.

If the Company has measured the loss allowance at an amount equal to lifetime expected credit losses in the previous reporting period, but determines at the current reporting date, that the credit quality improves (i.e. there is no longer a significant increase in credit risk since initial recognition), then the Company shall measure the loss allowance at an amount equal to 12-month expected credit losses at the current reporting date.

The Company recognizes in profit or loss, as an impairment gain or loss, the amount of expected credit losses (or reversal) that is required to adjust the loss allowance at the reporting date.

The Company performs the assessment of significant increases in credit risk on an individual basis.

The Company determines that a financial asset is credit-impaired when one or more events that have a detrimental impact on the estimated future cash flows of that financial asset have occurred. Evidence that a financial asset is credit-impaired includes observable data about the following events:

- Significant financial difficulty of the counterparty;
- A breach of contract, such as a default or past due event;
- The lender(s) of the counterparty, for economic or contractual reasons relating to the counterparty's financial difficulty, having granted to the borrower a concession(s) that the lender(s) would not otherwise consider;
- > It is becoming probable that the counterparty will enter bankruptcy or other financial reorganization.

The Company applies general approach to cash in bank.

4.02.06 Derecognition

The Company derecognizes a financial asset when, and only when the contractual rights to the cash flows of the financial asset expire or it transfers the financial asset and the transfer qualifies for derecognition. The difference between the carrying amount and the consideration received is recognized in profit or loss.

4.02.07 Write-off

The Company directly reduces the gross carrying amount of a financial asset when the Company has no reasonable expectations of recovering a financial asset in its entirety or a portion thereof. A write-off constitutes a derecognition event.

4.03 Input VAT

Input VAT is recognized when the Company pays all VATable transactions. This is initially recorded as an asset and measured at the amount of cash paid. Subsequently, this may be offset against the output VAT.

4.04 Investment in a Subsidiary

A subsidiary is an entity, including an unincorporated entity such as a partnership, that is controlled by another entity known as parent. Control is the exposure or rights, to variable returns from the involvement with an investee and the ability to affect those return through its power over an investee.

Investment in a subsidiary is accounted under the cost method. Under the cost method, the Company recognizes as income the dividends received that are distributed from net accumulated earnings of the investee since the date of acquisition by the investor. Dividends received that are in excess of the earnings subsequent to the date of acquisition are not income and therefore considered as return or reduction of investment.

If the Company losses control of a subsidiary, the Company recognizes any investment retained in the former subsidiary at its fair value at the date when control is lost or recognizes any resulting difference as a gain or loss in profit or loss attributable to the Company.

4.05 Impairment of Assets

At each reporting date, the Company assesses whether there is any indication that any assets other than financial asset that is within the scope of PFRS 9, Financial Instruments, may have suffered an impairment loss. If any such indication exists, the recoverable amount of the asset is estimated in order to determine the extent of the impairment loss, if any. Where it is not possible to estimate the recoverable amount of an individual asset, the Company estimates the recoverable amount of the cash-generating unit to which the asset belongs. When a reasonable and consistent basis of allocation can be identified, assets are also allocated to individual cash-generating units, or otherwise they are allocated to the smallest group of cash-generating units for which a reasonable and consistent allocation basis can be identified.

Recoverable amount is the higher of fair value less costs to sell and the value in use. In assessing the value in use, the estimated future cash flows are discounted to their present value using a pre-tax discount rate that reflects current market assessments of the time value of money and the risks specific to the asset for which the estimates of future cash flows have not been adjusted.

If the recoverable amount of an asset or cash-generating unit is estimated to be less than its carrying amount, the carrying amount of the asset or cash-generating unit is reduced to its recoverable amount. An impairment loss is recognized as an expense. When an impairment loss subsequently reverses, the carrying amount of the asset or cash-generating unit is increased to the revised estimate of its recoverable amount, but the increased carrying amount does not exceed the carrying amount that would have been determined had no impairment loss been recognized for the asset or cash-generating unit in prior years. A reversal of an impairment loss is recognized as an income.

4.06 Financial Liabilities and Equity Instruments

4.06.01 Financial Liabilities

4.06.01.01 Initial Recognition and Measurement

The Company recognizes a financial liability in its separate statements of financial position when, and only when, the Company becomes party to the contractual provisions of the instrument.

Except for trade payables that do not have a significant financing component, at initial recognition, the Company measures a financial liability at its fair value minus, in the case of financial liability not at fair value through profit or loss, transaction costs that are directly attributable to the acquisition or issue of the liability.

4.06.01.02 Derecognition

The Company removes a financial liability (or part of a financial liability) from its separate statements of financial position when, and only when, it is extinguished (i.e. when the obligation in the contract is discharged or cancelled or expires).

The difference between the carrying amount of a financial liability (or part of a financial liability) extinguished or transferred to another party and the consideration paid, including any non-cash assets transferred or liabilities assumed, is recognized in profit or loss.

4.06.01.03 Classification

The Company classifies all financial liabilities as subsequently measured at amortized, except for:

- · financial liabilities at fair value through profit or loss;
- financial liabilities that arise when a transfer of a financial asset does not qualify for derecognition or when the continuing involvement approach applies;
- financial guarantee contracts;
- commitments to provide a loan at a below-market interest rate; and
- contingent consideration recognized by an acquirer in a business combination.

The Company's financial liabilities measured at amortized cost include accrued professional fee and due to a related party.

The Company does not have financial liabilities measured at fair value through profit and loss.

4.06.02 Equity Instruments

An equity instrument is any contract that evidences a residual interest in the assets of the Company after deducting all of its liabilities. Equity instruments issued by the Company are recognized at the proceeds received, net of direct issue costs. Ordinary shares are classified as equity.

4.07 Provisions

Provisions are recognized when the Company has a present obligation, whether legal or constructive, as a result of a past event, it is probable that the Company will be required to settle the obligation, and a reliable estimate can be made of the amount of the obligation.

The amount recognized as a provision is the best estimate of the consideration required to settle the present obligation at the end of the reporting period, taking into account the risks and uncertainties surrounding the obligation. Where a provision is measured using the cash flows estimated to settle the present obligation, its carrying amount is the present value of those cash flows.

When some or all of the economic benefits required to settle a provision are expected to be recovered from a third party, a receivable is recognized as an asset if it is virtually certain that reimbursement will be received and the amount of the receivable can be measured reliably.

Provisions are reviewed at each reporting date and adjusted to reflect the current best estimate.

4.08 Employee Benefits

4.08.01 Short-term Benefits

The Company recognizes a liability net of amounts already paid and an expense for services rendered by employees during the accounting period. Said benefits are measured at the undiscounted amount expected to be paid in exchange for services rendered. The Company has no employees in both years. Short-term benefits that maybe given by the Company to its future employees include salaries and wages, social security contributions, short-term compensated absences and non-monetary benefits.

4.09 Expense Recognition

Expense encompasses losses as well as those expenses that arise in the course of the ordinary activities of the Company.

The Company recognizes expenses in the separate statements of comprehensive income when a decrease in future economic benefits related to a decrease in an asset or an increase of a liability has arisen that can be measured reliably.

4.10 Related Parties and Related Party Transactions

A related party is a person or entity that is related to the Company that is preparing its financial statements. A person or a close member of that person's family is related to the Company if that person has control or joint control over the Company, has significant influence over the Company, or is a member of the key management personnel of the Company or of a parent of the Company.

An entity is related to the Company if any of the following conditions applies:

- The entity and the Company are members of the same group (which means that each parent, subsidiary and fellow subsidiary is related to the others).
- One entity is an associate or joint venture of the other entity (or an associate or joint venture of a member of a group of which the other entity is a member).

- Both entities are joint ventures of the same third party.
- One entity is a joint venture of a third entity and the other entity is an associate of the third entity.
- The entity is a post-employment benefit plan for the benefit of employees of either the Company or an entity related to the Company. If the Company is itself such a plan, the sponsoring employers are also related to the Company.
- The entity is controlled or jointly controlled by a person identified above.
- A person identified above has significant influence over the entity or is a member of the key management personnel of the entity (or of an entity).
- Management entity providing key management personnel services to a reporting entity.

Close members of the family of a person are those family members, who may be expected to influence, or be influenced by, that person in their dealings with the Company and include that person's children and spouse or domestic partner; children of that person's spouse or domestic partner; and dependents of that person or that person's spouse or domestic partner.

A related party transaction is a transfer of resources, services or obligations between related parties, regardless of whether a price is charged.

4.11 Taxation

Income tax expense represents the sum of the current and deferred taxes.

4.11.01 Current Tax

Current tax is based on taxable profit for the year. Taxable profit differs from profit as reported in the separate statements of comprehensive income because of items of income or expense that are taxable or deductible in other years and items that are never taxable or deductible.

The Company's liability for current tax is calculated using tax rates that have been enacted or substantively enacted by the end of the reporting period.

4.11.02 Deferred Tax

Deferred tax is recognized on temporary differences between the carrying amounts of assets and liabilities in the financial statements and the corresponding tax bases used in the computation of taxable profit. Deferred tax liabilities are generally recognized for all taxable temporary differences. Deferred tax assets are generally recognized for all deductible temporary differences, carry forward of unused tax credits from excess Minimum Corporate Income Tax (MCIT) over Regular Corporate Income Tax (RCIT) and unused Net Operating Loss Carryover (NOLCO), to the extent that it is probable that taxable profits will be available against which those deductible temporary differences and carry forward of unused MCIT and unused NOLCO can be utilized. Deferred income tax, however, is not recognized when it arises from the initial recognition of an asset or liability in a transaction that is not a business combination and, at the time of the transaction that affects neither the accounting profit nor taxable profit or loss.

Deferred tax liabilities are recognized for taxable temporary differences. Deferred tax assets arising from deductible temporary differences are only recognized to the extent that it is probable that there will be sufficient taxable profits against which to utilize the benefits of the temporary differences and they are expected to reverse in the foreseeable future.

The carrying amount of deferred tax assets is reviewed at the end of each reporting period and reduced to the extent that it is no longer probable that sufficient taxable profits will be available to allow all or part of the asset to be recovered.

Deferred tax assets and liabilities are measured at the tax rates that are expected to apply in the period in which the liability is settled or the asset realized, based on tax rates and tax laws that have been enacted or substantively enacted by the end of the reporting period. The measurement of deferred tax liabilities and assets reflects the tax consequences that would follow from the manner in which the Company expects, at the end of the reporting period, to recover or settle the carrying amount of its assets and liabilities.

Deferred tax assets and liabilities are offset when there is a legally enforceable right to set off current tax assets against current tax liabilities and when they relate to income taxes levied by the same taxation authority and the Company intends to settle its current tax assets and liabilities on a net basis.

4.11.03 Current and Deferred Tax for the Period

Current and deferred tax are recognized as an expense or an income in profit or loss, except when they relate to items that are recognized outside profit or loss, whether in other comprehensive income or directly in equity, in which case the tax is also recognized outside profit or loss.

4.12 Events after the Reporting Period

The Company identifies subsequent events as events that occurred after the reporting period but before the date when the separate financial statements were authorized for issue. Any subsequent events that provide additional information about the Company's position at the reporting period, adjusting events, are reflected in the separate financial statements, while subsequent events that do not require adjustments, non-adjusting events, are disclosed in the notes to separate financial statements when material.

4.13 Changes in Accounting Policies

The adoption of the new and revised standards and interpretations disclosed in Note 2.01 was made in accordance with their transitional provisions; otherwise, the adoption is accounted for as change in accounting policy under PAS 8, Accounting Policies, Changes in Accounting Estimates and Errors.

5. CRITICAL ACCOUNTING JUDGMENTS AND KEY SOURCES OF ESTIMATION UNCERTAINTIES

In the application of the Company's accounting policies, which are disclosed in Note 4, Management is required to make judgments, estimates and assumptions about the carrying amounts of assets and liabilities that are not readily apparent from other sources. The estimates and the associated assumptions are based on historical experience and other factors that are considered to be relevant. Actual results may differ from these estimates.

The estimates and the underlying assumptions are reviewed on an ongoing basis. Revisions to accounting estimates are recognized in the period in which the estimate is revised if the revision affects only that period or in the period of the revision and future periods if the revision affects both current and future periods.

5.01 Critical Judgments in Applying Accounting Policy

Below are the critical judgments, apart from those involving estimations that Management has made in the process of applying the Company's accounting policies and that have the most significant effect on the amounts recognized in separate financial statements.

5.01.01 Assessment of Control

The Company determines whether an entity qualifies as a subsidiary when it has control over an entity. The Company controls an entity when it has the three elements of control: (a) power over the investee; (b) exposure, or rights, to variable returns from involvement with the investee; and (c) the ability to use power over the investee to affect the amount of the investor's returns. In making its judgments, the Company considers all facts and circumstances when assessing control over an investee. A reassessment of control is conducted when there are changes to one or more of the three elements of control. Any changes from at least one of the elements would result to lose or gain of control over an entity.

The Company has 85% ownership and voting rights over Da Vinci Capital Holdings, Inc. (Formerly: Mariwasa Siam Holdings, Inc.), assessed that it has control over its subsidiary since it has power over the subsidiary, exposure or rights to variable returns from its involvement and ability to use its power to affect the component of its returns during current year. In both years, the carrying amount of investment in a subsidiary amounted to P292,502,600, as disclosed in Note 8.

5.01.02 Assessment of Contractual Terms of a Financial Asset

The Company determines whether the contractual terms of a financial asset give rise on specified dates to cash flows that are solely payments of principal and interest on the principal amount outstanding. In making its judgments, the Company considers whether the cash flows before and after the changes in timing or in the amount of payments represent only payments of principal and interest on the principal amount outstanding.

Management assessed that the contractual terms of its financial asset is solely payment of principal and interest and consistent with basic lending arrangement. In both years, the Company's financial asset amounted to P5,000, as disclosed in Note 15.01.

5.02 Key Sources of Estimation Uncertainties

The following are the key assumptions concerning the future, and other key sources of estimation uncertainties at the end of the reporting period that have a significant risk of causing a material adjustment to the carrying amounts of assets and liabilities within the next financial year.

5.02.01 Estimating Expected Credit Loss of Financial Asset

The Company evaluates the expected credit losses related to its financial asset based on an individual assessment and available facts and circumstances, including, but not limited to historical experience, macro-economic factors, industry performance, and financial information.

The Company uses credit ratings, performance of banking industry, macro-economic and bank's financial information to assess the expected credit losses on its cash in banks. In view of the foregoing factors, Management believed that the expected credit loss is nil.

As of December 31, 2018 and 2017, the carrying amounts of financial asset measured at amortized cost both amounted to P5,000, respectively, as disclosed in Note 15.01.

5.02.02 Asset Impairment

The Company performs an impairment review when certain impairment indicators are present. Determining the fair value of input VAT and investment in a subsidiary, which requires the determination of future cash flows expected to be generated from the continued use and ultimate disposition of such assets, requires the Company to make estimates and assumptions that can materially affect the separate financial statements. Any resulting impairment loss could have a material adverse impact on the financial condition and results of operations.

The preparation of the estimated future cash flows involves significant judgment and estimations. While the Company believes that its assumptions are appropriate and reasonable, significant changes in the assumptions may materially affect the assessment of recoverable values and may lead to future additional impairment charges under PFRS.

In both years, Management believed that there is no indication of impairment in the value of its input VAT and investment in a subsidiary. As of December 31, 2018 and 2017, the carrying amounts of the aforementioned assets amounted to P292,561,185 and P292,557,735, respectively, as disclosed in Notes 7 and 8.

5.02.03 Non-recognition of Deferred Tax Asset

The Company reviews the carrying amount at each reporting date and reduces deferred tax asset to the extent that it is no longer probable that sufficient taxable profit will be available to allow all or part of its deferred tax asset to be utilized prior to expiration.

As of December 31, 2018 and 2017, Management believed that the Company would not be able to generate future taxable profit that would allow its deferred tax asset to be fully utilized prior to its expiration; thus, the Company did not recognize deferred tax asset amounting to P8,775 and P18,270, respectively, as disclosed in Note 13.

6. CASH

For the purpose of the separate statements of cash flows, cash pertains only to cash in bank both amounting to P5,000 as of December 31, 2018 and 2017.

Cash in bank is a checking account and earns no interest.

7. INPUT VAT

The Company's input VAT from professional fee amounted to P58,585 and P55,135 as of December 31, 2018 and 2017, respectively.

8. INVESTMENT IN A SUBSIDIARY

Details of the Company's investment in a subsidiary accounted under cost method are as follows:

		Place of Incorporation and	Proportion of Ownership and Interest		
Name of Subsidiary	Principal Activity	Operations	2018	2017	
Da Vinci Capital Holdings,					
Inc. (Formerly: Mariwasa	Holding				
Siam Holdings, Inc.)	Company	Philippines	85%	85%	

In January 2013, the Company's Board of Directors approved the acquisition of 85% ownership interest in Da Vinci Capital Holdings, Inc. (Formerly: Mariwasa Siam Holdings, Inc.) for a consideration of P292,502,600.

As of December 31, 2018 and 2017, investment in a subsidiary both amounted to P292,502,600.

9. ACCRUED PROFESSIONAL FEE

As of December 31, 2018 and 2017, accrued professional fee amounted to P52,900 and P20,700, respectively.

10. RELATED PARTY TRANSACTIONS

The nature of the relationship of the Company and its related parties are disclosed below:

Related Parties	Nature of Relationship
Da Vinci Capital Holdings, Inc.	
(Formerly: Mariwasa Siam Holdings, Inc.)	Subsidiary
Stockholders	Key management personnel

Balances and transactions between the Company and its related parties are disclosed below:

10.01 Due to a Related Party

Balances of due to a related party shown in the separate statements of financial position is summarized below:

10.01.01 Key Management Personnel

Transaction with key management personnel is detailed as follows:

	December 31, 2018					December 31, 2017			
		Amount/		Outstanding		Amount/		Outstanding	
	Volume			Balance		Volume		Balance	
Stockholders									
Advances	P	500	P	292,530,720	₽	76,284	P	292,530,220	

Advances pertain to amount owed to stockholders received for the acquisition of investment in a subsidiary of the Company. The amount is unsecured, non-interest bearing, payable on demand and will be settled in cash. No guarantees have been given for these advances.

The Company made payments to its stockholders amounting to nil and P619,500 in 2018 and 2017, respectively.

10.02 Remuneration of Key Management Personnel

There were no remuneration for the directors and other members of key management personnel in both years.

11. CAPITAL STOCK

The movements of the Company's capital stock are shown below:

	2018			2017		
	Shares		Amount	Shares		Amount
Authorized:						
P100 par value per share	100,000	₽ 1	0,000,000	100,000	₽	10,000,000
Issued and outstanding:						
P100 par value per share						
Subscribed	25,000		2,500,000	25,000		2,500,000
Less: Subscription receivable			1,875,000	==/•••		1,875,000
Balance, December 31		Þ	625,000		₽	625,000

Ordinary shares carry one (1) vote per share and a right to dividends.

12. INCOME TAXES

12.01 Income Tax Recognized in Profit or Loss

The Company's income tax expense in 2018 and 2017 amounted to nil and P25,349, respectively.

A numerical reconciliation between tax expense and the product of accounting loss multiplied by the tax rate in 2018 and 2017 is as follows:

		2018		2017
Accounting loss	₽	(29,250)	₽	(21,200)
Tax benefit at 30%		(8,775)		(6,360)
Tax effect of:				
Non-recognition of DTA from NOLCO		8,775		6,360
Expiration of DTA from NOLCO		-		13,439
Derecognition of DTA from NOLCO		4.		11,910
	P		₽	25,349

Details of NOLCO are as follows:

Year Incurred		Amount		Applied Previous Year		Applied Current Year		Expired		Unapplied	Expiry Date
2015	P	18,500	₽	-	P		₽	18,500	₽		2018
2016		21,200								21,200	2019
2017		21,200				121				21,200	2020
2018		29,250		-						29,250	2021
	Þ	90,150	₽		P		P	18,500	P	71,650	

In 2018 and 2017, the Company did not recognize NOLCO amounting to P29,250 and P21,200, respectively.

13. DEFERRED TAX ASSET

As of December 31, 2018 and 2017, Management believed that the Company would not be able to generate future taxable profit that would allow its deferred tax asset to be fully utilized prior to its expiration; thus, the Company did not recognize deferred tax asset amounting to P8,775 and P18,270, respectively.

As of December 31, 2018 and 2017, the Company's deferred tax asset from NOLCO is detailed as follows:

		2018		2017
Balance, January 1	P		₽	25,349
Recognized to profit or loss		-		(25,349)
Balance, December 31	Þ		₽	4

14. FAIR VALUE MEASUREMENTS

14.01 Fair Value of Financial Asset and Liabilities

The carrying amounts and estimated fair values of the Company's financial asset and financial liabilities as of December 31, 2018 and 2017 are presented below:

	_					
		2018	3	2017		
		Carrying Amount	Fair Value	Carrying Amount	Fair Value	
Financial Asset:						
Cash	P	5,000 P	5,000 ₽	5,000 ₽	5,000	
Financial Liabilities:						
Accrued professional fee		52,900	52,900	20,700	20,700	
Due to a related party		292,530,720	292,530,720	292,530,220	292,530,220	
	P	292,583,620 P	29 2,583,620 P	292,550,920 P	292,550,920	

The carrying amounts of cash, accrued professional fee and due to a related party approximate their fair values due to either the demand feature or relatively short-term nature.

15. FINANCIAL RISK MANAGEMENT OBJECTIVES, POLICIES AND PROCEDURES

The Management coordinates access to domestic markets, monitors and manages the financial risks relating to the operations of the Company through internal risk reports which analyze exposures by degree and magnitude of risks. These risks include market risk, including credit risk and liquidity risk.

The Company seeks to minimize the effects of these risks through appropriate and dedicated investment planning aimed to reduce risk exposure. These parameters include monitoring cash flows and investigation of counterparty's credit quality. Compliance with policies and exposure limits is reviewed by the Treasury on a continuous basis.

The Treasury reports quarterly and monitors risks and policies implemented to mitigate risk exposures.

15.01 Credit Risk Management

Credit risk is the risk of financial loss to the Company if a customer or counterparty to a financial instrument fails to meet its contractual obligations. The Company is mainly exposed to credit risk from cash in bank measured at amortized cost.

The Company considers the following policy to manage its credit risk:

Banks

The Company transacts only to banks with investment grade credit rating. This information is supplied by independent rating agencies. The Company uses other publicly available information such as annual report to monitor the financial status of the banks. The Company assesses the current and forecast information of the banking industry and the macro-economic factors such as GDP, interest, and inflation rates to determine the possible impact to banks.

Financial asset measured at amortized cost pertains to cash in bank amounting to P5,000 in 2018 and 2017.

The calculation of allowance for expected credit losses are based on the following three (3) components:

Probability of Default (PD)

PD is the likelihood over a specified period, usually 90 days for customers and one year for service providers that they will not be able to make scheduled repayments. PD depends not only on the counterpart's characteristics, but, also on the economic environment. PD may be estimated using historical data and statistical techniques.

Loss Given Default (LGD)

LGD is the amount of money a company loses when a bank defaults. The most frequently used method to calculate this loss is by comparing the actual total losses and the total amount of potential exposure sustained at the time that a contract goes into default.

Exposure at default (EAD)

EAD is the total value a company is exposed to when a loan defaults. It refers to the carrying amount of financial asset.

Below is the summary of computation of allowance for expected credit loss in 2018:

	PD rate	LGD rate EAD		EAD		ECL
	A	b		С		d=a*b*c
		0.00% to				
Cash in bank	0.00%	99.22%	₽	5,000	₽	

Cash in bank

The Company determined the probability of default rate by considering the following: the credit ratings; the past, current, and forecast performance of banking industry; the past, current, and forecast macro-economic factors that may affect the banks; and the current and projected financial information. The Company estimated the probability of default to be nil.

Loss given default rate is calculated by taking into consideration the amount of insured deposit and estimated it to be 0.00% to 99.22%.

Exposure at default is equal to the gross carrying amount of cash in bank.

15.02 Liquidity Risk Management

Ultimate responsibility for liquidity risk management rests with the Board of Directors, which has established an appropriate liquidity risk management framework for the management of the Company's short, medium and long-term funding and liquidity management requirements. The Company manages liquidity risk by maintaining adequate reserves, by continuously monitoring forecast and actual cash flows, and by matching the maturity profiles of financial assets and liabilities.

The following tables detail the Company's remaining contractual maturity for its non-derivative financial liabilities with agreed repayment periods. The tables have been

drawn up based on the undiscounted cash flows of financial liabilities based on the earliest date on which the Company can be required to pay. The tables include both interest and principal cash flows. To the extent that interest flows are floating rate, the undiscounted amount is derived from interest rate curves at the end of the reporting period. The contractual maturity is based on the earliest date on which the Company may be required to pay.

	Weighted Average Effective Interest Rate		Within 1 Year/ On Demand
December 31, 2018			
Accrued professional fee		P	52,900
Due to a related party	-		292,530,720
		₽	292,583,620
December 31, 2017			
Accrued professional fee		₽	20,700
Due to a related party			292,530,220
		₽	292,550,920

The following table details the Company's expected maturity for its non-derivative financial assets. The table has been drawn up based on the undiscounted contractual maturities of the financial assets including interest that will be earned on those assets. The inclusion of information on non-derivative financial assets is necessary in order to understand the Company's liquidity risk management as the liquidity is managed on a net asset and liability basis.

	Weighted Average Effective Interest Rate		Within 1 Year/ On Demand		
December 31, 2018 Cash		₽	5,000		
December 31, 2017 Cash	-	₽	5,000		

The amounts included above for variable interest rate instruments for non-derivative financial assets is subject to change if changes in variable interest rates differ to those estimates of interest rates determined at the end of the reporting period.

16. CAPITAL MANAGEMENT OBJECTIVES, POLICIES AND PROCEDURES

The Company manages its capital to ensure that the Company will be able to continue as going concern while maximizing the return to stakeholders through the optimization of the debt and equity balance. The Company's overall strategy remains unchanged from 2017.

The capital structure of the Company consists equity (comprising capital stock and deficit).

Pursuant to Section 43 of the Corporation Code of the Philippines, stock corporations are prohibited from retaining surplus plus profits in excess of one hundred percent (100%) of their paid-in capital stock, except: 1) when justified by definite corporate expansion projects or programs approved by the board of directors; or 2) when the corporation is prohibited under any loan agreement with any financial institution or

creditor, whether local or foreign, from declaring dividends without its/his consent, and such consent has not yet been secured; or 3) when it can be clearly shown that such retention is necessary under special circumstances obtaining in the corporation, such as when there is a need for special reserve for probable contingencies.

The Company is in compliance with the above requirement, since the Company is still in its pre-operating stage.

Management reviews the capital structure of the Company on an annual basis. As part of this review, Management considers the cost of capital and the risks associated with each class of capital.

The capital structure at end of the reporting period was as follows:

		2018	2017
Capital stock	P	625,000 ₽	625,000
Deficit		(642,435)	(613,185)
	P	(17,435) ₽	11,815

17. RECONCILIATION OF LIABILITIES FROM FINANCING ACTIVITIES

Reconciliation of liabilities from financing activities is as follows:

		2018		2017
January 1	₽	292,530,220	₽	293,074,436
Advances received from a related party		500		75,284
Repayments of advances from a related party		-		(619,500)
December 31	P	292,530,720	₽	292,530,220

18. CHANGE IN ACCOUNTING POLICY

Adoption of PFRS 9 Financial Instruments

PFRS 9 introduces the following new requirements or improvements: the single classification and measurement approach; the forward-looking expected credit loss model; the accounting for "own credit issue" of financial liabilities measured at fair value through profit or loss; and the improved hedge accounting model to better link the economics of risk management with its accounting treatment.

The Company's financial asset consist of cash only. In prior years under PAS 39, this was classified as loans and receivables, which was subsequently measured at amortized cost. Under PFRS 9, the classification of financial asset is determined on the basis of business model within which they are held and their contractual cash flow characteristics. Based on the assessment, the contractual cash flow characteristics of these financial assets is solely for payments of principal and interest and consistent with the basic lending arrangement. While, the Company's business model is to hold these financial asset in order to collect contractual cash flows. Hence, these are classified under amortized cost category.

The Company has no financial assets at fair value through other comprehensive income and at fair value through profit or loss.

The Company's financial liabilities consist of accrued professional fee and due to a related party. In prior years under PAS 39, these were classified under other financial liabilities, which were subsequently measured at amortized cost. Under PFRS 9, these are classified under amortized cost category.

The Company has no financial liabilities at fair value though profit or loss. Hence, it is not affected by the accounting requirements for own credit issue.

In prior years under PAS 39, the Company adopted the incurred loss model to measure impairment of its financial asset. Under PFRS 9, the Company adopted the expected credit loss model. The Company applies general approach to cash in banks.

The Company does not have hedge transactions. Hence, it is not affected by the new disclosure requirements under PFRS 9.

The adoption of PFRS 9 has no significant impact in 2017 separate statement of comprehensive income and cash flows and on January 1, 2017 retained earnings.

19. APPROVAL OF SEPARATE FINANCIAL STATEMENTS

These separate financial statements were approved and authorized for issuance by the Board of Directors on September 2, 2019.

20. SUPPLEMENTARY INFORMATION UNDER REVENUE REGULATION NO. 15-2010

The Bureau of Internal Revenue (BIR) released revenue regulation dated November 25, 2010 amending Revenue Regulations No. 21–2002 setting forth additional disclosures on Notes to Separate Financial Statements. Below are the disclosures required by the said Regulation:

20.01 Taxes and Licenses Paid or Accrued

20.01.01 Input VAT

The Company's unclaimed input VAT during the year amounted to P58,585.

20.01.02 Other taxes and licenses

The Company's other taxes and licenses pertains to the registration fee amounting to P500 during the year.

21. SUPPLEMENTARY INFORMATION UNDER REVENUE REGULATION NO. 19-2011

Pursuant to Section 244 in relation to Section 6(H) of the National Internal Revenue Code of 1997 (Tax Code), as amended, these Regulations are prescribed to revise BIR Form 1702 setting forth the following schedules. Below are the disclosure required by the said regulation:

21.01 Itemized Deductions

The following is an analysis of the Company's itemized deductions for the taxable year:

Professional fees	P	25,000
Taxes and licenses		500
Others		3,750
	P	29,250



SB4 R.S. BERNALDO & ASSOCIATES



SUPPLEMENTAL INDEPENDENT AUDITORS' REPORT

The Board of Directors and the Stockholders **INVESCAP INCORPORATED** No. 900 Romualdez Street Paco, Manila

We have examined the separate financial statements of INVESCAP INCORPORATED for the years ended December 31, 2018 and 2017 on which we have rendered the attached report dated September 2, 2019.

In compliance with Revenue Regulation V-20, we are stating that no partner of our Firm is related by consanguinity or affinity to the president, manager or principal stockholders of the Company.

In compliance with Securities Regulation Code Rule 68, we are stating that the above Company has a total number of one (1) stockholder owning one hundred (100) or more shares.

R.S. BERNALDO & ASSOCIATES

BOA/PRC No. 0300 Valid until October 10, 2021 SEC Group A Accredited Accreditation No. 0153-FR-3 Valid until September 6, 2020 BSP Group B Accredited Valid until 2018 audit period CDA CEA No. 0013-AF Valid until December 12, 2019

CEZA Accredited

Valid until September 10, 2020

GLENN J. MAGCALING

Partner

CFA Certificate No. 98624 SEC Group B Accredited

Accreditation No. 1691-A

Valid until July 11, 2021 BIR Accreditation No. 08-007130-001-2018

Valid from February 12, 2018 until February 11, 2021

Tax Identification No. 198-646-943

PTR No. 7341834

Issued on January 8, 2019 at Makati City

September 2, 2019

T: +632 812-1718 to 24

F: +632 813-6539

E: rsbassoc@rsbernaldo.com

W: www.rsbernaldo.com

BOA/PRC No. 0300 SEC Group A Accredited BSP Group B Accredited CDA CEA Accredited IC Accredited



COVER SHEET

for AUDITED FINANCIAL STATEMENTS

																						SE	EC Re	gistra	tion	Numb	er		
																			С	s	2	0	1	0	0	1	0	4	2
											+		Con	npar	ıy Na	ame													
1	N	٧	Ε	S	С	Α	Р		1	N	С	0	R	Р	0	R	Α	Т	Ε	D									
_																_	_												=
							Р	rinc	ipal	Offi	ce (No./	Stre	et/B	arar	ngay	/City	y/To	wn)	Prov	/inc	e)							
N	0			9	0	0		R	0	М	U	Α	L	D	E	Z		S	Т	R	Ε	Ε	Т		Р	Α	С	0	,
м	Α	N	1	L	Α																								
																													\equiv
_																	_			_									_
				Form	Type							Dep	artmer	nt requ	uiring	the re	port				s	econd	ary Li	cense	Туре,	If App	olicabl	е	
			Α	Α	F	S							С	R	М	D								N	Α				
											C	ОМІ	PAN	Y IN	FOR	ΡΜΔ	TION	J											
		С	ompai	ny's E	mail A	ddres	s						pany's					_					М	obile l	łumb	er			
				N/	/A								(0:	2) 524	445	1								N	A				
			No. a	f Sto	ckhol	doro							۸n	nual i	Meetii									Fiscal	Voor				
r			NO. 0			uers		_					1	Month	/Day	_		_			_			Month	/Day		_	_	
Į	_	_	_	Six	(6)					I			10t	h day	of Ju	ne							D	ecem	ber 3	1			
										C	TNC	ACT	PE	RSC	N IN	IFOI	RMA	TIO	N										
		,	lame (of Con	ntact P	erson		Ti	ne de	signat	ed co	ntact		n <u>MUS</u> Il Addı		an O	fficer	of the				mber/	s			Mobi	le Nun	nber	
	M	_				CAN		Α						n/a								445					N/A		
			-				-	-	-	ı	_	<u> </u>	ntact	-	nic A	ماماسد		ı	-					ı					
										No	. 10		th A	_				n Ci	ty										

Note: 1: In case of death, resignation or cessation of office of the officer designated as contact person, such incident shall be reported to the Commission within thirty (30) calendar days from the occurrence thereof with information and complete contact details of the new contact person designated.

^{2:} All Boxes must be properly and completely filled-up. Failure to do so shall cause the delay in updating the corporation's records with the Commission and/ or non-receipt of Notice of Deficiencies. Further, non-receipt of Notice of Deficiencies shall not excuse the corporation from liability for its deficiencies.



R.S. BERNALDO & ASSOCIATES



INDEPENDENT AUDITORS' REPORT

The Board of Directors and the Stockholders INVESCAP INCORPORATED

No. 900 Romualdez Street

Paco, Manila

Report on the Audit of the Separate Financial Statements

Opinion

We have audited the separate financial statements of INVESCAP INCORPORATED (the "Company"), which comprise the separate statements of financial position as at December 31, 2017 and 2016, and the separate statements of comprehensive income, separate statements of changes in equity and separate statements of cash flows for the years then ended, and notes to the separate financial statements, including a summary of significant accounting policies.

In our opinion, the accompanying separate financial statements present fairly, in all material respects, the financial position of the Company as at December 31, 2017 and 2016, and its financial performance and its cash flows for the years then ended in accordance with Philippine Financial Reporting Standards (PFRS).

Basis for Opinion

We conducted our audits in accordance with Philippine Standards on Auditing (PSAs). Our responsibilities under those standards are further described in the *Auditor's Responsibilities* for the Audit of the Separate Financial Statements section of our report. We are independent of the Company in accordance with the Code of Ethics for Professional Accountants in the Philippines (Code of Ethics) together with the ethical requirements that are relevant to our audits of the separate financial statements in Philippines, and we have fulfilled our other ethical responsibilities in accordance with these requirements and the Code of Ethics. We believe that the audit evidence we have obtained is sufficient and appropriate to provide a basis for our opinion.





T: +632 812-1718 to 24

F: +632 813-6539

E: rsbassoc@rsbernaldo.com

W: www.rsbernaldo.com

BOA/PRC No. 0300 SEC Group A Accredited BSP Group B Accredited CDA CEA Accredited IC Accredited



Responsibilities of Management and Those Charged with Governance for the Separate Financial Statements

Management is responsible for the preparation and fair presentation of the separate financial statements in accordance with PFRS, and for such internal control as Management determines is necessary to enable the preparation of separate financial statements that are free from material misstatement, whether due to fraud or error.

In preparing the separate financial statements, Management is responsible for assessing the Company's ability to continue as a going concern, disclosing, as applicable, matters related to going concern and using the going concern basis of accounting unless Management either intends to liquidate the Company or to cease operations, or has no realistic alternative but to do so.


Those charged with governance are responsible for overseeing the Company's separate financial reporting process.

Auditors' Responsibilities for the Audits of the Separate Financial Statements

Our objectives are to obtain reasonable assurance about whether the separate financial statements as a whole are free from material misstatement, whether due to fraud or error, and to issue an auditors' report that includes our opinion. Reasonable assurance is a high level of assurance, but is not a guarantee that an audit conducted in accordance with PSAs will always detect a material misstatement when it exists. Misstatements can arise from fraud or error and are considered material if, individually or in the aggregate, they could reasonably be expected to influence the economic decisions of users taken on the basis of these separate financial statements.

As part of an audit in accordance with PSAs, we exercise professional judgment and maintain professional skepticism throughout the audits. We also:

- Identify and assess the risks of material misstatement of the separate financial statements, whether due to fraud or error, design and perform audit procedures responsive to those risks, and obtain audit evidence that is sufficient and appropriate to provide a basis for our opinion. The risk of not detecting a material misstatement resulting from fraud is higher than for one resulting from error, as fraud may involve collusion, forgery, intentional omissions, misrepresentations, or the override of internal control.
- Obtain an understanding of internal control relevant to the audits in order to design audit
 procedures that are appropriate in the circumstances, but not for the purpose of expressing
 an opinion on the effectiveness of the Company's internal control.
- Evaluate the appropriateness of accounting policies used and the reasonableness of accounting estimates and related disclosures made by management.



• Conclude on the appropriateness of Management's use of the going concern basis of accounting and, based on the audit evidence obtained, whether a material uncertainty exists related to events or conditions that may cast significant doubt on the Company's ability to continue as a going concern. If we conclude that a material uncertainty exists, we are required to draw attention in our auditors' report to the related disclosures in the separate financial statements or, if such disclosures are inadequate, to modify our opinion. Our conclusions are based on the audit evidence obtained up to the date of our auditors' report. However, future events or conditions may cause the Company to cease to continue as a going concern.

We communicate with those charged with governance regarding, among other matters, the planned scope and timing of the audits and significant audit findings, including any significant deficiencies in internal control that we identify during our audits.

Report on Other Legal and Regulatory Requirements

Our audits were conducted for the purpose of forming an opinion on the basic separate financial statements taken as a whole. The supplementary information required under Revenue Regulations 15-2010 and 19-2011 in Notes 19 and 20, respectively, to the separate financial statements, is presented for purposes of filing with Bureau of Internal Revenue and is not a required part of the basic separate financial statements. Such information is the responsibility of the Management of INVESCAP INCORPORATED. The information has been subjected to the auditing procedures applied in our audits of the basic separate financial statements. In our opinion, the information is fairly stated in all material respects in relation to the basic separate financial statements taken as a whole.



R.S. BERNALDO & ASSOCIATES

BOA/PRC No. 0300
Valid until October 21, 2021
SEC Group A Accredited
Accreditation No. 0153-FR-3
Valid until September 6, 2020
BSP Group B Accredited
Valid until 2018 audit period
CDA CEA No. 0013-AF
Valid until December 12, 2019
IC Accreditation No. F-2016/002-R
Valid until August 30, 2019
CEZA Accredited
Valid until July 12, 2019

GLENNIS. MAGCALING

Partner

CPA Certificate No. 98624 SEC Group B Accredited

Accreditation No. 1691-A

Valid until July 11, 2021

BIR Accreditation No. 08-007130-001-2018


Valid from February 12, 2018 until February 11, 2021

Tax Identification No. 198-646-943

PTR No. 7341834

Issued on January 8, 2019 at Makati City

April 10, 2019





R.S. BERNALDO & ASSOCIATES



SUPPLEMENTAL INDEPENDENT AUDITORS' REPORT

The Board of Directors and the Stockholders INVESCAP INCORPORATED

No. 900 Romualdez Street

Paco, Manila

We have examined the separate financial statements of **INVESCAP INCORPORATED** for the years ended December 31, 2017 and 2016 on which we have rendered the attached report dated April 10, 2019.

In compliance with Revenue Regulation V-20, we are stating that no partner of our Firm is related by consanguinity or affinity to the president, manager or principal stockholders of the Company.

In compliance with Securities Regulation Code Rule 68, we are stating that the above Company has a total number of one (1) stockholder owning one hundred (100) or more shares.

R.S. BERNALDO & ASSOCIATES

BOA/PRC No. 0300
Valid until October 21, 2021
SEC Group A Accredited
Accreditation No. 0153-FR-3
Valid until September 6, 2020
BSP Group B Accredited
Valid until 2018 audit period
CDA CEA No. 0013-AF
Valid until December 12, 2019
IC Accreditation No. F-2016/002-R
Valid until August 30, 2019
CEZA Accredited

GLENN J. MAGCALING

Valid until/July 1/2,

Partner r

CPA Certificate No. 98624 SEC Group B Accredited

Accreditation No. 1691-A

Valid until July 11, 2021

BIR Accreditation No. 08-007130-001-2018

2019

Valid from February 12, 2018 until February 11, 2021

Tax Identification No. 198-646-943

PTR No. 7341834

Issued on January 8, 2019 at Makati City

April 10, 2019

T: +632 812-1718 to 24

F: +632 813-6539

E: rsbassoc@rsbernaldo.com

W: www.rsbernaldo.com

BOA/PRC No. 0300 SEC Group A Accredited BSP Group B Accredited CDA CEA Accredited IC Accredited



INVESCAP INCORPORATED

900 Romualdez Street, Paco Manila

STATEMENT OF MANAGEMENT'S RESPONSIBILITY FOR SEPARATE FINANCIAL STATEMENTS

The Management of **INVESCAP INCORPORATED** is responsible for the preparation and fair presentation of the separate financial statements for the years ended December 31, 2017 and 2016, in accordance with the Philippine Financial Reporting Standards, and for such internal control as Management determines is necessary to enable the preparation of separate financial statements that are free from material misstatement, whether due to fraud or error.

In preparing the separate financial statements, Management is responsible for assessing the Company's ability to continue as going concern, disclosing, as applicable matters related to going concern and using the going concern basis of accounting unless management intends to liquidate the company or to cease operations, or has no realistic alternative but to do so.

The Board of Directors is responsible for overseeing the Company's financial reporting process.

The Board of Directors reviews and approves the separate financial statements and submits the same to the stockholders.


R.S. Bernaldo & Associates, the independent auditor appointed by the stockholders, has audited the separate financial statements of the company in accordance with Philippine Standards on Auditing, and in its report to the stockholders, has expressed its opinion on the fairness of presentation upon completion of such audit.

Chairman of the Board/ President

MA. BOITHA DACCANTARA

Treasurer

Signed this 10th day of April 2019.




INVESCAP INCORPORATED SEPARATE STATEMENTS OF FINANCIAL POSITION

December 31, 2017 and 2016

(In Philippine Peso)



	ORM AND CONTENTS				
	NOTES	2017	2016		
ASSETS					
Current Assets					
Cash	6	5,000	625,000		
Input VAT	7	55,135	52,651		
		60,135	677, 651		
Non-current Assets					
Investment in a subsidiary	8	292,502,600	292,502,600		
Deferred tax asset	13		25,349		
		292,502,600	292,527,949		
TOTAL ASSETS		292,562,735	293,205,600		
LIABILITIES AND STOCKHOLDERS' EQUITY LIABILITIES Current Liabilities Accrued professional fee Due to a related party	9 10	20,700 292,530,220	72,800 293,074,436		
TOTAL LIABILITIES		292,550,920	293,147,236		
STOCKHOLDERS' EQUITY					
Capital Stock	11	625,000	625,000		
Deficit		(613,185)	(566,636		
		44.045	50.004		
TOTAL STOCKHOLDERS' EQUITY		11,815	58,364		



INVESCAP INCORPORATED SEPARATE STATEMENTS OF COMPREHENSIVE INCOME

For the Years Ended December 31, 2017 and 2016

(In Philippine Peso)

	NOTE	2017	2016
PRE-OPERATING EXPENSES			
Professional fee		18,000	18,000
Taxes and licenses		500	500
Others		2,700	2,700
LOSS BEFORE TAX		21,200	21,200
INCOME TAX EXPENSE	12	25,349	134,116
LOSS		46,549	155,316



INVESCAP INCORPORATED SEPARATE STATEMENTS OF CHANGES IN EQUITY

For the Years Ended December 31, 2017 and 2016 (In Philippine Peso)

	Note	Capital Stock	Deficit	Total
Balance, January 1, 2016		625,000	(411,320)	213,680
Loss			(155,316)	(155,316)
Balance, December 31, 2016	11	625,000	(566,636)	58,364
Loss			(46,549)	(46,549)
Balance, December 31, 2017	11	625,000	(613,185)	11,815

INVESCAP INCORPORATED SEPARATE STATEMENTS OF CASH FLOWS

For the Years Ended December 31, 2017 and 2016 (In Philippine Peso)

	NOTE	2017	2016
CASH FLOWS FROM OPERATING ACTIVITIES			
Loss before tax		(21,200)	(21,200)
Increase in input VAT		(2,484)	-
Increase (Decrease) in accrued professional fee		(52,100)	2,700
Net cash used in operating activities		(75,784)	(18,500)
CASH FLOWS FROM FINANCING ACTIVITIES			
Advances obtained from a related party	10	75,284	18,500
Repayments made to a related party	10	(619,500)	
Net cash from (used in) operating activities		(544,216)	18,500
NET DECREASE IN CASH		(620,000)	-
CASH AT BEGINNING OF YEAR		625,000	625,000
CASH AT END OF YEAR		5,000	625,000

INVESCAP INCORPORATED NOTES TO SEPARATE FINANCIAL STATEMENTS

December 31, 2017 and 2016

1. CORPORATE INFORMATION AND STATUS OF OPERATIONS

Invescap Incorporated (the "Company") was incorporated and registered with the Philippine Securities and Exchange Commission (SEC) per SEC Registration No. CS201001042 on January 28, 2010. The Company was registered with the Bureau of Internal Revenue per Tax Identification No. 007-584-121-000. The Company is primarily engaged to manage, develop, acquire, sell or operate business related to real estate or any similar property holdings, except dealer and broker of securities.

The Company is owned by Filipino individuals.

As of December 31, 2017, the Company has not yet started its operations.

The Company's registered office address is located at No. 900, Romualdez Street, Paco, Manila.

2. ADOPTION OF NEW AND REVISED ACCOUNTING STANDARDS

The Philippine Financial Reporting Standards Council (FRSC) approved the issuance of new and revised Philippine Financial Reporting Standards (PFRS). The term "PFRS" in general includes all applicable PFRS, Philippine Accounting Standards (PAS), and Interpretations issued by the Philippine Interpretations Committee (PIC), Standing Interpretations Committee (SIC) and International Financial Reporting Interpretations Committee (IFRIC) which have been approved by the FRSC and adopted by SEC.

These new and revised PFRS prescribe new accounting recognition, measurement and disclosure requirements applicable to the Company. When applicable, the adoption of the new standards was made in accordance with their transitional provisions, otherwise the adoption is accounted for as change in accounting policy under PAS 8, Accounting Policies, Changes in Accounting Estimates and Errors.

2.01 New and Revised PFRSs Applied with No Material Effect on the Separate Financial Statements

The following new and revised PFRSs have also been adopted in these separate financial statements. The application of these new and revised PFRSs has not had any material impact on the amounts reported for the current and prior years but may affect the accounting for future transactions or arrangements.

• Amendments to PAS 7, Disclosure Initiative

The amendments require an entity to provide disclosures that enable users of financial statements to evaluate changes in liabilities arising from financing activities, including both changes arising from cash flows and non-cash charges.

Effective for annual periods beginning on or after January 1, 2017 and shall be applied prospectively.

• Amendments to PAS 12, Recognition of Deferred Tax Assets for Unrealized Losses

The amendments clarify that unrealized losses on debt instruments measured at fair value in the financial statements but at cost for tax purposes can give rise to deductible temporary differences.

In addition, these clarify that the carrying amount of an asset does not limit the estimation of probable future taxable profits and that when comparing deductible temporary differences with future taxable profits, the future taxable profits excludes tax deductions resulting from the reversal of those deductible temporary differences.

Effective for annual periods beginning on or after January 1, 2017 and shall be applied retrospectively.

2.02 New and Revised PFRSs in Issue but Not Yet Effective

The Company will adopt the following standards and interpretations enumerated below when they become effective. Except as otherwise indicated, the Company does not expect the adoption of these new and amended PFRS, to have significant impact on the financial statements.

2.02.01 Standard Adopted by FRSC and Approved by the Board of Accountancy (BOA)

• PFRS 9, Financial Instruments (2014)

PFRS 9, amended on July 24, 2014, made limited amendments to the requirements for classification and measurement of financial assets and requirements for impairment.

The amendments introduce a 'fair value through other comprehensive income' measurement category for particular simple debt instruments. Also it introduced impairment requirements relating to the accounting for an entity's expected credit its financial assets and commitments to extend These requirements eliminate the threshold that was in PAS 39 for the recognition of credit losses. Under the impairment approach in PFRS 9 it is no longer necessary for a credit event to have occurred before credit losses are recognized. Instead, an entity always accounts for expected credit losses, and changes in those expected credit losses. The amount of expected credit losses is updated at each reporting date to reflect changes in credit risk since initial recognition and, consequently, more timely information is provided about expected credit losses.

PFRS 9 supersedes PFRS 9 (2009), PFRS 9 (2010) and PFRS 9 (2013) and is effective retrospectively for annual periods beginning on or after January 1, 2018, with earlier application permitted.

 PFRS 10, Consolidated Financial Statements and PAS 28, Investments in Associates and Joint Ventures – Sale or Contribution of Assets between an Investor and its Associate or Joint Venture

The amendments clarify the treatment of the sale or contribution of assets between an investor and its associate and joint venture. This requires an investor in its financial statements to recognize in full the gains and losses arising from the sale or contribution of assets that constitute a business while recognize partial gains and losses if the assets do not constitute a business (i.e. up to the extent only of unrelated investor share).

On January 13, 2016, the FRSC decided to postpone the original effective date of January 1, 2016 of the said amendments until the IASB has completed its broader review of the research project on equity accounting that may result in the simplification of accounting for such transactions and of other aspects of accounting for associates and joint ventures.

PFRS 16, Leases

Introduces a single lessee accounting model and requires a lessee to recognize assets and liabilities for all leases with a term of more than 12 months, unless the underlying asset is of low value. A lessee is required to recognize a right-of-use asset representing its right to use the underlying leased asset and a lease liability representing its obligation to make lease payments.

On the other hand, it substantially carries forward the lessor accounting requirements in PAS 17. Accordingly, a lessor continues to classify its leases as operating leases or finance leases, and to account for those two types of leases differently.

Effective for annual periods beginning on or after January 1, 2019, however, earlier application is permitted.

• PFRS 15. Revenue from Contracts with Customers

PFRS 15 issued on May 28, 2016, outlines a single comprehensive model for entities to use in accounting for revenue arising from contracts with customers.

The core principle of the revenue model is that an entity should recognize revenue to depict the transfer of promised goods or services to customers in an amount that reflects the consideration to which the entity expects to be entitled in exchange for those goods or services. To achieve such, an entity should first identify the contract with a customer; secondly, identify the separate performance obligations in the contract; third is to determine the transaction price; then allocate the transaction price to the separate performance obligations in the contract; and lastly, recognize revenue when (or as) the entity satisfies a performance obligation. The proposed standard also includes requirements for accounting for some costs that are related to a contract with customer.

PFRS 15 requires disclosures of the quantitative and qualitative information about contract with customers (e.g. revenue recognized, reconciliation of contract balances, types of goods and services, significant payment terms, timing of satisfying the obligation), performance obligations, assets recognized from the costs to obtain or fulfill a contract with the customers, significant judgments made in applying the requirements, policy decisions made related to time value of money and costs to obtain or fulfill the contract and the information about the methods, inputs and assumptions used to determine the transaction price and allocation of amounts to performance obligations.

PFRS 15 is effective from January 1, 2018. Earlier application is permitted.

Amendments to PFRS 2, Classification and Measurement of Share-based Payment Transactions

The amendments clarify the accounting for the effects of vesting conditions on the measurement of a cash-settled share-based payment transaction; the classification of a share-based payment transaction with net settlement features for withholding tax obligations; and modification to the terms and conditions of share-based payment transactions that will result to change in classification from cash-settled to equity-settled.

The amendments are effective for annual periods beginning on or after January 1, 2018. Retrospective application is permitted if elected for all of the aforementioned amendments and other criteria are met.

 Amendments to PFRS 4, Applying PFRS 9, Financial Instruments with PFRS 4, Insurance Contracts

The amendments address concerns about issues arising from implementing PFRS 9, *Financial Instruments*, before the new insurance contracts Standard comes into effect. Two options for entities that issue insurance contracts within the scope of PFRS 4 were provided, an option to reclassify, from profit or loss to other comprehensive income, some of the income or expenses arising from designated financial assets and an optional temporary exemption from applying PFRS 9 for entities whose predominant activity is issuing contracts within the scope of PFRS 4.

An entity would apply the overlay approach retrospectively to qualifying financial assets when it first applies PFRS 9.

An entity would apply the deferral approach for annual periods beginning on or after January 1, 2018. The deferral can only be used for the three years following January 1, 2018.

Amendments to PFRS 15, Clarifications to PFRS 15

The amendments clarify how to identify a performance obligation in a contract, how to determine whether a company is a principal or an agent and how to determine whether the revenue from granting a license should be recognized at a point in time or over time. In addition to the clarifications, the amendments include two additional reliefs to reduce cost and complexity for a company when it first applies the new Standard.

The amendments are effective for annual reporting periods beginning on or after January 1, 2018. Earlier application is permitted.

• PIC Q&A No. 2016-04 Application of PFRS 15 "Revenue from Contracts with Customers" on Sale of Residential Properties under Pre-completion Contracts

This Q&A applies to the accounting for revenue from sale of a residential property unit under pre-completion stage (e.g., construction is on-going or has not yet commenced) by a real estate developer that enters into a Contract to Sell (CTS) with a buyer, and the developer has determined that the contract is within the scope of PFRS 15 by satisfying all the criteria in paragraph 9 of PFRS 15.

This Q&A does not deal with the accounting for other aspects of real estate sales such as variable considerations, financing components, commissions and other contract costs, timing of sales of completed project, etc.

The consensus in this Q&A is effective on the same date as the effective date of PFRS 15. Revenue from Contracts with Customers.

2.02.02 Standard Adopted by FRSC but pending for Approval of the BOA

Amendments to PAS 40, Transfers of Investment Property

The amendment states that a property under construction or development that was previously classified as inventory could be transferred to investment property when there was an evident change in use. A change in use occurs when the property meets, or ceases to meet, the definition of investment property.

The amendments are effective for periods beginning on or after January 1, 2018. Earlier application is permitted.

• IFRIC Interpretation 22, Foreign Currency Transactions and Advance Consideration IFRIC 22 provides requirements about which exchange rate to use in reporting foreign currency transactions (such as revenue transactions) when payment is made or received in advance.

The amendments are effective for annual reporting periods beginning on or after January 1, 2018. Earlier application is permitted.

• IFRIC Interpretation 23, Uncertainty Over Income Tax Treatments

IFRIC 23 clarifies the accounting treatment for uncertainties in income taxes.

The amendments are effective for annual reporting periods beginning on or after January 1, 2018. Earlier application is permitted.

Annual Improvements to PFRSs 2014 - 2016 Cycle

PFRS 1, First-time Adoption of Philippine Financial Reporting Standards – Deleted some of the short-term exemptions from PFRSs in Appendix E of PFRS 1 after those short-term exemptions have served their intended purpose.

PFRS 12, Disclosure of Interests in Other Entities – Clarified that the disclosure requirements in PFRS 12 apply to an entity's interests in other entities when those interests are classified as held for sale or discontinued operations in accordance with IFRS 5 "Non-current Assets Held for Sale or Discontinued Operations".

PAS 28, Investments in Associates and Joint Ventures – Clarified that an entity has an investment-by-investment choice for measuring investees at fair value in accordance with PAS 28 by a venture capital organization, or a mutual fund, unit trust or similar entities including investment linked insurance funds.

The amendments to PFRS 1 and PAS 28 are effective for annual periods beginning on or after January 1, 2018, the amendment to PFRS 12 for annual periods beginning on or after January 1, 2017. Earlier application is permitted.

• PIC Q&A No. 2017-01

This Q&A No. 2017-01 sets out the changes (i.e., amendments or withdrawal) to certain PIC Q&As. These changes are made as a consequence of the issuance of new Philippine Financial Reporting Standards (PFRS) and amendments to certain existing PFRS that are effective as of December 31, 2017. The consequential amendments are set out in the same section as the amended PIC Q&As attached to this Q&A No. 2017-01. In addition, a marked-up copy of the amended PIC Q&A showing the changes made (i.e., new text is underlined and deleted text is struck through) is attached as an appendix to the amended PIC Q&A.

The effective date of the amendments is included in the Q&As affected.

3. BASIS FOR THE PREPARATION AND PRESENTATION OF SEPARATE FINANCIAL STATEMENTS

3.01 Statement of Compliance

The separate financial statements have been prepared in conformity with PFRS and are under the historical cost convention, except for certain financial instruments that are carried at amortized cost.

3.02 Functional and Presentation Currency

Items included in the separate financial statements of the Company are measured using Philippine Peso (P), the currency of the primary economic environment in which the Company operates (the "functional currency").

The Company presents its separate financial statements using its functional currency.

3.03 Basis of Preparation

The reporting period of the separate financial statements of the Company and its subsidiary is December 31. These financial statements are prepared as a separate financial statements only. However, the Company also prepares consolidated financial statements which are available for public use.

4. SIGNIFICANT ACCOUNTING POLICIES

Principal accounting and financial reporting policies applied by the Company in the preparation of its separate financial statements are enumerated below and are consistently applied to all the years presented, unless otherwise stated.

4.01 Financial Assets

Financial assets are initially measured at fair value, plus transaction costs, except for those financial assets classified as at fair value through profit or loss, which are initially measured at fair value.

Financial assets that are subsequently measured at amortized cost, and where the purchase or sale are under a contract whose terms require delivery of such within the timeframe established by the market concerned are initially recognized on the trade date.

Financial assets are classified into the following specified categories: financial assets' at fair value through profit or loss' (FVTPL), 'held-to-maturity' investments, 'available-for-sale' (AFS) financial assets and 'loans and receivables'. The classification depends on the nature and purpose of the financial assets and is determined at the time of initial recognition.

The Company's financial asset pertains to cash only.

4.01.01 Effective Interest Method

The effective interest method is a method of calculating the amortized cost of a debt instrument and of allocating finance income over the relevant period. The effective interest rate is the rate that exactly discounts estimated future cash receipts including all fees on points paid or received that form an integral part of the effective interest rate, transaction costs and other premiums or discounts, through the expected life of the debt instrument, or, where appropriate, a shorter period to the net carrying amount on initial recognition.

Income is recognized on an effective interest basis.

4.01.02 Amortized Cost

Amortized cost is computed using the effective interest rate method less any allowance for impairment and principal repayment or reduction. The calculation takes into account any premium or discount on acquisition and includes transaction costs and fees that are an integral part of effective interest rate.

4.01.03 Cash

Cash pertains to checking account held at call with bank that is measured at the face value of cash or other consideration expected to be paid or received and does not interest.

4.01.04 Impairment of Financial Assets

Financial assets are assessed for indicators of impairment at the end of each reporting period. Financial assets are impaired where there is objective evidence that, as a result of one or more events that occurred after the initial recognition of the financial asset, the estimated future cash flows of the investment have been affected.

Objective evidence of impairment could include:

- · significant financial difficulty of the issuer or counterparty; or
- default or delinquency in interest or principal payments; or
- it becoming probable that the borrower will enter bankruptcy or financial re-organization; or
- the lender, for economic or legal reasons relating to the borrower's financial difficulty, grants the borrower a concession that the lender would not otherwise consider; or
- the disappearance of an active market for that financial asset because of financial difficulties; or
- observable data indicating that there is a measurable decrease in the estimated future cash flows from a group of financial assets since the initial recognition of those assets, although the decrease cannot yet be identified with the individual financial assets in the group, including (i) adverse changes in the payment status of borrowers in the group (e.g. an increased number of delayed payments or an increased number of credit card borrowers who have reached their credit limit and are paying the minimum monthly amount); or (ii) national or local economic conditions that correlate with defaults on the assets in the group (e.g. an increase in the unemployment rate in the geographical area of the borrowers, a decrease in property prices for mortgages in the relevant area, a decrease in oil prices for loan assets to oil producers, or adverse changes in industry conditions that affect the borrowers in the group).

Other factors may also be evidence of impairment, including significant changes with an adverse effect that have taken place in the technological, market, economic or legal environment in which the issuer operates.

For financial assets carried at amortized cost, the amount of the impairment is the difference between the asset's carrying amount and the present value of estimated future cash flows, discounted at the financial asset's original effective interest rate.

If, in a subsequent period, the amount of the impairment loss decreases and the decrease can be related objectively to an event occurring after the impairment was recognized, the previously recognized impairment loss is reversed through profit or loss to the extent that the carrying amount of the investment at the date the impairment is reversed does not exceed what the amortized cost would have been had the impairment has not been recognized.

4.01.05 Derecognition of Financial Assets

The Company derecognizes a financial asset only when the contractual rights to the cash flows from the asset expire, or when it transfers the financial asset and substantially all the risks and rewards of ownership of the asset to another entity.

4.02 Input VAT

Input VAT is recognized when the Company pays all VATable transactions. This is initially recorded as an asset and measured at the amount of cash paid. Subsequently, this may be offset to output VAT.

4.03 Investment in a Subsidiary

A subsidiary is an entity, including an unincorporated entity such as a partnership, that is controlled by another entity known as parent. Control is the exposure or rights, to variable returns from the involvement with an investee and the ability to affect those return through its power over an investee.

Investment in a subsidiary is accounted under the cost method. Under the cost method, the Company recognizes as income the dividends received that are distributed from net accumulated earnings of the investee since the date of acquisition by the investor. Dividends received that are in excess of the earnings subsequent to the date of acquisition are not income and therefore considered as return or reduction of investment.

If the Company losses control of a subsidiary, the Company recognizes any investment retained in the former subsidiary at its fair value at the date when control is lost or recognizes any resulting difference as a gain or loss in profit or loss attributable to the Company.

4.04 Impairment of Assets

At each reporting date, the Company assesses whether there is any indication that any assets other than deferred tax asset and financial asset that is within the scope of PAS 39, *Financial Instruments: Recognition and Measurement*, may have suffered an impairment loss. If any such indication exists, the recoverable amount of the asset is estimated in order to determine the extent of the impairment loss, if any. Where it is not possible to estimate the recoverable amount of an individual asset, the Company estimates the recoverable amount of the cash-generating unit to which the asset belongs. When a reasonable and consistent basis of allocation can be identified, assets are also allocated to individual cash-generating units, or otherwise they are allocated to the smallest group of cash-generating units for which a reasonable and consistent allocation basis can be identified.

Recoverable amount is the higher of fair value less costs to sell and value in use. In assessing value in use, the estimated future cash flows are discounted to their present value using a pre-tax discount rate that reflects current market assessments of the time value of money and the risks specific to the asset for which the estimates of future cash flows have not been adjusted.

If the recoverable amount of an asset or cash-generating unit is estimated to be less than its carrying amount, the carrying amount of the asset or cash-generating unit is reduced to its recoverable amount. An impairment loss is recognized as an expense.

When an impairment loss subsequently reverses, the carrying amount of the asset or cash-generating unit is increased to the revised estimate of its recoverable amount, but the increased carrying amount does not exceed the carrying amount that would have been determined had no impairment loss been recognized for the asset or cash-generating unit in prior years. A reversal of an impairment loss is recognized as an income.

4.05 Financial Liabilities and Equity Instruments

4.05.01 Classification as Debt or Equity

Debt and equity instruments are classified as either financial liabilities or as equity in accordance with the substance of the contractual arrangements.

4.05.02 Financial Liabilities

Financial liabilities are classified as either financial liabilities 'at FVTPL' or 'other financial liabilities'.

The Company's financial liabilities include accrued professional fee and due to a related party.

4.05.03 Derecognition of Financial Liabilities

The Company derecognizes financial liabilities when, and only when, the Company's obligations are discharged, cancelled or expired. The difference between the carrying amounts of the financial liability derecognized and the consideration paid and payable is recognized in profit or loss.

4.05.04 Equity Instruments

An equity instrument is any contract that evidences a residual interest in the assets of the Company after deducting all of its liabilities. Equity instruments issued by the Company are recognized at the proceeds received, net of direct issue costs.

Ordinary shares are classified as equity.

4.06 Provisions

Provisions are recognized when the Company has a present obligation, whether legal or constructive, as a result of a past event, it is probable that the Company will be required to settle the obligation, and a reliable estimate can be made of the amount of the obligation.

The amount recognized as a provision is the best estimate of the consideration required to settle the present obligation at the end of the reporting period, taking into account the risks and uncertainties surrounding the obligation. Where a provision is measured using the cash flows estimated to settle the present obligation, its carrying amount is the present value of those cash flows.

When some or all of the economic benefits required to settle a provision are expected to be recovered from a third party, a receivable is recognized as an asset if it is virtually certain that reimbursement will be received and the amount of the receivable can be measured reliably.

Provisions are reviewed at each reporting date and adjusted to reflect the current best estimate.

4.07 Employee Benefits

4.07.01 Short-term Benefits

The Company recognizes a liability net of amounts already paid and an expense for services rendered by employees during the accounting period. Said benefits are measured at the undiscounted amount expected to be paid in exchange for services rendered. The Company has no employees during the year. Short-term benefits that maybe given by the Company to its future employees include salaries and wages, social security contributions, short-term compensated absences and non-monetary benefits.

4.08 Expense Recognition

Expense encompasses losses as well as those expenses that arise in the course of the ordinary activities of the Company.

The Company recognizes expenses in the separate statements of comprehensive income when a decrease in future economic benefits related to a decrease in an asset or an increase of a liability has arisen that can be measured reliably.

4.09 Related Parties and Related Party Transactions

A related party is a person or entity that is related to the Company that is preparing its financial statements. A person or a close member of that person's family is related to the Company if that person has control or joint control over the Company, has significant influence over the Company, or is a member of the key management personnel of the Company or of a parent of the Company.

An entity is related to the Company if any of the following conditions applies:

- The entity and the Company are members of the same group (which means that each parent, subsidiary and fellow subsidiary is related to the others).
- One entity is an associate or joint venture of the other entity (or an associate or joint venture of a member of a group of which the other entity is a member).
- Both entities are joint ventures of the same third party.
- One entity is a joint venture of a third entity and the other entity is an associate of the third entity.
- The entity is a post-employment benefit plan for the benefit of employees of either the Company or an entity related to the Company. If the Company is itself such a plan, the sponsoring employers are also related to the Company.
- The entity is controlled or jointly controlled by a person identified above.
- A person identified above has significant influence over the entity or is a member of the key management personnel of the entity (or of an entity).
- Management entity providing key management personnel services to a reporting entity.

Close members of the family of a person are those family members, who may be expected to influence, or be influenced by, that person in their dealings with the Company and include that person's children and spouse or domestic partner; children of that person's spouse or domestic partner; and dependents of that person or that person's spouse or domestic partner.

A related party transaction is a transfer of resources, services or obligations between related parties, regardless of whether a price is charged.

4.10 Taxation

Income tax expense represents the sum of the current and deferred taxes.

4.10.01 Current Tax

Current tax is based on taxable profit for the year. Taxable profit differs from profit as reported in the separate statements of income and deficit because of items of income or expense that are taxable or deductible in other years and items that are never taxable or deductible. The Company's liability for current tax is calculated using tax rates that have been enacted or substantively enacted by the end of the reporting period.

4.10.02 Deferred Tax

Deferred tax is recognized on temporary differences between the carrying amounts of assets and liabilities in the financial statements and the corresponding tax bases used in the computation of taxable profit. Deferred tax liabilities are generally recognized for all taxable temporary differences. Deferred tax assets are generally recognized for all deductible temporary differences, carry forward of unused tax credits from excess Minimum Corporate Income Tax (MCIT) over Regular Corporate Income Tax (RCIT) and unused Net Operating Loss Carryover (NOLCO), to the extent that it is probable that taxable profits will be available against which those deductible temporary differences and carry forward of unused MCIT and unused NOLCO can be utilized. Deferred income tax, however, is not recognized when it arises from the initial recognition of an asset or liability in a transaction that is not a business combination and, at the time of the transaction that affects neither the accounting profit nor taxable profit or loss.

Deferred tax liabilities are recognized for taxable temporary differences. Deferred tax assets arising from deductible temporary differences are only recognized to the extent that it is probable that there will be sufficient taxable profits against which to utilize the benefits of the temporary differences and they are expected to reverse in the foreseeable future.

The carrying amount of deferred tax assets is reviewed at the end of each reporting period and reduced to the extent that it is no longer probable that sufficient taxable profits will be available to allow all or part of the asset to be recovered.

Deferred tax assets and liabilities are measured at the tax rates that are expected to apply in the period in which the liability is settled or the asset realized, based on tax rates and tax laws that have been enacted or substantively enacted by the end of the reporting period. The measurement of deferred tax liabilities and assets reflects the tax consequences that would follow from the manner in which the Company expects, at the end of the reporting period, to recover or settle the carrying amount of its assets and liabilities.

Deferred tax assets and liabilities are offset when there is a legally enforceable right to set off current tax assets against current tax liabilities and when they relate to income taxes levied by the same taxation authority and the Company intends to settle its current tax assets and liabilities on a net basis.

4.10.03 Current and Deferred Tax for the Period

Current and deferred tax are recognized as an expense or an income in profit or loss, except when they relate to items that are recognized outside profit or loss, whether in other comprehensive income or directly in equity, in which case the tax is also recognized outside profit or loss.

4.11 Events after the Reporting Period

The Company identifies subsequent events as events that occurred after the reporting period but before the date when the separate financial statements were authorized for issue. Any subsequent events that provide additional information about the Company's position at the reporting period, adjusting events, are reflected in the separate financial statements, while subsequent events that do not require adjustments, non-adjusting events, are disclosed in the notes to separate financial statements when material.

5. CRITICAL ACCOUNTING JUDGMENT AND KEY SOURCES OF ESTIMATION UNCERTAINTIES

In the application of the Company's accounting policies, which are disclosed in Note 4, Management is required to make judgments, estimates and assumptions about the carrying amounts of assets and liabilities that are not readily apparent from other sources. The estimates and the associated assumptions are based on historical experience and other factors that are considered to be relevant. Actual results may differ from these estimates.

The estimates and the underlying assumptions are reviewed on an ongoing basis. Revisions to accounting estimates are recognized in the period in which the estimate is revised if the revision affects only that period or in the period of the revision and future periods if the revision affects both current and future periods.

5.01 Critical Judgment in Applying Accounting Policy

Below is the critical judgment, apart from those involving estimations that Management has made in the process of applying the Company's accounting policies and that have the most significant effect on the amounts recognized in separate financial statements.

5.01.01 Assessment of Control

The Company determines whether an entity qualifies as a subsidiary when it has control over an entity. The Company controls an entity when it has the three elements of control: (a) power over the investee; (b) exposure, or rights, to variable returns from involvement with the investee; and (c) the ability to use power over the investee to affect the amount of the investor's returns. In making its judgments, the Company considers all facts and circumstances when assessing control over an investee. A reassessment of control is conducted when there are changes to one or more of the three elements of control. Any changes from at least one of the elements would result to lose or gain of control over an entity.

The Company has 85% ownership and voting rights over Da Vinci Capital Holdings, Inc. (Formerly: Mariwasa Siam Holdings, Inc.), assessed that it has control over its subsidiary since it has power over the subsidiary, exposure or rights to variable returns from its involvement and ability to use its power to affect the component of its returns during current year. In both years, the carrying amount of investment in a subsidiary amounted to P292,502,600, as disclosed in Note 8.

5.02 Key Sources of Estimation Uncertainties

The following are the key assumptions concerning the future, and other key sources of estimation uncertainties at the end of the reporting period that have a significant risk of causing a material adjustment to the carrying amounts of assets and liabilities within the next financial year.

5.02.01 Asset Impairment

The Company performs an impairment review when certain impairment indicators are present. Determining the fair value of input VAT and investment in a subsidiary, which requires the determination of future cash flows expected to be generated from the continued use and ultimate disposition of such assets, requires the Company to make estimates and assumptions that can materially affect the separate financial statements. Any resulting impairment loss could have a material adverse impact on the financial condition and results of operations.

The preparation of the estimated future cash flows involves significant judgment and estimations. While the Company believes that its assumptions are appropriate and reasonable, significant changes in the assumptions may materially affect the assessment of recoverable values and may lead to future additional impairment charges under PFRS.

In both years, Management believes that there is no indication of impairment in the value of its input VAT and investment in a subsidiary. As of December 31, 2017 and 2016, the carrying amounts of the aforementioned assets amounted to P292,557,735 and P292,555,201, respectively, as disclosed in Notes 7 and 8.

5.02.02 Non-recognition of Deferred Tax Asset

The Company reviews the carrying amount at each reporting date and reduces deferred tax asset to the extent that it is no longer probable that sufficient taxable profit will be available to allow all or part of its deferred tax asset to be utilized prior to expiration.

As of December 31, 2017, Management believed that the Company would not be able to generate future taxable profit that would allow its deferred tax asset to be fully utilized prior to its expiration; thus, the Company did not recognize deferred tax asset amounting to P18,270, as disclosed in Note 13.

As of December 31, 2016, Management believed that the Company would be able to generate future taxable profit that would allow its deferred tax asset to be fully utilized prior to its expiration; thus the Company recognized deferred tax asset amounting P25,349, as disclosed in Note 13.

As of 2017 and 2016, deferred tax asset from NOLCO amounted to nil and P25,349, as disclosed in Note 13.

6. CASH

For the purpose of the separate statements of cash flows, cash pertains only to cash in bank amounting to P5,000 and P625,000 in 2017 and 2016, respectively.

Cash in bank is a checking account and earns no interest.

7. INPUT VAT

The Company's input VAT from professional fee amounted to P55,135 and P52,651 as of December 31, 2017 and 2016, respectively.

8. INVESTMENT IN A SUBSIDIARY

Details of the Company's investment in a subsidiary accounted under cost method are as follows:

		Place of Incorporation and	Proportion of Ownership and Interest		
Name of Subsidiary	Principal Activity	Operations	2017	2016	
Da Vinci Capital Holdings, Inc. (Formerly: Mariwasa Siam Holdings, Inc.)	Holding Company	Philippines	85%	85%	

As of December 31, 2017 and 2016, investment in a subsidiary both amounted to P292,502,600.

9. ACCRUED PROFESSIONAL FEE

As of December 31, 2017 and 2016, accrued professional fee amounted to P20,700 and P72,800, respectively.

10. RELATED PARTY TRANSACTIONS

The nature of the relationship of the Company and its related parties are disclosed below:

Related Parties	Nature of Relationship		
Da Vinci Capital Holdings, Inc.			
(Formerly: Mariwasa Siam Holdings, Inc.)	Subsidiary		
Stockholders	Key management personnel		

Balances and transactions between the Company and its related parties are disclosed below:

10.01 Due to a Related Party

Balances of due to a related party shown in the separate statements of financial position is summarized below:

10.01.01 Key Management Personnel

Transaction with key management personnel is detailed as follows:

		Dece	mbei	31, 2017	December 31, 2016		
		Amount/ Volume		Outstanding Balance		Amount/ Volume	Outstanding Balance
Stockholders Advances	₽	76,284	P	292,530,220	₽	18,500 ₽	293,074,436

Advances pertain to amount owed to stockholders received for the acquisition of investment in subsidiary of the Company. The amount is unsecured, non-interest bearing, payable on demand and will be settled in cash. No guarantees have been given for these advances.

The Company made payments to its stockholders amounting to P619,500 and nil in 2017 and 2016, respectively.

10.02 Remuneration of Key Management Personnel

There were no remuneration for the directors and other members of key management personnel in both years.

11. CAPITAL STOCK

The movements of the Company's capital stock are shown below:

		2017	2016			
	Shares	Amount	Shares	Amount		
Authorized:						
P100 par value per share	100,000	P 10,000,000	100,000	P 10,000,000		
legued and outstanding:						
Issued and outstanding:						
Issued and outstanding: P100 par value per share Subscribed	25.000	2.500.000	25.000	2,500,000		
P100 par value per share	25,000 18,750	2,500,000 1,875,000	25,000 18,750	2,500,000 1,875,000		

Ordinary shares carry one (1) vote per share and a right to dividends.

12. INCOME TAXES

12.01 Income Tax Recognized in Profit or Loss

The Company's income tax expense in 2017 and 2016 amounted to P25,349 and P134,116, respectively.

A numerical reconciliation between tax expense and the product of accounting loss multiplied by the tax rate in 2017 and 2016 is as follows:

		2017		2016
Accounting loss	P	(21,200)	₽	(21,200)
Tax benefit at 30%		(6,360)		(6,360)
Tax effect of:				
Expiration of DTA from NOLCO		13,439		140,476
Derecognition of DTA from NOLCO		11,910		-
Nonrecognition of DTA from NOLCO		6,360		
	₽	25,349	₽	134,116

Details of NOLCO are as follows:

Year Incurred		Amount		Applied Previous Year		Applied Current Year		Expired		Una pp lied	Expiry Date
2014	₽	44,798	₽		₽	1.	P	44,798	₽		2017
2015		18,500		-						18,500	2018
2016		21,200		-		-				21,200	2019
2017		21,200								21,200	2020
	₽	105,698	Þ		₽		P	44,798	P	60,900	

During the year, the Company did not recognize NOLCO amounting to P21,200.

13. DEFERRED TAX ASSET

As of December 31, 2017, Management believed that the Company would not be able to generate future taxable profit that would allow its deferred tax asset to be fully utilized prior to its expiration; thus, the Company did not recognize deferred tax asset amounting to P18,270.

As of December 31, 2016, Management believed that the Company would be able to generate future taxable profit that would allow its deferred tax asset to be fully utilized prior to its expiration; thus the Company recognized deferred tax asset amounting P25,349.

As of December 31, 2017 and 2016, the Company's deferred tax asset from NOLCO is detailed as follows:

		2017		2016
Balance, January 1 Recognized to profit or loss	P	25,349 (25,349)	₽	159,465 (134,116)
Balance, December 31	P	-	₽	25,349

14. FAIR VALUE MEASUREMENTS

14.01 Fair Value of Financial Liabilities

The carrying amounts and estimated fair values of the Company's financial asset and financial liabilities as of December 31, 2017 and 2016 are presented below:

		2017		2016		
		Carrying Amount	Fair Value	Carrying Amount	Fair Value	
Financial Asset:						
Cash	Þ	5,000 P	5,000 ₽	625,000 P	625,000	
Financial Liabilities:						
Accrued professional fee	₽	20,700 P	20,700 ₽	72,800 ₽	72,800	
Due to a related party		292,530,220	292,530,220	293,074,436	293,074,436	
	P	292,550,920 P	292,550,920 ₽	293,147,236 P	293,147,236	

The carrying amounts of cash, accrued professional fee and due to a related party approximate their fair values due to either the demand feature or relatively short-term nature.

15. FINANCIAL RISK MANAGEMENT OBJECTIVES, POLICIES AND PROCEDURES

The Management coordinates access to domestic markets, monitors and manages the financial risks relating to the operations of the Company through internal risk reports which analyze exposures by degree and magnitude of risks. These risks include market risk, including credit risk and liquidity risk.

The Company seeks to minimize the effects of these risks through appropriate and dedicated investment planning aimed to reduce risk exposure. These parameters include monitoring cash flows and investigation of counterparty's credit quality. Compliance with policies and exposure limits is reviewed by the Treasury on a continuous basis.

The Treasury reports quarterly and monitors risks and policies implemented to mitigate risk exposures.

15.01 Credit Risk Management

Credit risk refers to the risk that a counter party will default on its contractual obligations resulting in financial loss to the Company. The Company has adopted a policy of only dealing with creditworthy counterparties and obtaining sufficient collateral, where appropriate, as a means of mitigating the risk of financial loss from defaults. Credit exposure is controlled by counterparty limits that are reviewed and approved by the Board of Directors annually

In 2017 and 2016, the carrying amount of cash in bank recognized in the separate financial statements amounting to P5,000 and P625,000, respectively, represents the Company's maximum exposure to credit risk, without taking into account collateral or other credit enhancements held.

The credit risk is limited because counterparty is a bank with high-credit ratings.

The Company does not hold any collateral or other credit enhancements to cover this credit risk.

15.02 Liquidity Risk Management

Ultimate responsibility for liquidity risk management rests with the Board of Directors, which has established an appropriate liquidity risk management framework for the management of the Company's short, medium and long-term funding and liquidity management requirements. The Company manages liquidity risk by maintaining adequate reserves, by continuously monitoring forecast and actual cash flows, and by matching the maturity profiles of financial assets and liabilities.

The following tables detail the Company's remaining contractual maturity for its non-derivative financial liabilities with agreed repayment periods. The tables have been drawn up based on the undiscounted cash flows of financial liabilities based on the earliest date on which the Company can be required to pay. The tables include both interest and principal cash flows. To the extent that interest flows are floating rate, the undiscounted amount is derived from interest rate curves at the end of the reporting period. The contractual maturity is based on the earliest date on which the Company may be required to pay.

	Weighted Average Effective Interest Rate		Within 1 Year/ On Demand
December 31, 2017			
Accrued professional fee	-	₽	20,700
Due to a related party	(*)		292,530,220
		P	292,550,920
December 31, 2016			
Accrued professional fee		₽	72,800
Due to a related party			293,074,436
		₽	293,147,236

The following table details the Company's expected maturity for its non-derivative financial assets. The table has been drawn up based on the undiscounted contractual maturities of the financial assets including interest that will be earned on those assets. The inclusion of information on non-derivative financial assets is necessary in order to understand the Company's liquidity risk management as the liquidity is managed on a net asset and liability basis.

	Weighted Average Effective Interest Rate		Within 1 Year/ On Demand		
December 31, 2017 Cash		₽	5,000		
December 31, 2016 Cash	_	₽	625,000		

The amounts included above for variable interest rate instruments for non-derivative financial assets is subject to change if changes in variable interest rates differ to those estimates of interest rates determined at the end of the reporting period.

16. CAPITAL MANAGEMENT OBJECTIVES, POLICIES AND PROCEDURES

The Company manages its capital to ensure that the Company will be able to continue as going concern while maximizing the return to stakeholders through the optimization of the debt and equity balance. The Company's overall strategy remains unchanged from 2016.

The capital structure of the Company consists equity (comprising capital stock and deficit).

Pursuant to Section 43 of the Corporation Code of the Philippines, stock corporations are prohibited from retaining surplus plus profits in excess of one hundred percent (100%) of their paid-in capital stock, except: 1) when justified by definite corporate expansion projects or programs approved by the board of directors; or 2) when the corporation is prohibited under any loan agreement with any financial institution or creditor, whether local or foreign, from declaring dividends without its/his consent, and such consent has not yet been secured; or 3) when it can be clearly shown that such retention is necessary under special circumstances obtaining in the corporation, such as when there is a need for special reserve for probable contingencies.

The Company is in compliance with the above requirement, since the Company is still in its pre-operating stage.

Management reviews the capital structure of the Company on an annual basis. As part of this review, Management considers the cost of capital and the risks associated with each class of capital.

The capital structure at end of the reporting period was as follows:

		2017		2016
Capital	P	625,000	₽	625,000
Deficit		(613,185)		(566,636)
	P	11,815	₽	58,3 64

17. RECONCILIATION OF LIABILITIES FROM FINANCING ACTIVITIES

Reconciliation of liabilities from financing activities is as follows:

December 31, 2017	P	292,530,220
Repayments of advances from related parties		(619,500)
Advances received from related parties		75,284
January 1, 2017	₽	293,074,436

18. APPROVAL OF SEPARATE FINANCIAL STATEMENTS

These separate financial statements were approved and authorized for issuance by the Board of Directors on April 10, 2019.

19. SUPPLEMENTARY INFORMATION UNDER REVENUE REGULATION NO. 15-2010

The Bureau of Internal Revenue (BIR) released revenue regulation dated November 25, 2010 amending Revenue Regulations No. 210-02002 setting forth additional disclosures on Notes to Separate Financial Statements. Below are the disclosures required by the said Regulation:

19.01 Taxes and Licenses Paid or Accrued

19.01.01 Input VAT

The Company's unclaimed input VAT during the year amounted to P55,135.

19.01.02 Other taxes and licenses

The Company's other taxes and licenses pertains to the registration fee amounting to P500 during the year.

20. SUPPLEMENTARY INFORMATION UNDER REVENUE REGULATION NO. 19-2011

Pursuant to Section 244 in relation to Section 6(H) of the National Internal Revenue Code of 1997 (Tax Code), as amended, these Regulations are prescribed to revise BIR Form 1702 setting forth the following schedules. Below are the disclosure required by the said regulation:

20.01 Itemized Deductions

The following is an analysis of the Company's itemized deductions for the taxable year:

Professional fees	P	18,000
Taxes and licenses	-	500
Other		2,700
	P	21,200



R.S. BERNALDO & ASSOCIATES



SUPPLEMENTAL INDEPENDENT AUDITORS' REPORT

The Board of Directors and the Stockholders INVESCAP INCORPORATED

No. 900 Romualdez Street

Paco, Manila

We have examined the separate financial statements of **INVESCAP INCORPORATED** for the years ended December 31, 2017 and 2016 on which we have rendered the attached report dated April 10, 2019.

In compliance with Revenue Regulation V-20, we are stating that no partner of our Firm is related by consanguinity or affinity to the president, manager or principal stockholders of the Company.

In compliance with Securities Regulation Code Rule 68, we are stating that the above Company has a total number of one (1) stockholder owning one hundred (100) or more shares.

R.S. BERNALDO & ASSOCIATES

BOA/PRC No. 0300
Valid until October 21, 2021
SEC Group A Accredited
Accreditation No. 0153-FR-3
Valid until September 6, 2020
BSP Group B Accredited
Valid until 2018 audit period
CDA CEA No. 0013-AF
Valid until December 12, 2019
IC Accreditation No. F-2016/002-R

Valid until August 30, 2019

CEZA Aceredited

Valid und July 12, 2019

GLENN J. MAGCALING

Partner\

CFA Certificate No. 98624

SEC Group B Accredited Accreditation No. 1691-A

Valid until July 11, 2021

BIR Accreditation No. 08-007130-001-2018

Valid from February 12, 2018 until February 11, 2021

Tax Identification No. 198-646-943

PTR No. 7341834

Issued on January 8, 2019 at Makati City

April 10, 2019

T: +632 812-1718 to 24

F: +632 813-6539

E: rsbassoc@rsbernaldo.com

W: www.rsbernaldo.com

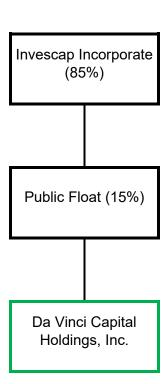
BOA/PRC No. 0300 SEC Group A Accredited BSP Group B Accredited CDA CEA Accredited IC Accredited



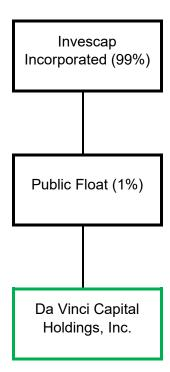
"ANNEX F"

Da Vinci Capital Holdings, Inc. Organizational Structure Before and After the Increase of Authorized Capital Stock

Before



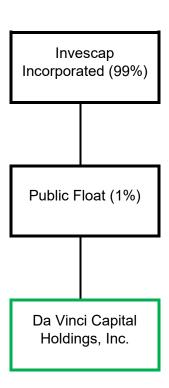
After



"ANNEX F-1"

Da Vinci Capital Holdings, Inc. Organizational Structure Before and After the Increase of Capital Stock and Share Swap Transactions

BEFORE



AFTER

